

SH/XII/2024

28th July, 2024

Corporate Relationship Department BSE Limited 1st Floor, Phiroze Jeejeebhoy Towers Dalal Street, Fort, Mumbai-400 001 Scrip Code: 500040/973812/974571/ 974877/975457

Listing Department National Stock Exchange of India Limited Exchange Plaza, 5th floor, Bandra-Kurla Complex Bandra (East), Mumbai-400 051. Scrip Code: CENTURYTEX

Dear Sir/Madam,

- Sub: Notice of 127th Annual General Meeting and Integrated Annual Report for the year 2023-24 of Century Textiles and Industries Limited ('the Company')
- Ref: Regulations 34(1) & 53(2) of Securities and Exchange Board of India (Listing Obligations and Disclosure Requirements) Regulations, 2015 ('Listing Regulations')

ISIN: INE055A01016, INE055A07104, INE055A08029, INE055A08037 & INE055A08045

Pursuant to Regulations 34(1) & 53(2) of Listing Regulations, please find attached herewith Notice convening the 127th Annual General Meeting ('AGM') and the Integrated Annual Report of the Company for the financial year 2023-24, which will be circulated to the shareholders through electronic mode whose email IDs are registered with the Company / Registrar and Share Transfer Agent and the Depositories.

The Notice of the AGM and Integrated Annual Report are also available on the Company's website i.e. <u>www.centurytextind.com</u>.

The above is for your information and record.

Thanking you,

Yours truly, For **CENTURY TEXTILES AND INDUSTRIES LIMITED**

ATUL K. KEDIA

Sr. Vice President (Legal) & Company Secretary Encl: as attached



LC;				
National	Central	Link Intime	SBICAP Trustee	Axis Trustee
Securities	Depository	India Private	Company	Services Limited
Depository	Services (India)	Limited	Limited	(Debenture
Limited	Limited	(Registrar &	(Debenture	Trustee)
(Depository)	(Depository)	Share Transfer	Trustee)	The Ruby, 2nd
Trade World, 'A'	Marathon	Agent)	Mistry Bhavan,	Floor, SW29,
wing, 4 th Floor,	Futurex, A-wing,	C-101, 247 park,	4 th Floor, 122	Senapati Bapat
Kamala Mills	25th Floor, N.M.	L.B.S. Marg,	Dinshaw Vachha	Marg I, Dadar
Compound, Lower	Joshi Marg,	Vikhroli (West),	Road, Churchgate,	West, Mumbai-
Parel, Mumbai-	Lower Parel,	Mumbai-	Mumbai- 400 020.	400 028.
400 013.	Mumbai- 400 013.	400 083.		

Century Textiles and Industries Limited Regd. Office: Century Bhavan, Dr. Annie Besant Road, Worli, Mumbai 400 030, India. T: +9122 2495 7000 | F: +9122 2430 9491 / 2436 1980 E: ctil.ho@adityabirla.com | W: www.centurytextind.com Corporate ID No.: L17120MH1897PLC000163

CENTURY TEXTILES AND INDUSTRIES LIMITED

Registered Office: Century Bhavan, Dr. Annie Besant Road, Worli, Mumbai 400030. Phone: +91-022-24957000 Fax: +91-22-24309491, +91-22-24361980 www.centurytextind.com Email: ctil.secretary@adityabirla.com CIN: L17120MH1897PLC000163

NOTICE OF 127TH ANNUAL GENERAL MEETING

NOTICE is hereby given that the 127th Annual General Meeting ('AGM') of the Shareholders of the Company will be held on Tuesday, the 23rd July, 2024 at 02:30 p.m. IST through Video Conferencing ('VC') / Other Audio-Visual Means ('OAVM') to transact the following business:

ORDINARY BUSINESS:

- 1. To receive, consider and adopt:
 - a) the Audited Standalone Financial Statements of the Company for the financial year ended 31st March, 2024 together with the Reports of the Board of Directors and Auditors thereon; and
 - b) the Audited Consolidated Financial Statements of the Company for the financial year ended 31st March, 2024 together with the Report of Auditors thereon.
- 2. To declare dividend on equity shares of the Company for the year ended 31st March, 2024.
- 3. To appoint a director in place of Mr. Kumar Mangalam Birla (holding DIN: 00012813) who retires from office by rotation, but being eligible, offers himself for reappointment.

SPECIAL BUSINESS:

4. To approve change of name of the Company and consequent alteration in the Memorandum of Association and Articles of Association of the Company and in this regard, to consider and if thought fit, to pass the following resolution as a **Special Resolution**:

"RESOLVED THAT pursuant to the provisions of Section 13 and other applicable provisions, if any, of the Companies Act, 2013 and Rules made thereunder (including any statutory modification(s) or re-enactment thereof, for the time being in force) and SEBI (Listing Obligations and Disclosure Requirements) Regulations, 2015 as amended from time to time, applicable if any, and subject to the approval of the Central Government (power delegated to Registrar of Companies) and other statutory authorities as may be necessary, consent of the members be and is hereby accorded to change the name of the Company from "Century Textiles and Industries Limited" to "Aditya Birla Real Estate Limited", from the date of issuance of a Fresh Certificate of Incorporation in favor of the Company by the Registrar of Companies, Maharashtra and consequently change the name of the Company wherever appearing in the Memorandum and Articles of Association of the Company.

RESOLVED FURTHER THAT the existing Name Clause of the Memorandum of Association of the Company be altered and substituted with the following clause:

I. The name of the Company is "ADITYA BIRLA REAL ESTATE LIMITED".

RESOLVED FURTHER THAT in accordance with the Section 14 of the Companies Act, 2013 the Articles of Association of the Company be altered by deleting the existing name of the Company wherever appearing and substituting it with the new name of the Company.

RESOLVED FURTHER THAT the name "Century Textiles and Industries Limited" wherever appearing in any of the documents/records of the Company be substituted by the new name "Aditya Birla Real Estate Limited" in accordance with the provisions of applicable laws.

RESOLVED FURTHER THAT the Board of Directors of the Company (including any Committee thereof) be and is hereby authorised to do all such acts, deeds, and things and take all such steps as may be necessary, proper or expedient to give effect to this resolution."

5. Appointment of Mr. Sunirmal Talukdar (DIN: 00920608) as an Independent Director of the Company for a term commencing from 24th July, 2024 to 05th December, 2026 and in this regard, to consider and if thought fit, to pass the following resolution as a **Special Resolution**:

"RESOLVED THAT pursuant to the provisions of Sections 149, 150, 152 read with Schedule IV and other applicable provisions, if any, of the Companies Act, 2013 ("the Act") and the Companies (Appointment and Qualification of Directors) Rules, 2014 (including any statutory modification(s) or re-enactment(s) thereof for the time being in force) and Regulations 16, 25 and other applicable regulations, if any, of the Securities and Exchange Board of India (Listing Obligations and Disclosure Requirements) Regulations, 2015 ("Listing Regulations") as amended from time to time and the Articles of Association of the Company and subject to all other approvals, as may be required, and based on the recommendation of the Nomination & Remuneration Committee and the Board of Directors, Mr. Sunirmal Talukdar (DIN: 00920608) who meets the criteria for independence as provided in the Act and Listing Regulations and has submitted the declaration to that effect and in respect of whom the Company has received a notice in writing from a member under Section 160 of the Act, proposing his candidature for the office of Director of the Company, being eligible, be and is hereby appointed as an Independent Director of the Company, not liable to retire by rotation, to hold office for a term commencing from 24th July, 2024 to 05th December, 2026.

RESOLVED FURTHER THAT the Board of Directors of the Company (including any Committee thereof) be and is hereby authorised to do all such acts, deeds, and things and take all such steps as may be necessary, proper or expedient to give effect to this resolution."

6. Appointment of Mr. Pramod Kabra (DIN: 02252403) as an Independent Director of the Company for the first term of 5 years commencing from 24th July, 2024 to 23rd July, 2029 and in this regard, to consider and if thought fit, to pass the following resolution as a **Special Resolution**:

"RESOLVED THAT pursuant to the provisions of Sections 149, 150, 152 read with Schedule IV and other applicable provisions, if any, of the Companies Act, 2013 ("the Act") and the Companies (Appointment and Qualification of Directors) Rules, 2014 (including any statutory modification(s) or re-enactment(s) thereof for the time being in force) and Regulations 16, 25 and other applicable regulations, if any, of the Securities and Exchange Board of India (Listing Obligations and Disclosure Requirements) Regulations, 2015 ("Listing Regulations") as amended from time to time and the Articles of Association of the Company and subject to all other approvals, as may be required, and based on the recommendation of the Nomination & Remuneration Committee and the Board of Directors, Mr. Pramod Kabra (DIN: 02252403) who meets the criteria for independence as provided in the Act and Listing Regulations and has submitted the declaration to that effect and in respect of whom the Company has received a notice in writing from a member under Section 160 of the Act, proposing his candidature for the office of Director of the Company, being eligible, be and is hereby appointed as an Independent Director of the Company, not liable to retire by rotation, with effect from 24th July, 2024, to hold office for a term of five consecutive years i.e. up to 23rd July, 2029.

RESOLVED FURTHER THAT the Board of Directors of the Company (including any Committee thereof) be and is hereby authorised to do all such acts, deeds, and things and take all such steps as may be necessary, proper or expedient to give effect to this resolution."

7. To approve the remuneration of the Cost Auditors for the financial year ending 31st March, 2025 and in this regard, to consider and, if thought fit, to pass the following Resolution as an **Ordinary Resolution**:

"RESOLVED THAT pursuant to the provisions of Section 148 and other applicable provisions, if any, of the Companies Act, 2013 and the Companies (Audit and Auditors) Rules, 2014, (including any statutory modification(s) or re-enactment thereof for the time being in force), M/s. R. Nanabhoy & Co., being the Cost Auditor appointed by the Board of Directors of the Company to conduct the cost audit for the financial year ending 31st March, 2025, be paid the remuneration (apart from Goods and Services Tax as applicable, or such other taxes as may be made applicable in lieu thereof, and reimbursement of actual travel and out-of-pocket expenses) as per details given below:

Name of the Industry Name of the manufacturing units and their		Name of the Cost	Remuneration
	locations	Auditors	(₹ in lacs)
Textiles	Birla Century, Gujarat	M/s. R. Nanabhoy & Co.	0.90
Paper	Century Pulp and Paper, Uttarakhand		

RESOLVED FURTHER THAT the Board of Directors of the Company (including any Committee thereof) be and is hereby authorised to do all such acts, deeds and things and take all such steps as may be necessary, proper or expedient to give effect to this resolution."

NOTES FOR MEMBERS' ATTENTION

- 1. Ministry of Corporate Affairs (MCA) has vide its General Circular no. 09/2023 dated 25th September, 2023 regarding "Clarification on holding of Annual General Meeting (AGM) through Video Conferencing (VC) or Other Audio Visual Means (OAVM)" along with other relevant General Circulars issued by the Ministry of Corporate Affairs ('MCA') (hereinafter referred to as 'MCA Circulars') from time to time permitted the Companies whose AGMs are due in the year 2024, to conduct their AGMs up to 30th September, 2024 through VC/OAVM, without the physical presence of the members at a common venue and also provided relaxation from dispatching of physical copies of Notice of AGM and Financial Statements for the year 2024. Considering the above MCA Circulars, Securities and Exchange Board of India (SEBI) vide its circular no. SEBI/HO/CFD/CFD-PoD-2/P/CIR/2023/167 dated 07th October, 2023 in respect of "Relaxation from compliance with certain provisions of the SEBI (Listing Obligations and Disclosure Requirements) Regulations, 2015" ('SEBI Circular') provided relaxation up to 30th September, 2024 relating to the requirements specified in Regulation 36(1)(b) of SEBI (Listing Obligations and Disclosure Requirements prescribed in Section 136 of the Companies Act, 2013 ('Act') to the Shareholders who have not registered their email addresses. In compliance with the MCA Circulars and SEBI Circular, the AGM of the members of the Company is being held through VC/OAVM.
- 2. PURSUANT TO THE PROVISIONS OF THE ACT, A MEMBER ENTITLED TO ATTEND AND VOTE AT THE AGM IS ENTITLED TO APPOINT A PROXY TO ATTEND AND VOTE INSTEAD OF HIMSELF/HERSELF AND THE PROXY NEED NOT BE A MEMBER OF THE COMPANY.

Since this AGM is being held pursuant to MCA Circulars and SEBI Circular through VC/OAVM, physical attendance of Members has been dispensed with. Accordingly, the facility for the appointment of proxies by the Members will not be available for the AGM and hence the Proxy Form, Attendance Slip and Route Map of AGM are not annexed to the Notice.

- 3. In accordance with the Secretarial Standard 2 on General Meetings issued by the ICSI read with Clarification/Guidance on applicability of Secretarial Standards 1 and 2 issued by the ICSI, the proceedings of the AGM through VC/OAVM shall be deemed to be conducted at the Registered Office of the Company at Century Bhavan, Dr. Annie Besant Road, Worli, Mumbai 400 030.
- 4. In compliance with the aforesaid MCA Circulars and SEBI Circular, Notice of the AGM along with Integrated Annual Report 2023-24 is being sent only through electronic mode to those members whose email addresses are registered with the Company/Depositories. Members may note that the Notice of the AGM and the Integrated Annual Report 2023-24 will also be available on the following websites:

Particulars	Website
Century Textiles and Industries Limited	www.centurytextind.com
BSE Limited	www.bseindia.com
National Stock Exchange of India Limited	www.nseindia.com
National Securities Depository Limited (NSDL)	www.evoting.nsdl.com

- 5. The Explanatory Statement pursuant to Section 102 of the Act, setting out material facts in respect of item nos. 4 to 7 of the Notice set out above, is annexed hereto. The relevant details under Regulation 36(3) of the SEBI Listing Regulations and other requisite information as per clause 1.2.5 of Secretarial Standard 2 on General Meetings in respect of the Directors seeking appointment/re-appointment at the Annual General Meeting, forms part of this Notice. The Directors have furnished the requisite declarations for their appointment/re-appointment.
- 6. Members attending the AGM through VC/OAVM shall be counted for the purpose of reckoning the quorum under Section 103 of the Act.
- 7. In case of joint holders, the member whose name appears as the first holder in the order of names as per the Register of Members of the Company as on the cut-off date will be entitled to vote during the AGM.

 Members are requested to send all their documents and communications pertaining to shares to Link Intime India Private Limited ('LIIPL'), Registrar and Share Transfer Agent of the Company at their address at C 101, 247 Park, L B S Marg, Vikhroli (West), Mumbai - 400 083 (Maharashtra) Telephone No. - +91 - 8108116767, Fax No. 022 - 4918 6060 for both physical and demat segments of Equity Shares.

Please quote on all such correspondence: "Unit - Century Textiles and Industries Limited."

For Shareholders queries :

Telephone No. : +91 - 8108116767

Email ID : rnt.helpdesk@linkintime.co.in.

- 9. The Registers of Members and Transfer Books of the Company in respect of the Equity Shares of the Company will remain closed from Friday, 12th July 2024, to Tuesday, 23rd July 2024, both days inclusive.
- 10. If the dividend, as recommended by the Board of Directors, is approved at the AGM, payment of such dividend subject to deduction of tax at source will be made on or after Thursday, 25th July, 2024, as under:
 - a. To all Beneficial Owners in respect of shares held in dematerialized form as per the data as may be made available by the National Securities Depository Limited ('NSDL') and the Central Depository Services (India) Limited ('CDSL'), collectively 'Depositories', as of the close of business hours on Thursday, 11th July, 2024.
 - b. To all Members in respect of shares held in physical form after giving effect to valid transmission or transposition requests lodged with the Company as of the close of business hours on Thursday, 11th July, 2024.
- 11. Pursuant to Finance Act, 2020, dividend income is taxable in the hands of shareholders w.e.f. 01st April, 2020, and the Company is required to deduct tax at source from dividend paid to shareholders at the prescribed rates. For the prescribed rates for various categories, the shareholders are requested to refer the Income Tax Act, 1961, Finance Act, 2020 and amendments thereto from time to time. The shareholders are requested to update their PAN with the Company/RTA (in case of shares held in physical mode) and Depository Participants ('DP') (in case of shares held in electronic mode).

A Resident Individual shareholder with PAN and who is not liable to pay income tax can submit a yearly declaration in Form No. 15G/15H, to avail the benefit of non-deduction of tax at source by email to ctil.investorrelations@adityabirla. com by 11:59 p.m. (IST) on Monday, 8th July, 2024. Shareholders are requested to note that if the PAN is not correct/ invalid/inoperative or have not filed their income tax returns, then tax will be deducted at higher rates prescribed under the applicable provisions of the Income Tax Act, 1961 and in case of invalid PAN, they will not be able to get credit of TDS from the Income Tax Department.

Non-resident shareholders [including Foreign Institutional Investors ("FIIs")/Foreign Portfolio Investors ("FPIs")] can avail beneficial rates under a tax treaty between India and their country of residence, subject to providing necessary documents i.e. No Permanent Establishment and Beneficial Ownership Declaration, Tax Residency Certificate, Form 10F, any other document which may be required to avail the tax treaty benefits. For this purpose, the shareholders may submit the above documents (PDF/JPG Format) by e-mail to ctil.investorrelations@adityabirla.com. The aforesaid declarations and documents need to be submitted by the shareholders by 11:59 p.m. (IST) on Monday, 8th July, 2024.

- 12. Members seeking any information about the financial statements or any matter to be placed at the AGM are requested to write to the Company on or before Thursday, 18th July, 2024, through e-mail on ctil.investorrelations@adityabirla.com. The same will be replied by the Company suitably.
- 13. The Register of Directors and Key Managerial Personnel and their shareholding maintained under Section 170 of the Act, the Register of Contracts or Arrangements in which Directors are interested under Section 189 of the Act, the Register of Charges as maintained under Section 85 of the Act, Certificate from Secretarial Auditor of the Company certifying that the ESOP scheme of the Company is being implemented in accordance with the Securities and Exchange Board of India (Share Based Employee Benefits and Sweat Equity) Regulations, 2021, the existing Memorandum of Association and Articles of Association along with the proposed amendments and other relevant documents referred to in this Notice will be available electronically for inspection by the members during the 127th AGM.

Members desirous of inspecting the documents referred to in the Notice or Explanatory Statement may send their requests to ctil.secretary@adityabirla.com from their registered e-mail addresses mentioning their names, folio numbers, DP ID and Client ID during business hours on all working days, up to the date of 127th AGM.

- 14. It is observed that few members have still not surrendered their old Share Certificates for Equity Shares of ₹ 100/- each for exchange with the new Share Certificates for Equity Shares of ₹ 10/- each. They are once again requested to surrender the old Share Certificates for Equity Shares of ₹ 100/- each at the **Registered Office of the Company** so as to enable the Company to do the needful.
- 15. As per the provisions of Section 72 of the Act the facility for making/varying/cancelling nominations is available to individual's holding shares in the Company. Nominations can be made in Form SH-13 and any variation/cancellation thereof can be made by giving notice in Form SH-14, as prescribed under the Companies (Share Capital and Debentures) Rules, 2014. The Forms can be obtained from the website of the Company i.e. www.centurytextind.com or Share Transfer Agent website viz. www.linkintime.co.in or from the Website of the Ministry of Corporate Affairs at www.mca.gov.in. Members are requested to submit the said form to their respective DPs in case the shares are held in electronic form and to LIIPL in case the shares are held in physical form.
- 16. Pursuant to SEBI Circular no. SEBI/HO/MIRSD/POD-1/P/CIR/2023/158 dated 26th September, 2023, read with SEBI Master Circular No. SEBI/HO/MIRSD/POD-1/P/CIR/2024/37 dated 7th May, 2024, SEBI has mandated the security holders (holding securities in physical form) to submit their PAN (i.e. linked with Aadhaar Number), Choice of Nomination, Contact details (Postal Address with PIN Code and Mobile Number), Bank Account details and Specimen Signature in their corresponding folios. However, the security holder(s) whose folio does not have PAN, KYC and Nomination shall be eligible:
 - i. To lodge any grievance or avail of any service request from RTA, only after furnishing the PAN, KYC details and Nomination;
 - ii. To receive any payment including dividend, interest or redemption amount (which would be only through electronic mode w.e.f. 01st April, 2024) only after compliance with the above stated requirements.

Further, SEBI vide its circular no. SEBI/HO/MIRSD/POD-1/P/CIR/2024/81 dated 10th June, 2024 for the ease of compliance and investor convenience, has stated that Securityholders holding securities in physical form shall be eligible for receipt of any payment including dividend, interest or redemption payment as well as to lodge grievance or avail any service request from the RTA even if 'choice of nomination' is not submitted by these securityholders. However, the securityholders are encouraged to update 'choice of nomination' for ensuring smooth transmission of securities held by them as well as to prevent accumulation of unclaimed assets in the securities market.

To mitigate unintended challenges on account of freezing of folios not having PAN, KYC, and Nomination details and referring of frozen folios to the administering authority under the Benami Transactions (Prohibitions) Act, 1988 and/or Prevention of Money Laundering Act, 2002, SEBI vide its Circular No. SEBI/HO/MIRSD/POD-1/P/CIR/2023/181 dated 17th November, 2023 has done away with the provisions regarding freezing of folios and referral of folios by RTA / Company to administering authority.

The Company has dispatched a letter on 03rd May, 2024 to the Members holding shares in physical form to update their details as mandated by above referred SEBI Master Circular addressed to all the registered Registrars to an Issue and Share Transfer Agents (RTAs) dated 17th May, 2023.

17. In view of the above, Members are requested to update their details /changes, if any, pertaining to their name, postal address with PIN code, email address, telephone/mobile numbers, Permanent Account Number (PAN linked with Aadhaar), mandates, nominations, power of attorney, bank details such as name of the bank and branch details, bank account number, MICR code, IFSC code, etc. to their DPs in case the shares held by them are in electronic form and to the RTA in case of shares held by them in physical form.

The forms for updation of PAN, KYC, bank details and Nomination viz., Forms ISR-1, ISR-2, ISR-3, SH-13 and the said SEBI circulars are available on Company's website i.e. www.centurytextind.com.

18. In terms of Regulation 40(1) of the SEBI Listing Regulations, as amended, securities of listed companies shall be transferred only in dematerialised form. Members may please note that SEBI vide its Circular No. SEBI/HO/MIRSD/MIRSD_RTAMB/P/CIR/2022/8 dated 25th January, 2022, has mandated Listed Companies to issue securities in demat form only while processing service requests viz. Issue of duplicate securities certificate; claim from Unclaimed Suspense Account; Renewal/Exchange of securities certificate; Endorsement; Sub-division of securities certificate; Consolidation of securities certificates/folios; Transmission and Transposition. Accordingly, Members are requested to make service requests by

5

submitting a duly filled and signed Form ISR- 4, the format of which is available on the Company's website i.e. www. centurytextind.com and on the website of the Company's RTA i.e. www.linkintime.co.in. It may be noted that any service request can be processed only after the folio is KYC compliant. Further, SEBI vide its notification dated 24th January, 2022, has also mandated that all requests for transmission and transposition shall be processed only in dematerialised form. In view of the same and to eliminate all risks associated with physical shares and avail various benefits of dematerialisation, Members are advised to dematerialise the shares held by them in physical form. Members can contact the Company or RTA for assistance in this regard.

- 19. The Company pursuant to Regulation 39 read with Schedule VI of the SEBI Listing Regulations has already sent a reminder to the Shareholders to claim unexchanged/undelivered share certificates lying with the Company failing which the unclaimed share certificates lying in physical form shall be transferred in dematerialised form for being held in Unclaimed Suspense Account.
- 20. Pursuant to Rule 5(8) of Investor Education and Protection Fund Authority (Accounts, Audit, Transfer and Refund) Rules, 2016, ('IEPF Rules'), the Company has uploaded details of unpaid and unclaimed amounts lying with the Company as on 31st March, 2023 on the website of the Company viz. www.centurytextind.com.
- 21. Pursuant to the provisions of Sections 124 and 125 of the Act, the dividends for the financial year ended 31st March, 2017 and thereafter, which remain unpaid or unclaimed for a period of seven years will be transferred to the Investor Education and Protection Fund ('IEPF') constituted by the Central Government. Members, who have not encashed their dividend warrant(s) for the financial year ended 31st March, 2017 or any subsequent financial year(s) are requested to claim such amount from the Secretarial Department of the Company or from the Share Transfer Agent before 31st July, 2024. The due date for transfer of the unclaimed dividend amount for the financial year ended 31st March, 2017 to IEPF of the Central Government is 08th September, 2024.
- 22. Pursuant to the provisions of Section 124(6) of the Act and IEPF Rules as amended from time to time, shares in respect of which dividends have not been encashed for seven consecutive years or more are required to be transferred to IEPF. The Company has sent individual notice on 3rd May, 2024, to all the concerned shareholders intimating them the particulars of equity shares due for transfer. These details are available on the Company's website viz. www.centurytextind.com. Advertisement in newspapers in this respect has been published on 06th June, 2024 in English language and regional language i.e. Marathi. Shareholders are requested to claim the unclaimed dividend well before the due date i.e. 8th September 2024. If unclaimed dividends are not claimed by the Shareholders, shares covered by such unclaimed dividends will be transferred to IEPF. It may be noted that no claim shall lie against the Company in respect of shares so transferred to IEPF. Upon transfer, the shareholders will be able to claim these equity shares only from the IEPF authority as per the procedure prescribed under IEPF Rules, the details of which are available at www.iepf.gov.in.
- 23. Members holding shares in the same name under different Ledger Folios are requested to apply for consolidation of such Folios and send the relevant share certificates to LIIPL for doing the needful.
- 24. To prevent fraudulent transactions, members are advised to exercise due diligence and notify the Company of any change in address and demise of any member as soon as possible. SEBI has made it mandatory for all companies to use the bank account details furnished by the Shareholders/Depositories for depositing of dividends. NECS Form can be downloaded from Company's website i.e. www.centurytextind.com for providing details, if not already provided. Members can register/ update the contact details through Form ISR-1. Members are also advised not to leave their demat account(s) dormant for a long period. Statement of holdings should be obtained periodically from the concerned DP and holdings should be verified from time to time.
- 25. The Company hereby requests all its Members to register their e-mail address, if not yet registered, to promote green initiative and to enable the Company to provide all communications to Members through e-mail. The Company had earlier sent letters to all Members in this regard. However, Members who have still not registered their e-mail IDs, are requested to do so at the earliest, in the following manner:
 - a) Members holding shares in physical mode and who have not registered / updated their e-mail address with the Company are requested to register / update the same by submitting duly filled and signed Form ISR-1 with RTA. The said form is available on Company's website i.e. www.centurytextind.com and on the website of RTA namely Link Intime India Private Limited i.e. www.linkintime.co.in

- b) Members holding shares in dematerialized mode are requested to register / update their e-mail address with the relevant Depository Participant.
- 26. SEBI vide Circular Nos. SEBI/HO/OIAE/OIAE_IAD-1/P/ CIR/2023/131 dated 31st July, 2023, and SEBI/HO/OIAE/ OIAE_IAD-1/P/CIR/2023/135 dated 4th August, 2023, read with Master Circular No. SEBI/HO/OIAE/OIAE_IAD-1/P/ CIR/2023/145 dated 31st July, 2023 (updated as on 11th August, 2023), has established a common Online Dispute Resolution Portal ('ODR Portal') for resolution of disputes arising in the Indian Securities Market.

Pursuant to above-mentioned circulars, post exhausting the option to resolve their grievances with the RTA/ Company directly and through existing SCORES platform, the investors can initiate dispute resolution through the ODR Portal (https://smartodr.in/login) and the same can also be accessed through the Company's website viz. www.centurytextind.com.

THE INSTRUCTIONS FOR MEMBERS FOR REMOTE E-VOTING AND JOINING ANNUAL GENERAL MEETING ARE AS UNDER: -

- I. In compliance with the provisions of Section 108 of the Act, Rule 20 of the Companies (Management and Administration) Rules, 2014 as amended from time to time, and Regulation 44 of the SEBI Listing Regulations and in terms of SEBI circular no. SEBI/HO/CFD/CMD/CIR/P/2020/242 dated 9th December, 2020, in relation to e-voting facility provided by listed entities, read with SEBI Master Circular No. SEBI/HO/CFD/PoD2/ CIR/P/2023/120 dated 11th July, 2023, in order to increase the efficiency of the voting process, it has been decided to enable e-voting to all the demat account holders, by way of a single login credential, through their demat accounts/ websites of Depositories/ Depository Participants. The Company is pleased to provide to the members the facility to exercise their right to vote on resolutions proposed to be considered at the AGM, by electronic means and the business may be transacted through e-voting Services. For this purpose, the Company has entered into an agreement with National Securities Depository Limited (NSDL) for facilitating voting through electronic means, as the authorized agency. The facility of casting the votes by the members using an electronic voting system before the AGM ('remote e-voting') as well as e-voting on the date of AGM will be provided by NSDL.
- II. The members who have cast their vote by remote e-voting prior to the AGM may also attend/participate in the AGM through VC/OAVM but shall not be entitled to cast their vote on such resolution again.
- III. The remote e-voting period commences on Thursday, 18th July, 2024 (09:00 a.m. IST) and ends on Monday, 22nd July, 2024 (05:00 p.m. IST). During this period, Members of the Company, holding shares either in physical form or in dematerialized form, as on the cut-off date i.e. Tuesday, 16th July, 2024, may cast their vote by remote e-voting. The remote e-voting module shall be disabled by NSDL for voting thereafter. Once the vote on a resolution is cast by the Member, the Member shall not be allowed to change it subsequently. Those Members, who will be present in the AGM through VC/OAVM facility and have not cast their vote on the Resolutions by remote e-voting and are otherwise not barred from doing so, shall be eligible to vote through e-voting system during the AGM.
- IV. The facility of joining the AGM through VC/OAVM shall open 30 minutes before the time scheduled for the AGM and will be available for members on first-cum-first served basis and members can join by following the procedure mentioned in the Notice.

V. How do I vote electronically using NSDL e-voting system?

The way to vote electronically on NSDL e-voting system consists of "Two Steps" which are mentioned below:

STEP 1: ACCESS TO NSDL E-VOTING SYSTEM

A. Login method for e-voting and joining virtual meeting for Individual shareholders holding securities in demat mode

In terms of SEBI Circular dated 9th December, 2020 on e-voting facility provided by Listed Companies, Individual shareholders holding securities in demat mode are allowed to vote through their demat account maintained with Depositories and Depository Participants. Shareholders are advised to update their mobile number and email Id in their demat accounts in order to access e-voting facility.

Type of shareholders	Login Method
Individual Shareholders holding securities in demat mode with NSDL.	 Existing IDeAS user can visit the e-Services website of NSDL viz. https:// eservices.nsdl.com either on a Personal Computer or on a mobile. On the e-Services home page click on the "Beneficial Owner" icon under "Login" which is available under 'IDeAS' section, this will prompt you to enter your existing User ID and Password. After successful authentication, you will be able to see e-voting services under Value added services. Click on "Access to e-Voting" under e-voting services and you will be able to see e-Voting page. Click on company name or e-Voting service provider i.e. NSDL and you will be re-directed to e-voting website of NSDL for casting your vote during the remote e-voting period or joining virtual meeting & voting during the meeting.
	 If you are not registered for IDeAS e-Services, option to register is available at https://eservices.nsdl.com. Select "Register Online for IDeAS Portal" or click at https://eservices.nsdl.com/SecureWeb/IdeasDirectReg.jsp Visit the e-voting website of NSDL. Open web browser by typing the following URL: https://www.evoting.nsdl.com/ either on a Personal Computer or on a mobile. Once the home page of e-voting system is launched, click on the icon "Login" which is available under 'Shareholder/Member' section. A new screen will open. You will have to enter your User ID (i.e. your sixteen digit demat account number held with NSDL), Password/OTP and a Verification Code as shown on the screen. After successful authentication, you will be redirected to NSDL Depository site wherein you can see e-voting page. Click on company name or e-Voting service provider i.e. NSDL and you will be redirected to e-Voting website of NSDL for casting your vote during the remote e-Voting period or joining virtual meeting & voting during the meeting. Shareholders/Members can also download NSDL Mobile App "NSDL Speede" facility by scanning the QR code mentioned below for seamless voting experience.
	NSDL Mobile App is available on App Store Google Play
Individual Shareholders holding securities in demat mode with CDSL	1. Users who have opted for CDSL Easi/Easiest facility, can login through their existing user id and password. Option will be made available to reach e-voting page without any further authentication. The users to login Easi/ Easiest are requested to visit CDSL website www.cdslindia.com and click on login icon & New System Myeasi Tab and then use your existing my easi username & password.

Login method for Individual shareholders holding securities in demat mode is given below:

Type of shareholders	Login Method
	2. After successful login the Easi/Easiest user will be able to see the e-voting option for eligible companies where the e-voting is in progress as per the information provided by the Company. On clicking the e-voting option, the user will be able to see e-voting page of the e-voting service provider for casting vote during the remote e-voting period or joining virtual meeting. & voting during the meeting. Additionally, there are also links provided to access the system of all e-voting Service Providers, so that the user car visit the e-voting service providers website directly.
	3. If the user is not registered for Easi/Easiest, option to register is available at CDSL website www.cdslindia.com and click on login & New System Myeas Tab and then click on registration option.
	4. Alternatively, the user can directly access e-voting page by providing Demat Account Number and PAN No. from a e-voting link available on www cdslindia.com home page. The system will authenticate the user by sending OTP on registered Mobile & Email as recorded in the Demat Account. After successful authentication, user will be able to see the e-voting option where the e-voting is in progress and will also be able to directly access the system of all e-voting Service Providers.
Individual Shareholders (holding securities in demat mode) login through their depository participants	your Depository Participant registered with NSDL/CDSL for e-voting facility.

Important note: Members who are unable to retrieve User ID/Password are advised to use Forgot User ID and Forgot Password option available at the abovementioned website.

Helpdesk for Individual Shareholders holding securities in demat mode for any technical issues related to login
through Depository i.e. NSDL and CDSL.

Login type	Helpdesk details
Individual Shareholders holding securities in demat mode with NSDL	Members facing any technical issue in login can contact NSDL helpdesk by sending a request at evoting@nsdl.com or call at 022 - 4886 7000
Individual Shareholders holding securities in demat mode with CDSL	Members facing any technical issue in login can contact CDSL helpdesk by sending a request at helpdesk.evoting@cdslindia.com or contact at toll free no. 1800 22 55 33

B. Login Method for e-voting and joining virtual meeting for shareholders other than Individual shareholders holding securities in demat mode and shareholders holding securities in physical mode.

How to Log-in to NSDL e-voting website?

- 1. Visit the e-voting website of NSDL. Open web browser by typing the following URL: https://www.evoting.nsdl. com/ either on a Personal Computer or on a mobile.
- 2. Once the home page of e-voting system is launched, click on the icon "Login" which is available under 'Shareholder/Member' section.

3. A new screen will open. You will have to enter your User ID, your Password/OTP and a Verification Code as shown on the screen.

Alternatively, if you are registered for NSDL eservices i.e. IDEAS, you can log-in at https://eservices.nsdl.com/ with your existing IDEAS login. Once you log-in to NSDL eservices after using your log-in credentials, click on e-voting and you can proceed to Step 2 i.e. Cast your vote electronically.

4. Your User ID details are given below:

Manner of holding shares i.e.	Your User ID is:	
Demat (NSDL or CDSL) or Physical		
a) For Members who hold shares in	8 Character DP ID followed by 8 Digit Client ID	
demat account with NSDL.	For example if your DP ID is IN300*** and Client ID is 12***** then your user ID is IN300***12*****.	
b) For Members who hold shares in	16 Digit Beneficiary ID	
demat account with CDSL.	For example if your Beneficiary ID is 12************* then your user ID is 12************************************	
c) For Members holding shares in	EVEN Number followed by Folio Number registered with the Company	
Physical Form.	For example if folio number is 001*** and EVEN is 101456 then user ID is 101456001***.	

- 5. Password details for shareholders other than Individual shareholders are given below:
 - a. If you are already registered for e-voting, then you can use your existing password to login and cast your vote.
 - b. If you are using NSDL e-voting system for the first time, you will need to retrieve the 'initial password' which was communicated to you. Once you retrieve your 'initial password', you need to enter the 'initial password' and the system will force you to change your password.
 - c. How to retrieve your 'initial password'?
 - i. If your email ID is registered in your demat account or with the company, your 'initial password' is communicated to you on your email ID. Trace the email sent to you from NSDL from your mailbox. Open the email and open the attachment i.e. a .pdf file. Open the pdf file. The password to open the .pdf file is your 8 digit client ID for NSDL account, last 8 digits of client ID for CDSL account or folio number for shares held in physical form. The .pdf file contains your 'User ID' and your 'initial password'.
 - ii. If your email ID is not registered, please follow steps mentioned below in **process for those** shareholders whose email ids are not registered.
- 6. If you are unable to retrieve or have not received the "Initial password" or have forgotten your password:
 - a) Click on **"Forgot User Details/Password?"** (If you are holding shares in your demat account with NSDL or CDSL) option available on www.evoting.nsdl.com.
 - b) **"Physical User Reset Password?"** (If you are holding shares in physical mode) option available on www. evoting.nsdl.com.
 - c) If you are still unable to get the password by aforesaid two options, you can send a request at evoting@ nsdl.com mentioning your demat account number/folio number, your PAN, your name and your registered address etc.
 - d) Members can also use the OTP (One Time Password) based login for casting the votes on the e-voting system of NSDL.
- 7. After entering your password, tick on Agree to "Terms and Conditions" by selecting on the check box.
- 8. Now, you will have to click on "Login" button.
- 9. After you click on the "Login" button, Home page of e-voting will open.

STEP 2: CAST YOUR VOTE ELECTRONICALLY AND JOIN GENERAL MEETING ON NSDL E-VOTING SYSTEM:

How to cast your vote electronically and join General Meeting on NSDL e-voting system?

- 1. After successful login at Step 1, you will be able to see all the companies "EVEN" in which you are holding shares and whose voting cycle and General Meeting is in active status.
- 2. Select "EVEN" of Company for which you wish to cast your vote during the remote e-Voting period and casting your vote during the General Meeting. For joining virtual meeting, you need to click on "VC/OAVM" link placed under "Join Meeting".
- 3. Now you are ready for e-voting as the voting page opens.
- 4. Cast your vote by selecting appropriate options i.e. assent or dissent, verify/modify the number of shares for which you wish to cast your vote and click on "Submit" and also "Confirm" when prompted.
- 5. Upon confirmation, the message "Vote cast successfully" will be displayed.
- 6. You can also take the printout of the votes cast by you by clicking on the print option on the confirmation page.
- 7. Once you confirm your vote on the resolution, you will not be allowed to modify your vote.

General Guidelines for shareholders:

- Institutional shareholders (i.e. other than individuals, HUF, NRI etc.) are required to upload their Board Resolution/ Power of Attorney/Authority Letter etc. by clicking on "Upload Board Resolution/Authority Letter" displayed under "e-Voting" tab in their login or send scanned copy (PDF/JPG Format) of the relevant Board Resolution/Authority letter etc. with attested specimen signature of the duly authorized signatory(ies) who are authorized to vote, to the Scrutinizer by e-mail to gbgagrani@gmail.com with a copy marked to evoting@nsdl.com.
- 2. It is strongly recommended not to share your password with any other person and take utmost care to keep your password confidential. Login to the e-voting website will be disabled upon five unsuccessful attempts to key in the correct password. In such an event, you will need to go through the "Forgot User Details/Password?" or "Physical User Reset Password?" option available on www.evoting.nsdl.com to reset the password.
- 3. In case of any queries, you may refer the Frequently Asked Questions (FAQs) for Shareholders and e-voting user manual for Shareholders available at the download section of www.evoting.nsdl.com or call on.: 022 4886 7000 or send a request to Mr. Amit Vishal, Deputy Vice President– NSDL at evoting@nsdl.com.

PROCESS FOR THOSE SHAREHOLDERS WHOSE EMAIL IDS ARE NOT REGISTERED WITH THE DEPOSITORIES FOR PROCURING USER ID AND PASSWORD AND REGISTRATION OF EMAIL IDS FOR E-VOTING FOR THE RESOLUTIONS SET OUT IN THIS NOTICE:

- 1. In case shares are held in physical mode please provide Folio No., Name of shareholder, scanned copy of the share certificate (front and back), PAN (self attested scanned copy of PAN card), AADHAR (self attested scanned copy of Aadhar Card) by email to ctil.investorrelations@adityabirla.com.
- 2. In case shares are held in demat mode, please provide DPID-CLID (16 digit DPID + CLID or 16 digit beneficiary ID), Name, client master or copy of Consolidated Account statement, PAN (self attested scanned copy of PAN card), AADHAR (self attested scanned copy of Aadhar Card) to ctil.investorrelations@adityabirla.com. If you are an Individual shareholder holding securities in demat mode, you are requested to refer to the login method explained at step 1 (A) i.e. Login method for e-voting and joining virtual meeting for Individual shareholders holding securities in demat mode.
- 3. Alternatively, shareholders/members may send a request to evoting@nsdl.com for procuring user id and password for e-voting by providing above mentioned documents.
- 4. In terms of SEBI Circular dated 9th December, 2020 on e-voting facility provided by Listed Companies, Individual shareholders holding securities in demat mode are allowed to vote through their demat account maintained with Depositories and Depository Participants. Shareholders are required to update their mobile number and email ID correctly in their demat account in order to access e-voting facility.

THE INSTRUCTIONS FOR MEMBERS FOR E-VOTING ON THE DAY OF THE AGM ARE AS UNDER:

- 1. The procedure for e-voting on the day of the AGM is same as the instructions mentioned above for remote e-voting.
- 2. Only those Members/Shareholders, who will be present in the AGM through VC/OAVM facility and have not cast their vote on the Resolutions through remote e-voting and are otherwise not barred from doing so, shall be eligible to vote through e-voting system in the AGM.
- 3. Members who have voted through remote e-voting will be eligible to attend the AGM. However, they will not be eligible to vote at the AGM.
- 4. The details of the person who may be contacted for any grievances connected with the facility for e-voting on the day of the AGM shall be the same person mentioned for remote e-voting.

INSTRUCTIONS FOR MEMBERS FOR ATTENDING THE AGM THROUGH VC/OAVM ARE AS UNDER:

- 1. Member will be provided with a facility to attend the AGM through VC/OAVM through the NSDL e-voting system. Members may access by following the steps mentioned above for Access to NSDL e-voting system. After successful login, you can see link of "VC/OAVM link" placed under "Join meeting" menu against company name. You are requested to click on VC/OAVM link placed under Join Meeting menu. The link for VC/OAVM will be available in Shareholder/Member login where the EVEN of Company will be displayed. Please note that the members who do not have the User ID and Password for e-voting or have forgotten the User ID and Password may retrieve the same by following the remote e-voting instructions mentioned in the notice to avoid last minute rush.
- 2. Members are encouraged to join the meeting through Laptops for a better experience.
- 3. Further Members will be required to allow Camera and use the internet with a good speed to avoid any disturbance during the meeting.
- 4. Please note that participants connecting from Mobile devices or Tablets or through Laptop connecting via Mobile Hotspot may experience Audio/Video loss due to fluctuation in their respective network. It is therefore recommended to use Stable Wi-Fi or LAN Connection to mitigate any kind of aforesaid glitches.
- 5. Members who would like to express their views or ask questions during the AGM may register themselves as a speaker by sending their request from their registered email address mentioning their name, DP ID and Client ID/ folio number, PAN, mobile number at ctil.secretary@adityabirla.com from Monday, 15th July, 2024 (09:00 a.m. IST) to Thursday, 18th July, 2024 (05:00 p.m. IST). Those Members who have registered themselves as a speaker will only be allowed to express their views/ask questions during the AGM. The Company reserves the right to restrict the number of speakers depending on the availability of time for the AGM.
- 6. Members who need assistance before or during the AGM, can contact NSDL on evoting@nsdl.com / 022 4886 7000 or contact Mr. Amit Vishal, Deputy Vice President- NSDL.
- VI. You can also update your mobile number and e-mail id in the user profile details of the folio which may be used for sending future communication(s).
- VII. The voting rights of members shall be in proportion to their share of the paid-up equity share capital of the Company as on the cut-off date of Tuesday, 16th July, 2024.
- VIII. Any person holding shares in physical form and non-individual shareholders, who acquires shares of the Company and becomes a Member of the Company after sending of the Notice and holding shares as of the cut-off date i.e. Tuesday, 16th July, 2024, may obtain the login ID and password by sending a request at evoting@nsdl.com. However, if you are already registered with NSDL for remote e-voting then you can use your existing User ID and password for casting the vote. If you forgot your password, you can reset your password by using "Forgot User Details/Password" or "Physical User Reset Password" option available on www.evoting.nsdl.com or call on 022 4886 7000. In case of Individual Shareholders holding securities in demat mode and who acquires shares of the Company and becomes a Member of the Company after sending of the Notice and holding shares as of the cut-off date i.e. Tuesday, 16th July, 2024, may follow steps mentioned below under "Access to NSDL e-Voting system".
- IX. A person, whose name is recorded in the Register of members or in the register of beneficial owners maintained by the depositories as on the cut-off date i.e. Tuesday, 16th July, 2024, only shall be entitled to avail the facility of remote e-voting as well as voting at the AGM through VC/OAVM.

X. Mr. Gagan B Gagrani, Practicing Company Secretary (Membership No.: FCS 1772) or failing him Mr. Sanjay H. Sangani (Membership No.: FCS 4090) Practising Company Secretary has been appointed as the Scrutinizer for providing facility to the members of the Company to scrutinize the voting during the AGM and remote e-voting process in a fair and transparent manner.

OTHER INSTRUCTIONS:

- XI. The Chairman of the meeting shall, at the AGM, at the end of discussion on the resolutions on which voting is to be held, allow voting with the assistance of the scrutinizer, by use of "e-voting" for all those members who attend/participate in the AGM but have not cast their votes by availing the remote e-voting facility.
- XII. The Scrutinizer shall after the conclusion of the voting at the general meeting, first count the votes cast at the meeting and thereafter unblock the votes cast through remote e-voting in the presence of at least two witnesses not in the employment of the Company and shall make, not later than two working days from the conclusion of the AGM, a consolidated scrutinizer's report of the total votes cast in favour or against, if any, to the Chairman of the meeting or a person authorized by him in writing, who shall countersign the same and declare the result of the voting forthwith.
- XIII. The Results declared along with the report of the Scrutinizer shall be placed on the website of the Company i.e. www. centurytextind.com and on the website of NSDL i.e. www.evoting.nsdl.com immediately after the declaration of the result, by the Chairman of the meeting or a person authorized by him in writing. The results shall also be immediately forwarded to the Stock Exchanges viz. BSE Limited and National Stock Exchange of India Limited and displayed on the Notice Board of the Company at the Registered office at Century Bhavan, Dr. Annie Besant Road, Worli, Mumbai 400 030.

By Order of the Board,

Place: Mumbai Dated: 24th June, 2024 ATUL K. KEDIA Company Secretary Membership No.: ACS 10100

Registered office:

Century Bhavan, Dr. Annie Besant Road, Worli, Mumbai- 400 030. CIN: L17120MH1897PLC000163 Tel. No.: +91-22-2495 7000; E-mail: ctil.secretary@adityabirla.com Website: www.centurytextind.com

ANNEXURE TO THE NOTICE

I. Explanatory Statement under Section 102(1) of the Companies Act, 2013

Item No. 4

Recently operations at the Textile plant viz. Birla Century, Bharuch, were discontinued except for certain minor manufacturing activities and supply chain operations relating to supply of yarn to Birla Advanced Knits Pvt. Ltd., Joint Venture of the Company and Grasim Industries Ltd. to continue at the said plant. Therefore, presently only two businesses viz. Real Estate Development and Pulp and Paper are being pursued by the Company. Since the Company's focus is now on Real Estate business, it is considered appropriate that the name of the Company should be suitably changed so as to give a better perspective of its activities. Accordingly, the Board of Directors of the Company in its meeting held on 7th May, 2024 had considered and approved the proposed change in the name of the Company from 'Century Textiles and Industries Limited' to 'Aditya Birla Real Estate business and the consequent amendment to the Memorandum of Association and Articles of Association of the Company as may be required subject to the approval of the shareholders of the Company by way of a Special Resolution and further subject to approval of the Central Government (power delegated to Registrar of Companies) and any other Regulatory authorities as may be necessary.

Further, the Company has received name availability letter dated 1st June, 2024 from the Registrar of Companies, Central Registration Centre, informing no objection with respect to change in the name of the Company as proposed above. The proposed change of name would be subject to the necessary approvals in terms of the provisions of the Companies Act, 2013.

As required by the Regulation 45(3) of SEBI (Listing Obligations and Disclosure Requirements) Regulations, 2015 a Certificate from a practicing Chartered Accountant about compliance with conditions provided in sub-regulation (1) is enclosed to the notice as 'Annexure I'.

None of the Directors or any Key Managerial Personnel or any other relative of the Directors / Key Managerial Personnel of the Company are, in any way concerned or interested, financially or otherwise, in the resolution set out at Item No.4 of the accompanying notice.

The Board of Directors recommends the Special Resolution set out in Item No.4 of the notice for approval by the members.

ltem No. 5

The Board of Directors of the Company, pursuant to the recommendation of the Nomination and Remuneration Committee, has proposed to the Members of the Company, the appointment of Mr. Sunirmal Talukdar (DIN: 00920608) as an Independent Director of the Company, not liable to retire by rotation, who shall hold office for a term commencing from 24th July, 2024 to 5th December, 2026.

The Company has received a notice in writing from a Member under section 160 of the Companies Act, 2013 ("the Act") proposing the candidature of Mr. Sunirmal Talukdar for the office of Director of the Company.

Brief details of Mr. Sunirmal Talukdar is given as hereunder:

Mr. Talukdar (aged 72 years) is a Chartered Accountant from the Institute of Chartered Accountants of India and B.Sc. (Bachelor of Science) from St. Xavier's College, Calcutta University. He has over 3 decades of rich & comprehensive experience backed by benchmark competencies in the areas of Strategic & Tactical Planning, Mergers & Acquisitions, Corporate Governance, Project Evaluation & Financing, Equity & Debt Syndication, Internal Control/Audit Compliance, Direct/Indirect & International Taxation, Organizational Restructuring etc.

He retired as Group Executive President and Chief Financial Officer of Hindalco Industries Limited in 2012. Afterward, he worked with Haldia Petrochemicals Limited as Head-F&A, EVP, and CFO from November 2016 to November 2018. He holds Independent Directorship in various listed and unlisted companies viz. Aditya Birla Fashion and Retail Limited, Heubach Colorants India Limited, India Carbon Limited, Sasken Technologies Limited, Innvol Medical India Limited and Indvinity Clothing Retail Private Limited.

Mr. Sunirmal Talukdar would be entitled to sitting fees for attending the meetings of the Board of Directors and Committees thereof. In addition, he would be entitled to commission as determined each year by the Board of Directors within the limits approved by the Members of the Company for the Non-Executive Directors of the Company.

Mr. Sunirmal Talukdar is not disqualified from being appointed as a Director in terms of Section 164 of the Act and has given his consent to act as a Director.

The Company has received a declaration from Mr. Sunirmal Talukdar stating that he meets the criteria of independence as prescribed under sub-section (6) of section 149 of the Act and Regulation 16(1)(b) of the SEBI (Listing Obligations and Disclosure Requirements) Regulations, 2015 ("Listing Regulations"). Mr. Sunirmal Talukdar is not debarred from holding the office of Director pursuant to any Order issued by the Securities and Exchange Board of India (SEBI) or any other authority.

In the opinion of the Board, Mr. Sunirmal Talukdar fulfills the conditions for appointment as an Independent Director as specified in the Act and the Listing Regulations. Mr. Sunirmal Talukdar is independent of the management.

Copies of the draft letter of appointment of Mr. Sunirmal Talukdar setting out terms and conditions of appointment is available for inspection by the members in electronic form at the Registered Office of the Company between 10:00 a.m. to 12:00 noon, on all working days (except Saturdays, Sundays and Public Holidays), up to the date of the Annual General Meeting (AGM).

The Board is of the view that the relevant skills, knowledge, experience, and expertise of Mr. Sunirmal Talukdar will be of immense benefit and value to the Company and, therefore, recommends his appointment to the Members.

Save and except Mr. Sunirmal Talukdar and his relatives to the extent of their shareholding interest, if any, in the Company, none of the other Directors, Key Managerial Personnel (KMP) of the Company and their relatives are, in any way, concerned or interested, financially or otherwise, in the Resolution set out at Item No. 5 of the Notice.

The Board recommends the Special Resolution set out in Item No. 5 of the Notice for approval of the Members.

Item No. 6

The Board of Directors of the Company, pursuant to the recommendation of the Nomination and Remuneration Committee, has proposed to the Members of the Company, the appointment of Mr. Pramod Kabra (DIN: 02252403) as an Independent Director of the Company, not liable to retire by rotation, who shall hold office for first term of 5 years from 24th July, 2024 to 23rd July, 2029.

The Company has received notice in writing from a Member under section 160 of the Companies Act, 2013 ("the Act") proposing the candidature of Mr. Pramod Kabra for the office of Director of the Company.

Brief details of Mr. Pramod Kabra is given as hereunder:

Mr. Kabra (aged 64 years) is currently an advisor to a private equity firm – True North. Earlier he spent 16 years as a General Partner of True North. Prior to this, he worked in various senior positions in Hindustan Lever Ltd. and Unilever PLC. He was on the global category board of Unilever's home care business (London), head of treasury for Asia & Africa (Singapore), and head of purchasing for Hindustan lever (Mumbai). He is a chartered accountant by qualification. He is on the board of Shree Digvijay Cement Company Limited and Atria Convergent Technologies Private Limited. Earlier he was part-time chairman of Fincare Small Finance Bank. His area of experience and expertise includes business strategy, capital allocation, supply chain, and digital transformation.

Mr. Pramod Kabra would be entitled to sitting fees for attending the Meetings of the Board of Directors and Committees thereof. In addition, he would be entitled to commission as determined each year by the Board of Directors within the limits approved by the Members of the Company for the Non-Executive Directors of the Company.

Mr. Pramod Kabra is not disqualified from being appointed as a Director in terms of Section 164 of the Act and has given his consent to act as a Director.

The Company has received declaration from Mr. Pramod Kabra stating that he meets the criteria of independence as prescribed under sub-section (6) of section 149 of the Act and Regulation 16(1)(b) of the SEBI (Listing Obligations and Disclosure Requirements) Regulations, 2015 ("Listing Regulations"). Mr. Pramod Kabra is not debarred from holding the office of Director pursuant to any Order issued by the Securities and Exchange Board of India (SEBI) or any other authority.

In the opinion of the Board, Mr. Pramod Kabra fulfills the condition for appointment as an Independent Director as specified in the Act and the Listing Regulations. Mr. Pramod Kabra is independent of the management.

Copies of the draft letter of appointment of Mr. Pramod Kabra setting out terms and conditions of appointment is available for inspection by the Members in electronic form at the Registered Office of the Company between 10:00 a.m. to 12:00 noon, on all working days (except Saturdays, Sundays and Public Holidays), up to the date of the Annual General Meeting (AGM).

The Board is of the view that the relevant skills, knowledge, experience, and expertise of Mr. Pramod Kabra will be of immense benefit and value to the Company and, therefore, recommends his appointment to the Members.

Save and except Mr. Pramod Kabra and his relatives to the extent of their shareholding interest, if any, in the Company, none of the other Directors, Key Managerial Personnel (KMP) of the Company and their relatives are, in any way, concerned or interested, financially or otherwise, in the Resolution set out at Item No. 6 of the Notice.

The Board recommends the Special Resolution set out in Item No. 6 of the Notice for approval of the Members.

Item No. 7

In pursuance of Section 148 of the Companies Act, 2013 ('Act') and Rule 14 of the Companies (Audit and Auditors) Rules, 2014, the Board is required to appoint an individual who is a Cost Accountant in Practice, or a firm of Cost Accountants in Practice, as Cost Auditor on the recommendations of the Audit Committee. The remuneration recommended by the Audit Committee shall be considered and approved by the Board of Directors and ratified by the shareholders.

On the recommendation of the Audit Committee, the Board at its meeting held on 7th May, 2024, has considered and approved the appointment of M/s. R. Nanabhoy & Co., (Firm Registration No.: 000010) Cost Accountants, for conducting the Cost Audit of the Company's manufacturing units viz. Birla Century, Jhagadia, Bharuch, Gujarat and Century Pulp & Paper, Lalkua, Nainital, Uttarakhand, at the remuneration as mentioned in the resolution for this item of the Notice.

In making the decision on the appointment and remuneration of the Cost Auditors, the Audit Committee of Directors considered the Cost Auditors' performance during the previous year(s) in examining and verifying the accuracy of the cost accounting records maintained by the Company.

15

M/s. R. Nanabhoy & Co. have furnished a certificate regarding their eligibility for appointment as Cost Auditors of the Company. They have vast experience in the field of cost audit and have conducted the audit of the cost records of the Company for previous years under the provisions of the Act.

None of the Directors and/or Key Managerial Personnel of the Company and their relatives is concerned or interested, financially or otherwise, in the resolution set out at Item No. 7 of the accompanying Notice.

The Resolution at Item No. 7 of the Notice is set out as an Ordinary Resolution for approval and ratification by the members in terms of Section 148 of the Act.

The Board of Directors commends the Ordinary Resolution set out at Item No. 7 of the Notice for approval by the members.

II. Details of Directors seeking appointment/re-appointment at the ensuing Annual General Meeting fixed on 23rd July, 2024, as required under Regulation 36(3) of the Securities and Exchange Board of India (Listing Obligations and Disclosure Requirements) Regulations, 2015 and clause 1.2.5 of Secretarial Standard - 2 on General Meetings are given hereunder. -

Name of the Director	Mr. Kumar Mangalam Birla	Mr. Sunirmal Talukdar	Mr. Pramod Kabra
Director Identification Number (DIN)	00012813	00920608	02252403
Date of Birth/Age (Completed years)	14 th June, 1967 / 57 years	06 th December, 1951 / 72 years	20 th October, 1959 / 64 years
Date of appointment on the Board	7 th February, 2006	24 th July, 2024	24 th July, 2024
Expertise in specific Functional areas/Brief resume	Industrialist having rich business experience. (For detailed profile, please refer company's website: www. centurytextind.com)	Strategic & Tactical Planning, Mergers & Acquisitions, Corporate Governance, Equity & Debt Syndication, Internal Control/Audit Compliance, Direct /Indirect & International Taxation, Organizational Restructuring.	Business Strategy, Capital Allocation, Supply Chain, and Digital Transformation.
Qualification(s)	 Chartered Accountant MBA from the London Business School 	 Chartered Accountant B.Sc. (Bachelor of Science) from St. Xavier's College, Calcutta University. 	Chartered Accountant
Number of Board meetings held and attended during the FY2023-24	01 out of 08 meetings	Not Applicable	Not Applicable
List of other Directorships held excluding Foreign Companies, Companies under Section 8 of the Companies Act, 2013 and Private Companies	 Grasim Industries Limited Hindalco Industries Limited Ultratech Cement Limited Aditya Birla Fashion and Retail Limited Aditya Birla Capital Limited Aditya Birla Sun Life Insurance Company Limited Vodafone Idea Limited 	 Aditya Birla Fashion and Retail Limited India Carbon Limited Heubach Colorants India Limited Sasken Technologies Limited Innvol Medical India Limited 	 Shree Digvijay Cement Co Limited Atria Convergence Technologies Limited
List of Listed entity from which he has resigned as a Director in the past three years	Aditya Birla Sun Life AMC Limited	Titagarh Rail Systems Limited	None

Name of the Director	Mr. Kumar Mangalam Birla	Mr. Sunirmal Talukdar	Mr. Pramod Kabra
Chairman/Member of the committees of the Board of other companies in which he is a Director®	Nil	 <u>Audit Committee:</u> 1. Aditya Birla Fashion and Retail Limited - Chairman 2. Sasken Technologies Limited - Chairman 3. Heubuch Colorants India Limited - Chairman <u>Stakeholders' Relationship</u> <u>Committee:</u> 1. Heubuch Colorants India Limited - Member 	 <u>Audit Committee:</u> 1. Shree Digvijay Cement Co Limited - Member 2. Atria Convergence Technologies Limited - Member <u>Stakeholders' Relationship</u> <u>Committee:</u> 1. Shree Digvijay Cement Co Limited - Member
Shareholding in the Company including shareholding as a beneficial owner	Nil	Nil	Nil
Relationship between Directors inter se and other Key Managerial Personnel of the Company*	Son of Smt. Rajashree Birla	None	None
Terms and Conditions of appointment/ re-appointment along with details of remuneration last drawn by such person	Terms and Conditions of appointment or reappointment are as per Nomination and Remuneration Policy of the Company. Remuneration for FY2023-24 is ₹ 33.83 lacs by way of sitting fees and commission.	Terms and Conditions of appointment are as per Nomination and Remuneration Policy of the Company. Remuneration for FY 2023-24 - Not Applicable	Terms and Conditions of appointment are as per Nomination and Remuneration Policy of the Company. Remuneration for FY 2023-24 - Not Applicable

[®] Committee positions only of Audit Committee and Stakeholders' Relationship Committee in public companies have been considered.

* Under the Companies Act, 2013.

By Order of the Board,

Place: Mumbai Dated: 24th June, 2024

ATUL K. KEDIA

Company Secretary Membership No.: ACS 10100

Registered office:

Century Bhavan, Dr. Annie Besant Road, Worli, Mumbai - 400 030. CIN: L17120MH1897PLC000163 Tel. No.: +91-22-2495 7000; E-mail: ctil.secretary@adityabirla.com Website: www.centurytextind.com DANGI & ASSOCIATES CHARTERED ACCOUNTANTS P. K. DANGI – B. Com FCA

PROPRIETOR



Office No. 4117, 2nd Floor, Eaze Zone, Opp. Rustomjee Ozone Tower, Off Link Road, Malad (w), Mumbai – 64 E-Mail: <u>dangiassociates68@gmail.com</u> Mobile: 9869465945

TO WHOM SOEVER IT MAY CONCERN

On the basis of review of necessary documents, records and available information as on the date of certificate and explanation provided to me by Century Textiles and Industries Limited (CIN L17120MH1897PLC000163) (the "Company") having its registered office at Century Bhavan, Dr. Annie Besant Road, Worli, Mumbai – 400 030, I certify the following in terms of Regulation 45(1) of the SEBI (Listing Obligations and Disclosure Requirements) Regulations, 2015:

- a. the Company was incorporated as 'The Century Spinning & Manufacturing Company Limited' on 20th October, 1897 and later changed its name to 'Century Textiles and Industries Limited' on 26th May, 1987. Since then, there has been no change in the name of the Company. In view of the same, complying with the condition of a time period of at least one year being elapsed from the last name change does not arise.
- b. the condition of at least fifty percent of the total revenue in the preceding one year period to be accounted for by the new activity suggested by the new name is not applicable as there is no new business activity commenced by the Company.
- c. since, the business of real estate is not a new activity, in as much as the same has been carried on by the Company since last few decades, the condition of investment of amount of at least fifty percent of the assets in the new activity / project is not applicable.

This certificate is issued as per requirements of Regulation 45(3) of SEBI (Listing Obligations and Disclosure Requirements) Regulations, 2015.

This is to certify that the abovementioned information is true to the best of my knowledge and belief, according to the books and documents/records produced before me for verification and relied upon & on the request of the management of the Company for onward submission.

Date: 24/05/2024 **Place:** Mumbai **UDIN No.** 24031274BKEATS4295



For Dangi & Associates Chartered Accountants Firm Registration No.: 102104 W

(Praveen Dangi) Proprietor Membership No.: 031274

FOR INFORMATION OF THE SHAREHOLDERS

I. For ease of participation by members, provided below are key details regarding the 127th AGM for reference:

Sr. No.	Particulars	Details of access	
1	Day, Date & Time of 127 th AGM	Tuesday, 23 rd July, 2024; 02:30 P.M.	
2	Book Closure (both days inclusive)	Friday, 12 th July, 2024 to Tuesday, 23 rd July, 2024	
3	Cut-off date for dividend for shares held in electronic form	Thursday, 11 th July, 2024	
4	Cut-off date for e-voting	Tuesday, 16 th July, 2024	
5	Period for remote e-voting	Thursday, 18 th July, 2024 from 09:00 a.m. IST to Monday, 22 nd July, 2024 till 05:00 p.m. IST.	
6	E-mail ID and period of registration for members who would like to express their views or ask questions during the AGM	ion for members ctil.secretary@adityabirla.com	
7	E-mail ID for resident individual with PAN who is not liable to pay income tax need to submit form 15G/15H & Non-resident Shareholders Form 10F by	Monday, 8 th July, 2024 ctil.investorrelations@adityabirla.com	
8	Username and password for Video Conferencing (VC)	Members may attend the AGM through VC by accessing the link https://www.evoting.nsdl.com by using the remote e-voting credentials. Please refer the instructions provided in the Notice.	
9	Helpline number and e-mail id for any query regarding VC participation and e-votingNSDL: evoting@nsdl.com / 022 - 4886 7000 Contact: Mr. Amit Vishal, Deputy Vice President- NSD		
10	E-mail ID and period for members seeking any information about the financial statements or any matter to be placed at the 127 th AGM		
11	Registrar and Share Transfer Agent- Contact detailsLink Intime India Private Limited C-101, 247 Park, L.B.S. Marg, Vikhroli (West), Mumbai-400 083. Tel No.: +91-8108116767 Email ID - rnt.helpdesk@linkintime.co.in.		
12	Century Textiles and Industries Limited- Contact details	Century Textiles and Industries Limited Century Bhavan, Dr. Annie Besant Road, Worli, Mumbai- 400 030. Tel: 022- 24957000 Email id: ctil.investorrelations@adityabirla.com.	

II. Process for registration of email id for obtaining Annual Report and user ID/password or e-voting and updation of account mandate for receipt of dividend:

Physical Holding	Send a request to the Registrar and Transfer Agents of the Company, LIIPL at rnt.helpdesk@ linkintime.co.in providing Form ISR-1 containing Folio No., Name of a shareholder, scanned copy of the share certificate (front and back), PAN (self-attested scanned copy of PAN card), AADHAR (self-attested scanned copy of Aadhar Card) for registering email address.
	Following additional details need to be submitted to LIIPL in case of updating Bank Account Details:
	a) Name and Branch of the Bank in which you wish to receive the dividend,
	b) the Bank Account type,
	c) Bank Account Number allotted by their banks after the implementation of Core Banking Solutions,
	d) 9 digit MICR Code Number; and
	e) 11 digit IFSC Code,
	f) a scanned copy of the cancelled cheque bearing the name of the first shareholder.
Electronic (Demat) Holding	Please contact your Depository Participant ('DP') and register your email address and bank account details in your Demat account, as per the process advised by your DP.

A FORCE FOR GOOD







INTEGRATED ANNUAL REPORT 2023-24

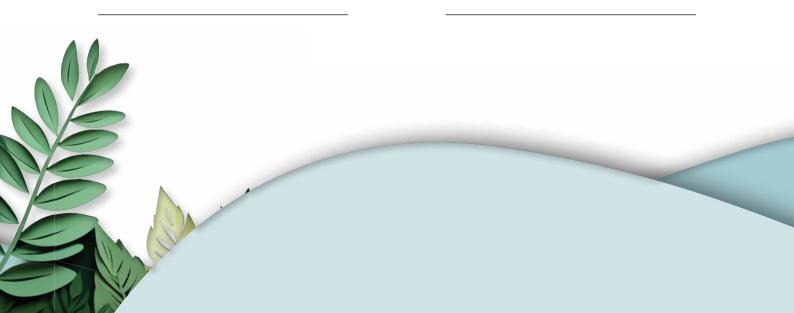
A TRIBUTE TO THE LEGENDS



SHRI BASANT KUMAR BIRLA 12th January 1921 - 3rd July 2019



SHRI ADITYA VIKRAM BIRLA 14th November 1943 - 1st October 1995



Our Group Purpose Statement

TO ENRICH LIVES, BY BUILDING DYNAMIC AND RESPONSIBLE BUSINESSES AND INSTITUTIONS, THAT INSPIRE TRUST.

Theme

Through this Report, **Century Textiles and Industries Limited** (CTIL) proudly unveils its transformative journey as a "Force for Good". Guided by our commitment to ethical conduct, sustainability, and societal impact, we exemplify how our innovative solutions and responsible practices are driving positive change across communities and industries. With transparency and accountability, we showcase our impact as a "Force for Good", shaping a sustainable and inclusive future for all.

Our commitment to being a "Force for Good" is not just a tagline; it is the cornerstone of our Group's Purpose. Each of our Purpose Principles intrinsically contribute to this overarching theme. We foster "Enduring Bonds" by building trust with stakeholders and nurture long-term relationships built on shared values. Our "Grounds Up Entrepreneurship" fuels innovation and a proactive approach to tackling challenges, creating positive change. "Value Maximisation" goes beyond just financial gain; it extends to creating lasting value for all our stakeholders. Our "Multiple Forms" structure allows us to tailor solutions that address diverse needs and maximise our collective impact. Finally, our

"Force for Good" principle embodies our belief that corporations have a responsibility to contribute to a more prosperous and sustainable future. By integrating these principles into our daily operations, we strive to be a true enabler of good in the world.

In an era where businesses are increasingly being called upon to be agents of positive change, CTIL endeavours to stand tall as a beacon of progress. Our commitment to making a meaningful difference extends beyond the bottom line; this idea is ingrained in our DNA. As we unveil our Integrated Annual Report, we invite you on our journey with us through the past year's

н

н

×.

н

н

accomplishments, challenges, and, most importantly, the impact we have had as a **"Force for Good"**.

Our journey is driven by the collective efforts of all our stakeholders. Through collaboration and innovation, we leverage our resources and expertise to tackle complex issues head-on. From deploying cutting-edge technologies, to enhancing accessibility and inclusivity and fostering diversity and inclusion within our Company, we recognise the transformative power of collective action in driving positive change.

At CTIL, both our verticals stand as beacons of positivity, driven by our dedication to customer satisfaction, sustainability, and community well-being We embrace customer-oriented strategies, transparent communication, and innovative design to tailor our products to meet the diverse needs of micro markets, all while upholding quality, safety, and environmental stewardship. Leveraging digital technologies, we enhance customer experiences, satisfaction, and loyalty, while ensuring product quality and effectively communicating our sustainability initiatives. Our expansion into new markets, coupled with our unwavering commitment to brand credibility, fuels our continued growth while reinforcing our role as a "Force for **Good**" in the industry. Through a holistic approach to sustainability and customercentric engagement, demonstrated by initiatives in water management, waste recycling, and renewable energy adoption, we demonstrate our profound dedication to environmental conservation and responsible development.

Our Pulp and Paper business aligns its economic ambitions with the Paris Agreement and United Nations Sustainable Development Goals (UN SDGs) by implementing sustainable forestry practices, reducing carbon emissions through energy-efficient operations, and promoting responsible consumption and production. Similarly, our Real Estate business contributes by adopting green building standards, implementing energy-efficient practices, and prioritising sustainable urban development to mitigate climate change and promote inclusive growth.

In this Report, we provide a comprehensive overview of our impact across key areas, from social and environmental performance to governance and ethics. As we reflect on the past year's achievements, we also look ahead with optimism and determination. Our commitment to being a **"Force for Good"** will continue to guide our strategic priorities and decision-making processes. By embracing innovation, fostering partnerships, and staying true to our values, we remain steadfast in our mission to empower progress and shape a sustainable future for all.

Table of Content

06-33 Introduction

- 06 About the Report
- 08 Key Performance Highlights
- 10 Leadership Speaks
 - 10 Message from the Chairman
 - 14 Message from Managing Director
 - 16 Message from Chief Financial Officer
 - 18 Message from Managing Director and Chief Executive Officer, Birla Estates Private Limited
 - 20 Message from Chief Human Resources Officer
 - 22 Message from Head-Sustainability
- 24 CTIL: A Legacy of Growth and Innovation
- 26 Our Business Verticals
- 28 Corporate Governance
- 30 Board Committees

34-55 Value Creation Process

- 34 Approach to Value Creation
- 38 Strategic Objectives
- 44 Business Opportunities
- 46 Internal and External Environment
- 48 Stakeholder Engagement
- 52 Materiality Assessment

56-139 Our Capitals

- 58 Financial Capital
- 64 Manufactured Capital
- 80 Human Capital
- 96 Natural Capital
- 114 Social & Relationship Capital
- 132 Intellectual Capital



142-162 Appendix

- 140 GRI Content Index
- 152 UN SDG Linkages
- 154 Glossary Abbreviations
- 158 Independent Assurance Statement

164-298 Statutory Reports

- 164 Directors' Report
- 176 Management Discussion And Analysis Report
- 184 Annexure I-V (inclusive of disclosure in AOC-1)
- 196 Corporate Governance Report
- 220 Business Responsibility and Sustainability Report

299-516 Financial Statements

- 299 Standalone Financial Statements
- 405 Consolidated Financial Statements including 5 years highlights and statement of assets and liabilities for 5 years



About the Report

Purpose of the Report

P

Integrated Annual Report 2023-24 (hereinafter referred to as "this Report"), corresponding to the Integrated Annual Report of the previous fiscal year, aligns CTIL's material sustainability issues with respective chapters, presenting a visual representation of the value creation path within the Company's long-term vision. By seamlessly integrating financial and non-financial performance indicators spanning several years, this Report provides a comprehensive view of CTIL's achievements, strategies, risks, and opportunities. Our aim is to offer a clear and concise overview of CTIL's initiatives, showcasing how we generate value across short, medium, and longterm horizons while meeting the diverse needs of our stakeholders. Through this inclusive approach, we seek to build trust and strengthen relationships with our valued stakeholders, including customers, investors, employees, regulators, and society at large.

Reporting Standards and Frameworks

The Integrated Annual Report for FY 2023-24 has been meticulously crafted in accordance with the International Integrated Reporting Framework set forth by the International Financial Reporting Standards Foundation (IFRS). To ensure a comprehensive portrayal of the Company's performance, this Report is in accordance with the guidelines outlined by the Global Reporting Initiative (GRI) Standards 2021, also aligning the Company's endeavours with the United Nations Sustainable Development Goals (UN SDGs). Furthermore, the financial and statutory data provided in this Report adheres strictly to the stipulations of the Companies Act, 2013, including its accompanying rules, as well as the Indian Accounting Standards. We have diligently followed the regulations laid out by the Securities and Exchange Board of India (SEBI) (Listing Obligations and Disclosure Requirements) Regulations, 2015, and the Secretarial Standards. Moreover, this Report integrates the Business Responsibility and Sustainability Report (BRSR) for the Company for FY 2023-24, ensuring a comprehensive and transparent depiction of CTIL's operations and impacts.

Reporting Scope and Boundaries

 \odot

The information covered in this Report is for the period of 1st April, 2023 – 31st March, 2024. The reporting scope and boundary is applicable for financial and non-financial disclosures made by the Company. This Report offers a comprehensive overview of the Company's operations, covering its business segments like **Real Estate (Birla Estates), Pulp and Paper (Century Pulp and Paper)** and **Textile (Birla Century).**

The reporting scope for this year's Report includes project sites situated in Mumbai-MMR (Maharashtra), Bengaluru (Karnataka), Gurugram (NCR, Haryana), as well as all manufacturing facilities located in Jhagadia (Gujarat) and Lalkua (Uttarakhand).

Textiles operations of the Company namely Birla Century plant, Jhagadia, Bharuch, Gujarat has been discontinued due to non-viability, except minor manufacturing activities and other tasks relating to supplying yarn to Birla Advanced Knits Pvt. Ltd. (a Joint venture of the Company and Grasim Industries Ltd.) is continuing.

The key material aspects discussed in this Report are important to our operations as well as our value chain partners, customers, communities, and other stakeholders. We remain steadfast in our commitment to annually report on our Environmental, Social, and Governance (ESG) initiatives and activities using the integrated reporting methodology, and where applicable, historical trends have been emphasised, and any exclusions have been transparently disclosed in the relevant sections.

CTIL issues its reports annually, with financial summaries provided on a quarterly basis. For any inquiries related to this Report, please contact Mr. Yogesh Natu at: ctil.esgcentury@adityabirla.com or call at: +91 22- 24957000.

2

Materiality

0

Ŵ

We approach materiality from a strategic and value creation perspective. Issues, opportunities, and challenges that have material impact on our business and the ability to create sustainable value for stakeholders form the basis of the contents of the Integrated Report. By using the materiality criteria to determine what information is important to our stakeholders, we have arrived at these conclusions. To identify potential material matters and rank them according to their relevance and potential influence on our stakeholders, strategy, and ability to create value, we have gathered inputs from all our business segments and important stakeholders. This involved conducting extensive surveys, engaging in meaningful discussions with internal and external stakeholders, scoring of each topic, and creating a materiality matrix.

In FY 2023–24, we conducted an extensive materiality assessment that engaged both internal and external stakeholders. This process facilitated a thorough understanding of the interrelation between material issues, business risks, goals, and value creation.

Statement of Responsibility

The Board of Directors (hereinafter referred to as the 'Board') affirms that CTIL's Integrated Report for the FY 2023-24 effectively addresses significant issues, offers a clear and comprehensive understanding of our strategy, and showcases our ability to create long-term value.

The components of this Report, formulated under the guidance of our senior management after incorporating inputs from various essential functional teams, are duly recognised by our Board. It is important to note that certain statements within this Report are forward-looking statements pertaining to our business operations. These statements involve risks based on assumptions, which may deviate from actual results. They rely on projections and industry trends, representing our expectations under those assumptions. These assumptions encompass all statements other than historical facts, encompassing performance snapshots, business strategy, mitigation plans, and objectives for future operations.

CTIL does not undertake any obligation to publicly update forward-looking statements, whether due to new information, future events, or other factors.

Restatement of Information

As CTIL continues to progress in its commitment to transparent reporting and disclosures, it consistently reviews its data collation processes concerning various Key Performance Indicators (KPIs). This may involve restating certain information previously published. Any restated information from previous Integrated Reports is denoted by (R#), signifying the revision made to ensure accuracy and alignment with current reporting standards.

In FY 2023–24 reporting, no restatement has been made.

External Assurance

, 🕑

The disclosures made, based on GRI indicators and the BRSR, in this reporting period we have undergone an external assurance by an independent external auditor, TUV India Private Limited, who conducted a thorough due diligence. The assurance was conducted in reference to GRI standards, BRSR and ISAE 3000 (Revised) requirements.

The 'Independent Assurance Statement' is included on the 158 pages in the Report.

Key Performance Highlights

- 12% Reduction in energy consumption intensity in comparison to FY 2022-23.
- 9% Reduction in water withdrawal in comparison to FY 2022-23.
- CTIL's Real Estate segment's commercial project, Birla Centurion achieved Zero Liquid Discharge (ZLD).
- Maintained 99% diversion of waste from landfill.

Environmen

ocia

- All commercial Buildings are IGBC Platinum Certified.
- 5 residential Buildings have achieved IGBC/LEED Gold or Higher Pre-Certification.
- 62.04% of our input materials are sourced responsibly and sustainably.



- ₹ 4.88 Crores spent on CSR projects.
- 1,18,208 Lives impacted through CSR initiatives.
- 19% Increase in diversity ratio in comparison to FY 2022-23.
- 16.54 hours of average training provided to employees and workers.
- All plants have been accredited with Occupational Health and Safety Management System (45001:2018)
- Zero fatalities across CTIL's operations for FY 2023-24 in comparison to 2 fatalities in FY 2022-23.



 $(\widehat{\ })$



Century Textiles and Industries Limited Integrated Annual Report 2023-24

9

Leadership Speaks

Message from the Chairman



Guided by our Purpose 'To enrich lives, by building dynamic and responsible businesses and institutions, that inspire trust', and by leveraging our resources, expertise, and influence, we aspire to be a catalyst for meaningful impact, shaping a future where business serves as a force for good in everything that we touch and do. Dear Stakeholders,

In an era marked by unprecedented global challenges, the imperative for businesses to transcend conventional paradigms has never been more pressing. At the Aditya Birla Group, we recognise that our success is intrinsically tied to the well-being of society and the planet we inhabit. As custodians of progress and stewards of sustainable growth, we embrace the ethos of being a force for good in all facets of our operations. At the heart of our philosophy lies the conviction that business can and must serve as a catalyst for positive change. Beyond the pursuit of profit margins, we envision a world where economic prosperity harmonises with social welfare and environmental stewardship.

This vision guides our strategic decisions, propelling us to harness the transformative power of business to create collective prosperity. Being a force for good entails a multifaceted approach that extends across our entire value chain. From fostering inclusive growth and empowering local communities to mitigating environmental impact and creating prosperity for our nation and its people, our commitment to operating responsibly is woven into the fabric of our business endeavours. It is part of our DNA and our legacy. It defines who we are.

By creating value for all stakeholders – shareholders, employees, customers, and society at large – we aim to nurture an ecosystem of mutual benefit and collective advancement. This philosophy underpins our unwavering dedication to ethical governance, transparent communication, and responsible business practices. As we navigate the complexities of a rapidly evolving world, we remain steadfast in our commitment to being agents of positive change.

Guided by our Purpose 'To enrich lives, by building dynamic and responsible businesses and institutions, that inspire trust', and by leveraging

By creating value for all stakeholders - shareholders. employees, customers, and society at large we aim to nurture an ecosystem of mutual benefit and collective advancement.

our resources, expertise, and influence, we aspire to be a catalyst for meaningful impact, shaping a future where business serves as a force for good in everything that we touch and do.

Global Economy: Resilience in Motion

The global economy exhibited remarkable resilience and divergence during 2023, defying fears of stagflation and recession. Increased government spending, notable labour force participation, and continued household consumption growth supported global economic growth last year. Despite substantial interest rate hikes by central banks, economic activities worldwide grew steadily, buoyed by household demand fuelled by pandemic savings and supportive policies in mortgage and housing markets. These growth drivers mitigated the impact of policy rate increases. Major central banks, led by the US Federal Reserve, have likely reached their peak rate hikes. Expectations are for rate cut initiations during the latter part of 2024, signalling cautious optimism for the global economy

and financial markets. Global economic growth is estimated at 3.2% in 2023 and projected to continue at the same pace in 2024 and 2025, albeit these growth rates are at historically low levels.

The US economy was a standout in 2023, with GDP growth exceeding long-run averages at 4.9% in Q3 and 3.4% in Q4, driven by robust services growth and a resurgence in manufacturing activity. Simultaneously, as the Fed raised rates and supply constraints eased, inflation declined to 1.7% in Q4, undershooting the 2% target. This "miracle" of strong growth and low inflation defied the recessionary predictions of most economists.

In contrast, Europe slowed to just 0.4% GDP growth in 2023, weighed down by reduced household spending from elevated energy costs tied to the Russia-Ukraine conflict and tighter monetary policy. Prospects for 2024 remain subdued at 0.8% growth, constrained by strained fiscal positions limiting any growth impetus.

China experienced a 5.2% growth rate in 2023 and is projected to expand by 5% in 2024 and 4.5% in 2025, bolstered by policy support measures. However, a protracted property crisis remains a major drag on growth.

Global economic prospects have improved as major economies have averted a severe

11 ÷.

4

um

Шщ HPH р I

рŤ

downturn, reducing inflation without raising unemployment. However, the outlook remains cautiously optimistic. Persistent challenges include prolonged high interest rates, debt sustainability issues, ongoing geopolitical tensions, and escalating climate risks, all of which continue to impede growth.

India: Leading the Way

Yet, for India, the picture is promising amid a globally uncertain macroeconomic environment. India's economy has shown resilience, with real GDP growth of 8.2% in FY 2023-24, making it the fastest-growing major economy and the fifth largest globally. Structural reforms and domestic household demand are key drivers of India's growth. Inflation has eased, supported by monetary policy actions and supply-side interventions. India is expected to grow at 7.2% in FY 2024-25.

The banking sector has seen improvements in earnings, governance, and balance sheets. Non-banking financial companies (NBFCs) also show sound performance, contributing to credit growth in the private sector. Prudent policies and regulatory measures aim to safeguard financial stability

Century Textiles and Industries Limited


Integrated Annual Report 2023-24

lj

l

h

lj



in India. The Indian rupee has managed relative stability supported by improved external balances, including a moderation in the current account deficit and robust forex reserves. Increased services exports have been supportive of the external balance. India's FinTech ecosystem, supported by initiatives like the Unified Payments Interface (UPI), has transformed financial services, promoting inclusion and digitisation.

Hence, despite global challenges, the Indian economy is poised for sustained growth. We believe collective actions and focused measures by the government have helped overcome past challenges and will realise India's growth potential in the future. To summarise, the Indian economy has demonstrated resilience, supported by reforms, low core inflation, and a sound financial sector. Continued focus on reforms will see India emerge as a key global growth engine.

Aditya Birla Group: In Perspective

Amid this economic backdrop, the Aditya Birla Group's strong performance in FY 2023-24 stands as a testament to our unwavering commitment to purpose-driven growth, driving sustained value creation for stakeholders across our diverse business portfolio.

This success is underpinned by our exceptional talent pool, whose dedication and entrepreneurial spirit are the true catalysts for our sustained achievements.

This year, we have advanced our purposedriven approach to business by integrating our purpose in every stage of the employee life cycle: hiring, induction, learning, performance appraisal and continuous employee connect.

Being the force Force for Good for ABGites

By enabling employees to develop capabilities and achieve their true potential, 186 learning events covering 4,700+ ABGites were held by Gyanodaya, our Learning and Leadership Development Centre In addition, 14,000+ ABGites were covered through outreach programmes, done closer to the employees in our Units / offices all over the globe. Robust digital learning, enabled 81% of the employees to learn at their convenience around topics of interest and need.

Our leaders play a crucial role in strengthening the succession pipeline. Through Business and Functional Talent Councils, they set the vision for their respective areas, identify the future capabilities needed for success, review the availability of talent, and agree on actions to enhance the talent pipeline. This year, over 12,000 employees (99% of the eligible population) underwent potential assessments, enabling us to identify high-potential talent across all levels and prepare them for leadership succession. As a result, 56% of critical mid and senior-level positions were filled through our internal pipeline. Additionally, the internal and external hiring ratio for senior management roles has improved from 59:41 to 75:25 over the past three years.

Our strong employer brand enabled us to attract high-quality talent for three new businesses built grounds-up: Birla Opus, Birla Pivot and Novel Jewels. We hired 14,800+ employees across levels in the management cadre, 75% of whom are millennials and GenZ.

We have maintained our focus on strengthening gender diversity, ensuring more women are in mainstream roles and leading strategic responsibilities across various functions and regions. Currently, women make up 15.6% of our management cadre, with 277 women holding senior and top leadership positions. We are also making a special effort to increase the representation of women in technical roles. For example, we have appointed our first female unit head for the battery enclosure plant, enrolled 25 women in a one-year apprenticeship program in core mining who will be placed in UltraTech, and have women serving as Territory Sales Managers at Birla Opus.

We strive to enrich the lives of our employees through integrated healthcare solutions that focus on their physical and emotional well-being, as well as that of their families. Our Digital Health and Well-Being app, AB Multiply, has enrolled 26,000 employees for holistic wellness services. Additionally, over 9,000 employees have benefitted from company-sponsored annual physical health check-ups. We have made significant efforts to reduce the stigma associated with mental health, ensuring that employees and their families can access professional and confidential counselling services when needed. Last year, over 1,000 employees or their family members sought help, marking an increase of more than 25%.

The results of ABG Vibes 2023, our annual engagement survey, reflect our commitment to being a force for good for our employees. The scores have improved in all areas across employee segments compared to the previous cycle: 91% of employees are proud to be associated with the Group, 93% would recommend the Group as a great place to work, and 87% see themselves working with the Group two years from now (an 8% increase from the last cycle). Additionally, 89% of employees find a sense of meaning and purpose in their work, and 91% are optimistic about the future of the business.

Indeed, the Aditya Birla Group stands at an exciting juncture. Many of our businesses are poised for transformational growth, while new ventures are emerging with a lot of promise. We are not just expanding in size but also diversifying in scope across various industries and regions.

Your Company's performance

CTIL delivered a robust performance in FY 2023-24, setting the foundation for transformational growth in the years ahead. On a consolidated basis, revenue stood at ₹ 4,264 Crores, and the Company reported a profit after tax of ₹ 304 Crores for FY 2023-24.

In our Real Estate vertical, Birla Estates, projects with a revenue potential of more than ₹ 45,000 Crores (~24.4 million sq. ft.) are under development (including presales of ~₹ 9,166 Crores). These projects focus on four key markets in India – the Mumbai Metropolitan Region (MMR), Bengaluru, the National Capital Region (NCR), and Pune. They deliver premium real estate across residential, commercial, and mixed-use segments. Silas, the second tower of our flagship project, Birla Niyaara, became the



Revenue

₹ **304** Crores

Profit after Tax

fastest selling project in Mumbai's luxury segment, with 68 units sold worth ₹ 2,391 Crores within a month of its launch.

Over 80% of the units in the first tower have already been sold. Overall, Birla Estates achieved sales of almost 1.7 million sq. ft. worth ₹ 3,985 Crores in FY 2023-24.

The revenue of the Pulp and Paper division had a marginal drop of 6%. The Capacity Utilisation for FY 2023-24 was 97% as compared to 95% in FY 2022-23.

To safeguard the environment, the Pulp and Paper division makes every effort to reduce its carbon footprint and environmental impact through continued improvements, process modifications, and adopting fuel switch or alternate renewable energy sources. Currently, 33.80% of the total energy requirement for the pulp and paper business is met by renewable energy, which is slated to rise to 65% by FY 2025-26.

This year, CTIL, curtailed its energy intensity compared to the previous year. Renewable energy constitutes 32% of the total energy consumption. CTIL also achieved a reduction in the energy and water consumption. Your Company aspires to reach 1.5 million plantations by FY 2026-27, paving the way to a wood-positive goal. Your Company's Research & Development (R&D) is focused on innovating high-quality products while minimising resource wastage. Your Company is effectively utilising biomass to reduce reliance on conventional fuels, supporting our nation's 2070 net zero target.

Conclusion

Your Company's multidimensional achievements underscore what has been a foundational philosophy of our Group that true corporate success is measured by the enduring value we create for all our stakeholders. And that is our legacy, our promise, and our future.

Kumar Mangalam Birla Chairman



Message from the Managing Director



We have an unwavering focus on quality, innovation, sustainability across all our business verticals, and are a "Force for Good", overall. We have the largest manufacturing facility for pulp and paper under one roof and are home to the real estate arm of Aditya Birla Group. I believe that although external market conditions can affect us, they undoubtedly cannot move us.

Dear Stakeholders,

I hope this message finds you in great health and positivity.

With the honest intent to inform you all about the progress we have made in the year gone by, I am glad to present to you CTIL's Integrated Annual Report. With a resilient performance this year despite the global slowdown and the strategic initiatives we took in response, we fortified the business across the verticals of Pulp and Paper, Real Estate and Textiles. Through planning, acumen, and a foresight for the future reflected in an EBITDA ₹ 376.60 Crores, our business sustained its travel on the growth trajectory. Concurrently, our firmly established Environmental, Social, and Governance (ESG) principles infused stability in the Company, positively affecting the financials to create a noteworthy value for stakeholders.

CTIL is a 125-year-old rich legacy built under the leadership of Mr. B. K. Birla. Today, as I write to you all, I am proud to say that we are one of the most trusted brands in the country. We have an unwavering focus on guality, innovation, sustainability across all our business verticals, and are a "Force for Good", overall. We have a state-of-the-art textile processing house, the largest manufacturing facility for pulp and paper under one roof and are home to the real estate arm of Aditya Birla Group. I believe that although external market conditions can affect us, they undoubtedly cannot move us. We strive to deliver the best quality that our customers deserve not by order, or not for a price. but as a conscious choice. With a choice made with a heart and with a sense of conscientiousness the Company is in good state to capitalise on market opportunities

combined with agility and customer centricity. However, all this would not have been and will not be possible without the support, strength, and determination of our workforce which unfailingly delivers quality, as a choice and habit.

Moving to the critical factor of ESG, I would like to reiterate that our obligation to the environment, the communities and our governance practices as a law-abiding Company is not independent of our approach to business as a commercial enterprise. We have aligned our business and ESG strategy in line with ABG Group's long-term goals. Sustainability is a critical piece in the business puzzle, globally. A credible ESG proposition gives CTIL a sense of purpose to deliver better to each of its stakeholders. In fact, I view sustainability as the only tool to remain relevant and make progress via which investors receive what they give and more. Going forward, the Company will be working to fine-tune and adjust the ESG strategy to the changing trends and demands while setting commanding targets for itself.

Our real estate business segment, Birla Estates, marked its entry into the realty sector in 2016 with the aim to deliver exceptional and premium home and office spaces. Business in the real estate space requires adherence to statutory law and regulations to add value to the environment and society, in general. As of today, Birla Aurora, a key real estate project in Worli, Mumbai has completed a 100% transition to green energy. Birla Centurion in the same area in the city has achieved a 38% shift to green energy. This has resulted in a 43% reduction in CO₂ emissions in our commercial properties. On the social front in this real estate vertical, CTIL organised a five-day training, testing and certification programme for workers from different trades, such as carpenter, fitter, scaffolder, welder, and electrician, conducted by

trained experts from the Construction Industry Development Council (CIDC). The programme aimed to enhance the capabilities of the workers, improving their overall work performance and employability.

Corporate Overview

Our real estate business segment, Birla Estates, marked its entry into the realty sector in 2016 with the aim to deliver exceptional and premium home and office spaces. Business in the real estate space requires adherence to statutory law and regulations to add value to the environment and society, in general. As of today, Birla Aurora, a key real estate project in Worli, Mumbai, has completed a 100% transition to green energy.

Our pulp and paper business segment, Century Pulp and Paper (CPP) has performed well this year, achieving higher production levels and sales volumes with a decisive strategy. Over the year, this business has remained committed to the core values of CTIL and worked to ensure that it maintains its leadership position in the pulp and paper industry. A good balance between commercial success and social and environmental responsibility has been the key to success for this business. The business segment desires to be wood positive by increasing plantations each year, slicing off the external reliance to procure wood to meet the total wood requirement. It is imperative for CPP to ensure a consistent supply from a long-term perspective. The Social Forestry Initiative, which began last year in CPP and involves planting samplings, will help us secure a reliable supply of raw materials. In continuation of that, CPP has a target of planting one million trees in the current financial year, and a target of 1.5 million trees by FY 2026-27. This initiative will grip the debilitating issues around raw material sourcing and distribution.

As we traverse the new ways of business being a "Force for Good", I humbly invite you all to read our report which captures our story so far. This Report is a testimony to our commitment to the business, and more importantly, to the delivery. We hope that is equivalent to the value you as a stakeholder attach to our growth as a business. I would personally like to thank our employees, customers, investors, and each of our value-chain partners who have weaved us all into an unblemished fabric of solidarity.

Wishing you all the best.

Sincerely,

R.K. Dalmia Managing Director

Message from the Chief Financial Officer



The Company this year comprehended that investors closely monitor CTIL's financial performance, including revenue growth, profitability, cash flow generation, corporate governance, and the transparency of disclosures. CTIL has also delved deep into the various risks with the help of robust ERM framework.

Dear Stakeholders,

The last fiscal year witnessed troughs and peaks in business due to a remarkable slowdown in the international markets. Despite, the unstable macroeconomic scenario CTIL demonstrated commendable business flexibility, achieved a revenue growth of 10.86%, and maintained optimum financial health. The ability to stay strong and deliver value to stakeholders amid evolving market dynamics reflected CTIL's spirit, adaptability, and responsibility as a dependable Company. The total profit before tax from the continuing operations of the Company stood at ₹ 449.89 Crores in FY 2023-24.

A multi-pronged approach to balancing strategy and sustainability across the core areas of business helped accomplish this sound financial performance. Revenue expansion and increased market penetration in the real estate business, sustainability initiatives in the pulp and paper business, and a laser-sharp focus on capacity expansion, product innovation, operational efficiency and strategic partnerships have cumulatively supported the accomplishments of the year gone by.

The Company this year comprehended that investors closely monitor CTIL's financial performance, including revenue growth, profitability, cash flow generation, corporate governance, and the transparency of disclosures. CTIL has also delved deep into the various risks with the help of robust ERM framework. The ERM framework mitigates all risks be they emerging, static, legal thus ensuring ethical business and a positive reputation of the Company in front of the stakeholders. Hence, while trying to deliver from a long-term value creation perspective we have exerted significant effort in understanding investor sentiment which involves analysing a range of factors that influence investors' perceptions, attitudes, risks, and behaviours' regarding the Company's stock.

Building on that, I would like to mention that CTIL has developed a vital component of risk management, a comprehensive Business Continuity Plan (BCP) document as a part of the business continuity strategy. This document outlines the strategies and procedures for maintaining essential business functions during disruptions. The document provides valuable insights into how investors perceive CTIL and its prospects, which can, in turn, impact the

Revenue expansion and increased market penetration in the real estate business, sustainability initiatives in the pulp and paper business, and a lasersharp focus on capacity expansion, product innovation, operational efficiency and strategic partnerships have cumulatively supported the accomplishments of the year gone by.

Company's stock price and overall market performance.

The BCP identifies the potential risks across

the business segments and then the risks are prioritised according to the likelihood of it occurring. There is a specific team called the Business Continuity Management (BCM) team comprising senior management who oversees the business continuity plan. Thereafter the BCM conducts training, drills, and test sessions with the employees to educate them about their roles and responsibilities in the business continuity plan. Finally, the BCM documents the realworld incidents to refine and update the business continuity plan.

Corporate Overview

While maintaining financial credibility and clarity, CTIL is simultaneously continuing to weave sustainability into its business strategy like last year. This will align CTIL with the movements in the current business landscape and the regulatory trends aiding brand differentiation, thus enhancing stakeholder value. The Company is chiselling its sustainability agenda by adopting initiatives to reduce environmental impact, promoting social responsibility, and enhancing corporate governance through timely and effective material disclosures to mitigate environmental, social, operational, and reputational risks.

On the social front, CTIL continues to invest in its people and communities. Higher employee engagement, productivity, and retention rates foster a positive work culture at CTIL. To ensure a safe environment for employees across all facilities, various health and safety protocols have been deployed. While physical safety is reassuring, the Company also stays invested in the overall growth and development of its people with training and development programmes to enhance skills and promote diversity and inclusion to improve employee well-being. The Company, through CSR continues to engage with local communities in various social development initiatives, such as education, healthcare, and

infrastructure development projects. This year CTIL spent ₹ 4.88 Crores on CSR activities.

Governance and risk mitigation are fundamental pillars of CTIL's corporate framework, ensuring that the Company operates ethically, transparently, and resiliently in pursuit of its strategic goals. For this CTIL has a well-defined governance structure in place, consisting of the Board of Directors with crucial role in strategy and legal regulation. This governance structure also comprises executive management, and various committees.

From an environment standpoint, the Company took effort to reduce energy consumption, water usage, greenhouse gas emissions, adoption of renewable energy sources and energy-efficient technologies to decrease carbon emissions and mitigate climate change impacts in the pulp and paper business. In the real estate business, waste management and recycling programmes were employed to promote the principles of circular economy. While nurturing the planet and reducing the footprint of the Company, embedding sustainability principles in business will also save costs and improve operational efficiencies. All this will cumulatively attract socially responsible investors and provide access to capital markets more effectively.

This year, I see CTIL growing with the same commitment and spring of growth, proactively mitigating risks and ensuring the continuity of operations of its key business units and critical assets. This momentum of expansion, growth, and collective interests I feel, will organically safeguard the interests of all its stakeholders and make the business truly sustainable strengthening the reigns of financial stability at CTIL.

Sincerely,

Snehal Shah Chief Financial Officer

Message from the Managing Director & Chief Executive Officer, Birla Estates Private Limited



Our focus on consumer research and customer preferences has enabled us to offer premium and luxury properties as per consumer needs, in prime locations such as Mumbai, Bengaluru, Delhi NCR, and Pune. With a significant portion of our portfolio dedicated to residences, we are committed to meeting the demands of discerning homeowners in this new era of real estate.

Dear Stakeholders,

The Indian real estate sector is currently experiencing a surge in demand and a notable shift towards premium and luxury housing options. This trend is driven by urbanisation, rising income levels, and a desire for superior living standards.

Our strategic integration of innovation and technology has propelled us forward, enhancing efficiency and meeting the evolving needs of modern homeowners. Since our establishment in 2016, Birla Estates has firmly established itself in the industry, catering to the demand for residential, commercial, and mixed-use spaces across key urban centres in India.

Our focus on consumer research and customer preferences has enabled us to offer premium and luxury properties as per consumer needs, in prime locations such as Mumbai, Bengaluru, Delhi NCR, and Pune. With a significant portion of our portfolio dedicated to residences, we are committed to meeting the demands of discerning homeowners in this new era of real estate.

In FY 2023-24, our Company has achieved remarkable milestones, showcasing sustained growth and unwavering customer confidence. We sold nearly 1.7 million sq. ft., totalling ₹ 3,985 Crores across all launched projects. The success of Silas at Birla Niyaara in Mumbai and Birla Trimaya in Bengaluru is particularly noteworthy, with sales exceeding expectations within incredibly short timeframes.

Expanding our global presence, we inaugurated our first international sales office in Dubai, a strategic move to better serve our international customers.

Additionally, we have bolstered our portfolio through the acquisition of five projects,

including our foray into Pune and project additions in Mumbai, Bengaluru and NCR. These acquisitions signify our strategic expansion and commitment to delivering exceptional value to our stakeholders.

At Birla Estates, our commitment to excellence is realised through strategic partnerships with industry-leading execution partners, ensuring the timely delivery of our projects. Guided by our philosophy, LifeDesigned®, we draw inspiration from the environment to create spaces that enrich lives.

We aim to provide a distinct edge to our customers, not only in terms of design and amenities but also through an exceptional end-to-end user experience. From seamless purchasing processes to thoughtful urban spaces designed with future generations in mind, we prioritise extensive research to meet the evolving needs of our target audience.

We marked our first year of project handovers, with handovers at Birla Alokya in Bengaluru, Birla Vanya Phase I in Kalyan, and Birla Navya Phase I in Gurugram, ensuring an unparalleled experience for our customers across all regions. Our customer satisfaction is evident in high Net Promoter Scores.

To sustain such positive experiences, we drive continuous innovation and digitalisation through an in-house innovation cell, enhancing efficiency across projects. Looking ahead, we envision leveraging AI and IoT for construction and exploring opportunities in smart cities, further enriching our offerings.

As ESG principles continue to shape business strategies, we remain steadfast in our commitment to sustainability. Recognising that sustainability is now a customer demand, we are dedicated to continual improvement in environmental and social responsibility.

We are actively implementing initiatives across ESG domains aligned to achieve

Net Zero. All our projects are targeted for a minimum Gold-rated sustainability, achieved through energy management, water conservation, rainwater harvesting, and renewable energy utilisation.

We actively participate in green building rating systems such as IGBC and LEED, ensuring our projects meet stringent sustainability criteria. Our efforts extend to promoting sustainable materials and achieving zero liquid discharge in our offices, emphasising water recycling.

In the realm of sustainability benchmarking, we have achieved notable ratings in the GRESB Sustainability benchmark rating system, underscoring our ESG commitment to stakeholders. This recognition is pivotal in the Infrastructure and Real Estate Industry, signalling our dedication to global investors.

Furthermore, we prioritise Climate Risk Assessments for all projects, addressing both physical and transitional risks in alignment with TCFD recommendations. Climate change mitigation plans are integrated into the design stage, ensuring resilience across all our sites.

I would like to emphasise the paramount importance we place on safety at Birla Estates, a value that extends to every facet of our operations. Ensuring the safety of our esteemed customers, dedicated employees, and diligent workers is not merely a priority; it is a fundamental commitment ingrained in our ethos.

I am proud to announce that over the past six years, Birla Estates has achieved a remarkable milestone of 30.50 million safe manhours, marked by no lost-time injuries. This achievement underscores our unwavering dedication to maintaining a secure environment for all stakeholders. Receipt of numerous awards from esteemed institutions like British Safety Council, RoSPA and National Safety Council in recognition of our dedication to safety and excellence, further underscores our prioritisation of safety. In line with our commitment to holistic well-being— both physical and mental, we prioritise the safety training of our workforce. Through comprehensive programmes addressing regular safety protocols, professional development, and skill enhancement, we empower our workers to uphold the highest standards of safety on-site.

As we continue to uphold our commitment to safety and sustainability, we remain steadfast in our pursuit of excellence, ensuring that every individual associated with Birla Estates experiences the highest standards of safety, quality, and care.

At Birla Estates, we are spearheading a paradigm shift in the Indian real estate landscape by infusing originality, sophistication, and a deep reverence for the principles of nature into every aspect of our projects. Our unwavering commitment to putting the customer at the forefront of our efforts is reshaping traditional notions of customer-centricity.

With an unparalleled blend of design expertise, innovative thinking, and diligent research, we are forging a distinctive and enduring niche within the real estate industry. Our endeavours are not just about constructing buildings; they represent a pioneering approach that is poised to lead the sector into a new era of evolution.

As we continue to push the boundaries of creativity and excellence, we are confident that our legacy of authenticity and innovation will endure, providing unparalleled value to our customers and setting new benchmarks for the industry.

Sincerely,

K.T Jithendran Managing Director & Chief Executive Officer, Real Estate

Q

Message from the Chief Human Resources Officer



With a timeless ambition to enrich lives through responsible businesses and institutions, we move ahead into the new fiscal year. While being conscious to the needs of the society, having faith in the potential of our people, we, at CTIL aim to drive small and large initiatives helping communities and ecosystems, nurturing the humane elements through work.

Dear Stakeholders,

With a timeless ambition to enrich lives through responsible businesses and institutions, we move ahead into the new fiscal year. While being conscious to the needs of the society, having faith in the potential of our people, we, at CTIL, aim to drive small and large initiatives helping communities and ecosystems, nurturing the humane elements through work. Staging a significant responsibility of being a "Force for Good", under the leadership and policies of ABG, we understand the unique needs and aspirations of employees and their families, who make our society. As we steer our way on the evolving landscape of ESG considerations, CTIL remains dedicated to composing a culture of responsibility and innovation, across its operations.

The last year saw, our sustainability journey highlighted by significant developments primarily aimed at aligning our HR systems, processes, and structures with the values and standards of ABG. Through this, we diligently redesigned job functions and implemented scientific job evaluations to ensure accurate role allocations to improve satisfaction of the employee and improve skill-based efficacy at work. As we seek to optimise our operational efficiency and nurture a dynamic and agile workforce of total 7,708 employees and workers, specific transformation was essential. It is important to understand the imperatives to modernise, grow, develop, create awareness and to make people feel that they are transforming with the need of time and augmenting their

Staging a significant responsibility of being a "Force for Good", under the leadership and policies of ABG, we understand the unique needs and aspirations of employees and their families, who make our society. As we steer our way on the evolving landscape of ESG considerations, **CTIL** remains dedicated to composing a culture of responsibility and innovation, across its operations.

quality of life. That is what gives them the gratification in life and work, overall.

With a dedication to enhance gender, regional, and professional diversity within our Company we are fostering a diverse and inclusive culture at work. Through targeted recruitment practices and the creation of cross-functional teams, we empower our employees to thrive in varied environments that encourage relationships and improvements across a spectrum of possibilities, giving them a rewarding experience. Not all is work at CTIL, employee engagement through a robust calendar of engagement activities and festival celebrations are regular affairs.

Furthermore, we are proud of our initiatives at CTIL to promote employee health and well-being. Our pioneering 'Making Individuals and Teams Resilient (MITR)' programme focuses on mental wellness and has received accolades across the ABG Group. With the intention to offer immersive mental health, we are merging well-being into productivity developments. We have successful pilot initiatives underway within our Pulp and Paper segment. When people learn on job, they feel more confident at work and ready even for the world outside, creating lasting value for employees. This makes learning and development an essential component of our people approach as we desire to give them to take-away beyond their tenure at CTIL. Our expanded 'Gyanodaya' learning programme equips our workforce with the skills and knowledge needed to thrive in a rapidly evolving industry landscape. We are also going to initiate a full-cycle talent management process to nurture our leadership pipelined this year.

At CTIL, we have formulated our human rights policy which considers the rights of all stakeholders, including value chain partners and communities surrounding us. We remain unbendable in our chase to excellence in sustainability.

Our sustainability efforts are not only a reflection of our dedication to responsible business practices but also a demonstration of our devotion to our employee well-being.

Enabling and nurturing our own people can only be a win-win for all, uncontestably. Together with our employees, we will continue to drive meaningful change and set new benchmarks for the business in the new year.

I thank our entire workforce for being patient with us and assist us in taking the legacy of CTIL forward on inspiring trails of growth.

Sincerely,

Vinod Chaturvedi Chief Human Resource Officer



Message from the Head of Sustainability



As CTIL continued to advance, the firmly set environmental, social and governance (ESG) principles remained untouched and connected to the business approach, for good. CTIL stayed invested in an appetite for brilliance in business, environmental and community care, equality, and efforts to offer a diverse and inclusive safe workplace that encouraged human rights and stakeholder value creation, coordinated with the core values of CTIL.

Dear Stakeholders,

As CTIL continued to advance, the firmly set environmental, social and governance (ESG) principles remained untouched and connected to the business approach, for good. CTIL stayed invested in an appetite for brilliance in business, environmental and community care, equality, and efforts to offer a diverse and inclusive safe workplace that encouraged human rights and stakeholder value creation, coordinated with the core values of CTIL. However, as we review our values each year, we see that they are ESG-dependent propositions, now. Business values hold less significance without the operational and total involvement of sustainability as a strategy. The principles of sustainability pour a life-enriching purpose into each business decision we take as a Company.

The theme, **"Force for Good"** captures the essence of our sustainability efforts – going beyond mere compliance and actively driving positive change. I'm incredibly proud to share the significant progress we have made in several key areas:

Responsible Energy Consumption

We manage energy consumption more efficiently, and we are gently moving towards renewable energy and making technological advancements in systems and operations to progress in energy efficiency. We achieved a remarkable 12% reduction in energy consumption intensity compared to last year. This translates to a smaller environmental footprint and significant cost savings.

Water Stewardship

We are actively actioning upon water stewardship for water management, and we have implemented many conservation initiatives in all our business segments. We have demonstrably reduced our water withdrawal by 9% as compared to the last year. This commitment to water conservation ensures responsible use of this precious resource.

Waste Management

We are thrilled to report that we are diverting a staggering 99% of waste from landfills. This achievement reflects our dedication to a circular economy and minimising environmental impact.

Green Building Leadership

All our commercial buildings now hold IGBC Platinum Certification, showcasing our commitment to sustainable design and construction practices. Additionally, five residential buildings have achieved IGBC/ LEED Gold or higher pre-certification, demonstrating our leadership in this domain.

Sustainable Sourcing

We have made substantial progress towards responsible sourcing, with 62% of our input materials now coming from sustainable sources. This ensures the responsible use of resources throughout our supply chain.

These achievements are the symbols of dedication and hard work of our entire team. However, we recognise that sustainability is a continuous journey. We remain committed to exploring new

We manage energy consumption more efficiently, and we are aently moving towards renewable energy and making technological advancements in systems and operations to progress in energy efficiency. We achieved a remarkable 12% reduction in energy consumption intensity compared to last year. This translates to a smaller environmental footprint and significant cost savings.

opportunities and setting even more ambitious goals for the future. For the next year we look forward to forging ahead with our goal of integrating sustainability with our core business segments with certain planned ESG-related assessments and calculations. These include Scope 3 Greenhouse Gas (GHG) inventorisation, where we plan to calculate the emission produced by our upstream and downstream operations. In addition, we are integrating a robust sustainable supply chain framework after an assessment in the coming fiscal year. This will help us shift to sustainable raw material sourcing, completely, over time.

Sustainability is not a destination for us to reach. At this point in time, with the rapid technical and regulatory changes in the ESG landscape we are continuously upgrading our stance to achieve better ESG performance while standing out as a promising investment for our conscious stakeholders who are now seeking what we are looking for, sustainability.

Sincerely,

Yogesh Natu Head - Sustainability



CTIL: A Legacy of Growth and Innovation



Since its inception as a textile unit in 1897, the Company has undergone a remarkable transformation into a dynamic commercial entity. CTIL, headquartered in Mumbai, operates as a publicly traded Company, now boasting two key business verticals: Real Estate and Pulp and Paper.

We are blessed with a proud legacy built on the principles of trust, integrity, and respect for all our stakeholders. As a business operating in new areas, we have experienced tremendous success in our journey and are following our ambitious and creative goals. Our focus remains on delivering exceptional quality, fostering robust business performance, promoting environmental stewardship, and actively engaging with the community to create value for our stakeholders. Upholding an ethos of continuous innovation, we persistently pursue our ambitious vision, showcasing our unwavering spirit and dedication to progress.

Our Mission



We will provide an iconic brand experience aligned to our legacy by never compromising on transparency, commitment, quality, and superior design.

Pulp and Paper

We will continuously strive to implement the critical initiatives required to achieve our vision. In doing this, we will deliver operational excellence through relentless focus on ensuring Environmental Compliance and consistently innovate to provide Customer Delight. We will strive to follow the highest ethical standards in our relationships with our customers, dealers & distributors, vendors, employees and shareholders. All our long-term strategies and short-term actions will be moulded by a set of core values shared by every employee.

Our Company operates across two distinct business segments: Real Estate, Pulp and Paper. Each segment has a unique mission reflecting its core business model. In Real Estate, we focus on delivering an iconic brand experience, emphasising transparency, commitment, quality, and superior design. This builds upon our strong legacy and nurtures long-term customer trust.

The Pulp and Paper segment, on the other hand, prioritises operational excellence. This translates to achieving environmental compliance, continuous innovation for customer satisfaction, and upholding the highest ethical standards. While the missions differ in execution, they ultimately serve the same overarching purpose: to create a sustainable and successful company that prioritises stakeholders and delivers exceptional value.

Our Vision

Real Estate

We will transform the perception of Indian Real Estate sector by delivering an exceptional experience and creating value; at every level, for every stakeholder.

Pulp and Paper

To be the most preferred customer choice by consistently delivering high quality paper products at competitive price using sustainable green technology. Adding to shareholder value by 2026 we aim to be one of the best places to work for our employees taking due care of all stakeholders.

While the two business segments have different operational goals, their visions ultimately unite under a common purpose: to establish our Company as a leader in both sectors. We strive to deliver exceptional value to our stakeholders, be it through transformative real estate development or high-quality, sustainable paper products. This unified purpose ensures long-term success and aligns the efforts of our diverse teams across both segments.

The Real Estate segment's vision is bold and transformative. It aims to redefine the Indian real estate landscape by prioritising exceptional customer experiences and value creation for every stakeholder. This ambitious vision pushes boundaries, sets a new bar for excellence, and fosters long-term trust with customers, investors, and partners.

The Pulp and Paper segment, on the other hand, takes a customer-centric approach. Their vision focuses on becoming the most preferred choice by delivering high-quality, competitively priced paper products manufactured with sustainable practices. This vision also emphasises employee well-being, recognising them as a critical driver of success.

Our Values



Integrity

Acting and taking decisions in a manner that is fair and honest. Following the highest standards of professionalism and being recognised for doing so. Integrity for us means not only financial and intellectual integrity but encompasses all other forms as are generally understood.



On the foundation of integrity, doing all that is needed to deliver value to all stakeholders. In the process, being accountable for our own actions and decisions, those of our team and those on the part of the organisation for which we are responsible.

Passion

An energetic, intuitive zeal that arises from emotional engagement with the organisation that makes work joyful and inspires each one to give his or her best. A voluntary, spontaneous, and relentless pursuit of goals and objectives with the highest level of energy and enthusiasm. -

Seamlessness

Thinking and working together across functional groups, hierarchies, businesses, and geographies. Leveraging diverse competencies and perspectives to garner the benefits of synergy while promoting organisational unity through sharing and collaborative efforts.



Responding to internal and external customers with a sense of urgency. Continuously striving to finish before deadlines and choosing the best rhythm to optimise organisational efficiencies.

25

The "Power of 5" is our unique way of saluting, celebrating, and cheering the inspirational act of integrity, commitment, passion, seamlessness, and speed of our people. Our success is rooted in these five core values that define who we are and how we operate. These values are more than words; they are the guiding principles that shape our decision-making, interactions, and pursuit of excellence.

By embedding these values in our DNA, we create a culture of accountability, collaboration, and high performance. This, in turn, fuels our sustainable growth and strengthens our position as a leader in our industry.

Our Business Verticals

CTIL thrives on a rich tapestry of diversity, now seamlessly navigating all our distinct business verticals, **Real Estate** and **Pulp and Paper**. In the realm of Real Estate, we shape spaces that transcend mere structures, crafting environments that inspire and endure. Our presence in Pulp and Paper is marked by a commitment to sustainable practices, producing materials that not only meet industry standards but also set new benchmarks for environmental responsibility. These diverse verticals reflect our adaptability and resilience, positioning us as a dynamic entity capable of meeting the varied demands of different industries while maintaining a core commitment to excellence across them all.

Real Estate

888

With the aspiration to deliver outstanding LifeDesigned® home and office spaces, our Company ventured into the realty sector in 2016, under the brand name Birla Estates, stepping into residential and commercial real estate. Our vision is to revolutionise the perception of the Indian Real Estate sector by fostering value creation and delivering an unparalleled experience for every stakeholder. Renowned in the industry, we offer avant-garde technology and captivating designs in our residential and commercial properties.

Our portfolio comprises of high-quality projects that not only offer luxurious living but also promote sustainable and eco-friendly lifestyles. With two



completed commercial projects and the launch of six residential projects, we have established a strong presence in major cities like Mumbai Metropolitan Area (MMR), the National Capital Region (NCR), and Bengaluru. We are committed to setting new standards in the industry by striving to create properties that embody creativity, sustainability, and innovative design.

Our LifeDesigned® spaces are intricately designed to understand, nurture, and enhance lives, reflecting our dedication to crafting exceptional experiences for our customers. As Birla Estates continues to evolve, we embrace new opportunities and explore strategic partnerships and alliances across leading cities. We develop land parcels acquired both through outright purchases as well as asset light Joint Ventures apart from developing our own land parcels while upholding our commitment to excellence.

Disclaimer

Birla Niyaara: The Project "Birla Niyaara Phase – 1" is registered with MahaRERA under the Project Registration No. P51900031916 and can be viewed at https://maharera.mahaonline.gov.in. "Birla Niyaara Phase – 2" registered with MahaRERA under Project Registration No. P51900054455 can be viewed at https://maharera.mahaonline.gov.in. The Project Birla Niyaara is an integrated development spread across 14 acres being developed in phases and Birla Niyaara Phase-1 and Phase-2 are parts thereof.

Birla Vanya: Projects "Birla Vanya – Phase 1 and Birla Vanya – Phase 2" are registered with MahaRERA under the Registration Nos. P51700019178 & P51700029755 respectively and can be viewed at https://maharera.mahaonline.gov.in.

Birla Alokya: Project "Birla Alokya" comprising of 218 Villaments and a Club house is registered with Karnataka RERA under the registration No. PRM/KA/ RERA/1250/304/PR/190724/002725 and can be viewed at https://rera.karnataka.gov.in.

Birla Tisya: Project "Birla Tisya" comprising of 2 towers and a clubhouse is registered with Karnataka RERA under the Registration No. PRM/KA/RERA/1251/309/ PR/211022/004371 and can be viewed at https://rera.karnataka.gov.in.

Birla Navya: RERA Registration – Birla Navya (Amoda I and II) – RC/REP/HARERA/GGM/390/122/2020/06 OF 2020; Birla Navya (Drisha 1A) – RC/REP/ HARERA/GGM/391/123/2020/07 OF 2020; Birla Navya (Drisha 1B) – RC/REP/HARERA/GGM/553/285/2022/28 OF 2022; Birla Navya (Anaika) – RC/REP/ HARERA/GGM/596/328/2022/71 of 2022; Birla Navya (Avik Phase-1) – RC/REP/HARERA/GGM/673/405/2023/17 OF 2023 on www.haryanarera.gov.in. The Project is being developed by Avarna Projects LLP ("Developer"). Birla Estates Private Limited and Anant Raj Limited are partners in the Developer LLP.

Birla Trimaya: The Project "Birla Trimaya - Phase 1" is registered with Karnataka RERA under the Registration No. PRM/KA/RERA/1250/303/ PR/300823/006200, dated 30/08/2023 and can viewed at https://rera.karnataka.gov.in.

Pulp and Paper

Nestled amid the foothills of the Himalayas in Lalkua, Uttarakhand, our Pulp and Paper segment (Century Pulp and Paper) stands as a prominent figure in the industry. With an unwavering focus on quality, we have carved a niche for ourselves as a renowned producer of premium Writing and Printing Paper, Packaging Board, Green Pulp, and Tissue products. Since its inception in 1984, our Pulp and Paper segment holds the distinction of being the largest manufacturer of paper, board, tissue, and

pulp from a single location in India. Our footprint transcends domestic borders, as we have successfully positioned ourselves as a significant player in the global export market. With service centres, sales offices spanning across the country, and a network of agents worldwide, we ensure a seamless experience for our valued customers.

Driven by a commitment to environmental stewardship, we implement stringent

measures to ensure the utmost care for the environment across our operations. Furthermore, we actively participate in community initiatives, recognising our responsibility towards the communities we serve. Through our unwavering dedication to quality, environmental consciousness, and community engagement, Pulp and Paper continues to set industry benchmarks.



Corporate Governance

Board of Directors



Shri Kumar Mangalam Birla Chairman



Smt. Rajashree Birla Non-Executive Director



Shri Yazdi P. Dandiwala Independent Director



Shri Rajan A. Dalal Independent Director



Shri Sohanlal K. Jain Independent Director



Ms. Preeti Vyas Independent Director



Shri Rajendra Kumar Dalmia Managing Director



Statutory Reports

Key Managerial Personnel

 $(\widehat{\ })$



Shri Rajendra Kumar Dalmia Managing Director

Shri Snehal Shah Chief Financial Officer (CFO)





Shri Atul K. Kedia Sr. Vice President (Legal) and Company Secretary




Board Committees



Chairman

Non-Executive Director




Regulations Committee

Independent Directors

Remuneration Committee

30

Committee



Shri Sohanlal K. Jain Independent Director





Shri Rajendra Kumar Dalmia **Managing Director**





 $(\mathbf{\hat{n}})$





Nomination and

Remuneration Committee



Stakeholders' Relationship Committee

Prevention of Insider Trading **Regulations Committee**

Committee of Independent Directors

Century Textiles and Industries Limited 31

Integrated Annual Report 2023-24



Nomination and Selection of the Highest Governance Body

Our Company's Board of Director comprises of seven distinguished members, with a notable representation of two accomplished women. These directors bring a wealth of expertise and competencies across a spectrum of vital areas essential to our business, including corporate management, social responsibility, strategic planning, compliance, risk management, communication, finance, law, production, marketing, advertising, and media.

In alignment with the relevant laws and regulations, our Board of Directors' Nomination and Remuneration Policy provides transparent guidelines for the selection of directors and committee members. Appointment of directors necessitates shareholder approval, encompassing decisions related to the remuneration for executive directors and commissions for non-executive directors, as mandated by regulatory standards.

We prioritise transparency by openly disclosing shareholder voting results on remuneration to stock exchanges and on our website. Furthermore, an annual performance evaluation is rigorously conducted for the Board of Directors, Board Committees, and the Chairman, ensuring accountability and effectiveness in governance practices.



Role of the Board

The Chairman holds a dual role as the Board's non-executive director, bringing a wealth of experience and leadership to guide the organisation strategically. With agility in assessment aligned with the prevailing market conditions, the Board determined strategies, policies, and sustainable development goals. It also oversees the Company's impact on the economy, environment, and society at large. Quarterly business reports submitted by business CEOs or divisional heads ensure that consistent updates are given to the Board of Directors. This helps in equal delegation to each board committee to manage impacts, effectively.

Transparency and effective communication are paramount responsibilities of the Board, ensuring stakeholders are well-informed and engaged. Regularly scheduled board meetings provide a structured platform to address pivotal issues systematically allowing directors to exchange perspectives and deliberate on significant matters.

Comprehensive board reports are meticulously prepared, outlining concerns, their implications, and proposed mitigation strategies. These are distributed to all stakeholders, including shareholders, regulators, and investors. Furthermore, proactive engagement strategies, such as phone conversations and town hall meetings, are employed to directly engage stakeholders, addressing their queries and concerns in a transparent and open manner.



Managing Conflict of Interest

Effective management of conflic of interest is essential in corporate governance. To address this challenge, the Board enforces rigorous policies and protocols for identifying, disclosing, and managing conflict of interest. These measures are facilitated through the implementation of a comprehensive Code of Conduct. This code not only outlines the expected standards of behaviour but also mandates the disclosure of personal interests and potential conflicts. Furthermore, it obligates individuals to abstain from participating in decision-making processes when conflicts arise, ensuring transparency and integrity in corporate decision-making



 \bigcirc

Compliance with Laws and Regulations

At CTIL, we uphold the highest morale and ethical standards across all facets of our operations, encompassing marketing, customer service, product development, and production. We have an unwavering commitment to conduct business in strict adherence to relevant laws, regulations, and industry norms. To ensure ongoing compliance, we maintain stringent internal controls and regularly review and update our policies and procedures.

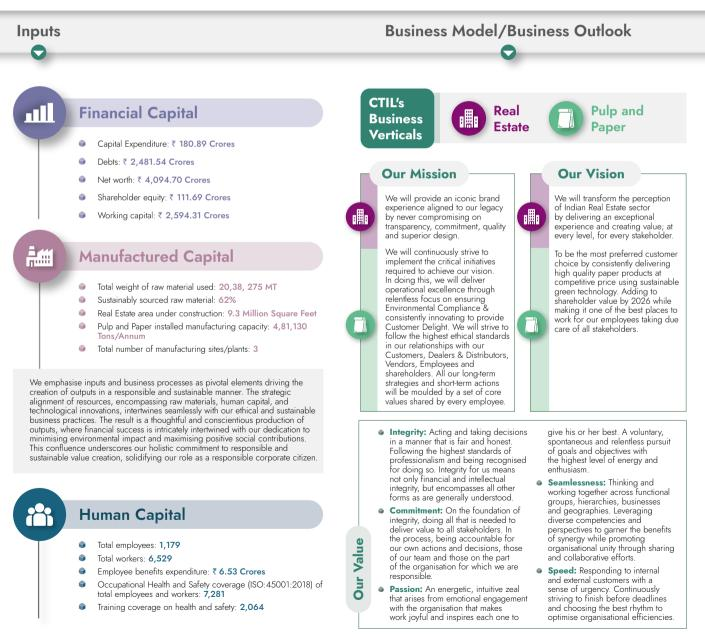
Throughout the reported fiscal year, CTIL remained in full compliance with all applicable laws. Our overarching goal is to build trust, transparency, and accountability among our stakeholders customers, employees, shareholders, and the communities in which we operate by steadfastly adhering to legal standards.

Approach to Value Creation

At CTIL, we understand that value creation extends far beyond financial returns. It encompasses the positive impact we have on society, the environment, and our stakeholders. Our approach to value creation is rooted in a holistic model that integrates economic, social, and environmental factors, driving sustainable growth while fulfilling our purpose as a responsible corporate citizen.

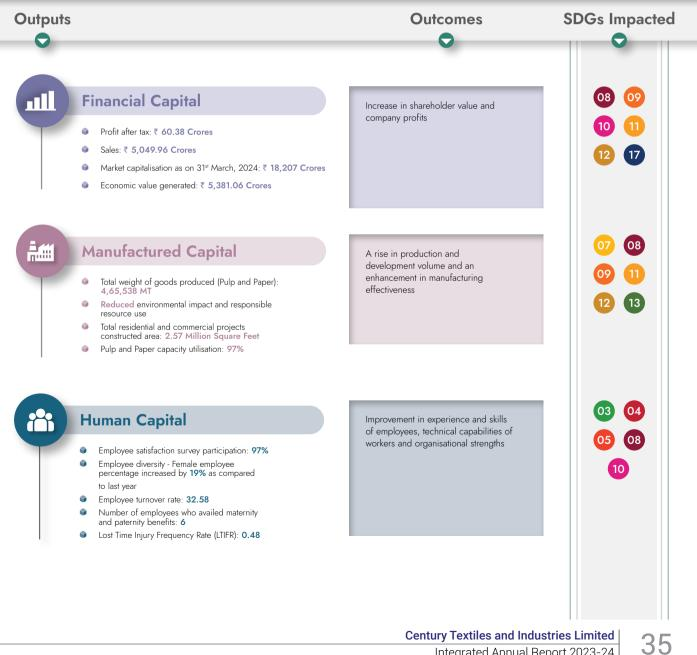
Our value creation model is uniquely positioned to drive sustainability, fostering innovation, collaboration, and resilience across our operations and value chain. By integrating sustainability into our core strategies, we create long-term value for all stakeholders. We achieve this by developing innovative solutions to environmental challenges, fostering collaboration and partnerships, promoting diversity and inclusion, and embracing transparency and accountability. This approach contributes to a more sustainable and prosperous future for generations to come.

As a purpose-led Company, our value creation strategy enables us to generate sustainable growth in collaboration with our stakeholders. CTIL recognises the importance of creating value for stakeholders in the short, medium, and long term. The Company creates value by harmonising its inputs and business processes, to create positive outputs and outcomes. In order to support the achievement of our strategic goal, we have the following important processes in place:

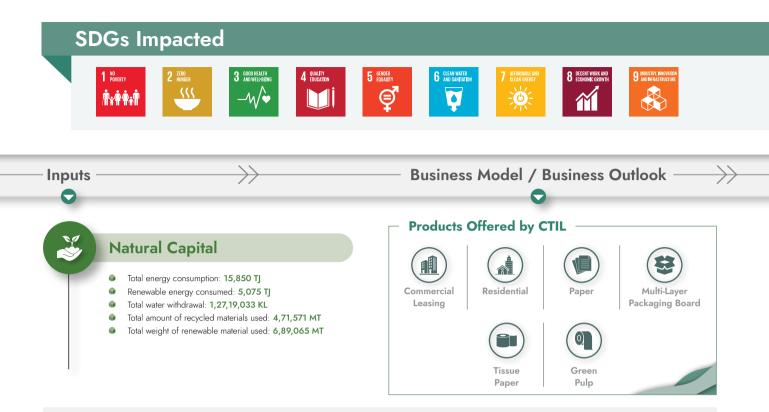




SDGs Impacted											
	1 [№] ŘŧŤŤŤ	2 ZERO HUNGER	3 GOOD HEALTH AND WELL BEING 	4 education	5 GENDER EQUALITY	6 CLEAN WATER AND SAMIATION	7 AFFORDABLE AND CLEAN ENERGY	8 DECENT WORK AND ECONOMIC GROWTH	9 Addition Resources		
	10 REDUCED NEQUALITIES		12 RESPONSIBLE CONSUMPTION AND PRODUCTION	13 CLIMATE	14 UFE BELOW WATER	15 UFE ON LAND	16 PEACE JUSTICE AND STRONG INSTITUTIONS	17 PARTINERSHIPS FOR THE GOALS	*		
				<					K		



Integrated Annual Report 2023-24



The significance of collaboration among various capitals in our Integrated Report becomes evident as it underscores our commitment to holistic value creation and reflects the interconnected nature of our efforts. By synergising different capitals, we aim to maximise positive outcomes and ensure a sustainable and innovative impact for the long term.



Intellectual Capital

Diverse unique initiatives adding values to sustainability

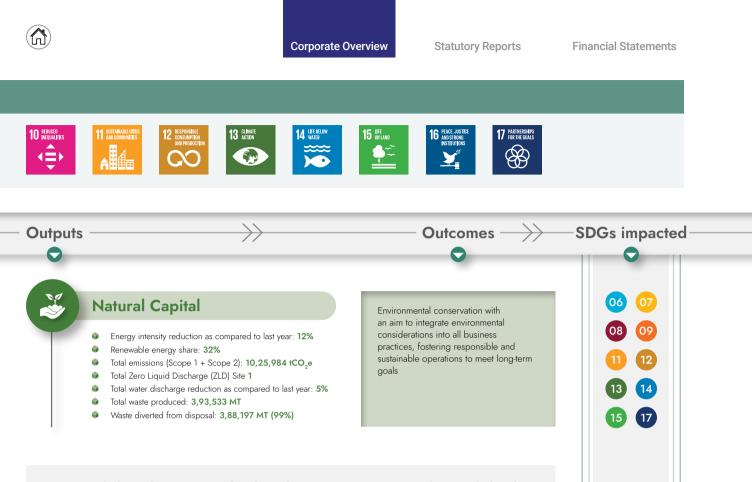


CTIL's Stakeholders

- Investors/Shareholders
- Communities
- Customers and Consumers
- Employees
- Regulatory Bodies
- Supply Chain Partners
- Media
- Non-Governmental Organisations
- Joint-Venture Partners



36



We are dedicated to creating value through a contemporary approach grounded in three core pillars: innovation, sustainability, and stakeholder collaboration. These pillars not only shape CTIL's strategic initiatives but also serve as the bedrock for the Company's endeavours to cultivate enduring value for all stakeholders.

Social and Relationship Capital

Total number of CSR beneficiaries: 1,18,208

- Total number of CSR-focussed areas: 8
- Creating Business Opportunities for 271 MSMEs

Encouraging the exchange of information, lowering transaction costs, and enhancing brand power as a result of growing trust, Economic expansion along the entire value chain and in the customer network supports a sustainable society

Intellectual Capital

New projects/products launched: 4

Improvement of the organisation's culture to drive innovation, enhance product offerings through systematic research and experiment 01

03

08

(02)

04

06

10

09

37

Strategic Objectives

Reflecting on our past achievements, at CTIL we are increasingly dedicated to nurturing a brighter future for our community. We prioritise maintaining steady growth while safeguarding our current trajectory, ensuring ongoing expansion, operational excellence, and efficiency. To achieve this, we have identified strategic focus areas inspired by the United Nations Sustainable Development Goals (UN SDGs). By aligning with the SDGs, we aim to advance our Company while contributing meaningfully to global sustainability standards and social progress.

At CTIL, our commitment lies in creating an enduring value for our partners across our primary industry sectors, namely, paper and pulp, and real estate. Our strategic pillars—Customer Centricity, Innovation, Environment Sustainability, Stakeholder Value Creation and Responsible Business will form the foundation of our value generation framework, steering our achievements. These priorities ensure a comprehensive strategy in line with our vision and mission, while also fostering sustainable growth within our industries.



Customer Centricity

Customers are the lifeblood of both our real estate and, pulp and paper industries. They drive demand, shape products, and ultimately determine success. In our Real Estate segment, we combine thorough market research with a commitment to understand customers' evolving needs, preferences, and the competitive landscape to deliver exceptional experiences through quality infrastructure, superior design, and efficient construction. In our Pulp and Paper business, we are driving sustainability and customer satisfaction by standardising products under one focused brand name, strengthening our market presence and making a lasting impact on stakeholders.



Focus Areas:

- We prioritise a distinctive customer experience by actively seeking and incorporating feedback from surveys, focus groups, and social media, with active engagement through events, contests, and various initiatives.
- A comprehensive approach to customer service and support infrastructure is designed to swiftly address any issues, ultimately elevating overall customer satisfaction levels.
- We conduct thorough market research to pinpoint emerging customer needs and trends, helping us tailor products to specific nuances of each customer segment we serve.
- By delivering best-in-class products and superior quality to our valued customers we continuously work on expanding our product portfolio.



Material Issues Addressed:

- Customer Experience and Satisfaction
- Data Privacy and Cybersecurity
- Brand Management

Statutory Reports

Financial Statements

Innovation

Innovation is crucial for businesses as it drives growth, cultivates competitiveness, and ensures relevance in dynamic markets. In Real Estate, we integrate innovative designs, construction methods, and smart technologies to create distinctive and sustainable projects. In Pulp and Paper, our investment in R&D drives product diversification, sustainable material development, and the exploration of sustainable product lines. Our commitment to continuous innovation and digitalisation enhances efficiency and promotes sustainability throughout the Company.



 \bigcirc

Focus Areas:

- Nurture an innovative and creative culture at every tier in our Company, facilitated by hackathons and market research initiatives.
- Create groundbreaking products and services that effectively tackle market demands and obstacles.
- Implement technological advancements to optimise operational efficiency while minimising environmental footprint.



Material Issues Addressed:

- Brand Management
- Customer Experience and Satisfaction
- Data Privacy and Cybersecurity
- Energy and Emissions Management
- Water and Wastewater Management
- Waste Management



Environmental Sustainability

We are committed to environmental protection, and we recognise the urgency to address environmental challenges as a pressing need of the hour. In Real Estate, we are enhancing sustainability through water recycling, promoting biodiversity with planting of native species, integrating energy-efficient technologies, and seeking innovative solutions to reduce water consumption and carbon emissions. In Pulp and Paper, we uphold responsible forestry practices, minimise waste generation, and implement initiatives such as reusing wastewater and adopting biomass-based boiler systems to promote sustainability.



Focus Areas:

- Implement water management strategies and advanced technologies, such as Zero Liquid Discharge (ZLD) and water reuse initiatives to reduce water consumption and enhance water efficiency.
- Employ waste reduction initiatives, recycling programmes, and responsible waste management practices alongside promoting reuse activities to minimise environmental impact.
- Utilise energy-efficient technologies and practices to lower energy consumption and emissions intensity.
- Champion biodiversity conservation initiatives through collaborative efforts with pertinent stakeholders.



Material Issues Addressed:

- ESG Incident and Risk Management
- Energy and Emissions Management
- Water and Wastewater Management
- Waste Management

A

Creating Value for Stakeholders

We understand that the prosperity of our business is deeply linked to the welfare of our stakeholders. Therefore, we prioritise the welfbeing of our employees, suppliers, and local communities, aiming to generate value for them while safeguarding their overall welfare. In Real Estate, our commitment to deliver sustainable returns for investors goes hand in hand with the aim to enhance our customers' lifestyles by offering advanced facilities in a sustainable manner and constructing our buildings to be future-ready, fostering stakeholder value. In the Pulp and Paper segment, we prioritise embracing responsible practices and offering sustainable products to add to stakeholder value creation.



50

Focus Areas:

- Initiatives focusing on bolstering stakeholder satisfaction and nurturing trust.
- Maintain ongoing stakeholder engagement to comprehensively grasp stakeholder needs, expectations, and concerns, thus integrating their insights into our decision-making processes.
- Providing investors and shareholders with steady and sustainable financial returns over time.



Material Issues Addressed:

- Customer Experience and Satisfaction
- Brand Management
- Occupational Health and Safety
- ESG Incident and Risk Management



Statutory Reports

Financial Statements

Responsible Business

We uphold ethical standards, transparency, and fairness across our operations. In Real Estate, our commitment to high standards of corporate governance ensures transparent interactions with customers and stakeholders. In Pulp and Paper, we advocate for responsible sourcing, eco-friendly production methods, and active community engagement.



Focus Areas:

- Maintain transparency in financial reporting and business operations.
- Focus on the enforcement of human rights policies and practices across our entire supply chain, prioritising fair and ethical treatment of all workers involved.
- Foster a culture of integrity and ethical conduct through comprehensive training, awareness programmes, and transparent communication, supported by robust internal controls and compliance mechanisms to meet all regulatory requirements.

Material Issues Addressed:

- Business Ethics
- Compliance
- Corporate Governance
- ESG Incident and Risk Management

These strategic objectives align with the Company's vision and mission, guiding efforts to achieve sustainable growth, strengthen stakeholder relationships, and make a positive impact in the industries we operate in. Through a concerted focus on these areas, we can enhance the competitive position, adapt to evolving market dynamics, and contribute to long-term value creation for all stakeholders.

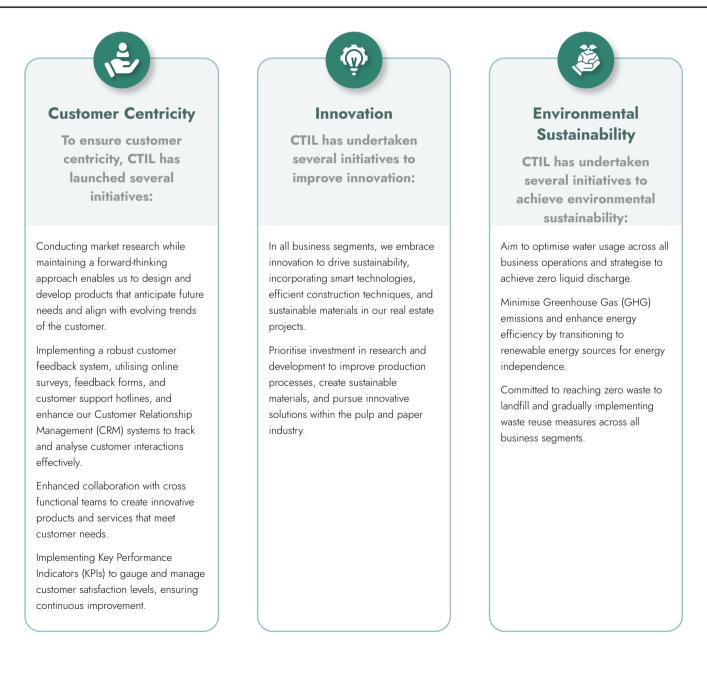


Long-Term Value Creation Strategy: Goals, Targets, and Action Plans for Strategic Business Outlook

We aim to embed ESG objectives across our five primary strategic areas, namely, Customer Centricity, Innovation, Environment Sustainability, Creating Value for stakeholders and Responsible Business.

This will harness our alignment to drive positive impacts and foster a sustainable future. These objectives highlight our dedication to ethical corporate practices, stakeholder value creation, and sustainable methodologies.

The five pillars of our long-term strategy for Value Creation are outlined below:



Creating Value for Stakeholders

The initiatives that are focused on creating value for stakeholders are:

Prioritising Occupational Health and Safety (OHS) to prevent harm incidents and cultivate a secure working environment for both employees and stakeholders.

Fostering diversity and inclusion across all business segments, striving to create a work environment that is welcoming and representative of all individuals, thereby enhancing our diversity ratio.

Continuous expansion in the reach of our CSR activities, aiming to make a positive social impact on the communities where we operate by benefiting an increasing number of beneficiaries.

Assessments and due diligence processes to tackle human rights issues throughout our value chain, promoting responsible procurement practices.

Responsible Business

To be a responsible business, CTIL has undertaken the below steps:

Evaluate and enhance existing policies to adapt to evolving ESG trends, meet stakeholder expectations, and comply with regulatory requirements.

Collaborate with value chain partners to advance responsible procurement practices, advocate for ethical sourcing, and collectively uphold shared responsibility in creating value for stakeholders.

Create and enact comprehensive ESG policies, encompassing environmental, social, and governance standards, to ensure consistency and accountability throughout all business segments.

At CTIL we ensure a holistic and coherent approach towards sustainable growth, stakeholder value creation, and responsible business practices, by creating and enacting comprehensive ESG policies. These policies encompass ESG standards, ensuring consistency and accountability across all business segments. Integration of these ESG goals within our strategic focus areas ensures a concerted effort towards sustainable practices and value creation for stakeholders.



Century Textiles and Industries Limited Integrated Annual Report 2023-24

43

Business Opportunities

At CTIL our primary mission revolves around staying abreast of innovative technologies, embracing responsible business ethics, ensuring sustainable expansion, and prioritising customer-centric strategies to meet evolving demands. Simultaneously, in accordance with our purpose of working for the good, we aim at balancing economic progress with environmental and social responsibility.

Real Estate

:**∷**:

In recent years, there has been a notable increase in customer demand for sustainable and eco-friendly buildings. This trend is driven by a significant shift in consumer preferences towards properties that are environmentally conscious and energy efficient. Customers today are increasingly aware of the impact on the environment and are seeking ways to live sustainably. Recently, we have been witnessing a sharp demand for real estate, with property values soaring and sales thriving. We are meeting this demand by integrating green features and sustainable practices into our projects.

Our Green-certified buildings are meticulously crafted to minimise their

ecological footprint, harnessing renewable resources and championing energy efficiency. Through the prioritisation of eco-friendly materials and construction methods, we significantly reduce harmful emissions and waste generation. These environmentally friendly buildings have several characteristics, such as solar panels, cutting-edge energy-efficient appliances, water-efficient architecture, sophisticated insulation techniques, rainwater harvesting systems, and biodiversity preservation programmes. Each element is thoughtfully integrated to not only enhance environmental stewardship but also elevate the overall quality and sustainability of our developments.

Our strategy of prioritising sustainability in real estate not only meets what customers desire but also opens profitable business opportunities for us. By incorporating green features, smart technologies, and mixeduse developments we position ourselves at the forefront of a rapidly evolving market, driving profitability while championing environmental stewardship and community vibrancy.



Pulp and Paper

The current market dynamics in our Pulp and Paper business present an extensive range of opportunities that are ready to be capitalised upon, with the potential to enhance our Company's market share and reputation.

7

The Pulp and Paper sector is experiencing a shift of perceptions in paper consumption. Our commitment to sustainability is evident in every sheet of paper produced, sourced from Forest Stewardship Council (FSC)certified forests, promoting reforestation. Additionally, we utilise bagasse, a sugarcane waste byproduct, reducing waste and supporting farmers. This approach not only highlights the sustainability of paper production but also our dedication to fostering sustainable livelihoods and environmental stewardship. It resonates with customers and enhances our competitive edge by assuring eco-friendly product origins.

We have undertaken waste reuse projects, like utilising the leftover biomass from the production process as a bioenergy source or turning waste resources into products with increased value. Additionally, the use of renewable energy sources like biomass and solar offers our Pulp and Paper vertical a chance to lower operational costs and its carbon footprint.

Implementing a Carbon Dioxide converter has enabled the production of Calcium

Carbonate from waste CO₂, reducing emissions and costs associated with purchasing raw materials. This innovative approach shows how technology is used to reduce environmental impact and improve product sustainability.

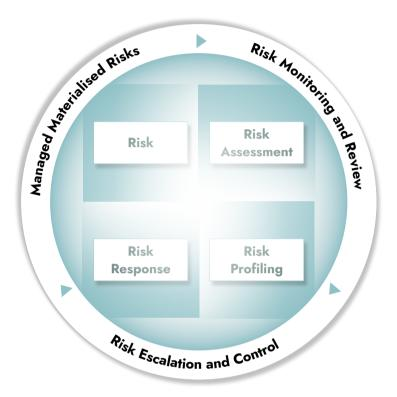
By adopting chemical-reducing technologies, we aim to lessen our environmental footprint and enhance product sustainability. Our forthcoming innovations in packaging, such as Oil and Grease Resistant (OGR) paper for food packaging, not only meets consumer demands for sustainability but also signifies our commitment to scale up in the environment-conscious segment.





45

Internal and External Environment



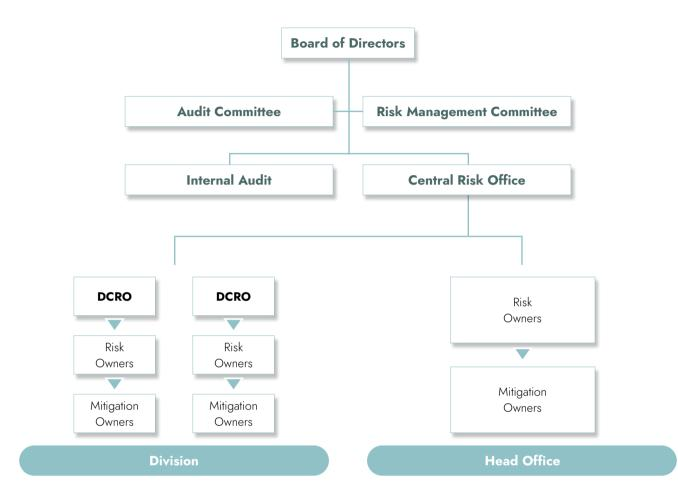
Risk Management

We implemented Enterprise Risk Management (ERM), to elevate and formalise corporate-level risk management protocols, systematically address risks, and cultivate trust among our varied stakeholders. The ERM framework is led by the Risk Management Committee, which also keeps an eye on its efficacy. The Risk Management Committee of the Board and the Board of Directors ensure the effectiveness of the ERM process by defining roles and responsibilities for all stakeholders, thereby setting clear expectations for ERM.

Ensuring constant communication with the Central Risk Office, under the purview of the Chief Financial Officer (CFO), plays a pivotal role in facilitating significant adaptations and crucial business determinations. This practice abets the development, execution, and oversight of comprehensive risk management strategies across our Company. Each department and business segment discerns potential threats within their sphere of activity, which are later elevated to the management's attention. Those responsible for risk and mitigation take ownership of the overall enterprise risk management process.

Risk Governance Structure

(h)



Century Textiles and Industries Limited Integrated Annual Report 2023-24

47

Stakeholder Engagement

In our firm dedication to serve as a **"Force for Good"**, we prioritise stakeholder engagement as a cornerstone for driving enduring positive impacts. We recognise our stakeholders not merely as participants, but as essential collaborators in our collective endeavour to create lasting value for society. Through a holistic and integrated approach, we diligently align our organisational goals with the diverse needs and priorities of our stakeholders. Guided by a meticulously crafted stakeholder engagement strategy ratified by our Board, we ensure that every interaction reflects our dedication to stimulating a meaningful relationship and driving sustainable change.

Embracing a culture of continuous improvement, at CTIL our stakeholder engagement methodology evolves in response to the ongoing feedback from our staff, board members, and other key stakeholders. We uphold the principles of materiality, fulfilment, and responsiveness as the bedrock of our engagement strategy, ensuring that our actions remain rooted in genuine understanding and alignment with stakeholder expectations. By nurturing transparent and collaborative relationships, we are persistent in our pursuit of long-term societal value, striving to exceed expectations and uphold our obligation to being a positive force within our communities.

Stakeholder Identification Strategy of CTIL



Identifying and ranking the important stakeholder groups.



Determining the method of communication with the main groups of stakeholders.



Gathering feedback from the designated stakeholders, learning about their expectations, and creating plans of action to dispel their worries.

We have identified our major stakeholders based on their significance, influence, and impact on our business verticals. This exercise aims to pinpoint gaps and develop strategies for enhancing our relationships with them.

Our identified key stakeholders include the following:



Stakeholder Expectations and Value Creation

Â

Stakeholder Group	Medium of Engagement	Key Expectations	Significance of Relationship with CTIL	CTIL Approach to Stakeholder Satisfaction
Investors and Shareholders	 Quarterly earning call Conferences and one-on-one engagements Annual general meetings Annual reports 	 Continuous operational performance Timely disclosures and compliance Updated corporate governance framework Consistent return on investments and profitable growth 	Investors and shareholders contribute to the financial capital needed for the organisation to expand.	 Increase focus on cost optimisation and value-added products Ethics and transparency Continuous monitoring and improvement of performance
Community (Continuous Engagement)	 Training and workshops Engagement surveys Assessment surveys CSR reports Emails and telephonic conversations 	 Water and sanitation facilities Infrastructure development Training and inclusive growth Environmentally friendly operations Improvement in overall living standards Livelihood creation and adequate opportunities 	Community involvement propels CTIL towards favourable working circumstances that ensure social harmony and acceptance endows positive effects on the environment, society, and economy in the places where we operate.	 Organising regular skill development programmes Quality education opportunities Continuous CSR initiatives Providing opportunities for livelihood Community-centric infrastructure development initiatives
Customers/ Consumers	 Virtual sessions Grievance redressal mechanism Exhibitions and trade fairs Advertising campaigns Regular business interactions Customer satisfaction surveys 	 Product quality and fair pricing After-sales support Product safety Sustainable product offerings and solutions 	Our clients provide us with the chance to build enduring, mutually beneficial relationships that enable CTIL to take the lead in certain markets and maintain market leadership. Furthermore, they facilitate the continuation of commercial operations and actively contribute to the creation of innovative solutions for contemporary issues. In addition, we are driven to enhance the calibre and affordability of our merchandise by customers.	 Diversifying product offerings as per customer demands Adherence to regulatory and voluntary disclosures Prioritising customer satisfaction Ensuring sustained high quality of products Integrating proper feedback mechanisms Providing innovative solutions

49

Stakeholder Group	Medium of Engagement	Key Expectations	Significance of Relationship with CTIL	CTIL Approach to Stakeholder Satisfaction
Employees (Continuous Engagement)	 Grievance redressal mechanisms Employee engagement programmes Emails and meetings Periodic appraisals 	 Physical and mental well-being Occupational health and safety Rewards and recognition Work-life balance Fair wages and equal opportunities Training and upskilling Decent career growth 	Workers are the foundation of our Company. Their efforts are essential to carrying out our strategies and maintaining business expansion.	 E-learning and development programme Timely salary payments Robust rewards and recognition schemes Family connects Safe working environment Awareness programme on mental health and wellness
Regulatory Bodies (Periodic/Annual engagement)	 Annual reports Regular meetings Industry forums Emails and letters Policy updates and ministry directives Conferences Mandatory filings with key regulators 	 Compliance to regulations Pollution prevention Tax and royalties 	CTIL works with regulatory organisations to comprehend compliance and adjust corporate procedures in response to changes in regulations. Furthermore, CTIL receives the necessary licenses and authorisations from governmental bodies to carry on its operations sustainably.	 Adopting cleaner energy sources Frequent communication Timely payment of taxes and royalties Regulatory compliance
Supply Chain Partners (Continuous Engagement)	 Supplier grievance mechanism Emails and meetings Supplier assessment and review Training workshops and seminars 	 Good deals/pricing Value creation Continuity of orders Timely payment Long-term commitments with business partners 	Our supply chain partners provide us with the operational leverage to enhance the value chain and become more cost-effective, environmentally friendly, and customer focused.	 Supplier development initiatives Ethical and transparent operations Timely assessment and audits Preference given to local suppliers

 \bigcirc

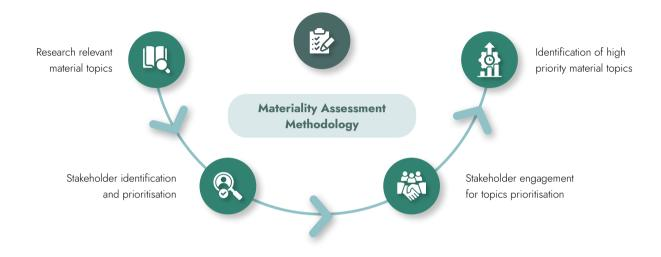
Stakeholder Group	Medium of Engagement	Key Expectations	Significance of Relationship with CTIL	CTIL Approach to Stakeholder Satisfaction
Media	 Press conferences Press releases Conversations and interviews with leadership Industry events 	Transparent communication	Media is pivotal in shaping public perception, brand reputation, and market dynamics.	 Recognise the role of media play in informing public Establish open lines of communication with media Ensure all communications with media are true and transparent
Non-Governmental Organisation (Periodic Engagement)	 Social surveys One to one interaction Participation in events 	 Strong community engagement Transparent and accountable on resources utilised. Expertise in social and environmental issues. 	NGOs are crucial for fostering sustainability, corporate social responsibility, and community engagement.	 Invest time in understanding unique needs and priorities Regular and transparent communication channels Regularly evaluating stakeholder feedback for continuous improvement
Joint -Venture Partners (Continuous engagement)	 Emails and meetings Personal interactions Workshops and seminars 	 Value creation Long-term commitments Timely disclosures and compliance 	Joint venture partners are essential for collaborative growth, shared expertise, and leveraging resources to achieve common goals.	 Ensure alignment between the business and joint venture partners regarding vision and objectives Proactively identify, assess, and manage risks associated with joint venture partners



Materiality Assessment

Conducting a materiality assessment is pivotal for our Company as it allows us to prioritise the factors that significantly influence our value creation process. Guided by our dedication to upholding ESG principles, we have undertaken a thorough materiality evaluation, enabling us to identify and prioritise critical areas across all facets of our business operations.

Process of Determination of Material Topics



Our latest Materiality Assessment for FY 2023-24 involved a comprehensive four-step methodology.

Research on Relevant Material Topics: We conducted a desktop assessment on pertinent material topics, leveraging insights from industry trends, peer benchmarking, and adherence to industry-specific standards across our verticals. Following internal assessments and discussions with senior management, we identified 28 material topics for evaluation.

The industry-specific standards considered for material topic selection are:

Real Estate	Pulp and Paper
Morgan Stanley Capital International (MSCI)	Morgan Stanley Capital International (MSCI)
 Sustainability Accounting Standards Board (SASB) 	 Sustainability Accounting Standards Board (SASB)
 Global Real Estate Sustainability Benchmark (GRESB) 	 Forest Stewardship Council (FSC)
International Sustainability Standards Board (ISSB)	 International Finance Corporation (IFC)
	World Bank

Stakeholder Identification and Prioritisation

Subsequently, we engaged in stakeholder identification to discern those who could offer valuable insights into pertinent issues. Stakeholders encompassed senior management (BoDs, KMPs, CEO, HoDs), customers, employees, supply chain partners, local communities, and investors. Through surveys and discussions, stakeholders were prioritised based on their influence and dependency on our business.

Stakeholder Engagement for Topic Prioritisation

We circulated detailed survey forms tailored to different stakeholder groups to elicit their perspectives on key issues, risks, and opportunities associated with each material topic. Separate survey forms were circulated separately to the different stakeholder groups. A business impact assessment form was circulated among the leadership and employees of our Company and the Societal Impact assessment form was filled out by the workers and other external stakeholders.

Identification of High Priority Material Topics

Following the collation of stakeholder responses, topics were assessed, prioritised, and discussed with senior management to finalise the relevant material topics. This process resulted in the ranking of 11 high-priority material topics and the formulation of the Materiality Matrix. Regulatory standards' requirements were also factored into the prioritisation process.

Process of material topics identification

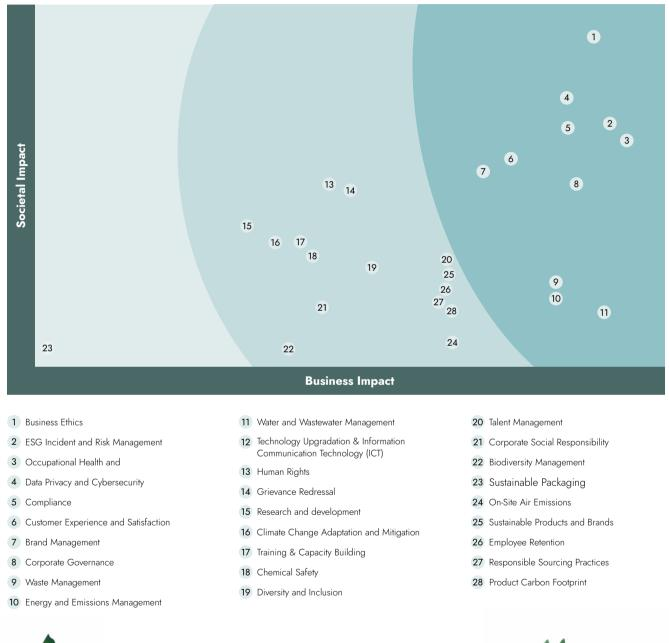


The approach involved a meticulous assessment of material topics across business segments, prioritising them based on their impact on both business and society. By analysing ratings separately from both the business segments and the HO team, commonalities were identified, highlighting key priorities for us. Topics that consistently rated highly across segments and deemed crucial to both business and society were designated as key material topics. Additionally, insights from senior management led to the inclusion of certain topics, such as waste management, despite not initially ranking as a top material topic.

The outcomes of our materiality exercise have played a pivotal role in shaping our ESG approach. They have equipped us with a profound understanding of areas where our impact can be most significant, facilitating positive change. Our continuous endeavours are closely aligned with these priorities, focussing on risk mitigation, seizing opportunities, and nurturing sustainable value for all stakeholders.

Materiality Matrix

We have strategically mapped out key sustainability topics across the ESG domains of Environment (E), Social (S), and Governance (G), integrating connections to relevant SDGs and initiatives. Through this process, we have categorised insights into high, medium, and low priorities, guiding focussed action and resource allocation in line with our sustainability goals.







Identified Key Material Topics:

- Business Ethics
- Data Privacy and Cybersecurity
- Occupational Health and Safety
- Compliance

- Corporate Governance
- SG Incident and Risk Management
- Customer Experience and Satisfaction
- Brand Management

- Energy and Emissions Management
- Water and Wastewater Management
- Waste Management

Environmental Material Topics	NGRBC Principle	SDG Alignment	IR Capital Alignment
Energy and Emissions Management	Principe 6	2 ENRIFY 3 GOOD RELATING 6 Indicatorian 7 ATGROMBELERON 8 ECCATA MODE AND 9 Indicatorian	Natural Capital
Water and Wastewater Management	Principe 6		Natural Capital
Waste Management	Principe 6		Natural Capital

Social Material Topics	NGRBC Principle	SDG Alignm	ent				IR Capital Alignment
Occupational Health and Safety	Principle 3	1 ^{N0} POVERTY 小学作作作	3 GOOD HEALTH AND WELL'SEING	4 QUALITY EDUCATION	5 EENDER EQUALITY	8 DECENT WORK AND ECONDIC GROWTH	Human Capital
Customer Experience and Satisfaction	Principle 9		ES 12 RESPONSENC CONSUMPTION AND PRODUCTION	15 UFE ON LAND	16 PEACE, JUSTICE AND STRONG INSTITUTORS		Social and Relationship Capital

Governance Material Topics	NGRBC Principle	SDG /	SDG Alignment				IR Report Alignment	
Business Ethics	Principle 1, Principle 7	1 ^{no} ₽verty Ř¥ŘŤŤŤŤŤ	2 ZERO HUNGER	3 GOOD HEALTH AND WELL-BEING	4 OUALITY EDUCATION	5 GENDER EQUALITY	6 CLEAN WATER AND SAMENTION	Corporate Governance Report
Data Privacy and Cybersecurity	Principle 9	7 AFFORDABLE AND CLEAN ENERGY	8 DECENT WORK AND ECOMOMIC GROWTH	9 BOUSTRY EMOVATED	10 REDUCED NEQUALITIES	T1 SUSTAMABLE CITIES	12 RESPONSIBLE CONSUMPTION AND PRODUCTION	Social and Relationship Capital
Compliance	Section A and Principle 6		15 UFE 15 ON LAND	16 PEACE JUSTICE		A H	00	Governance and Corporate Governance Report
Corporate Governance	Section A		<u> </u>					Corporate Governance Report
ESG Incident and Risk Management	Section A, Principle 2, Principle 3							Value Creation Manufacturing Capital, Social and
Brand Management	Principle 2, Principle 9	-						Relationship Capital

OUR APITALS

61

÷.

10.00

1

i

.

÷. . 1

. .

1

10

r 1-2



- 58 Financial Capital
- 64 Manufactured Capital
- 80 Human Capital
- 96 Natural Capital
- 114 Social & Relationship Capital
- 132 Intellectual Capital



Financial Capital

At CTIL, we consistently endeavour to generate value for our esteemed shareholders. We achieve this by delivering sustainable returns, regularly. Our approach to capital allocation is prudent, ensuring that it fuels profitable growth while allowing us to maintain dividend payments to our investors.

Sustaining Financial Triumphs with Precision

We recognise the pivotal role of financial capital in our Company's growth and success. Our commitment to fiscal foresight and continual profitability forms the bedrock of our approach. Guided by this philosophy, we prioritise astute cost management and balanced financial growth. Methodical distribution of capital in favourable prospects across our Real Estates and Pulp and Paper segments helps us fortify our financial standing while elevating operational efficacy. This strategic allocation ensures the long-term prosperity of our Company and those invested in its success.

Key Highlights of the Year (Consolidated and including Discontinued Operations):

Sales: ₹ 5,049.96 Crores Profit After Tax: ₹ 60.38 Crores Debt to Equity Ratio: 0.61 Net Worth: ₹ 4,094.70 Crores Market Capitalisation: ₹ 18,205 Crores (as on 31st March, 2024) Operating Margin: 5.86% Net Profit Margin: 1.13% Debt Service Coverage Ratio: 1.12 Dividend Payout Ratio: 50% EBITDA: ₹ 376.60 Crores

SDG Linkages



Key Material Topics Under Manufacturing

- Business Ethics
- Compliance
- Corporate Governance

Linkages with NGRBC Principle:

Section A

Principle 1

Principle 2

Principle 8

Linkages with other Capitals:



Natural Capital: Strategic investments in energy conservation, water reduction, and waste reduction lead to optimised operating expenses and improved financial performance. By preserving natural resources, our Company can achieve long-term sustainability.



Intellectual Capital: Investing in R&D creates cuttingedge goods and technology that boosts sales and provides businesses with a competitive edge in the market. Intellectual capital fuels growth and ensures relevance in a dynamic business landscape.



Social and Relationship Capital: Investing in CSR and community service projects boosts stakeholder trust and brand recognition contributing to long-term financial security.



Human Capital: A focus on enriching employee learning and development initiatives with enticing benefit packages serves to attract and retain premier talent, leading to heightened productivity and augmented financial gains in the long term.



Manufactured Capital: Through the adoption of advanced technology and streamlining of production methods, operational efficacy can be enhanced, expenses can be curtailed, and profitability can be optimised within manufacturing.



Economic Value Generated

Through FY 2023-24, we strived to optimise our financial management practices. This was achieved through improving process efficiency, efficient resource utilisation, technology optimisation, and improved inventory management, among other practices. As a result, compared to last year, our Company has seen an improvement in the 'Economic Value Retained'. Improved demand conditions, specifically in the Real Estate segment, contributed to an improvement in the Economic Value Retained.

Consolidated and including Discontinued Operations

	FY 2	2023-24 in Crore	S	FY 2022-23
Particulars	Continuing	Discontinued	Total	in Crores
Sales	4,263.96	786.00	5,049.96	4,719.32
Other operating income	249.58	21.46	271.04	80.33
Other Income	56.47	3.59	60.06	27.52
Direct Economic Value Generated (A)	4,570.01	811.05	5,381.06	4,827.17
Operating Costs	3,736.54	840.11	4,576.65	4,149.39
Employee Benefits	320.80	58.11	378.91	344.83
Payments to Providers of Capital	35.51	25.72	61.23	53.89
Community Investments	4.87	-	4.87	5.18
Payments to Governments	145.03	131.59	276.62	141.70
Share of Loss of JV	22.40	-	22.40	1.84
Economic Value Distributed (B)	4,265.15	1,055.53	5,320.68	4,696.83
Exceptional Gain (C)	-	-	-	134.21
Economic Value Retained (A-B+C)	304.86	-244.48	60.38	264.55

Creating Value for Shareholders and Investors

We maintain our long-term commitment to creating positive value for all our shareholders and ensure significant returns for them on their investments. Through our impeccable financial management and strict adherence to our corporate values, we have continued to give our shareholders' investments the maximum priority. Over the last financial year, the market cap has increased by 157%.

Investor and shareholder relations are given utmost priority at CTIL. We have hired a specialised external investor relations management agency to manage relations and engage with our investors. Given below is the summary of the work done along with our investor manager:

Investors Awareness

- Identifying and Meeting Prospective Investors
- Creating & Improving Fundamental Understanding
- Increasing awareness about the company and its performance amongst the investor community

Bridging the Gap

- Enhancing Investor Reach by Leveraging Relationships
- Managing Investor Feedbacks strategically

Creating a pull factor

- Proactively meeting with the investor community to create a better fundamental understanding of the company
- Positioning Valorem as a peer analyst, without being formal as a corporate representative
- Building and maintaining cordial relationships with analysts
- Performing regular follow-ups to reach the desired outcome

Investor Feedback & Perception Management

- Get Candid feedback from the investor community, which they may not share directly with companies
- Receive recommendations based on feedbacks received by Valorem, for management strategic decisions
- Addressing negative feedback or perceptions in a strategic manner

Financial Statements

Cost Management and Efficiency

Understanding the unique cost dynamics and challenges within each sector, we tailor our approach accordingly and have set many focus areas. In Real Estate, we emphasise cost control in construction and development. For Pulp and Paper, our focus lies in maximising the efficient utilisation of raw materials.

We use cost analysis to identify important cost drivers and opportunities for improvement in order to succeed in these focus areas. Through strategic sourcing, process optimisation, and efficient resource allocation, we continually strive to reduce costs while maintaining quality and productivity standards. Vigilant monitoring of cost structures enhances our competitive edge and ensures the longterm financial sustainability of each business vertical.

Here are examples illustrating our efforts in driving efficiency and cost optimisation across our business segments:

Real Estate: Efficient Project Delivery through Scalable Outsourcing Model

In Real Estate, we have implemented a highly scalable outsourced model to ensure efficient project delivery. Collaborating with Grade "A" execution partners, we emphasise timeliness, quality, and safety. Project execution is entrusted to appointed contractors under vigilant CTIL supervision. Rigorous planning, internal checks, and safety tests ensure superior quality and cost efficiency.

Pulp and Paper: Streamlined Cash Management and Enhanced Efficiency

In the Pulp and Paper segment, we continuously enhance cash management practices to maintain a lean financial position. Initiatives include:

- Revolutionising vendor liquidity with a novel bill discounting scheme.
- In-depth analysis of cash flow items to bolster refunds, claims, and non-trade receivables.
- Comprehensive reviews of project financials with long-term payback periods.

We are focussing on reducing costs by increasing efficiency in manufacturing processes. One key initiative involves reducing chemical usage by fine-tuning application practices, resulting in cost savings without compromising product quality. Additionally, we prioritise packaging efficiency through innovative designs and materials to minimise waste. Towards working capital management, we have implemented robust systems, including just-in-time inventory management, and Vendor Managed Inventory (VMI). Leveraging economical alternatives for non-core items additionally enhances efficiency.

We implemented VMI for some chemicals procurement. VMI offers a win-win situation for us and our suppliers. By optimising stock levels and streamlining ordering processes, VMI can significantly improve cash flow. We reduce the need for excess inventory storage, freeing up working capital that can be invested elsewhere. This improved cash management allows us for better financial flexibility and strategic investment opportunities.

Tax Strategy

In line with our commitment to responsible corporate citizenship, we have carefully crafted a robust tax strategy to ensure strict adherence to all tax obligations and regulatory mandates. Regularly reviewed by the finance committee, this strategy guarantees the timely settlement of all taxes and statutory dues while upholding the highest standards of legal compliance. Such steadfast commitment cultivates a culture of integrity and responsible business practices, further enhancing our reputation in the market. Applied uniformly across all business segments, the tax strategy incorporates accurate accounting practices aimed at mitigating any potential tax-related risks. The implementation of Standardised Operating Procedures (SOPs) for both direct and indirect taxes play a pivotal role in ensuring regulatory compliance within the tax framework. The adherence to SOPs helps us navigate the complexities of tax regulations seamlessly, fostering efficiency and maintaining compliance throughout the tax process.

We also remain vigilant in monitoring regulatory changes, with both the finance committee and the audit committee overseeing the alignment of the tax strategy. Updates are promptly implemented to ensure ongoing compliance and effectiveness. Notably, we refrain from seeking or accepting any governmental benefits, reinforcing its commitment to ethical tax practices.

In our pursuit of transparency and accountability, we actively engage with regulators on tax-related matters and business conduct. Through open communication channels and designated grievance-handling mechanisms, stakeholders are encouraged to provide feedback, voice concerns, and seek resolutions.

Operating exclusively within the tax jurisdiction of India, we fulfil tax obligations diligently, including advance tax payments.

Comprehensive tax disclosures are a cornerstone of our commitment to transparency, with annual reports featuring independently assured tax disclosures by statutory auditors. Additionally, monthly compliance certificates are obtained from practicing chartered accountants to validate the accuracy of reporting and tax payments. This helps in providing the stakeholders and regulatory authorities with additional assurance of our adherence to tax laws and regulations.

Resource Allocation and Growth Prioritisation

Guided by the performance of the past four financial years, our Company has planned to increase emphasis on the growth of the Real Estate segment. Additionally, in the Pulp and Paper segment, investments are being made to enhance the efficiency of production, maintenance of machinery, and easing critical business processes. All these changes are expected to occur within a few years, and we expect these improvements to boost the overall production capacity of the Pulp and Paper business.

Cash Flows and Everyday Operational Expenses

For routine operational expenses and the ongoing functioning of our business operations, we maintain a short-term liquidity limit of around ₹ 1,000 Crores, primarily attributable to the nature of our Real Estate business. Additionally, we maintain a working capital limit of ₹ 800 Crores, which adequately covers the daily requirements across all business segments.

Investing Towards the Future: Making CTIL More Sustainable

Our approach towards sustainable operations has been highlighted in our practices across our two business segments. The Real Estate business is focusing on obtaining Leadership in Energy and Environmental Design (LEED) certifications for offices. The new

buildings that are under construction are commissioned in a manner that complies with the requirements of relevant certifications such as LEED and Global Real Estate Sustainability Benchmark (GRESB).

In the Pulp and Paper business, our investments are being made towards the elimination of harmful chemicals from the manufacturing processes. Such chemicals are being identified, and efforts are being made to replace these chemicals with substitutes that are less environmentally harmful, while being more user-friendly.

EBITDA

-

a de la d

1

1

-

Aside from net income, earnings before interest, taxes, depreciation, and amortisation (EBITDA), is a measure of profitability. EBITDA subtracts non-cash depreciation and amortisation expense, taxes, and debt costs based on the capital structure to accurately reflect cash profit produced by the Company's operations. CTIL's FY 2023-24 EBITDA stood at ₹ 376.70 Crores.

EBITDA (Consolidated and including Discontinued Operations) in ₹ Crores



i.

Ĩ

I

I

I

I

I.

l

++++++

Revenue Generation: Increasing Profits and Growth

CTIL's revenue generated increased during the current financial year. We saw an overall growth of 10.86% compared to revenue generated in FY 2022-23. While all our business segments of our Company contribute towards the overall revenue, a major chunk of the revenue was generated in the Pulp and Paper segment. In FY 2023-24, the total revenue from operations accrued was ₹ 5,321 Crores.

Business Ethics and Anticorruption

 \bigcirc

In our Company, we recognise the inherent risks associated with direct customer, vendor, supplier interaction, which is why we diligently assess all employees who are directly involved in customer interaction for potential corruption risks. We regularly assess all our business operations for risks related to corruption. This proactive approach aligns with our commitment to integrity and ethical business practices.

Our Code of Conduct, applicable to the Board, senior management, and every employee, serves as a guiding beacon for upholding ethics, integrity, and honesty in all our endeavours. It provides clear directives on addressing ethical dilemmas, establishes mechanisms for reporting unethical conduct, and fosters a culture of accountability across the Company. Additionally, we enforce a Related Party Transactions Policy to ensure transparency and fairness in our dealings with related parties. We arrange dedicated training sessions for governance body members, employees, and workers to train and communicate with them about these policies related to anti-corruption and procedures.

There have been no incidents of corruption in our Company during the last financial year and we have not been subjected to any fines, penalties, or regulatory actions related to cases of corruption or conflict of interests during the FY 2023-24.

Number of directors, employees, workers who were charged for bribery/corruption is given below:

	FY 2023-24 (Current Financial Year)	FY 2022-23 (Previous Financial Year)	
Directors			
KMPs	N PL	N PL	
Employees	Nil	Nil	
Workers			

Way Forward

Moving forward, we are committed to leveraging strategic financial planning to sustain our strong financial position. Our steadfast focus on optimising resource allocation and implementing prudent risk management measures have fostered sustainable growth and resilience in the fiercely competitive market we operate in. Our Company's consistent financial success is a testament to our capacity to generate substantial revenue, enhance profitability, and bolster cash flows. These accomplishments highlight the efficacy of our financial management practices and reaffirm our devotion to delivering enduring value to our stakeholders.

Looking ahead, we will continue to vigilantly monitor market dynamics, embrace emerging financial technologies, and proactively adapt to potential risks and opportunities. Through these initiatives, we are confident in our ability to uphold our competitive advantage and propel long-term success to maximise financial capital for sustainable growth.



Manufactured Capital

Manufactured capital forms the operational backbone of our performance. It encompasses our tangible assets and infrastructure, including our strategically located production facilities equipped with advanced machinery and technology, all optimised for efficiency and sustainability. We continuously invest in technological infrastructure, including automation and digitisation solutions, to ensure enhanced productivity and operational efficiency. Our efficient supply chain management and adherence to stringent quality control measures are facilitated by our manufactured capital, enabling us to maintain high-quality standards while minimising environmental impact.

In essence, CTIL's manufactured capital is central to driving our operational excellence, maintaining our competitive advantage, and delivering sustainable value to our stakeholders.

Empowering Sustainability: Pioneering Manufacturing Innovations for a Better Tomorrow

Our Real Estate segment, anchored in CTIL's 125-year-old rich legacy, specialises in the development of premium and midincome residential housing. We are committed to excellence, collaborating with top-tier construction partners, architects, and suppliers to ensure best-in-class developments. In our Pulp and Paper segment, state-of-the-art manufacturing facilities exemplify our success in meeting diverse customer demands. These facilities support our continuously expanding product portfolio and growing client base, both domestically and internationally. We cater to customer needs with our advanced production capabilities and sustainable operations. Furthering our commitment, we invest in cutting-edge manufacturing plants and equipment, utilising non-toxic chemicals and eco-friendly processes to deliver superior services to our consumers.

Key Highlights

Real Estate

Real Estate Development:

6 Residential Projects 2 Commercial Projects Area under construction: 9.3 million sq. ft.

GRESB Ratings:

91/100 - Development (Residential) (12.30% improvement Yo 80/100 - Standing Investment (Commercial) (23.07% improvement YoY)

Pulp and Paper

Manufacturing Capacity: 4,81,130 tonnes per annum

Capacity Utilisation: 97%

Innovative and Eco-Friendly Products:

- Tissue offering expansion to include brown tissues and ultra-soft tissues
- Foray into Oil and Grease-resistant (OGR) paper, brown craft paper

SDG Linkages



Key Material Topics Under Manufactured Capital

- Occupational Health and Safety
- ESG Incident and Risk Management
- Customer Experience and Satisfaction
- Brand Management
- Energy and Emissions Management
- Water and Wastewater Management
- Waste Management

Linkages with NGRBC Principle:

Principle 2 Principle 6 Principle 9

Linkages with other Capitals:



Human Capital: Our strong and resilient workforce breathes life into manufactured capital, unlocking its full potential and driving our Company's success. Investing in training programmes equips our workforce with the skills needed to effectively utilise the manufactured capital.



Financial Capital: Consistent investment in production and construction processes ensures a stable financial foundation for our operations.



Natural Capital: We are responsible for a balanced consumption of resources and managing our natural capital with environmental sustainability in mind for real estate construction, and paper production.



Intellectual Capital: Exploring and implementing innovative practices and technologies to upgrade our manufacturing processes, fostering a culture of continuous improvement, and staying ahead in the industry.

Century Textiles and Industries Limited Integrated Annual Report 2023-24

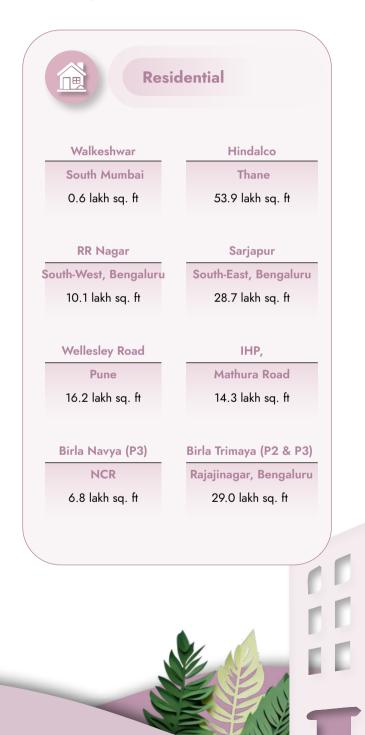
Real Estate Construction and Development

Dedicated to excellence, we steadfastly uphold our commitment to deliver high-quality residential and commercial properties. Our approach distinguishes us in the industry, as we focus on efficient design, a customer-centric philosophy, impeccable quality, and the seamless integration of sustainability with cutting-edge technologies. We are actively engaged in expanding our comprehensive project portfolio through detailed strategic planning and market analysis.

Ongoing and Completed Projects



Financial Statements



Upcoming Projects with Development Potential

ß

Being actively involved in strategic planning, we identify and develop properties in prime locations, focussing on the mid-premium to ultra-luxury segment, which constitutes nearly half of India's real estate market.

Our activities range from land identification and acquisition to sales and facilities management. Currently, our strategic expansion prioritises residential properties in key urban centres such as National Capital Region (NCR), Mumbai Metropolitan Region (MMR), Bengaluru, and Pune; cities that represent about two-thirds of India's residential real estate sector. This targeted approach allows us to deepen our presence in key cities. We maximise our impact by delivering exceptional designs and amenities tailored to the evolving needs of discerning customers thereby setting new benchmarks in the real estate industry. Our legacy of quality and sustainability propels us to provide an iconic brand experience that resonates with our values and customer expectations.



Our Focus Areas



Integrating Sustainability Our Real Estate segment is strategically focused on five pivotal areas, namely Customer Centricity, Design, Quality, Technology and Sustainability. These collectively drive our commitment to



Customer Centricity Our dedication to a holistic customer experience starts from the initial sale and continues till possession. We understand that each micro market has its own unique demands, which is why we engage in detailed market research to accurately address and fulfil the needs and aspirations of our customers across diverse segments. This commitment is embodied in our iconic brand experience, characterised by exceptional design, rigorous quality control, and the integration of the latest technologies.

Moreover, we place paramount importance on customer satisfaction. Each customer benefits from

the personalised attention of a dedicated relationship manager, who is always available to resolve queries, address concerns, and gather feedback. To enhance this personalised service, Birla Estates' 'My Home' app provides homeowners with instant access to construction updates, payment records, and essential documents securely authenticated via fingerprint, ensuring a seamless and enriched living experience.

excellence and innovation.

This approach not only helps us maintain our legacy of excellence but also builds a lasting trust that makes every interaction truly memorable.



Design

Design excellence and sustainable innovation are pivotal to our approach at Real Estate Segment of CTIL. We are dedicated to enhancing the user experience with our residential and commercial projects that not only showcase signature aesthetics but also incorporate environment-friendly features. Our guiding design philosophy, LifeDesigned®, draws from deep insights into the lifestyles and aspirations of our customers, ensuring that each project is a nurturing space that enriches lives. LifeDesigned® transcends traditional architecture by integrating innovative practices with practical sustainability. We collaborate with a diverse team of experts, each contributes with their unique perspectives that breathe life into our vision.

Our commitment to this philosophy is evident across all our projects, each designed to be a benchmark in architectural excellence. By pushing the boundaries of design and functionality, we ensure that every structure is not only a place to live but a space that is alive with potential and promise for the future.

0

Ensuring

Quality

In our Real Estate segment, maintaining the highest quality standards is paramount to exceeding customer expectations. This commitment is deeply ingrained in every facet of our operations, from meticulous design and precision in construction to unmatched customer service and continued support.

Quality for us transcends meeting technical specifications; it involves delivering exceptional value that enhances the living experiences of our customers. To uphold these standards, we have instituted a comprehensive quality management system that scrutinises all operational aspects. This system ensures that every process is efficient, effective, and continuously improved upon to align with our strategic objectives of delivering high quality products and services.

By rigorously assessing and refining our procedures, we not only meet, but aim to surpass the expectations set by our customers, to build lasting trust. This ongoing pursuit of excellence defines our journey towards creating spaces that are not just built but are crafted with precision and consideration.

Statutory Reports

Using Wireless Maturity Sensors to Determine Concrete Quality during Construction

In the construction sector, accurately assessing the compressive strength of concrete is crucial for the integrity and longevity of structures. Traditional methods, which are labour-intensive and involve preparing and testing samples in the form of cubes or cylinders, can cause delays and uncertainties.

To enhance both efficiency and accuracy in determining concrete quality, our Real Estate segment has embraced innovative technology by adopting wireless maturity sensors, aligning with the American Society for Testing and Materials (ASTM) C1074 standard. These sensors, embedded directly within the concrete, monitor the hydration temperature history, a key indicator of strength development.

This advanced method delivers continuous, real-time insights into the concrete's maturity, providing a reliable basis for making informed decisions about the appropriate timing for subsequent construction activities. By integrating wireless sensors, we can optimise construction schedules, maintain rigorous quality standards, and mitigate risks associated with premature building activities. This technology not only improves the safety and efficiency of our projects but also plays a crucial role in enhancing the long-term durability and structural integrity of our constructions.



Next-Level Living: Powered by Technology



Integrating Sustainability

Embracing technological advancements, our projects integrate Robotic Process Automation (RPA), AI, and the Internet of Things (IoT) to redefine the standards of living and construction efficiency. These technologies streamline operations, enhance productivity, and ensure timely and cost-effective completion of projects with minimal errors.

We employ Building Information Modelling (BIM) as a core technology across our developments. BIM develops a collaborative environment among all stakeholders

At CTIL's Real Estate segment, our dedication to sustainability is woven into every aspect of our business operations. We prioritise the use of locally sourced materials to reduce transportation emissions and implement rigorous waste management practices to ensure responsible disposal and recycling during construction.

Our designs focus on energy efficiency, maximising the use of natural light and ventilation to reduce reliance on artificial climate control systems, which not only conserve energy but also ensure healthier living conditions, embodying our commitment to environmental stewardship.

Water conservation is a critical aspect of our sustainability strategy. Our properties are equipped with state-of-the-art wastewater treatment facilities that recycle water for irrigation. Moreover, we have installed water-saving fixtures like lowflow toilets, which significantly reduce water usage per flush, aerated faucets that mix air with water to maintain pressure while using less water, and water-efficient showerheads that optimise water flow without compromising the showering experience. Additionally, sensor-operated faucets are installed to minimise water wastage by ensuring water is only dispensed when necessary. We also support sustainable water management through rainwater harvesting systems that contribute to reducing our dependence on water supplies, showcasing our commitment towards water stewardship.

involved in a project, enhancing communication, and facilitating efficient decision-making. Its capabilities in clash detection and resolution significantly improve the design and construction processes, ensuring that every project aligns perfectly with our vision for high-quality, technologically advanced, and secure living spaces.

By integrating these sophisticated tools, we not only meet but exceed the modern homeowner's expectations, providing an enriched living experience that leverages technology for comfort, convenience, and sustainability.

Renewable energy solutions, including the installation of solar panels for street lighting and water heating, play a pivotal role in our energy strategy. These help to cut carbon emissions and reduce our reliance on non-renewable energy sources. Moreover, we strive to integrate biodiversity conservation into our operations by complying with all relevant state and national laws, preserving natural habitats, indigenous species, and ecosystems, ensuring the green cover, protecting existing native trees and taking steps to safeguard endangered & vulnerable species of flora and fauna through our biodiversity policy. This not only helps in carbon sequestration but also provides residents with scenic verdant areas to relax and rejuvenate.

Our commitment to environmental stewardship is evident throughout our construction and operational practices, rigorous waste management practices which ensure responsible disposal and recycling during construction, minimising environmental impact, our emphasis on renewable energy, energy efficiency, leveraging natural light and ventilation to reduce reliance on artificial climate control systems, along with state-of-the-art wastewater treatment facilities and rainwater harvesting systems. Furthermore, we are also committed to biodiversity conservation by preserving natural habitats and safeguarding endangered species.

Utilising Ground Granulated Blast Furnace Slag (GGBS) at Birla Niyaara and Alokya and its Impacts

We have incorporated ground granulated blast furnace slag (GGBS) into our concrete mix at Birla Niyaara & Alokya. GGBS, a by-product of the iron-making process, serves as an exemplary supplementary cementitious material (SCM) that significantly enhances the ecological and structural integrity of our constructions.

The integration of GGBS in our concrete formulations aligns with our strategic focus on sustainable development. By substituting a portion of Portland cement with GGBS, we achieve concrete with superior strength and durability, effectively reducing the likelihood of cracking, shrinkage, and permeability. This not only extends the lifespan of our structures but also diminishes maintenance needs, translating into considerable cost savings over the life cycle of the buildings.

Moreover, the use of GGBS plays a crucial role in our environmental stewardship efforts. Annually, we have successfully prevented the emission of approximately 1,805 metric tons of CO_2 by opting for GGBS as a sustainable alternative in our concrete production. This practice not only diverts significant amounts of industrial by-product from landfills but also promotes resource conservation by integrating these materials back into the construction cycle, thereby fostering a circular economy.

Advancing Sustainable Buildings

CTIL's real estate segment pioneers sustainable residential and commercial buildings that epitomise our commitment to environmental stewardship and social responsibility. From inception to completion, our projects integrate innovative design, advanced technologies, and responsible construction practices to minimise environmental impact and enhance occupant well-being. Through attention to detail, we align our development with the Indian Green Building Council (IGBC), incorporating features such as passive design principles, highperformance insulation, and renewable energy solutions to reduce carbon emissions and promote sustainable living.

Our flagship projects Birla Centurion and Birla Aurora are platinumcertified, highlighting our focus on building safe, sustainable, and superior experiences. Notably, Birla Centurion sets a new standard with its 150 KLD ZLD system, a testament to our dedication to water conservation and environmental responsibility. These achievements, coupled with our integration of rigorous environmental standards as recognised by the IGBC certifications, showcase our efforts in promoting energy efficiency, water conservation, and environmental stewardship.

Project/Property-wise List of our Green Building

Project Type	Project Name	Certifications	Location
	Birla Vanya	IGBC Gold Pre - Certification	Mumbai
Residential	Birla Navya	IGBC Gold Pre - Certification	Gurugram
	Birla Niyaara	LEED Platinum Pre - Certification	Mumbai
	Birla Tisya	IGBC Platinum Pre - Certification	Bengaluru
	Birla Alokya	IGBC Gold Pre - Certification	Bengaluru

Statutory Reports

Pulp and Paper Manufacturing

 \bigcirc

CTIL's Pulp and Paper segment operates from a large manufacturing plant in Lalkua, Uttarakhand, covering 396 acres, with an annual production capacity of 4.81 lakhs MT.

We pride ourselves on being one of the most responsible manufacturers in the country, pledged to environmental care and community aid.

By extensively utilising recycled materials and agro-based inputs like bagasse, we significantly lower our ecological footprint. Our commitment to the effective utilisation of cutting-edge technologies and sustainable manufacturing practices enhances operational efficiency and product quality, reinforcing our leadership in the sector and our dedication to deliver superior value to our customers and stakeholders. We focus on enhancing product quality, operational efficiency, and sustainability within our Pulp and Paper operations. The division prioritises the use of eco-friendly materials like bagasse and recycled paper, and champions initiatives like social forestry to support environmental sustainability. Innovation is key, with efforts to develop new, sustainable products such as ultra-soft tissues and eco-friendly packaging solutions. Integrating World Class Manufacturing (WCM) practices, including the Kaizen initiatives, are central to the segment's operations, ensuring continuous improvement in productivity, quality, and environmental stewardship.

Our primary areas of focus align closely with the key principles of sustainable development and responsible business practices, which are crucial for optimising resource efficiency and minimising our environmental footprint. By concentrating on the sustainable sourcing of raw materials, the implementation of advanced recycling processes, and the adoption of renewable energy sources, we aim to reduce our ecological impact while enhancing operational efficiency. Our commitment extends to social responsibility, where we engage in community development and ensure the well-being of our workforce. Together, these efforts not only create value for our business but also contribute positively to society.



Century Textiles and Industries Limited

Integrated Annual Report 2023-24

Maximisation of Forest Value through Sustainable Forest Management

Efficient and sustainable forest management features in every aspect of our Pulp and Paper operations. By implementing responsible raw material sourcing strategies and adhering to strict environmental standards, we effectively manage the forest covers. Through our Social Farm Forestry initiative, and partnerships with various stakeholders including NGOs and community groups, we ensure a steady, sustainable supply of pulpwood. These efforts not only guarantee the continuity and quality of our material supply but also enhance its costeffectiveness.

Building an Impact-oriented Society through Recycling

Our approach to incorporate recycled paper as a raw material in pulp production processes emphasises our commitment to sustainability and environmental protection. By reusing recycled paper, we significantly reduce our reliance on virgin wood fibre, thereby conserving natural resources and minimising environmental impact. This strategic initiative not only aligns with global sustainability goals but also contributes to mitigating climate change by reducing carbon emissions associated with traditional pulp production methods. Furthermore, by adopting circular economy principles, we demonstrate our dedication to responsible resource management and set a commendable example for the pulp and paper industry.



Commitment to Superior Quality Standards

Our commitment to quality is evident at every stage of production, the meticulously crafted Standard Operating Procedures (SOPs) ensure the seamless integration of Quality Assurance (QA) and Quality Control (QC) across every facet of our operations. From rigorous checks and verification of raw materials to real-time monitoring of process control parameters to cutting-edge Distributed Control Systems (DCS), we leave no stone unturned in upholding quality standards. Our state-of-the-art laboratories, strategically positioned within each section and department, guarantee the precision and integrity of final products and components. In essence, our focus on quality encompasses every aspect of our operations and services, ensuring that we deliver the highest quality products to our customers.

Continuous Improvement in Manufacturing Processes

At our Paper and Pulp segment, WCM principles are at the heart of our commitment to operational excellence. Our approach is built around the continuous improvement framework known as PQCDESIM— Productivity, Quality, Cost, Delivery, Environment, Safety, Innovation, and Morale. This robust framework guides our operations, enhancing efficiency and competitiveness. A key component of our strategy is the Kaizen programme, which has successfully embedded a culture of continuous improvement across our Company. This initiative encourages broad participation and innovative problem-solving at all levels, significantly exceeding its targets since inception.

Utilisation of Renewable Energy Resources in Industrial Operations

Our approach to energy management highlights our devotion to sustainability by significantly increasing the use of renewable energy sources, such as solar power, and bioenergy. By integrating energy produced from solar power plants and biomass, we have enhanced our renewable energy portfolio, reducing reliance on non-renewable sources, and supporting the global transition to a low-carbon economy. The extensive use of biomass, which includes wood bark, perul, pith & CMG and black liquor, has already generated significant energy outputs, contributing to our overall energy efficiency, generating 4,982.35 MJ of energy in FY 2023-24.

Innovative Bio-gas Production from Efficient Wastewater Management

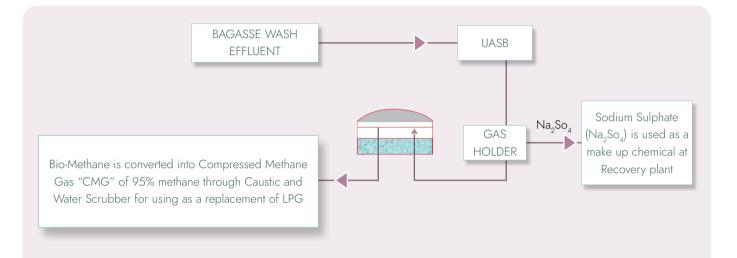
504 мт

 \bigcirc

Substitution of LPG at tissue plant in FY 2023-24

426 кց

In-house Sodium Sulphate produced in FY 2023-24



In pursuit of sustainable solutions, CTIL's Pulp and Paper segment implemented an innovative approach to reduce reliance on conventional energy sources. By leveraging advanced green technology, we efficiently treat high Chemical Oxygen Demand (COD) wastewater from bagasse-based paper production, converting it into valuable biogas. This biogas, primarily consisting of methane, is then purified, and compressed into Compressed Methane Gas (CMG), serving as a viable substitute for traditional Liquefied Petroleum Gas (LPG). Furthermore, the process yields sodium sulfate as a by-product, which is repurposed as a makeup chemical at the recovery plant.

Utilising CMG as a substitute for LPG and sodium sulfate as a by-product not only reduces the Company's carbon footprint but also showcases our efforts in resource optimisation. This strategic initiative not only aligns with our sustainability goals but also sets a commendable example for the pulp and paper industry.



Diverse Product Offerings

Our extensive expertise manifests in our diversified product offering designed to meet both traditional and specialised needs across various industries. We excel in producing fine writing and printing paper, which includes specialised options such as MICR cheque paper for banking needs, high-quality Maplitho (surface size-paper) for offset printing, and versatile copier paper for daily office use. Our Overlay Tissue caters to specific industrial requirements, emphasising our capability to serve niche markets.

In addition to these, we produce a range of virgin fibre grade soft tissues, which are crafted from pure wood pulp to ensure superior softness and absorption. These include Facial Napkins, Kitchen Towels, Toilet Tissues, and Carrier Tissues, designed for both household and commercial use. Our leadership extends into the packaging sector with our Multilayer Packaging Board offerings, comprising of Folding Box Board (FBB), Solid Bleached Sulphate (SBS), and Cup Stock grades, widely used in food packaging and other applications.

Our commitment to sustainability is highlighted through our innovative Century Green Pulp, an eco-friendly product derived from responsibly managed resources. This unique pulp variant is utilised in producing environmentally friendly tableware, reducing dependency on non-renewable materials, and offering a sustainable alternative in consumer goods. This diverse range of products not only reflects our commitment to meet the evolving demands of our global clientele.

Empowering Growth through our Key Products

We focus on driving growth with our key products, using advanced engineering and technology to meet both global and local market needs.



Writing and Printing Paper

We specialise in a variety of writing and printing papers tailored for notebooks, envelopes, and industrial applications. Recently, we have expanded our offerings to include unbleached Kraft (Hi BF) paper, specifically designed to cater to the burgeoning demands of the e-commerce sector.



Tissues

As one of leading tissue paper manufacturers, we manufacture a wide range of tissues, including OBA-free tissue products from 100% virgin pulp. Our offerings include paper napkin tissues, bathroom tissue rolls, kitchen towels, and facial tissues. All our tissue products are FDA certified and elemental chlorine-free, ensuring they meet the highest standards of safety and quality, making them among the best in the Indian market.



Multilayer Packaging Board

Our production facilities deliver premium quality packaging solutions such as Folding Box Board (FBB), Solid Bleached Board (SBB), Solid Bleached Sulfate (SBS), and various backboards, including polycoated, uncoated, and grey back. These boards are highly sought after in the FMCG, pharmaceutical, and food industries for their superior protection and presentation capabilities.



Speciality Products

Our commitment to environmental sustainability is exemplified by our Century Green pulp, used in eco-friendly tableware products. This innovative product is derived from responsibly managed resources, reflecting our dedication to reducing environmental impact.

Through these key product categories, we not only meet the diverse and evolving needs of our customers but also drive sustainability, quality, and innovation in the Pulp and Paper segment. Each category represents our advanced manufacturing capabilities and strategic vision, ensuring that we continue to be a leader in the market and a trusted partner in sustainable manufacturing.



Enabling Quality Production

Through ongoing investments in R&D, along with advancements in technology, we have strategically utilised sustainable raw materials such recycled paper to produce pulp. This approach has not only enriched our product offerings with innovative, eco-friendly solutions but also enhanced the quality of our existing product line-up.

100% Virgin Pulp

CTIL's Pulp and Paper segment exclusively utilises 100% virgin pulp in its production processes, particularly for tissue products. This choice guarantees superior strength, durability, and purity in all our tissue products.

Production of OBA-Free Paper

Our commitment to reduce chemical use extends to producing Optical Brightener Agent (OBA) free tissue products. This approach ensures our papers maintain their natural colour while minimising adverse environmental and societal impact.

Forest Stewardship Council (FSC) Certification

Our dedication to sustainable forestry practices is reflected through our product offerings that include use of Forest Stewardship Council (FSC) certified materials for required products. This prestigious certification ensures that our paper products are sourced from responsibly managed forests, promoting biodiversity, and supporting local communities.

Adoption of Element Chlorine-Free (ECF) Bleaching Techniques

We employ Elemental Chlorine-Free (ECF) bleaching techniques in our paper production to avoid the use of harmful chlorine compounds. This method significantly reduces the potential for environmental pollution and supports our sustainability goals.

By advancing our manufacturing processes and embracing sustainable raw materials, we are not only adhering to global sustainability standards but also actively contributing to the preservation and enhancement of natural ecosystems. This strategic direction ensures our operations support both the environment and our communities, affirming our commitment to responsible industry leadership.

Certifications for our Excellence in Production

Certifications	
ISO 9001	Quality Management Systems (QMS)
ISO 14001	Environmental Management Systems (EMS)
ISO 45001	OH&S management system
FSC C104223	Forest Stewardship Council

These certifications highlight our commitment to maintain exacting standards in quality, environmental management, and sustainability across our operations.

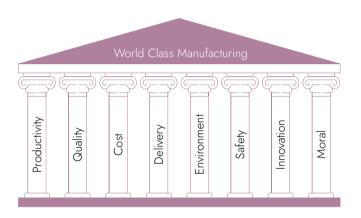


CENTURY TEXTILES AND INDUSTRIES LIMITED

World Class Manufacturing (WCM)

At CTIL's Pulp and Paper Segment, WCM is more than a methodology; it is the backbone of our drive towards operational excellence. It is anchored on an integrated management model that prioritises continuous improvement across all facets of our operations. This model ensures that we maintain competitiveness through rigorous focus on quality, delivery, and cost efficiency.

WCM Framework



Our WCM model is structured around eight interlinked pillars, encapsulated by the acronym PQCDESIM—Productivity, Quality, Cost, Delivery, Environment, Safety, Innovation, and Morale. Each of these pillars represents a core area of focus that collectively drives our quest for manufacturing excellence.



Kaizen: Catalyst for Lean Manufacturing

Kaizen is the cornerstone of our culture of continuous improvement. Initiated a year ago, our Kaizen programme was aimed at embedding lean manufacturing practices across the unit, enabling us to reduce costs and enhance operational efficiency. The initial target for the FY 2023-24 was set at 600-700 Kaizens, but the enthusiastic response from our teams led to a staggering achievement of more than 300% of the target.

It involves organising focused events that engage teams from various levels of our Company. These events are specifically designed for a problem-solving environment and where systematic approaches to challenges are the norm. The inclusivity of the programme ensures that suggestions and improvements are sourced from everyone across the hierarchy, from management to the shop floor workers.



Training and Empowerment through One-Point Lessons (OPLs)



Recognition and Incentivisation



Enhancing Tissue Production Efficiency: A Case Study in Operational Excellence

In line with our World Class Manufacturing (WCM) principles, particularly focusing on Productivity and Quality, a pivotal modification was undertaken in one of our key tissue production lines. This initiative, which began as a Kaizen project that later won the quarterly "Best Kaizen Award," aimed at optimising machine operations through advanced algorithm adjustments and comprehensive machine parameter analysis.

Operational Improvement: The modification involved a detailed re-evaluation and recalibration of the tissue machine's operational algorithm. This strategic adjustment allowed for a 20% increase in machine speed, enhancing throughput without compromising product quality. The process also included a rigorous examination of existing machine parameters and the implementation of real-time monitoring systems to ensure optimal performance continuously.

Impact on Production: These enhancements led to an increase in the annual tissue output by 1529.5 metric tons. Moreover, the operational efficiency gained through this initiative significantly reduced production costs. These savings are fundamental in reinforcing our competitive edge in the market, aligning with our overarching goals to control cost and maximise resource utilisation.

Team Engagement and Morale: A critical aspect of this project was its impact on team morale and competency. The successful modification of the production line not only demonstrated our capability to innovate and improve but also played a crucial role in skill development for our workforce. The project engaged multiple levels of our operational team, fostering a sense of accomplishment and enhanced ownership over the production processes.

This case study is a testament to our promise to enhance efficiency and productivity through innovative practices in the pulp and paper industry and effectively embrace benefits of lean methodology through Kaizen.

Streamlining Paper Production: Advanced Automation in Copier Conversion Lines

We identified the necessity for technological advancements in our paper conversion processes. Previously hindered by outdated automation and manual interventions, the conversion lines faced challenges in maintaining the pace and quality required to meet market demands effectively.

Technological Enhancement: To address these challenges, we implemented a dual approach, upgrading the existing cutter line and installing a new, state-of-the-art LineOmatic cutter. The upgrade of the existing line involved enhancements to machine automation that rectified issues related to size variation and increased operational speed by 150 meters per minute, significantly boosting throughput.

New Installation: The installation of the new LineOmatic cutter, with an annual capacity of 50,000 metric tons, was a strategic move to directly convert large paper reels into A4-sized copier reams. This not only streamlined the conversion process but also ensured higher consistency and quality in the final product.

Operational Benefits: The integration of advanced automation in the conversion lines has led to a notable reduction in workforce requirements and packaging costs. This optimisation has yielded in significant monthly savings, leading to operational excellence and fiscal prudence.

The successful implementation of these technologies sets a benchmark for future upgrades and reaffirms our dedication to continuous improvement across operations through continuous improvement.

Way Forward

 \bigcirc

As we reflect on our achievements and challenges, the journey ahead for our manufacturing operations is both ambitious and crucial. Embracing a future-oriented approach, we desire to enhance our manufacturing processes through sustainable practices, technological innovation, and efficient resource management. This strategic direction is designed not only to optimise our current operations but to also set a robust foundation for sustainable growth and value creation across manufactured capital. We aim to,

Enhance Sustainable Manufacturing Practices

Prioritise sustainable resource management and expand our social forestry initiatives to become wood positive, securing a sustainable supply of raw materials and contributing to carbon sequestration.

Adopt and Expand Use of Renewable Energy

Increase the deployment of renewable energy in our operations, particularly through the integration of solar energy, biogas, and installation of new recovery boilers.

Commit to Quality and Efficiency

Continue to uphold stringent quality checks through the production process and enhance operational efficiency through technological upgrades, ensuring that all manufacturing processes meet or exceed industry standards.

Advancing WCM

Looking ahead, we are committed to advancing our WCM practices by integrating more sophisticated technologies and methodologies that align with our sustainability goals and operational needs. We aim to not only maintain our leadership in manufacturing efficiency but also set new benchmarks for environmental protection and social responsibility within the industry.





Human Capital

At CTIL, we recognise that our success is driven by the dedication, expertise, and passion of our diverse workforce. In this section, we discuss our approach to human capital management, highlighting our vow to build a culture of inclusivity, innovation, and continuous learning. From attracting top talent to nurturing employee development and well-being, we prioritise, creating an environment where every individual can thrive and contribute to our collective success.

Nurturing Potential, Empowering Growth: Unleashing the Power of Our People

As integral stakeholders in our journey towards success, our employees hold a decisive role in shaping our trajectory. We are dedicated in adopting a professional environment characterised by collaboration, inclusivity, and a dedication to both individual and collective growth. As we stride forward into a phase of expansion, we remain resolute in our commitment to bolster diversity, equity, and inclusion across our workforce. We passionately believe that a workplace enriched with diverse perspectives and inclusive practices serves as a catalyst for innovation, creativity, and heightened productivity.

Central to our approach is the provision of continuous learning and development opportunities. We recognise the indispensable value of investing in our employees, their skills, and capabilities, empowering them to unleash their full potential and drive impactful contributions towards our shared objectives. Moreover, the well-being and safety of our workforce stands at the forefront of our priorities. Acknowledging the significance of a balanced work-life equilibrium, we implement comprehensive wellness programmes and robust health and safety measures, encouraging an environment favourable to both personal and professional growth.

In parallel with our focus on employee development and wellbeing, we want to align our HR systems and processes with the approved standards set forth by the ABG. Furthermore, we prioritise cross-departmental integration and the modernisation of our Company's structure, thereby ensuring operational efficiency and agility in achieving our strategic objectives. Through these concerted efforts, we remain dedicated to nurturing a workforce that thrives amidst dynamic challenges, driving us towards sustained growth and success.

Key Highlights

Total Workforce: 7,708

Total Female Workforce: 308

Board Diversity: 29% Female

Total recordable work-related injuries of employees: 45% YoY decrease

Total new employee hired: 229

Total permanent employee Training Hours: 42,158

Occupational Health and Safety Management System (45001:2018)

Employee Satisfaction Survey (VIBE): 97% participation rate **Diversity Ratio**: There has been a 19% increase in diversity ratio Y-O-Y.

SDG Linkages



Key Material Topics Under Human Capital:

Occupational Health and Safety

Linkages with NGRBC Principle:

Principle 3

Principle 5

Linkages with other Capitals:



Financial Capital: Investing in our workforce not only enhances their capabilities but also contributes to their overall well-being. By prioritising employee engagement, satisfaction, and mental health, we create a positive work environment that fosters increased productivity and financial stability.



Intellectual Capital: Our exceptional workforce serves as the creative engine propelling us towards the future. Their dedication to (R&D), innovative thinking, and forward-looking solutions has been instrumental in shaping our success.



Natural Capital: Our investment in educating employees about environmental awareness directly supports sustainability. Encouraging innovation among our workforce also drives the development of eco-friendly technologies, furthering environmental stewardship.



Social Capital: Our workforce strengthens relationships within communities through volunteering programmes and CSR activities, building trust and credibility with stakeholders and enhancing our social license to operate.

Workforce Composition and Workforce Diversity

At the core of our Company lies a dedicated workforce, which we recognise as our asset. We are cultivating an environment that prioritises collaboration, diversity, and integrity among our employees. The Human Resources team spearheads the development of comprehensive strategies and initiatives pertaining to recruitment, training, development, and employee retention. Central to our mission is the efficient and effective management of our workforce, with a keen emphasis on promoting an environment that supports mental health and overall employee satisfaction.

We firmly believe that unlocking the full potential of our employees is not just advantageous but imperative for our business success. This necessitates the creation of an empowering workplace environment that nurtures and empowers talent. Our workforce serves as the driving force behind our business endeavours, compelling us to continually innovate and evolve. Through our relentless pursuit of innovation, we aim to cultivate a stronger, more competitive, and performance-driven environment that caters to the holistic well-being and professional growth of our employees.

Workforce Breakdown:

Category	Males	Females
Permanent Employees	979	99
Contractual Employees	86	15
Permanent Workers	1,562	0
Contractual Workers	4,773	194
Total	7,400	308



Category (Employees)	Males	Females
Below 30 years of age	160	37
30-50 years of age	644	75
Above 50 years of age	261	2
Total	1,065	114

Category (Workers)	Males	Females
Below 30 years of age	1,417	84
30-50 years of age	3,677	110
Above 50 years of age	1,241	0
Total	6,335	194

Our policies are designed to foster a culture of inclusivity and diversity, while promoting a flexible work environment and resulting in a low employee turnover rate.

Emphasising diversity as a strategic priority, we have dedicated efforts towards enhancing gender representation by actively increasing women's recruitment and engagement. Furthermore, we place significant importance on educational and geographical diversity.

In terms of educational diversity, we aim to challenge traditional hiring practices that prioritise degrees and relevant educational backgrounds, instead we prioritise skill sets. Geographical diversity is also a key focus area, with us recognising the value of providing opportunities to individuals from regions with limited access to employment opportunities.

Statutory Reports

New Hires by Age

	Emp	loyees	Workers	
Age	Male	Female	Male	Female
Below 30 Years of Age	58	21	0	0
30-50 Years of Age	111	22	0	5
Above 50 Years of Age	16	1	3	0
Total	185	44	3	5

The turnover data is shown in the table provided below:

	Employees		Workers	
Category	Males	Females	Males	Females
Below 30 years of age	133	13	394	28
30-50 years of age	177	8	870	29
Above 50 years of age	42	2	145	0
Total	352	23	1,409	57

Turnover Rate

	Male	Female	Total
Permanent Employee	33%	26%	33%
Permanent Worker	63%	200%	65%

Hire Rate

	Male	Female	Total
Permanent Employee	17%	42%	19%
Permanent Worker	1%	0%	1%

Diversity, Equity, and Inclusion

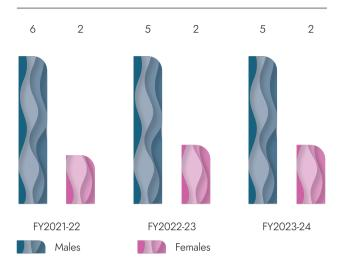
At CTIL, we are dedicated to creating a workplace where everyone feels valued and included irrespective of their background. We are creating a supportive environment where every employee can thrive. We provide thorough training to ensure that there is no discrimination based on factors like gender, race, religion, or disability. At our Company, we run manager sensitisation programmes to promote diversity awareness. Our behavioural sensitisation initiatives bring a sense of belonging among employees. We strictly prohibit discrimination based on race, colour, gender, sexual orientation, religion, age, disability, or any other protected status. We believe in fair treatment for all and make our hiring, promotion, and compensation decisions solely based on merit and qualifications.



No incidents of discriminations reported during FY 2023-24


We prioritise inclusivity by installing wheelchair ramps and accessible restrooms for convenience. Our ongoing programmes support women by celebrating their achievements and specifically address their unique challenges. We also conduct programmes to empower women, encouraging confidence and speaking-up against wrongdoings. We are proud to offer employment opportunities to local tribal women, promoting economic and social empowerment. Recognising the value of diversity, we endeavour to increase women's representation in our workforce. Additionally, we ensure fairness by maintaining wage equity across all levels of employment.

Board Diversity at CTIL



Employee Compensation (Ratio of Basic Salary and Remuneration)

Employee Category	Ratio of Female to Male
Senior Management	0.10
Middle Management	0.09
Other Employees	0.15



Statutory Reports

Financial Statements

Skill Development and Training

 \bigcirc

At the heart of our success lies talent development, a vital catalyst for both business growth and achieving talent objectives. We are dedicated to nurturing and advancing our workforce through a diverse range of E-learning programmes, ensuring sustained engagement and continuous development among our team members. Providing comprehensive training in both the pulp and paper and real estate industries is vital for enhancing employee competence, improving operational efficiency, ensuring compliance with industry regulations, and promoting health and safety standards. Training covers technical skills relevant to each sector and helps to develop well-rounded professionals capable of navigating diverse challenges in these dynamic industries. In the Real Estate segment, we prioritise continuous learning and development, facilitated by a dedicated Learning and Development (L&D) team. This fiscal year, we have focused on identifying training needs in collaboration with managers, ensuring relevance and effectiveness. With input from this process, we have created comprehensive training calendars and informative brochures to guide our efforts. Internally, we conduct specific training sessions tailored to our team's requirements, while also participating in group-level training initiatives. Notably, our participation in the Gyanodaya training programme at the ABG level underlines our loyalty to the cause of holistic employee development.

There are structured training courses aimed at equipping our workforce with the skills and knowledge needed to excel in their roles and contribute to our collective success. Such training consists of negotiation skills, leadership development, data analytics and training regarding design thinking and development. Along with these we provide Green Building Accredited professional training for selected employees. Our training is customised in a manner to bestow our employees with ESG awareness, stakeholder management, and build accountability. Apart from the dedicated courses there are few trainings which are conducted in line with a specific project.

Pictures of different training programmes at Real Estate:





CENTURY TEXTILES AND INDUSTRIES LIMITED

In our Pulp and Paper segment, our commitment lies in the diligent completion of our training programmes as outlined and achieving our man-day objectives as scheduled. Our training covers critical areas for our industry and teaches skills through hands-on experience, which we believe is crucial. We offer our workers and employees with skill-based and on-the-job training options which include a wide range of subjects like, Energy/Perform, Achieve, and Trade (PAT) benchmarking, environmental policy and its impact, generative AI, proper handling of hazardous chemicals, and quality management systems (QMS), etc. We prioritise continuous upskilling of our workforce across various industrial domains. These training courses aim to empower our workforce with the necessary knowledge and skills to excel in their roles while promoting a culture of excellence and safety across our operations.

Pictures of different training programmes at Pulp and Paper:



	Average Hours of Training FY 2023-24		of Tra	e Hours ining FY 2022-23
Metric	Males	Females	Males	Females
Real Estate	6.86	5.37	142.3	73.3
Pulp and Paper	59.07	1.85	14.4	14.4

Ensuring the integrity and professionalism of our security operations is paramount to our Company's commitment to ethical conduct and human rights. Out of the total 194 security personnel employed within our Company, 160 have undergone formal training regarding the Company's human rights policies and their application to security procedures. This represents an impressive 82% of the security workforce. Furthermore, the training requirements extend to third-party organisations that provide security personnel, ensuring alignment with our standards and values.



Statutory Reports

Employee Satisfaction at CTIL

 \bigcirc

We have recently introduced 'VIBES', an innovative employee satisfaction survey, designed to gauge various facets of our Company's dynamics. This survey is structured around three overarching themes: engagement, business, and workplace. Each theme is carefully tailored to align with our core operations, aiming to delve deeper into the specific aspects that shape our workplace environment.

Under the theme of engagement, Vibes delves into factors that contribute to employee motivation, job satisfaction, and overall commitment. This includes aspects such as opportunities for career growth, recognition and rewards, and alignment with our goals and objectives, enhancing a sense of purpose and fulfilment among employees. The business theme of Vibes focuses on aspects related to the broader business strategy and operations. This may include questions about our communication, clarity of goals and objectives, and perceptions of leadership effectiveness. Thereafter, the workplace theme of Vibes examines the physical and cultural aspects of our work environment. This encompasses factors such as workplace safety, inclusivity and diversity, and the availability of resources and support for employees to perform their roles effectively.

By breaking down each theme into specific categories with targeted questions, Vibes provides valuable insights into the areas where we excel and where improvements might be needed. This comprehensive approach allows us to better understand the needs and perspectives of our employees, ultimately enabling us to create a more engaging, productive, and supportive work environment.

We acknowledge our workforce has the right to form and join a union and to engage in pay negotiations on a collective basis. Employee representatives are assured of no discrimination and are provided with access to all places of work to perform their duties as employee representatives. At Pulp and Paper, all workers are covered by unions to facilitate collective bargaining agreements. This ensures that workers can negotiate and establish fair wages that go beyond the minimum standard. A minimum notice period of 30 days is provided usually prior to the implementation of significant operational changes that might have significant impact on employees and their representatives.

Employee Health, Wellness, and Safety

Our dedication to prioritising the health and safety of individuals is ingrained in our core values. We uphold this promise by ensuring full compliance with all health and safety laws and regulations. Maintaining a secure and conducive working environment for our employees is vital, and we implement appropriate safety measures to achieve this goal. This dedication points out our business ethos and principles, reflecting our steady efforts to build on well-being of our workforce.





Cultivating Mental Wellness: Our Collaboration with MPower

At our Company, prioritising the mental well-being of our team members is a top priority. That is why we have partnered with MPower, an esteemed organisation dedicated to mental health awareness. Together, we have launched a wellness certification programme held on Thursdays and Fridays. Around 25 individuals from our team have been selected to undergo this training and become certified wellness ambassadors. Their role is crucial; they will provide support to any colleague facing mental health challenges. Additionally, we offer confidential counselling services through both MPower and Santulan, ensuring that our employees have access to the help they need in a safe and private environment. Through this collaboration, we are dedicated to breaking the stigma surrounding mental health and developing a workplace culture that selects well-being, in every way.

Our partnership with MPower is a testament to our commitment to addressing mental health concerns both within and outside the workplace. Through online sessions and resources, we aim to provide our employees and the society with the tools and support they need to prioritise their mental well-being.

88

At CTIL, we prioritise the health and safety of all individuals associated with our operations, including employees, workers, visitors, and stakeholders. To ensure everyone's well-being, we have taken extensive measures like providing health and safety related training to our permanent employees and workers. During the reporting period, 74% of all permanent employees and 81% of permanent workers received training in health and safety. An occupational health centre, overseen by a full-time doctor, tends to both on-site injuries and community health needs, supported by two ambulances for swift response. In collaboration with reputable hospitals in Rudrapur and Haldwani, patients receive appropriate care, putting emphasis on employee well-being.

Building upon our commitment to health and safety, we also prioritise the well-being of our employees during significant life events. In Birla Estates apart from maternity and paternity leave policies, we provide extra support to new mothers through our "Mother Care" voucher programme. New mothers receive an additional 5 days of leave for the next two consecutive years beyond their maternity leave, known as child-care leave. Furthermore, when site visits occur, our Company covers the costs for the mother, the child, and an additional caretaker, ensuring their well-being during these visits.

We prioritise the health and safety of our employees and workers by maintaining a safe work environment. To achieve this, we have established an Occupational Health and Safety Management System (OHSMS) in our Pulp and Paper segment. While, for the Real Estate segment our commercial building Birla Aurora is OHSMS certified. These sites are certified for ISO 45001:2018. Additionally, we internally evaluate compliance with ISO 45001:2008 within the certified premises. Our certified sites accommodate 7,281 employees, representing approximately 94% of our workforce. Additionally, at our segments we conduct practical demonstrations and training sessions on firefighting for our workers. These sessions cover various aspects such as different types of fires, firefighting techniques, and essential 'Do's and Don'ts' when dealing with fires. We conduct regular training for firefighters and offer various safety training programmes to further enhance our safety measures.

Non-occupational health and safety benefits such as health insurance and accident insurance are also provided to our employees and workers. There are three kinds of Insurance coverages: Mediclaim (covering immediate family), Nischint Policy – Life insurance policy, and the Personal Accident Policy.

All our business segments have several measures to maintain a safe and secure workplace. The Real Estate sector has established a comprehensive operational health and safety plan, supported by a robust management system that includes detailed work instructions and SOPs. To maintain strict adherence to health and safety protocols, all activities are routed through a permit-to-work system, ensuring comprehensive compliance with established practices. The Pulp and Paper segment diligently upholds safety standards through regular safety meetings, internal and external safety system audits, and the implementation of 'Zero Harm' life-saving rules. We have a dedicated medical staff and facility to address any unforeseen activity that might have occurred at the plant. To fasten up the process, we have installed software called PEHEL for data tracking regarding medical activities. We even conduct periodic health checkups for all our employees.

To embed the importance of safety amongst all our employees and workers, we at CTIL conduct different events and activities. We conduct National Safety Week, where we acknowledge achievements, initiatives, and contributions towards creating a safer work environment through certificates, awards, incentives, or public recognition ceremonies. This has helped us in motivating our employees and workers to take proactive steps regarding safety.



89



Identifying Risks and Hazards

With safety being essential at CTIL, we have established robust procedures to ensure the identification, assessment, and mitigation of workplace hazards. SOPs are in place for handling work-related hazard incidents. Any risks identified are immediately addressed, and improvements are made based on in-depth assessments. In emergencies, occupational health services are offered to employees and workers. To ensure diligent identification of workplace hazards and ongoing risk assessment, we maintain uniform practices across our business segments.

HIRA

Utilise Hazard Identification and Risk Assessment (HIRA) as a method to assess the working environment, engage with staff members, and pinpoint potential risks.

JSA

Conduct Job Safety Analysis (JSA) to identify potential risks at each stage and determine suitable counter- measures.

BBSO

Implemented a Behaviour-Based Safety Observation (BBSO) system to identify risks associated with behaviour. Implemented a Behaviour-Based Safety Observation (BBSO) system to identify risks associated with behaviour.

▶ Regular Safety Audits

It is conducted by both internal and external entities to ensure strict adherence to safety standards and uncover any potential hazards.

Investigations

Mechanism is in place at for incident investigations to thoroughly examine incidents and identify associated risks and hazards.

We focus on mitigating major hazards such as falls from height and electrical risks. We have taken a proactive approach to electrical safety by implementing Electrical Lockout Tagout (LOTO) procedures at the batching front level. This, coupled with the use of equipment meeting IP65 rated standards, highlights our diligence to robust electrical safety practices across our business operations. We have even installed bands and safety-zips for our workers who work at heights, thus ensuring proper measures to prevent any hazard related to working at heights.

Promoting safety regulation awareness remains a primary focus with regular half-yearly workshops organised to deliver vital briefings to employees, contractors, and team members. Additionally, thorough communication of necessary rules and regulations occurs during the recruitment process to ensure employee's understanding and adherence.

Corporate Overview

Statutory Reports

Financial Statements

Safety Incident/Number	Category	FY 2023-24	FY 2022-23
Recordable work related injury Rate (per one million-	Employees	1.28	1.06
person hours worked)	Workers	0.48	0.37
* . 1 1 1 1 1 . 1	Employees	6	11
Total recordable work-related injuries	Workers	12	7
	Employees	0	0
No. of fatalities	Workers	0	2
	Employees -Rate	0	0
Fatality Rate	Workers - Rate	0	0.1
High consequence work-related injury or ill-health	Employees	0	0
(excluding fatalities)	Workers	0	0
	Employees	46,78,479.8	0 05 50 750 10
Number of hours worked	Workers	2,56,30,753.3	2,95,50,758.12

Worker Participation and Consultation for **Occupational Health and Safety**

ß

In our business segments, we prioritise worker involvement in occupational health and safety (OHS) initiatives. We actively solicit worker insights through feedback systems, nurturing a culture of collaboration. Some of the initiatives taken up by Pulp and Paper segment are Apex Electrical-High Risk Focus Team, Behaviour-based Safety Observation, Daily Safety Induction etc. Some of the safety engagements conducted by Real Estate are external trainings from experts on HIRA and Behaviour-based safety, Incident Investigation for Contractor, and Contractor Staff.



Integrated Annual Report 2023-24



Major Health and Safety Related Initiatives and System Implementation:

Real Estate:

Safety Initiatives at Real Estate:

In Real Estate, safety is not just a priority during construction; it is ingrained in every aspect of our design and operations. From balcony walls to electrical connections, we meticulously ensure the safety of our inhabitants, especially catering to senior citizens and those with special needs.

Our commitment to safety extends to our construction sites, where we have achieved an exemplary record—no fatalities in six years. We provide all workers with Suraksha 24x7 pocket diaries, containing comprehensive safety guidelines and essential do's and don'ts for working on-site, ensuring their well-being and adherence to safety protocols. We take worker's safety seriously, conducting arbitrary interviews with the British and Indian safety councils to assess training adequacy. Moreover, we implement a stringent three-tier supervision system, pre-qualifying contractors based on safety policies, legal compliance, and tool availability. Non-compliance is not tolerated—we enforce penalty clauses to underscore our unwavering commitment to a safe working environment.

Our wellness calendar emphasises holistic well-being, encompassing physical health, community wellness, financial well-being, and emotional well-being. As part of our commitment, we host a bi-monthly Happy Hour initiative featuring karaoke, dance, employee Olympics, and a tombola party, encouraging fellowship and promoting overall wellness among our team.

Considering the safety policies, legal compliance, and tool availability; non-compliance is not tolerated—we enforce penalty clauses to underscore our unwavering commitment to a safe working environment.

Safety Initiatives at Pulp and Paper:

For safety, at Pulp and Paper, every week, from Tuesday to Friday, we conduct comprehensive safety programmes intended to build a positive safety culture and achieving our goal of 'Zero Harm'. These programmes serve to not only promote safety consciousness among our team but also to train them on vital safety aspects such as the Safety Work Permit System, Lock Out Tag Out procedures, and the proper use of Personal Protective Equipment.

Apart from this, we ensure regular safety patrolling across all our plants to maintain vigilance and address any potential hazards promptly. Our Suraksha application empowers every staff member to report unsafe behaviour and conditions, facilitating immediate action and compliance. Furthermore, we conduct bi-annual mock drills focusing on emergencies like gas leaks, fire incidents, and explosions to ensure preparedness and swift response. To further reinforce our safety culture, we organise various safety promotional activities, including safety poster contests, safety slogans, and safety essays. We also recognise and reward contractors based on their safety performance, on National Safety Day. Additionally, our Sumadhur Programme, led by external trainers, focuses on mental well-being, offering comprehensive training over three days with the option for spouses to join on the final day for family well-being sessions.

The major health initiatives undertaken include organising two mass medical camps, benefiting 280 individuals. These camps were conducted by a team of seven members from the Sparsha Foundation, providing essential healthcare services on-site. Additionally, to enhance emergency response capabilities, an Automated External Defibrillator (AED) has been made accessible at the site, ensuring prompt medical assistance in case of cardiac emergencies. Furthermore, in observance of the 53rd National Safety Week in March 2024, various awareness and training programmes were conducted. Moreover, external training sessions were organised by experts on Behaviour-based Safety (BBS), Hazard Identification and Risk Assessment (HIRA), and Incident Investigation for Contractor, Project Management Consultant (PMC), and contractor staff, equipping them with the necessary knowledge and skills to mitigate workplace risks effectively.

Safety Accolades Real Estate:

ß

Safety Shield and Five Golden Start Safety Award -2024 by National Safety Council.



BSC- International Safety Award -2023 (Merit Category) By British Safety Council

Pulp and Paper:

Promoting a Safe and Healthy Workplace

To establish a safe workplace, we have implemented several measures across our business segments:

Regular Safety Awareness and Trainings

We prioritise safety through comprehensive training sessions for employees, labourers, and visitors, covering hazard identification, emergency response, PPE usage, and safe work practices. Our safety awareness program further cultivates a robust safety culture by ensuring consistent communication on policies, procedures, and health guidelines, including hygiene practices and preventive measures for overall well-being.

Mental Health Initiatives

We prioritise our employees' well-being by providing confidential counseling services through MPower and Santulan. Apart from this, we also are working towards implementing provisions for linking mental well-being to productivity improvements in the workplace. The first pilot for the same has already been deployed at the marketing division of Pulp and Paper segment, which has yielded significant positive results.

"Do's and Don'ts" Guidelines

Clear and concise instructions on safe practices and behaviours are communicated through 'Do's and Don'ts' guidelines. These guidelines serve to prevent accidents and minimise risks by outlining the appropriate actions to take in specific situations.



Integrated Annual Report 2023-24

Employee Retention Strategies

We believe that attracting and retaining the best talent is crucial for our continued success and growth. We prioritise our employees' well-being by offering comprehensive benefits packages. Additionally, we prioritise employees and their family's health by offering various healthcare benefits, such as a Mediclaim coverage, to safeguard their physical and mental well-being. We also provide essential support to female employees through maternity and parental leave provisions, ensuring they have the necessary assistance during important life events. In FY 2023-24, we proudly achieved a 67% return-to-work rate and sustained employment for female employees who took maternity leave.

Every Republic Day, we recognise employees with the Best Attendance Award. Also, if any employee becomes disabled due to a workrelated injury, we find them a suitable role in another department and ensure they continue to receive all benefits and compensation. We are committed to taking care of our employees at every step of their journey.

In the Real Estate segment, we implement employee retention activities by conducting potential assessments to identify employees' strengths. Employees identified as part of the talent pool will then participate in the Development Assistance Centre (DAC), where their future roles and career paths are discussed. In the current fiscal year, significant employees have undergone this assessment, paving the way for talent counselling sessions; internal talent is prioritised over external hiring whenever possible for key roles.

Additionally, our Talent Grant policy, operating at the ABG level, rewards employees with Company stocks based on a predetermined calculation. This policy ensures that employees are recognised and incentivised for their contributions.

We might not have a formal programme in place, but we extend support to mid to senior-level employees and executives' postretirement. Aligned with the ABG policies, we offer a weeklong training programme covering areas such as savings, spirituality, socialisation, health, and exercise for retired professionals and their spouses.

Although we have never experienced forced retirements or layoffs, in the event of forced retirement or layoffs, they will adhere to ABG policies, facilitating transitions to other segments within the group and establishing counselling centres to support affected individuals. Additionally, employees identified as part of the talent pool undergo Development Assistance Centre (DAC) programmes, focusing on skill development, confidence building, and adapting to new challenges in the workplace. The Human Resources team assesses individual needs, provides guidance, and offers support throughout the transition process, signifying our promise to the long-term success and employability of its personnel.



Testimony for Long term Service



From novice to navigator: 36 years of learning and leading. <u>Alok Kumar</u>,

Sr. Manager



I have a total of 36 years of experience with Century Pulp and Paper. I am grateful for the journey I have had with Pulp and Paper segment of CTIL. Here, empowerment, skill development, and career growth are not just ideals; they are lived realities. When I first joined, I started my career as trainee in 1988, but with the Company's immense support and skill development programmes, I have progressed to a senior manager.

Throughout my tenure here, I have witnessed first-hand the Company's dedication in enhancing a culture of inclusivity, innovation, and excellence. The emphasis placed on continuous learning and development initiatives has allowed me to refine my skills, explore new opportunities, and grow both personally and professionally. I got numerous opportunities to accept new challenges, lead initiatives, and contribute meaningfully to the Company's overarching goals. Each project I have undertaken has not only displayed my capabilities but also highlighted the trust and confidence the Company has in me.

Reflecting on my journey, I am filled with immense pride and gratitude for the role CTIL has played in shaping my career trajectory. The consistent support, encouragement, and recognition I received have not only validated my contributions but have also instilled within me a deep sense of pride and belonging.

Performance Evaluation at CTIL

 \bigcirc

Performance evaluation is fundamental for employees as it offers a structured and impartial appraisal of their job performance. It serves as a platform for employees to gain valuable insights into their strengths and areas for enhancement, facilitating their professional growth. Performance evaluations play a pivotal role in ensuring employees remain accountable for their tasks while aligning their objectives with our goals. Evaluations not only acknowledge and reward employees' accomplishments but also fuel motivation and job satisfaction. In addition, they serve as a channel for open communication between employees and managers, encouraging a culture of collaboration, exchange, and ongoing improvement. All employees and workers are covered under the performance evaluation and career development schemes. Throughout the year, we assess their achievements against predefined goals, offering regular feedback to ensure optimal performance. Our employees and workers participate in a comprehensive performance evaluation and career development scheme. In FY 2023-24, 96% of employees and 87% of workers actively engaged in this programme, fortifying our resolve to foster growth and leadership. We ensure to provide performance review to all the employees who have joined the Company three months prior to the appraisal year's end. As a result, according to our policy the employees/ workers who have joined within those three months are not entitled to performance review. Thus, this financial year we could not provide performance evaluation to all our employees and workers.

Performance evaluations contribute significantly to the success of both individuals and the Company, by promoting personal development and enhancing overall performance. We value employee feedback on various aspects such as work-life balance, job satisfaction, and growth opportunities to cultivate a positive work environment through effective two-way communication. Regarding transition assistance, while there may not be a formal policy in place, we offer various supportive measures such as service extensions, training initiatives, and counselling sessions to aid employees in transitioning smoothly into new roles. The HR department is fully committed to providing comprehensive support for career development, ensuring employees are equipped with the necessary resources for their professional journey and a brighter future ahead.

Way Forward

Moving forward, CTIL is dedicated to cultivating an inclusive and diverse workplace where fairness is paramount. We are committed to empowering our workforce through continuous learning and development initiatives, driving sustainable growth. Leveraging insights from 'VIBES', we aim to refine our workplace dynamics, and promote greater engagement and fulfilment among employees. Our focus extends to ensuring that employee well-being initiatives benefit all, prioritising retention and fostering a safe and healthy workplace. Through a holistic approach to employee health, wellness, and safety, we are poised to elevate our human capital and propel our Company forward with kindness and strength.

95



Natural Capital

We strongly adhere to the principle that, 'what benefits the society ultimately benefits our business.' Guided by this ethos, we persist in investing in initiatives that support a culture of responsibility and accountability towards the environment. Our initiatives elucidate our approach to managing and leveraging natural capital, showcasing our dedication to sustainable business practices and environmental stewardship.

Preserving Our Natural Capital: A Commitment to Sustainability at CTIL

As a Company deeply reliant on natural resources for raw materials, we recognise the critical role environmental stewardship plays in ensuring the longevity of our operations and the well-being of our planet. In response to the pressing challenges of climate change and environmental degradation, we have implemented a comprehensive array of initiatives aimed at conserving and enhancing our natural capital. By adopting responsible sourcing practices, reducing emissions, and developing innovative waste management solutions, we strive to preserve the integrity of our natural ecosystems while driving our business objectives.

Key Highlights

Water Withdrawal: 9% year-on-year reduction
Water Conservation: 49 water conservation initiatives in Pulp and Paper Segment
Energy Intensity: 12% year-on-year reduction
Renewable Electricity: 12% year-on-year increase
Water Discharge: 5% year-on-year reduction in Real Estate segment
Waste Management: 99% of waste diverted from disposal
ISO Certifications: ISO 14001:2015- Environmental Management System in Pulp and Paper Segment

Installed green power in Birla Aurora and Birla Centurion

SDG Linkages

6 CLEAN WATER	7 AFFORDABLE AND	8 DECENT WORK AND	9 MOUSTRY, INNOVATION	11 SUSTAINABLE CITIES
AND SAMITATION	CLEAN ENERGY	ECONOMIC GROWTH	AND INFRASTRUCTURE	
12 RESPONSIBLE CONSUMPTION AND PRODUCTION	13 CLIMATE	14 Ufe Below WATER	15 INFE IN LAND	17 PARTNERSHIPS FOR THE GOALS

Key Material Topics Under Natural Capital:

- ESG Incident and Risk Management
- Energy and Emissions Management
- Water and Wastewater Management
- Waste Management

Linkages with NGRBC Principle:

Principle 2 Principle 6

Linkage with other capitals:



Financial Capital: The financial performance is intricately linked to natural capital, encompassing vital resources like land, forests, and minerals. These resources directly influence our Company's economic outcomes.



Intellectual Capital: The wealth of knowledge concerning ecosystems, biodiversity, and natural processes forms the cornerstone of intellectual capital. This knowledge cultivates innovation, drives the development of new technologies, and inspires the adoption of sustainable practices.



Social and Relationship Capital: The preservation and access to natural resources play a pivotal role in fostering social cohesion, defending cultural values, and enhancing the overall quality of life within communities.



Manufacturing Capital: Natural capital functions as a primary source of raw materials for manufacturing processes. The sustained availability and responsible extraction of natural resources profoundly impacts manufacturing operations, supply chains, and the overall efficiency and sustainability of production systems.



Human Capital: Essential ecosystem services provided by natural capital, such as clean air, water, and food, are fundamental for human health and productivity, underlining the critical importance of maintaining these resources for the well-being of individuals and communities alike.

Preserving Nature, Powering Progress: Our Sustainable Journey Begins Here

At CTIL, we are devoted to combat climate change and deliver value to our stakeholders. By focusing on clean energy consumption, we remain faithful in our efforts to reduce greenhouse gas emissions. Additionally, we prioritise biodiversity conservation, recognising its critical role in maintaining ecological balance and resilience.

At present, 32% of our total energy consumption is sourced from renewable sources, emblematic of our resolute shift towards cleaner and more sustainable energy alternatives. Notable progress has been made in our sustainability endeavours, exemplified by a commendable 63% year-on-year reduction in Scope 2 emissions. With respect to waste management, our effective waste reduction and recycling initiatives have led to a remarkable diversion of 99% of waste from disposal. Conservation of water is equally vital to us. We have achieved a 9% year-on-year reduction in water withdrawal. Through the optimisation and exploration of innovative technologies, we aim to further diminish our water footprint. At our Real Estate segment, we have a robust biodiversity policy that guides our initiatives towards biodiversity conservation. In the Pulp and Paper segment, we are taking substantial steps towards tree plantation. In this financial year, we have planted 52.97 lakhs saplings across 2,414.3 hectares.

To ensure the efficacy of our climate change initiatives, we have established a specialised task force on energy, waste, and water. These task forces collaborate seamlessly across departments to devise and implement strategic measures in alignment with our sustainability objectives. With the help of our dedicated team, we are in a continuous quest to identify new avenues for improvement.

Furthermore, we uphold a robust governance framework to meticulously monitor and evaluate the progress of our environmental endeavours, ensuring a trajectory of continuous improvement.

Financial Statements

Green Focus: Building on Four Key Pillars

Aligned with our sustainable practices, we have prioritised four key pillars - namely, energy efficiency, emission reduction, water stewardship, and waste management. With our untiring green focus, we aim to contribute to a more sustainable future while positively impacting the environment and the communities we serve.



Energy efficiency:

 \bigcirc

We are dedicated to implementing mechanisms for energysaving and reduction in energy consumption, bolstering our efforts towards radical and adaptive actions aimed at enhancing energy efficiency across operations.

Goal:

To improve energy efficiency in operations across all business segments.



Emission reduction

We are continuously working towards clean energy usage in our operations and emission reduction measures across the value chain remains a top priority, as we diligently work towards the decarbonisation of our business operations.

Goal:

To reduce greenhouse gas emissions across all business segments.



Efficient waste management

Embracing the principles of the 3Rs—Reduce, Reuse, Recycle; we are committed to effective waste management practices. By integrating these principles into our operations, we aim to create a greener and more sustainable future while minimising waste generation and promoting resource efficiency.

Goal:

To achieve zero waste to landfill and implement measures for reusing waste across all segments over time.



Effective water stewardship

Recognising water as precious natural capital, we place great importance on conserving and reusing water across our on-site operations and the surrounding areas. Our ongoing efforts focus on not only reducing our water consumption, but also reduction in wastewater and its treatment before release to minimise our environmental footprint.

Goal:

To make water stewardship a core value in all segments, enhancing water efficiency across operations.

99

Century Textiles and Industries Limited Integrated Annual Report 2023-24

Key Pillars




ENERGY EFFICIENCY

With a significant dependency of the world economy on fossil fuels, ensuring a consistent and clean energy supply is imperative for all enterprises. Across our diverse business segments, we employ the most energy-efficient production practices, thereby contributing to energy conservation efforts.

To uphold transparency and accountability, we are continuously and rigorously monitoring and reporting systems and processes across all business segments. These systems enable precise tracking and analysis of our energy consumption patterns, facilitating the identification of areas with heightened energy usage. Armed with this comprehensive data, we are further improving our existing strategies and initiatives aimed at driving reductions in energy consumption.

Moreover, we recognise the importance of engaging our employees and stakeholders in energy conservation endeavours. Through targeted programmes and initiatives, we promote awareness and cultivate a culture of sustainability within our Company, ensuring that every individual contributes to our collective goal of a greener future.

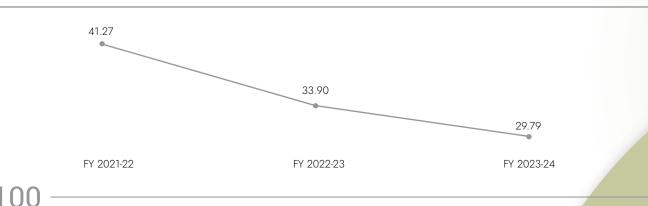
Each of our business segments employs unique approaches to fulfil their energy needs and implements strategies for energy conservation. The below trends show how our efforts have helped in reducing our energy consumption and energy intensity.



CTIL Energy Consumption Trends

Year	Non-Renewable (TJ)	Percentage (%)	Renewable (TJ)	Percentage (%)	Total Energy Consumption (TJ)
FY 2023-24	10,775.08	68	5,075.50	32	15,850.58
FY 2022-23	9,542.1	60	6,458.27	40	16,000.37
FY 2021-22	9,906.41	59	6,884.12	41	16,790.53

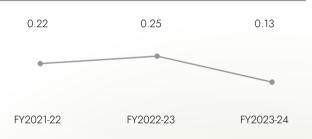
CTIL Energy Intensity



Real Estate:

Energy is a vital component to our Real Estate business, playing a critical role in construction and leasing activities. Energy is needed to power large devices, instruments, and tools used during construction and in the management of leased facilities. The Real Estate segment has implemented many energy saving and energy efficiency programmes across its operations. All our commercial buildings are entirely powered by renewable energy. This initiative has significantly reduced carbon emissions across our operations.

Energy Intensity Real Estate (GJ/Sq. Mt.)





Initiatives for Green Energy

We have adopted multiple green energy measures at our residential and commercial buildings.

Pioneering Green Solutions

This year our major focus was on green energy. We have taken major efforts across our buildings which includes the installation of photovoltaic cells.

Here are the key initiatives implemented at selected buildings:

- Birla Aurora has achieved a remarkable 100% transition to green energy, while Birla Centurion has made significant progress with a 38% shift. Together, these efforts have reduced CO₂ emissions in our commercial properties by 43%. In addition to this, both the properties have installed EV charging infrastructure to support sustainable transportation.
- At Birla Tisya, we have been generating renewable energy, averaging 900kWh per month.

We have also installed Photo Voltic Cells to power the path lights at the Birla Vanya.

Pulp and Paper:


Our Pulp and Paper segment embraces a diverse energy strategy, encompassing various sources such as High-Speed Diesel (HSD), coal, Liquefied Petroleum Gas (LPG), and renewables like solar power and some of the notable steps towards using biomass such as, Compressed methane gas (CMG), wood bark, pith, black liquor, perul etc. Our energy-saving initiatives encompass the implementation of various measures, such as integrating a new evaporator, installing a new head box, and employing air agitators throughout different processes. We have also worked towards installing energy-efficient technologies and enhancing operational processes through improvements in traps, valve passing, and insulation.

Pulp and Paper Energy Intensity (GJ/MT)



Our energy management system is structured around the Perform, Achieve, and Trade (PAT), enabling us to monitor, evaluate, and improve our energy performance compared to baseline levels. We meticulously track various energy parameters which helps us in identifying areas for improvement and implementing targeted measures to optimise energy usage. Moreover, 34% of our energy needs are produced internally from renewable fuels including biomass and solar electricity.





E

 \bigcirc

Case Study

CMG - Energy Efficient Solution

In our pursuit of sustainable energy solutions, we have innovatively utilised Compressed Methane Gas (CMG), generated from the waste produced from our operations. This initiative significantly reduces Liquefied Petroleum Gas (LPG) consumption. By using CMG for air drying, we are moving towards minimising our environmental footprint and boosting our operational efficiencies.

Impact of Evaporator System Upgrade

To boost energy efficiency and meet future production needs, we have installed an advanced evaporator system to enhance our evaporation capacity. This upgrade has resulted in a notable increase in our Steam Economy and has concurrently amplified steam generation at the boiler, facilitated by higher black liquor solid content.





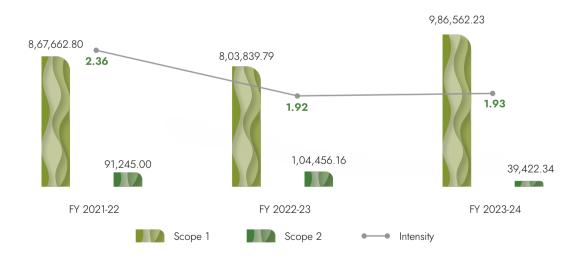
Emission Reduction

We diligently monitor Scope 1 and Scope 2 emissions across project sites, manufacturing plants, and office buildings. The primary contributors to Scope 1 emissions across the business segments are the different fuels utilised for energy, including coal, gasoline, HSD, natural gas and LPG.

We utilise the GHG protocol for accounting our carbon footprint. In calculating these emissions, we have used the emission factors provided by both the Intergovernmental Panel on Climate Change (IPCC) and the Central Electricity Authority (CEA) for Scope 1 and Scope 2 emissions, respectively.



(tCo2e/ lakhs ₹)



CTIL Emission Profile


Note: There is a marginal increase in emission intensity compared to FY 2022-23 due to increase in the share of conventional energy in the Pulp and Paper segment.

Moreover, during the reporting period, we have emitted 8.10 kg of CFC-11 equivalent ozone-depleting substances (ODS). This includes 6.27 kg of CFC-11 equivalent from the use of R-22 and 1.83 kg of CFC-11 equivalent from R-123. These emissions were calculated based on the quantities of ODS used and their respective Ozone Depletion Potentials (ODP), referred from the Handbook on Data Reporting under Montreal Protocol by United Nations Environment Program (UNEP) Division of Technology. We are committed to reducing our ODS emissions and are exploring alternatives to these substances to minimise our environmental impact by replacing R-22 and R-123 with zero ODS refrigerants.

Real Estate:

Amidst growing concerns about climate change and environmental sustainability, our commitment to reducing GHG emissions remains persistent. As part of our ongoing efforts, we have quantified our GHG Emissions for our Real Estate business segment.

Emission Intensity Real Estate (tCO,e/Sq. Mt.)




Highlighted Story: co2 **Reducing Embedded Carbon Emissions**

Fortifying Structures, Reducing **Emissions with GGBS**

In FY 2023-24, Birla Estates prioritised sustainability by integrating 2,440 MT of Ground Granulated Blast Furnace Slag (GGBS) into construction projects, leading to a significant reduction in CO₂ emissions. This conscious decision not only enhanced the strength and durability of the concrete but also minimised thermal cracking, ensuring the long-term integrity of our structures.

Pulp and Paper:

Emission Intensity Pulp and Paper (tCO₂e/MT)



In line with our commitment to environmental sustainability in the Pulp and Paper segment, we have undertaken significant measures to lower our GHG emissions.

The utilisation of clean fuel like CMG which is generated from our Bio-Methanation plant has contributed to our overall emissions reduction goals. These efforts have effectively reduced our thermal energy consumption.

Despite our efforts there has been an increase in emission intensity that can mainly be attributed to a decrease in renewable fuel consumption. This decline in renewable fuel usage correlates with heightened imports of pulp, consequently reducing black liquor production.

Emissions other than GHG Emission

All our business segments strictly adhere to the air emissions guidelines set by regional and central regulatory bodies. Robust monitoring systems have been implemented across all our operations to accurately track key pollutants such as oxides of nitrogen and sulfur (NOx, SOx), and particulate matter. To ensure compliance with legal criteria regarding air quality, all boiler stacks and kilns are equipped with state-ofthe-art Electrostatic Precipitators (ESP) technology.

Parameter	Unit	FY 2023- 24	FY 2022- 23	FY 2021- 22
Oxides of Nitrogen (NOx)	MT	581.42	866.16	744.45
Oxides of Sulphur (SOx)	MT	234.79	365.85	271.99
Particulate Matter (PM)	MT	740.77	730.30	469.97



Century Textiles and Industries Limited 05

Integrated Annual Report 2023-24



EFFICIENT WASTE MANAGEMENT

Waste management emerges as a fundamental aspect of our environmental commitment. At CTIL, we are committed to minimising waste generation and maximising resource efficiency as part of our broader integration of circular economy principles. Through innovative strategies and proactive initiatives, we are reshaping our approach to waste, with a focus on reducing, reusing, and recycling resources wherever possible.





3R Excellence: Shaping Sustainable Waste Solutions

Waste Reduction:

Throughout our business segments, we have deployed diverse strategies to pinpoint avenues for waste reduction. Within the Real Estate segment, the adoption of sustainable construction methods and waste management systems aims to diminish both construction and operational waste, while the Pulp and Paper segment prioritises refining production processes with technological advancements to curtail overall waste production.

Resource Reuse:

Throughout our operations, we actively encourage the reuse of materials and resources. In the Pulp and Paper segment, sawdust, bark, and used oil are reused as fuel for the lime kiln and boiler. In Real Estate, Construction and Demolition (C&D) wastes are being reused in road construction and refilling.

Recycling:

Our commitment to waste reduction is demonstrated through various recycling initiatives. In the Pulp and Paper segment, the ETP sludge is used for board manufacturing and the fly ash from it is sent to cement industry. At our residential and commercial sites, we have installed organic waste converters to manage organic waste and convert it into manure used for plantation purposes.

Our efforts are guided towards building a sustainable future, preserving resources, and reducing our ecological impact which we are achieving by conforming to the reduce, reuse, and recycle (3R) waste management principles.

Waste Generation by CTIL Total waste generated:

Year	Type of Waste	Total Waste Generated (MT)	Total waste Diverted from Disposal (MT)	Total Waste Directed to Disposal (MT)
FY	Non- Hazardous	3,47,868.03		5,331.53
2023-24	Hazardous	45,664.28	3,88,220.18	
	Total	3,93,532.31		
FY	Non- Hazardous	2,93,099.30		3,356.03
2022- 23	Hazardous	1,239.37	2,90,982.84	
23	Total	2,94,338.67		
FY	Non- Hazardous	2,93,566.69		1 000 05
2021-22	Hazardous	741.24	2,92,374.99	1,932.95
	Total	2,94,307.94		

Waste Management Journey: Divergence and Disposal

In our ongoing efforts towards environmental stewardship, we have continued to divert 99% of the waste generated from disposal. Guided by our 3R's Philosophy, our initiatives have enabled us to divert waste from landfills. For example, in the Real Estate segment, we repurpose the construction and demolition waste in different construction activities. Similarly for our Pulp and Paper segment, most of the waste generated (such as pith, sawdust, etc.) is repurposed as fuel to power the operations.

(MT)

Real Estate:

Waste management is highly important to us, and we incorporate environmentally conscious practices into every project at all levels in our Real Estate segment. Starting at the design phase, we have implemented effective mechanisms for the responsible disposal of both solid and liquid waste. Our objective is to implement zero liquid discharge systems at the design stage. We utilise STP to treat wastewater, and the treated water is subsequently repurposed for gardening and flushing, thereby minimising water wastage. This approach has resulted in no liquid discharge from the Real Estate segment's offices in the current financial year. Additionally, we prioritise sustainability by repurposing topsoil excavated during construction for landscaping purposes and ensuring the appropriate management and disposal of any remaining soil. Waste generated during the construction phase, whether hazardous or non-hazardous, including municipal waste, is stored, managed, and disposed of on-site.



Case Study

Maximising Resource Efficiency through Comprehensive Waste Management

At our commercial operations, we utilise organic waste converters to transform various organic waste materials such as leftover vegetables, meat, bread, leaves, fruit, and fruit skins into valuable compost. This compost serves as a vital resource for organic farming operations, contributing to sustainable gardening practices. In addition to organic waste converters, we implement various other waste management practices on-site, ensuring that all recyclable waste is managed responsibly by authorised recyclers.

Recycled Concrete Aggregates for Sustainable Construction

Within our residential operations, recycled concrete aggregates are used in making PCC (Plain Cement Concrete) for construction purposes. This strategy reduces the quantity of waste dumped in landfills and eases the strain on the environment. Reusing old concrete not only lessens the demand for fresh resource extraction but also reduces the environmental damage caused by resource extraction and transportation.

Pulp and Paper:

In our waste management practices at the Pulp and Paper segment, we employ various strategies to ensure the efficient diversion and utilisation of waste materials. Solid waste, consisting primarily of dust, dirt, and saw dust, is incinerated in the boiler. The fly ash, generated during operations, is utilised by the cement industry through our circular economy approach. Notably, we have successfully diverted all waste generated by us away from landfills. Additionally, black liquor, a byproduct of our processes, is utilised in the recovery boiler to generate steam.

Responsible Material Consumption

Material Consumption at CTIL

At CTIL, we prioritise responsible consumption of materials, striving to minimise waste and maximise resource efficiency across our operations. By implementing innovative technologies, adopting eco-friendly production processes, and promoting recycling and reuse, we ensure that our material consumption is both responsible and sustainable.

At CTIL, we remain dedicated to incorporating renewable materials as a significant portion of our overall material usage. Out of the total material used which is 20,38,275.51 MT, 23% materials are recycled.

6,89,065.86 13,49,209.85 20,38,275.71

Real Estate:

In our Real Estate segment, we prioritise sourcing raw materials locally, within a 500Km radius. Our operations are committed to promoting the use of recycled resources, including recycled concrete, glass, sustainable building materials etc. thereby reducing our reliance on virgin materials. Additionally, we ensure that low Volatile Organic Compound (VOC) paints are utilised in our projects to uphold environmental sustainability.

Pulp and Paper:

Our Pulp and Paper segment primarily utilises a variety of raw materials including wood, bamboo, bagasse, pulp, recycled paper etc. We remain committed to adhering to the Forest Stewardship Council (FSC®) guidelines, ensuring that our wood sourcing practices avoid guestionable origins such as historic and endangered forests.

> Century Textiles and Industries Limited Integrated Annual Report 2023-24



EFFECTIVE WATER STEWARDSHIP

Recognising the prevalent water scarcity challenges in the society, we are actively addressing water conservation and stewardship. We have taken a proactive approach towards identifying potential risks related to water availability and implemented water conservation measures. In addition, we have set targets aimed at limiting water discharge, withdrawal, and consumption to ensure responsible water usage throughout our operations.

Mindful Utilisation of Water as a Shared Resource

As a Company, we recognise that water is a shared resource and advocate its judicious use. Consequently, water management initiatives are undertaken by our business segments. Each business tailors its actions to fulfil the water requirements by aligning with specific needs and operational circumstances.

In the Real Estate segment, our water procurement strategy encompasses a diverse range of sources, encompassing surface water, and third-party supplies. Within the Pulp and Paper segment, we use groundwater. We place a strong emphasis on the sensible utilisation of these water resources sustainability. Through efficient water management practices, we strive to minimise water consumption while maintaining the highest standards of sustainability.

Water Management at CTIL

 \bigcirc

Water Parameters for All Areas				
Parameter	FY 2023-24	FY 2022-23	FY 2021-22	
Water withdrawal by source (in KL)				
Surface water	-	6,72,886.80	7,56,290.34	
Groundwater	1,20,29,001.00	1,32,06,081.05	1,40,07,839.15	
Third party water	6,90,032.20	71,938.00	49,538.77	
Total water withdrawal (in KL)*	1,27,19,033.20	1,39,50,905.85	1,48,13,668.26	
Total volume of water consumption (in KL)	1,27,19,033.20	1,92,61,415.85	2,05,53,479.26	
Water discharge by source (in KL)				
Surface water	78,47,476.00	82,99,391	88,28,383	
Total volume of water Discharge (in KL)**	78,47,476.00	82,99,391	88,28,383	
Water intensity (kl/ lakhs ₹)	23.90	40.81	50.52	

 \star The TDS of water withdrawal is below 1000 mg/l

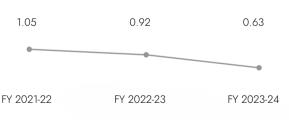
** The TDS of water discharge is in between 1500-2000 mg/l in Pulp and Paper segment.

Water Parameters for Areas with Water Stress			
Parameter	FY 2023-24	FY 2022-23	FY 2021-22
Water withdrawal by source (in KL)			
Surface water	-	-	-
Groundwater	-	20,009.09	10,529.15
Third party water	38,103.20	12,340.00	6,143.00
Total water withdrawal (in KL)	38,103.20	32,349.09	16,572.15
Total volume of water consumption (in KL)	38,103.20	32,349.09	16,672.15
Water discharge by source (in KL)			
Total volume of water Discharge (in KL)	-	-	-

Real Estate:

As we continue to grow our business and expand operations within the Real Estate segment, it is essential to recognise the increasing demand for water. We have set up STPs at all our sites and the treated water is used for secondary purposes. Rainwater harvesting structures have been implemented across all projects. Over the course of the past three financial years, the segment has introduced innovative water reuse and recycling initiatives, resulting in substantial improvement in the amount of water recycled.







Sustainable Curing solutions

Curing is critical for enhancing the strength and durability of concrete structures. By carefully maintaining optimal moisture and temperature conditions during the initial hardening phase, curing ensures the concrete achieves its full potential. Water is traditionally utilised for curing, serving to prevent moisture loss and facilitate proper hydration of the cementitious materials. However, our commitment to sustainable practices has led us to embrace innovative solutions such as curing compounds. These liquid membrane-forming materials, diligently applied to freshly poured concrete, act as a shield against premature moisture evaporation. This not only promotes improved hydration but also significantly reduces the reliance on water for curing. As a result, our utilisation of curing compounds not only enhances concrete performance by reducing plastic cracking, shrinkage, and surface dusting but highlights our dedication to environmentally conscious construction practices, minimising water usage while maximising structural integrity.

Efficient Water-Saving Solution

In both residential and commercial projects, we are striving for 100% recycling of water for activities like gardening, right from the design stage. For instance, at our labour camp in Birla Tisya, Bengaluru, domestic sewage is treated on-site and then transported via tankers to use in the construction activity, exemplifying our commitment to using treated STP water. In the fiscal year 2024 alone, we have utilised 4.2 million litres of treated STP water. Reuse of STP water reduces reliance on freshwater withdrawal, promoting sustainable water management practices.

Pulp and Paper:

 \bigcirc

Water is an indispensable component and a vital input material in the papermaking process. Recognising its significance, the Pulp and Paper segment has implemented a range of measures to monitor its water-related impacts. Leveraging innovative technologies, we aim to tackle the emerging challenges posed by water scarcity while actively contributing to the preservation of this crucial resource. Our plant has a low specific water consumption as compared to industry standards, owing to our relentless focus on water retreatment and conservation initiatives. 55% of our water requirement is met through recycled water.

Water Withdrawal at Pulp and Paper (KL)



Water Consumption Intensityin Pulp and Paper(KL/MT)




Major Water Saving Activities

Activity	Approx. Water saving Achieved
Reuse from Chemical Recovery Plant	100M3/Hr.
Reclamation of stock back water and reuse in Chipper & Chips Washing	150 M3/Hr.
Recycling of bleaching stage back water	100M3/Hr.
Recirculation of sealing water	150M3/Hr.
Recovery of cooling & sealing water from Bagasse	100M3/Hr.
Reclamation of stock back water and reuse for Bagasse Wash Plant	100M3/Hr.

Water Discharge

Through increased effluent recycling, we have effectively minimised discharge volumes from our operations. This proactive water management not only benefits our operations but also contributes to local ecosystem and water resource preservation. Leveraging advanced recycling methods, we have boosted wastewater recovery and treatment capabilities, leading to significant reductions in effluent discharge and environmental impact.



Integrated Annual Report 2023-24



NURTURING BIODIVERSITY

We prioritise harmonious coexistence with nature and sustainable development as core values. By integrating biodiversity considerations into our daily activities, we aim to improve the long-term health of ecosystems while balancing nature and business needs.

For biodiversity preservation, we carefully plan and execute activities to avoid disrupting protected areas and regions with significant biodiversity. Adhering strictly to 'Green Building' standards ensures our projects uphold environmentally sustainable practices.

We actively cultivate local plants and shrubs in our green spaces, avoiding invasive species and supporting biodiversity and groundwater replenishment. None of the IUCN (International Union for Conservation of Nature) Red List species have been impacted by our activities.



Real Estate:

At our Real Estate business segment, we prioritise the preservation of biodiversity, fostering thriving ecosystems on our premises. This not only maintains ecological equilibrium but also supports community well-being and enhances the aesthetic appeal of our locations. Central to our dedication is an extensive Biodiversity Policy, seamlessly integrating conservation with sustainable practices. Key aspects of our policy include incorporating a minimum of 80% native species into our projects and proactively protecting endangered flora and fauna. We aim to cultivate an environment that promotes biodiversity, enriches local ecosystems, and sustains the vitality of our projects.



Case Study

Biodiversity Enhancement

Our Real Estate segment prioritises biodiversity enhancement, right from project acquisition, nurturing native species while deterring invasive processes. To ensure the effectiveness of our efforts, we conduct thorough studies of flora, fauna, and biodiversity by collaborating with external research bodies. For instance, we are currently conducting a comprehensive biodiversity study within a 10 kms radius for one of our projects with a specific focus on conserving the nearby river ecosystems. Over the next 3-6 months, we are working towards compiling a detailed biodiversity database to guide our future projects. This structured approach allows us to maintain a consistent and impactful biodiversity enhancement strategy across all our endeavours.

The biodiversity study encompasses:

Landscape Assessment

A meticulous examination of the landscape's characteristics, including terrain, vegetation, and geological features are used to paint a holistic picture of the ecosystem's composition and structure.

Habitat Analysis

Delve into the diverse habitats present within the site, from forests and wetlands to grasslands and water bodies, to identify key ecological niches and their significance in supporting biodiversity.

Flora and Fauna Inventory

An exhaustive inventory of species inhabiting the area, spanning native, exotic, vulnerable, and invasive species, shedding light on the richness and diversity of the local biodiversity.

Pulp and Paper:

Our Pulp and Paper segment has taken significant strides towards biodiversity enhancement through the initiative of the plantation of samplings undertaken in the financial year. In FY 2023-24 alone, we planted 53 lakhs saplings across 2,414.3 hectares. The Company's overarching aim is to become wood positive, by steadily increasing plantation efforts each year to meet our total wood requirements without relying on external sources.

Furthering our commitment to biodiversity conservation, we have established 12 Amrit Sarovars, which serve as water source for wildlife in the region. We also actively collect dry leaves from forests, thereby mitigating the risk of forest fires and creating employment opportunities for local women. In the realm of farm forestry, we have set ambitious targets to plant 100 lakh seedlings. To ensure the survival rates of these plantations, we have adopted a multifaceted approach. This includes planting more trees, providing training to farmers in 80 decentralised nurseries, offering Forest Research Institute (FRI) certified seeds, and purchasing wood from farmers at rates above market price. This integrated approach involves the collaboration of 80 leading farmers and promotes intercropping, thereby providing additional income opportunities.

Recognising Innovative Green Cover Development

We are proud to announce that we have been honoured with the prestigious Quality Circle (QC) Rudrapur Chapter Award for our innovative approach to developing green cover through plantation. We are proud to announce that we have been honoured with the prestigious Quality Circle (QC) Rudrapur Chapter Award for our innovative approach to developing green cover through plantation. Our approach prioritises various key objectives, including enhancing carbon sequestration, producing in-house raw materials, minimising environmental impact, and reducing our reliance on external sources for raw materials. This accolade serves as a testament to our dedication to fostering a greener and more sustainable future through pioneering initiatives in the field of environmental conservation.

Way Forward

At CTIL, we fully recognise the importance of natural capital and its pivotal role in our business operations, as well as its broader impact on society and the environment. Year after year, we are working towards implementing proactive measures aimed at mitigating negative impact across the two segments of our business.

In our approach to natural capital, we consistently surpass legal requirements and compliance standards. We understand that by safeguarding and enhancing natural resources, we ensure the long-term viability of our Company, drive innovation, and generate benefits for all stakeholders involved. Through partnerships with key stakeholders, we believe we can collectively address challenges posed by declining biodiversity, climate change, and resource shortages, paving the way for a future where natural capital is respected, preserved, and restored.

Our Company has made significant strides in improving its natural capital across various fronts, achieving notable progress so far. Our focus remains on making our facilities self-sufficient through renewable energy while enhancing energy efficiency and reducing reliance on fossil fuels. Looking forward, we are committed to continuing this journey, enhancing our natural capital, and contributing to a more sustainable future.



Century Textiles and Industries Limited Integrated Annual Report 2023-24



Social & Relationship Capital

Our strategy for social and relationship capital is foundational. We understand the critical importance of cultivating strong connections with our customers, suppliers, society, and other stakeholders. By building trust, promoting transparency, and aligning goals through open communication and collaboration, we aim to harness the collective strengths and perspectives of all stakeholders to address societal challenges and drive sustainable development. Through strategic initiatives and partnerships, we actively seek to make a meaningful impact on the communities we serve. From supporting underprivileged families with essential resources to promoting environmental conservation and inclusivity, our commitment extends beyond business success to create a more equitable and sustainable world for all.

Strengthening Bonds, Elevating Lives: Leveraging Social Capital for Good

At CTIL, we recognise that our success is intricately tied to the well-being of the communities we serve. Our approach to social and relationship capital revolves around cultivating meaningful connections and driving customer-centric initiatives. Our motivation lies in creating a positive impact. We believe that sustainable business practices lead to longterm success. By integrating ESG considerations into our operations, we strive for a harmonious balance between profitability, societal well-being, and customer satisfaction.

We actively engage with local communities through various programmes, including education, healthcare, and skill development. By empowering individuals, we contribute to the overall progress of society. We actively work to address pressing social issues, such as healthcare, sanitation, education, women's empowerment, skill development, community development etc.

With our customer-centric approach to business, customers are at the heart of everything we do. We listen to their needs, preferences, and feedback to continuously improve our products and services. We deliver value, quality, and reliability, in our Real Estate and Pulp and Paper segments.

Through transparent communication and ethical practices, we aim to build lasting relationships with our suppliers and vendors driving social responsibility and ensuring a brighter future for all stakeholders.

Key Highlights

Lives impacted through CSR Initiatives: 1,18,208

Total spendings on CSR: 4.88 Crores

Trees planted: 52.97 lakhs

100% of our products in all segments prioritise safety and responsible usage, ensuring customer well-being.

Zero instances of data breach were observed during the reporting year

62.04% of our input materials are responsibly and sustainably sourced.

Zero complaint with respect to data privacy, advertising, cybersecurity, delivery of essential services, restrictive trade practices, unfair trade practices across the business segments

SDG Linkages



Key Material Topics Under Social and Relationship Capital:

- Customer Experience and Satisfaction
- Brand Management
- Data Privacy and Cybersecurity

Linkages with NGRBC Principle:

Principle 5

Principle 8

Principle 9

Linkages with other Capitals:



Financial Capital: Enhancing social and relationship capital fortifies stakeholder trust and engagement. This, in turn, translates into better financial outcomes and increased accessibility to financial resources.



Intellectual Capital: Collaborative relationships enable the exchange of knowledge, which in turn stimulates innovation and supports the growth of intellectual capital. By actively engaging in collaborations, collective expertise, insights, and resources, continuous innovation and enhance overall organisational capabilities can be leveraged.



Natural Capital: Improving social and relationship capital facilitates the alignment of interests and the pursuit of shared goals, resulting in positive outcomes for the environment and society.



Human Capital: Robust social connections and positive relationships are essential for nurturing talent, promoting employee wellbeing, and maximising the potential for human capital for driving the Company's success.



Manufactured Capital: Social and relationship capital enhances manufacturing capabilities by facilitating collaborative partnerships, promoting a culture of innovation, and driving efficiency within the Company.

Century Textiles and Industries Limited 115

Integrated Annual Report 2023-24

Forging Connections, Catalysing Change: A Commitment to Social Responsibility

We actively collaborate with local communities around our plants. Our CSR initiatives span critical areas such as education, health, and environmental sustainability. Through strategic partnerships with organisations like "A World of Opportunity" Foundation (AWOO Foundation) we provide scholarship to students across India while institutions like MPower helps us address mental health issues to promote positive change in society.

In education, we have supported the development of roads and walls of school buildings and other facilities, ensuring access to quality education for children. Happy and healthy children are the future of this country and for us, health remains a priority in our initiatives. We organise medical camps, blood donation drives, and health awareness programmes for girls and women. Additionally, we have contributed to infrastructure development in government hospitals, enhancing healthcare accessibility for all. Under environmental stewardship, we promote sustainable practices within our business units, such as encouraging leaf collection for fuel use. Hand pump installations and campaigns for environmental protection enrich our contributions to empower the community.

We encourage active employee engagement to broaden the reach of our CSR initiatives. Our workforce is deeply committed to community service, and we actively promote and support employee volunteerism. Through volunteering, we strengthen community bonds and empower employees to drive positive change, aligning personal values with our ardour for social responsibility.

116

Real Estate:

Our Real Estate segment is deeply committed to both empowering workers and enriching the lives of local communities. Through comprehensive training programmes, workers gain valuable skills and certifications, expanding their employability and providing opportunities. Simultaneously, environmental initiatives such as road clean-ups and river cleaning projects minimise the environmental impact revitalising natural resources. Our approach emphasises transparency, collaboration, and meaningful engagement with stakeholders, building trust and long-lasting partnerships for sustainable growth.



Empowering Workers and Enhancing Communities

Workers from diverse trades, including carpentry, fitting, scaffolding, welding, and electrical work, received expert guidance from CIDC*-trained professionals. This initiative not only enhanced job performance but granted certifications opening doors to new employment opportunities.

Minimising Environmental Impact

At Birla Niyaara, we have spearheaded initiatives to clean roads and paint walls in nearby areas with the aim to beautify the surroundings and enhance the quality of life for residents.

*CIDC - Construction Industry Development Council

Pulp and Paper:

Our commitment to community welfare extends far and wide, encompassing diverse initiatives aimed at uplifting lives and encouraging sustainable development. From promoting women's health and hygiene, supporting para sports participation, and ensuring access to safe drinking water, we are dedicated to making a meaningful difference in the lives of those we serve. Additionally, our proactive efforts in community sanitation, healthcare, animal welfare, environmental sustainability, and fire prevention help us nurture holistic community development and environmental stewardship.



Healthcare Initiatives







On 27th July, 2023, a Medical mobile van was handed over to the Chief Medical officer of Nainital, facilitating medical access to rural areas of the district.

On 26th December, 2023, an immunisation drive as a part of National Immunisation Campaign was conducted for children and pregnant women in the local community, at Lalkua.

On 25th February, 2024, a medical camp was held at Janta Inter College, Lalkua, offering a comprehensive range of expert services including consultations from physicians, eye specialists, orthopedists, dermatologists, cardiologists, gynecologists, pediatricians, neurologists, and pathologists. Free medicines and check-ups were provided.

Benefiting approximately





Cleaning, Sanitation and Drinking Water and Infrastructure Initiatives



Regular cleaning and garbage disposal from slum areas like Hathikhana, Rajeev Nagar Colony, and Bengali Colony ensure a healthier environment. Fogging and mosquito spraying efforts further combat malaria and dengue.

Benefiting approximately



On 18th June, 2023, a collaborative cleaning drive was conducted in Lalkua, involving teams from Indo Tibetian Border Force (ITBP), Nagar Panchayat, Forest Department, and District Administration. This was aimed to raise social awareness while cleaning roads and garbage dumping areas, with a primary focus on reducing single-use plastic.

Benefitting approximately





To promote menstrual hygiene at Lal Bahadur Shastri Government Degree College in Halduchaur, Nainital, we installed a sanitary napkin vending machine.

Thirty toilets were constructed at Bindukhatta & Shantipuri at Lalkua.

Total no. of beneficiaries



Century Textiles and Industries Limited Integrated Annual Report 2023-24



Thirty hand pumps were installed in Bindukhatta, at Lalkua ensuring access to safe drinking water for the community.

Benefitting approximately





Two cowsheds were erected for stray cows in Thakurdwara, Uttar Pradesh.

Benefitting a total of



At Government High School Ghoranala, Bindukhatta, Lalkua we completed the construction of an Reinforced Cement Conrete(RCC) road and building, along with fixing the entry gate. Additionally, a boundary wall was constructed at Janta High School in Bhindukhatta., Lalkua.




Fire Prevention and Sustainability

In the rugged terrains of Uttarakhand, the accumulation of dry pine needles, particularly Perul, significantly elevates the risk of wildfires. These fires not only threaten local communities but also wreak havoc on the region's biodiversity and ecological balance. The Chir Pine, known for its highly flammable needles (Perul), dominates the lower altitudes of the Himalayas and is a major contributor to the fire hazard. The situation is further exacerbated by factors such as human negligence, dry weather conditions, and the heatwave effect in districts like Champawat and Nainital. To mitigate this risk, we initiated a collaborative effort with the Forest Division, Nainital, to collect Perul. This endeavours not only aims to prevent wildfires but also provides employment opportunities, particularly for women, in these regions. Utilising Perul as fuel in our Power Boilers, we collected a recordbreaking 330 Metric tonnes.





(MT)





Other Initiatives

Responding to the severe cold weather in Thakurdwara, we acted by distributing 800 blankets to disadvantaged families, providing them with warmth and comfort through the winter months. Additionally, we initiated a programme to distribute eucalyptus cones to farmers, aimed at preventing soil erosion and promoting greenery, thus fostering social forestry initiatives. This dual-purpose endeavour not only supports farmers but also contributes to environmental conservation efforts, in line with our commitment to creating eco-social value.

Moreover, we provided financial assistance of ₹ 3.5 lakhs to Smt. Nirmala Devi, enabling her participation in the Para Lawn Ball event at the Para Asian Games held in China. This support, facilitated in response to a request from the Sub-Divisional Magistrate (SDM), Haldwani, stresses on our perseverance to support individuals in their pursuit of excellence and inclusivity on the international stage.

Stakeholder Interaction and Grievance Redressal

We actively engage with stakeholders to understand community needs. Through meetings and complaint drop boxes, we engage with community groups, addressing their specific concerns and promoting transparency in our actions. Conducting 'Need' assessment surveys enables us to tailor our initiatives to effectively address specific requirements.

CSR Contributions from the Pulp and Paper Segment:

CSR Project Name	Cumulative Amount Spent in FY 2023- 24 in lakhs	Approx. no. of Beneficiaries
Preventive and Curative Health Services in Communities	2.61	6,000
Sanitation Provisions	63.97	41,700
Promoting Education	3.45	250
Rural Infrastructure Development Projects	74.74	12,499
Environmental Sustainability	2	5,000
Promotion of Sports	3.5	1
Total amount in FY 2023-24 (lakhs)	150.27	

Sustainable Procurement

At CTIL, we emphasise on the importance of building strong relationships with our suppliers and value chain partners. Working closely alongside them, we strive for mutual growth and success, harnessing innovative advancements to drive our business forward.

62.04%

of inputs were sourced sustainably

Supplier engagement and screening are critical components of our supply chain strategy. By cultivating strong relationships with suppliers and supporting their growth, we establish a reliable and efficient supply chain. We are embarking on a transformative journey towards establishing a resilient and ethically-driven supply chain by building a rigorous screening process. This process will ensure alignment with our values, including responsible sourcing and ethical practices. We prioritise local suppliers and assess factors such as product quality, delivery reliability, and adherence to ethical standards. Additionally, we consider aspects like an OEM's manufacturing capacity, team size, and environmental impact of raw materials. This comprehensive approach allows us to maintain a sustainable and resilient supply chain. Our supplier performance evaluation process emphasises the importance of product quality, timely delivery, and environmental impact assessment. Through sample assessments and maintaining a balanced supplier portfolio, we ensure reliability and mitigate dependency risks. Moreover, we are deeply committed to upholding human rights standards, promoting fair labour practices, and ensuring safe working conditions across our supply chain. This holistic approach fosters transparency and ethical procurement practices, ensuring that all stakeholders are treated with dignity and respect.

Our supply chain management encapsulates the characteristics of quality, collaboration, and sustainability. We engage with global suppliers, emphasising safety, environmental awareness, and compliance. Our preference for environment-friendly materials includes sourcing from agriculture and farm forestry, recycled content, and low-impact equipment. Regular performance reviews, strategic sourcing, and transparent communication enhance our supplier relationships. Our ethical approach ensures compliance with laws and fair competition principles.

In the Real Estate segment, we prioritise quality and ESG considerations in our procurement processes, particularly for finishing materials like wallpapers, sanitary ware, and tiles. Our supplier selection process is careful, aligning with ABG's procurement policy and tailored to the preferences of our customer base. We conduct thorough due diligence when onboarding new suppliers, evaluating factors such as ownership, health and safety standards, compliance, and production capacity. We exclusively partner with the best vendors, ensuring reliability and excellence in material sourcing. Moreover, we are actively developing policies like the Net-zero and Green Procurement policies to further strengthen our sustainability commitments

Supporting Regional Suppliers

In the supplier performance evaluation process, we actively support local suppliers, acknowledging their role in community growth and economic empowerment. Our focus is on sourcing from nearby vendors and service providers, which helps create jobs and boost socioeconomic progress within these areas. Through careful evaluation and monitoring, we uphold high standards for quality, safety, and sustainability, ensuring that our approach benefits both the vendors and the region's overall prosperity.

Most of our raw materials are collected domestically. In FY 2023-24 we have procured ₹ 521 Crores worth materials from local suppliers out of the total procurement budget of ₹ 680 Crores.

The Pulp and Paper segment sources raw materials from a diverse range of suppliers, including women farmers, small landholders, local suppliers, intermediaries, and Micro, Small, and Medium Enterprises (MSMEs).

Percentage of Input Materials (Inputs to Total Inputs by Value) Sourced d Directly from MSMEs/ Small Producers.

		FY 2023- 24	FY 2022- 23
		(Current Financial Year)	(Previous Financial Year)
Real Estate	Directly sourced from MSMEs/ small producers	2.30	4.82
itedi Esidic	Directly from within India	100	100
Pulp and	Directly sourced from MSMEs/ small producers	2.51	2.5
Paper	Directly from within India	67.58	71.42





 \bigcirc

Pioneering Social Forestry Initiative

In our endeavour to achieve sustainable procurement, our Pulp and Paper segment has led to a transformative social forestry initiative. We are meticulously planting trees, ensuring an impressive 90% survival rate, thus minimising the need for additional tree cutting for production in the coming years. In this FY, we have planted 52.97 lac saplings across 2414.3 hectares. By leveraging local resources, we fulfil our wood requirements from nearby areas, thereby fostering economic growth within the community. We have established 80 decentralised nurseries, equipped with FRI certified seeds and farmer training, within this area. Farmers benefit from nominal-priced seeds and intercropping practices, enhancing their income. We work hand in hand with farmers, we commit to purchasing their wood at fair prices, ensuring mutual benefit and care for the environment.

Upholding Human Rights

At CTIL, our commitment lies in upholding human rights and building an inclusive workplace where everyone feels valued and respected, irrespective of their background. We prioritise equal opportunities and work to eliminate discrimination based on gender, caste, race, religion, or disability. Through initiatives that enhance accessibility and empower women and local communities, we aim to create a balanced and inclusive environment, ensuring wage equity across all levels.

At CTIL, we prioritise the protection of human rights throughout our operations, supported by a comprehensive Human Rights Policy. This policy serves as a guiding framework to ensure adherence to human rights standards across the Company. We have established robust internal mechanisms for employees to report human rights concerns confidentially and securely. Any issues brought forward are thoroughly investigated. We are committed to addressing any human rights violations promptly and effectively to uphold our values of fairness and respect. Regular assessments are conducted to evaluate the Company's performance in various human rights aspects, with corrective actions taken as needed to address any identified concerns.

Zero Complaints

on Sexual Harassment, Discrimination at Workplace, Child Labour, Forced Labour and wages



Enhancing Customer Experience

We actively engage with our valued customers. By listening to customer feedback, understanding their needs, and customising our offerings, we ensure personalised solutions that cater to their most intricate needs. We measure satisfaction through the key indicators and implement improvements based on their insights. Transparency and open dialogue are integral to develop strong relationships built on trust and mutual respect.

At CTIL, safeguarding customer privacy and protecting personal data are our top priorities. We strictly adhere to rigorous privacy and security standards, ensuring responsible data management practices. By prioritising customer privacy and data security, we aim to shape trust and nurture lasting relationships with our valued customers.

"

Safety of customers, employees and workers is paramount to Birla Estates.

- Narendra Joshi (National Operations Head)

The well-being and safety of our customers, ensuring responsible usage and marketing practices for our products and services is a priority. Through comprehensive reviews and systematic assessments, we continuously evaluate and enhance the safety of our offerings, adhering to both mandatory regulations and voluntary codes. Furthermore, our marketing materials are crafted to provide clear and transparent information, empowering customers to make informed decisions confidently.

> No complaints or req regarding personal da

regarding personal data remov

Zero instances of data security breaches.

Zero instances of non-compliance with product information and labelling.

Zero incidents of product nealth and safety.

122



Cultivating Customer Relationships

Real Estate

Our dedicated Customer Relationship Management (CRM) team ensures seamless interaction with customers from post-sale to handover stages. We utilise various systems such as a customerfacing app, SAP-Cloud for customer, instant messaging chatbots, Net Promoter Score (NPS), and Customer Satisfaction Score (CSAT) to facilitate engagement. Additionally, relationship managers in each business segment address customer complaints and issues promptly.

Pulp and Paper

NPS is utilised to gauge customer loyalty, with dedicated personnel addressing any negative feedback received. Feedback is categorised (technical, marketing, quality), followed by internal discussions to determine appropriate compensation or product replacement for the customer.







Customer-centric Initiatives

Real Estate

We strive to create residential havens that inculcate sustainable living and safety, in every facet. In our commercial ventures, we educate on eco-conscious waste management and fire safety, empowering clients with knowledge. Initiatives like the Sustainability Wall at our Birla Niyaara Experience Centre further facilitate conscientious real estate practices.



Product Excellence

Real Estate

We prioritise quality living and working environments, that are evident in our residential and commercial projects featuring pre-certified green buildings. Accredited by renowned bodies like LEED and IGBC, the certification ensures superior safety, indoor air quality, and energy efficiency, offering our customers peace of mind and sustainable spaces.

Pulp and Paper

We take the lead in promoting safe product usage through informative website content and detailed product booklets. Our engaging customer meetings offer firsthand education on how to safely handle and maximise the benefits of our products.

Pulp and Paper

We are committed to making top-notch products that meet strict global standards. Our line-up includes high-quality board, pulp, and tissue products, and we are always working to make them even better. What makes us unique is that we are the only ones producing top-grade virgin pulp tissue without Optical Brightening Agent (OBA), ensuring the best quality. One of our standout products is our towel tissue, made to meet the required 42 GSM grade.



Customer Centricity- Real Estate

Being a real estate company, we are committed to enriching the lives of our customers by cultivating vibrant communities where individuals and families can truly thrive. From the inception of our projects to the management of shared spaces, we design every aspect to promote a lifestyle that enhances well-being and cultivates meaningful social connections. Our goal is to create environments where residents can realise their fullest potential and lead truly fulfilling lives.

We harness the power of digital technology to enhance customer experiences across every aspect of our real estate offerings.

Some of the initiatives have been explained below:

Virtual Reality (VR) and Augmented Reality (AR):

We leverage VR and AR technologies to offer 360-degree virtual tours and immersive experiences of our flats. From presenting interior layouts to highlighting features such as wind and sun alignment and fire-safety measures, customers can delve into every aspect of our properties with detailed exploration.

Photorealistic Touch Screen Displays:

We harness the power of Unreal Engine to craft photorealistic touch screen displays that showcase our entire projects. Our customers can experience real-time views from their preferred apartments and delve into every detail of the project, from amenities to clubhouse facilities, right at their fingertips.

Gen-AI Models in Marketing Campaigns:

i Îm

In our latest marketing endeavours, we ingeniously integrate state-of-the-art Gen-AI models for campaign development, social media outreach, and digital media targeting. We leverage this technology not only to enrich the customer handover process but also to facilitate a smooth transition into their new homes.





Customer Connectivity

Dwell App

The Dwell App transcends mere management—it is a portal to modern, interconnected living. With its intuitive interface and extensive capabilities, the app enhances the digital experience, empowering both residents and real estate professionals to thrive in today's everevolving landscape. As we introduce Dwell App, we bring forth a premier post-possession application and society management ERP crafted for the needs of real estate professionals and customers alike. Setting a new standard for seamless digital experiences, Dwell App offers a comprehensive array of features accessible across various platforms and devices, from Android and iOS to Windows, MacOS, tablets, mobile phones, and desktops.

With Dwell App, users can enjoy the following cutting-edge features:



Gatekeeper management

Ensuring secure and convenient entry for residents and visitors.



Amenities Booking

Easily reserve community amenities such as gyms, swimming pools, and event spaces.



Rental Provision

Effortlessly share their property details for rent.



Exclusive services including home cleaning, pest control, bird netting, and more.



Asset Management

Keep track of community assets and resources with robust asset management capabilities.



Inventory Management

Managing shared resources or tracking maintenance supplies, enhancing efficiency and accountability within the community.

Pictures of the Dwell application and its features



My Home App

This App surpasses mere functionality. It stands as a digital hub meticulously crafted to enrich the homeowner's journey and streamline every aspect of their homeownership experience. With its user-friendly interface and comprehensive features, My Home App sets the gold standard for digital excellence in real estate management, empowering homeowners to remain seamlessly connected and well-informed throughout their journey. Tailored to enhance the digital customer experience, the App provides a comprehensive suite of features designed to empower homeowners and keep them informed every step of the way.

Key features of My Home App include:



Construction Progress Tracking

Stay updated on the construction status of your dream home with real-time images and progress updates conveniently accessible within the app.



Document Management

From legal paperwork to architectural plans, the App ensures that homeowners have quick and easy access to all necessary documentation whenever needed.



Payments Management

Hassle-free payment management with the App. Access past payment history, view upcoming payment schedules, and plan for future payments all in one convenient location within the app.



Convenient Payment Options

Homeowners can choose between online payment or locate nearby cheque drop boxes for traditional payment methods—all seamlessly integrated into the app for a hassle-free experience.

Pictures of the My Home application and its features



Brand Building by Reaching out to Customers at Real Estate

In the domain of Real Estate at the core of our values lies the principle of customer-centricity, marking a pivotal shift in mindset that prioritises our customers in all endeavours. Throughout 2024, we have initiated a range of programmes across our construction sites geared towards enriching the overall customer experience and nurturing enduring relationships.

We have achieved this through focusing on two key areas:



Process Optimisation

At Birla Estates, we orchestrate every aspect of the customer journey, from onboarding to key handover. Our initiatives, such as Project Ananda and Ode to Love, prioritise customer-centricity, ensuring seamless documentation, experiential unit handovers, and memorable family involvement. Through detailed SOPs and dedicated teams, we elevate customer experiences, fostering lasting relationships built on trust and satisfaction.



Living Experience Enhancement

Birla Estates offers comprehensive pre-possession services, including tie-ups with renowned vendors like Arrivae, HomeLane, Bonito Designs, and Siemens for interior design solutions and home appliances. Our commitment to customer satisfaction is demonstrated through our core values of Speed, Seamlessness, Integrity, Empathy, Commitment, and Agility, which are entrenched in our interactions, processes, technology, and people, ensuring a positive and impactful experience for all our customers.



Customers Speak on Home Possession:

44

Birla Alokya has set a standard and ensures that you keep it up. I would like to personally thank your executives for their professionalism and customer focus. The handover process was very well personalised and will remain an unforgettable memory for us.

> Customer from Birla Alokya project



The entire process, from booking to possession, unfolded seamlessly. Grateful for the personalised touch that turned it into a truly memorable day! Kudos to the team – they're truly amazing!

> Customer from Birla Alokya project



66

From day one interaction with all the Birla team management was awesome.

Customer from Birla Navya project

77

44

We had a tough timeline of getting registration completed within a week and the team did a great job to accommodate us.

> Customer, Birla Tisya, Bengaluru



44

My first visit to Birla Tisya was good and the subsequent visits always better and more comfortable. It further convinced me about my decision to be part of this project as justified on all fronts – project, people and perfect preparation. From launch to the sale agreement, everything has happened precisely & hasslefree.

> Customer, Birla Tisya, Bengaluru



"

We appreciate the entire staff of Birla Vanya for the process of registration of our property on time and special thanks to the team as they did everything on time.

> Customer Birla Vanya, Kalyan



I had a dream of owning a house in Mumbai as I stay in Bangkok; and Birla Niyaara will be making that dream come true after so many years. In this journey, your assigned broker and Birla Estates' sales executive gave me all details about the project and since I was not in Mumbai, they virtually showed the project to me and my family on a well organised zoom session.

After I decided to buy, I was helped with all the paperwork and documents by the relationship manager online. Finally, when I arrived in Mumbai for the registration purpose, the relationship manager was extremely helpful in showing me around the whole project and going with me for the registration process. All my doubts and queries were answered to my utmost satisfaction. I am really happy to be a part of the Birla Niyaara family.

Customer, Birla Niyaara, Worli, Mumbai



Customer Centricity - Pulp and Paper

In our Pulp and Paper segment, a notable evolution is underway, we are expanding our business-to-customer market, embarking on a journey of customer brand building. We are also diversifying our product offerings to include consumer-centric items like stationary products, strategically positioning ourselves to deepen consumer connections, fortify brand identity, and drive business growth. We have stringent quality assurance measures to ensure product quality.

We have taken up some initiatives for conscious customers. All tissues produced by our Pulp and Paper segment exclusively use virgin materials, ensuring heightened hygiene standards by minimising extensive bleaching processes. Distinguishing ourselves, we are the sole Indian company crafting OBA (Optical Brightening Agent)-free tissues, promoting safer long-term usage.

One of our major aims is to change the perception among paper consumers, challenging the notion that paper usage is inherently unsustainable due to tree depletion.

We prioritise our customers' needs and satisfaction, ensuring that every interaction reflects our commitment to excellence and care. From stringent quality assurance to sustainable practices, we strive to exceed expectations and build enduring relationships founded on trust and integrity.

Below are our notable initiatives which we enforce to ensure the customer centricity:



Fast and Reliable Service:

We have network of service centres to ensure quick order fulfilment across the country.



Long-Term Customer Partnerships:

Incentive programmes are designed to benefit customers in the long run, making them more competitive in the market.



Serving the Entire Value Chain:

We build relationships not only with direct customers but also their customers, catering to the entire supply chain.



Responsive to Feedback:

A quality and complaint redressal process ensures all customer concerns are tracked and addressed.



Building Strong Relationships:

Regular customer meetings are held at our manufacturing facility to showcase new developments and share strategic vision, fostering strong relationships across product segments.

Way Forward

 \bigcirc

Looking ahead, at CTIL, we envision an even deeper integration of sustainability principles into our business practices. We will explore new avenues for community engagement and partnership, leveraging emerging technologies and collaborative platforms to address evolving societal needs.

In our pursuit of customer-centricity, we will harness the power of data analytics and artificial intelligence to anticipate and exceed customer expectations. Personalised experiences and seamless interactions will define our approach, ensuring that every touchpoint with our customers is meaningful and memorable.

Furthermore, we will continue to uphold our values of transparency and ethical conduct, setting new standards for corporate governance and responsible business behaviour. Through proactive engagement with stakeholders and transparent communication, we will build trust and credibility, positioning us as a leader in corporate social responsibility and sustainable development. In the Pulp and Paper business, we acknowledge the importance of sustainable forestry and manufacturing methods. Our primary emphasis lies in conscientious sourcing of environmentally friendly substitutes for conventional materials. We are also looking forward to increasing our dependency on local players in the supply chain. Through ongoing interventions and innovations, we strive to integrate customer centricity in our business approach.

We will also intensify our social and governance initiatives, revising our CSR activities annually, taking up new initiatives and maintaining a robust governance structure to ensure ethical operations.

As we embrace the challenges and opportunities of the future, we remain committed to driving positive change and creating shared value for all our stakeholders.



Intellectual Capital

Our innovative solutions have propelled us to become a commercial powerhouse in India. Deeply committed to nurturing a culture of innovation, we are wellprepared for the future, to generate a sustainable value for all those involved in our endeavours. We aspire to harness our intellectual prowess to drive significant advancements and contribute to the prosperity of both, the Company, and the communities we serve.

Innovations in Processes and Products for a Resilient Future

Our advancement is deeply rooted in the potency of our intellectual capital. Our dedication revolves around developing and constantly shaping top-notch products and services driven by a robust culture of modernisation. Intellectual capital embodies the intangible assets stemming from knowledge, encompassing our Company's proficiency, methodologies, and systems. Through innovation, we enhance the calibre, sustainability, and enduring growth prospects of our wide array of products and enterprises.

Key Highlights for the Year

New Projects/Products Launched: 4

SDG Linkages





Key Material Topics Under Social and Relationship Capital:

- Customer Experience and Satisfaction
- Brand Management

Linkages with NGRBC Principle:

Principle 2 Principle 6

Principle 9

Linkages with other Capitals:



Financial Capital: Nurturing intellectual capital enhances a culture of innovation, fuelling revenue growth and fostering the expansion of financial capital.



Natural Capital: Investing in intellectual capital champions sustainable practices, optimising resource utilisation, and safeguarding the environment, thus enhancing natural capital for the benefit of future generations.



Social and Relationship Capital: Intellectual capital serves as a catalyst for addressing social challenges through innovative solutions, fostering meaningful relationships, and changing communities.



Human Capital: Strategic investment in intellectual capital cultivates employee knowledge and expertise, building a culture of innovative thinking and empowering effective problem-solving, driving continuous development and enriching human capital.



Manufactured Capital: Leveraging intellectual capital propels the optimisation of manufacturing processes, resulting in heightened efficiency and cost reduction. This strategic approach enhances productivity amplifying the value creation of manufactured capital, thus fortifying competitive edge and market resilience.

In a world where change is the only constant, we embrace innovation as the vital lifeline of our business. It is the catalyst that transforms challenges into opportunities and ideas into reality.

At CTIL, our dedicated teams, with their diverse expertise, are the bedrock for our innovative endeavours. They bring forth groundbreaking ideas that redefine industry standards and set new benchmarks.

Century Textiles and Industries Limited Integrated Annual Report 2023-24 133

Key Enablers of Our Innovative Spirit

Our commitment to Research and Development (R&D) stands as a testament to our beliefs in the power of intellectual capital. With significant investments in R&D, we have established state-of-art facilities that serve as the breeding ground for creativity and technological breakthroughs. Our intellectual capital is not just a resource, it is the engine that drives our product design, process optimisation, and technological advancements.



We prioritise key areas of focus, namely, 'Developing sustainable materials', 'Enhancing product quality' and 'Improving manufacturing processes' which are aimed at driving sustainable growth and societal impact. Central to our innovation agenda is the development of sustainable materials.

Our commitment to R&D is evident in our consistent efforts to push the boundaries of what is possible. We strategically leverage our intellectual property, including patents and trademarks, to carve out a competitive edge in the global marketplace. Our portfolio of intellectual assets reflects our pioneering spirit and commitment to maintaining our position as industry leaders.

We encourage innovation by fostering a culture of risk-taking, collaboration, and continuous learning. We believe that every employee has the potential to contribute to our innovative journey, and we empower them with the tools and freedom to explore new horizons.

Empowering Innovation for Positive Transformation

REAL ESTATE

Innovation is the lifeblood of our business. It's what allows us to create not just buildings, but communities that stand the test of time. Our focus on integrating the latest technology and continuous innovation ensures that we are not just part of the industry's evolution; we are at the forefront, leading it.

> - K. T. Jithendran, MD-CEO, Birla Estates Pvt. Ltd. (BEPL)

Our Real Estate segment is pushing the frontiers of the industry forward to encourage innovation and intellectual capital. Propelled by CTIL's legacy that spans over a century, our Real Estate segment has consistently been at the helm of integrating cutting-edge technologies and sustainable practices into our business model.

Innovation is driven by a steadfast dedication to enhance customer experiences and creating value at every level. Our innovative spirit is fuelled by the **LifeDesigned®** philosophy, which ensures that every project is crafted to cater to the evolving needs of our customers. This philosophy is not just a guiding principle, but a tangible reality in our projects, where thoughtful designs, landscaped green spaces, lifestyle amenities, and environmental consciousness come together to create harmonious living spaces.

The key focus areas for innovation include sustainable development, smart city applications, and offsite construction. By leveraging Artificial Intelligence (AI) and the Internet of Things (IoT), we are exploring new frontiers in smart building applications and are working towards transforming its commercial offices into smart spaces. We do not just aim to build properties; we aim to craft ecosystems that stand as a testament to the power of innovation.

Advancing Building Construction through Concrete Sensor Innovation:



Problem

A significant challenge faced by the Real Estate segment is the effective monitoring of properties and conditions within building structures through the construction lifecycle. Traditional methods of concrete strength testing, such as cube or cylinder testing, are laborious, time-intensive, and provide sporadic data, leading to variability and potential inefficiencies in decision-making.



Solution

The segment has embarked on a transformative journey by introducing cutting-edge concrete sensor technology. By embedding state-of-theart sensors directly into concrete structures, we are pioneering a new era of construction management. The sensors enable the real-time monitoring of concrete maturity is a key indicator of in-place strength development.

Unlike traditional methods that rely on labour-intensive cube or cylinder testing, this approach leverages the principle of concrete hydration temperature history to estimate real-time strength accurately.

The adoption of wireless sensors presents several distinct advantages. These are,

- Data is continuously logged and retrieved in real-time, eliminating the variability associated with intermittent cube or cylinder testing. This consistency ensures more reliable results and enables proactive decision-making during construction.
- The maturity method provides a predictive insight into the actual in-place strength of concrete, offering invaluable benefits for optimising concrete mixes and reducing construction cycle times.

With sufficient data from these sensors, we can refine concrete compositions, optimise costs, and streamline project timelines based on real-time strength assessments. To validate the efficacy of the sensor technology, we also conduct comparative studies by placing maturity sensors alongside traditional cube or cylinder testing. This approach provides tangible evidence of sensor accuracy and reliability, enhancing confidence in our innovative methods.



Benefits

Real-time Monitoring:

Concrete sensors offer real-time data on crucial parameters like temperature and humidity, facilitating proactive monitoring and immediate response during construction.

Lifecycle Management:

These sensors play a vital role in long-term management beyond construction, monitoring environmental conditions and structural integrity for proactive maintenance, thereby extending the lifespan of buildings and infrastructure.

Precision Engineering:

Leveraging concrete sensors enables precise engineering in construction projects by optimising concrete mixtures and curing processes based on real-time data insights, enhancing material usage and overall quality.

Data-driven Decision Making:

Concrete sensors empower informed decisions at every stage of the construction life cycle through the collection of valuable data, optimising schedules and predicting maintenance needs to enhance efficiency and productivity across projects.

Century Textiles and Industries Limited Integrated Annual Report 2023-24

Delivering Customer Experience through Proptech Tools

The Real Estate segment leverages digital technology to elevate customer experiences across all facets of the offerings. Through the integration of Proptech tools, customers come closer to their dream properties, offering immersive virtual tours and cutting-edge digital experiences.

The integration of digital technology not only sets new standards for customer experience in the real estate industry but also demonstrates a commitment to innovation and excellence in every aspect of its offerings.



Dwell App

- Modern living gateway
- User-friendly, feature-rich
- Empowers residents and professionals



My Home App

- Digital homeownership hub
- Enhances homeowner journey
- Connects and informs users



VR & AR Technologies

- is 360° virtual property tours
- Detailed interior and safety features



360° Walkthroughs & Matterport Tours

- Global home experience
 - Interactive, multi-device support



Photorealistic Displays

- Unreal Engine 4 visuals
- Real-time apartment views
- Comprehensive project exploration



Curved LED Wall Experience

- Immersive Birla Niyaara centre
- Lifelike home previews

Gen-Al in Marketing

- Innovative campaign tools
- Social media and digital targeting
- Smooth customer handover process

Innovative Products Launched in FY 2023-24



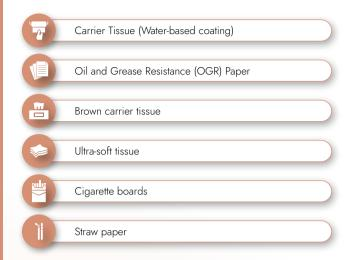
66

As global markets evolve towards intricate structures and competition intensifies in creating sustainable products, the Pulp and Paper sector remains committed to continuous innovation and aligning its core business values with sustainability.

> - R.K. Dalmia, MD, Century Textiles Industries Limited (CTIL)

With a rich history dating back to 1984, our dedication to innovation is woven into the fabric of our operations, driving us to explore new frontiers in product design, process optimisation, and technological advancements. Our innovation strategy is centred around sustainability, cost-effectiveness, and quality. We are committed to developing sustainable, bio-degradable, and eco-friendly products that meet the highest standards of quality and hygiene. By leveraging our intellectual capital, we aim to enhance our manufacturing processes.

We foster a culture of innovation by investing in research and development (R&D) and embracing cutting-edge technologies. We have invested in new technologies and machinery to double our tissue paper production and have developed several alternatives to plastic for manufacturing eco-friendly tableware items. This commitment to innovation has allowed us to replace old products with new, innovative offerings, giving us a competitive edge in the market.



A significant milestone for us is the development of 'Century Green Pulp', crafted from bagasse utilising advanced moulding technology. This innovative green pulp serves as the foundation for crafting biodegradable tableware items notably, adhering to stringent Food and Drug Administration (FDA) regulations, aligning with the guidelines set forth by the Food Safety and Standards Authority of India (FSSAI) for food packaging, ensuring both sustainability and safety in our offerings.

> Century Textiles and Industries Limited Integrated Annual Report 2023-24 137

Green Innovation: Proficient Wastewater Management to Generate Clean Energy



Problem

The Pulp and Paper segment faces challenges in managing high Chemical Oxygen Demand (COD) wastewater effectively leading to environmental concerns and resource wastage. Conventional wastewater treatment methods often fall short in addressing these issues, resulting in increased operational costs and environmental impact.



Solution

An innovative green technology, utilising the Upflow Anaerobic Sludge Blanket (UASB) process, has been introduced to convert high COD wastewater into valuable biogas, primarily composed of methane. This biogas is further upgraded into Compressed Methane Gas (CMG) through Caustic and Water Scrubbing processes, making it suitable for use as a substitute for Liquefied Petroleum Gas (LPG) in tissue paper plants.

Wastewater Treatment using Upflow Anaerobic Sludge Blanket (UASB) Process:

- The high COD wastewater from the Pulp and Paper segment is treated using the UASB process.
- In this anaerobic treatment method, wastewater flows upwards through a bed of anaerobic sludge where microorganisms break down organic pollutants, converting them into biogas.
- Methane (CH4) is the primary component of the biogas produced in this process.

Biogas Upgradation to Compressed Methane Gas (CMG):

- The biogas obtained from the UASB process is upgraded to CMG with a methane concentration of 95%.
- This upgradation is achieved through Caustic and Water Scrubbing:

Caustic Scrubbing:

The biogas is passed through a caustic solution (sodium hydroxide) to remove acidic gases like CO₂ and H2S.

Water Scrubbing:

Further purification is done by passing the gas through water to remove remaining impurities and moisture.

Utilisation of CMG:

The purified CMG, now predominantly methane, is then suitable for use as a replacement for Liquefied Petroleum Gas (LPG) in tissue paper manufacturing processes within the plant.

CMG serves as a clean and sustainable energy source, reducing dependence on conventional fossil fuels like LPG and contributing to environmental sustainability.



Efficient Wastewater Treatment:

The UASB process efficiently treats high COD wastewater, utilising anaerobic microorganisms to convert organic pollutants into biogas, addressing environmental concerns and regulatory compliances.

Clean Energy Generation:

Biogas produced from wastewater treatment serves as a valuable energy resource, reducing dependence on conventional fossil fuels like LPG and contributing to environmental sustainability.

Resource Optimisation:

The conversion of wastewater into biogas and CMG promotes circular economy principles, minimising waste generation and maximising resource utilisation within the pulp and paper production process.

Environmental Footprint Reduction:

By utilising CMG as a clean and sustainable energy source, the overall environmental footprint of pulp and paper production is reduced, aligning with corporate sustainability goals and regulatory requirements.



Innovatively Leveraging Precipitated Calcium Carbonate for Sustainable Gains:



Problem Statement:

Our Pulp and Paper segment faces challenges related to resource management and environmental impact within our operations. Traditional methods rely heavily on wood pulp, leading to increased energy consumption and emissions associated with pulp production. Additionally, the reliance on external sources for filler materials adds logistical complexities and environmental strain.



Solution

To address these challenges, we established an on-site Precipitated Calcium Carbonate (PCC) production facility, showcasing profound intellectual capital in resource management and environmental stewardship. This strategic adoption of PCC optimises paper quality, enhances mill competitiveness, and significantly reduces reliance on wood pulp and energy, while minimising emissions associated with pulp production.



Benefits

Environmental Impact Reduction:

On-site PCC production directly improves air quality by curbing particulate, sulfur dioxide, and carbon dioxide emissions. Each ton of PCC absorbs approximately 440 kgs of CO_2 during its production, contributing to carbon footprint reduction.

Efficient Resource Utilisation:

Integration of PCC within the paper mill's operations minimises reliance on external filler materials, reducing logistical complexities and environmental impact associated with transportation. This approach fosters economic benefits within the local community and reduces operational costs for CTIL.

Wastewater Treatment Enhancement:

The strategic use of PCC within the paper manufacturing process facilitates efficient solid by product utilisation and minimises organic load (BOD/COD) in wastewater treatment, contributing to environmental sustainability and regulatory compliance.

Operational Efficiency and Competitiveness:

Seamless integration of PCC enhances paper quality, whiteness, opacity, and consistency, driving operational efficiency and enhancing mill competitiveness in the market.

Way Forward

Moving forward, at CTIL we remain committed to driving growth and excellence through innovation. By continuing to prioritise R&D, inculcating a culture of collaboration, and embracing new technologies, we aim to maintain our position as a commercial powerhouse while making significant strides towards sustainability and societal impact. We continue to invest in empowering each team member to contribute their unique insights and expertise towards our collective success. With a focus on developing sustainable materials, enhancing product quality, and improving manufacturing processes, we seek to set new benchmarks of excellence and environmental stewardship in the industries we operate in. Through ongoing innovation and a strong adherence to our core values, we are confident that we are poised to lead positive transformation in the ever-evolving landscape of business and technology.

GRI Content Index

Statement of use		Century Textiles and Industries Limited (CTIL) has reported in accordance with the GRI Standards for the period 1 st April, 2023 to 31 st March, 2024.					
GRI 1 used		GRI 1: Foundation 2021					
GRI Standard/	Disclosure	Location	Page No.	Omission			
Other Source				Requirement(s)	Reason	Explanation	
General disclosu	ures						
GRI 2: General Disclosures 2021	2-1 Organisational details	Introduction - About CTIL BRSR (Section A-2, 4, 5, 10, 18)	24 222, 224				
	2-2 Entities included in the organisation's sustainability reporting	Introduction - Reporting Scope and Boundary BRSR (Section A-23)	6 226				
	2-3 Reporting period, frequency and contact point	Introduction - Reporting Scope and Boundary BRSR (Section A-9, 12)	6 222				
	2-4 Restatements of information	Introduction - Restatement of Information	7				
	2-5 External assurance	Introduction - External Assurance BRSR (Section A-14, 15)	7, 158 222				
	2-6 Activities, value chain and other business relationships	Approach to Value Creation BRSR (Section A-16)	34 223				
	2-7 Employees	Human Capital - Workforce Composition and Workforce Diversity BRSR (Section A-20)	82 225				
	2-8 Workers who are not employees	Human Capital - Workforce Composition and Workforce Diversity BRSR (Section A-20)	82 225				
	2-9 Governance structure and composition	Introduction - Corporate Governance Corporate Governance Report	28 196				
	2-10 Nomination and selection of the highest governance body	Nomination and Selection of the Highest Governance Body Corporate Governance Report	32 196				
	2-11 Chair of the highest governance body	Introduction - Role of the Board Corporate Governance Report	32 196				

Statement of use		Century Textiles and Industries Limited (CTIL) has reported in accordance with the GRI Standards for the period 1 st April, 2023 to 31 st March, 2024.					
GRI 1 used		GRI 1: Foundation 2021					
GRI Standard/	Disclosure	Location	Page No.	Omission			
Other Source				Requirement(s)	Reason	Explanation	
	2-12 Role of the highest governance body in overseeing the management of impacts	Corporate Governance Report	196				
	2-13 Delegation of responsibility for managing impacts	Corporate Governance Report BRSR (Section B-7, 8, 9)	196 240, 241				
	2-14 Role of the highest governance body in sustainability reporting	BRSR (Section B-8)	240				
	2-15 Conflicts of interest	Corporate Governance - Managing Conflicts of Interest Corporate Governance Report BRSR (Principle 1 - Essential Indicator - 6)	32 196 245				
	2-16 Communication of critical concerns	Corporate Governance Report	196				
	2-17 Collective knowledge of the highest governance body	Corporate Governance Report	196				
	2-18 Evaluation of the performance of the highest governance body	Directors' Report Corporate Governance Report	164 196				
	2-19 Remuneration policies	Corporate Governance Report BRSR (Principle 5 - Essential Indicator - 3)	196 268				
	2-20 Process to determine remuneration	Corporate Governance Report	196				
	2-21 Annual total compensation ratio	Statutory Report - Annexure V BRSR (Principle 5 - Essential Indicator - 3)	193 268				

CENTURY TEXTILES AND INDUSTRIES LIMITED

Statement of use	•	Century Textiles and Indu Standards for the period				ance with the GRI	
GRI 1 used		GRI 1: Foundation 2021					
GRI Standard/	Disclosure	Location	Page No.	Omission			
Other Source				Requirement(s)	Reason	Explanation	
	2-22 Statement on sustainable development strategy	Leadership Speaks - Message from Managing Director	14				
	2-23 Policy commitments	Leadership Speaks - Message from Managing Director BRSR (Section B-1)	14 236				
	2-24 Embedding policy commitments	Leadership Speaks - Message from Managing Director BRSR (Section B-2, 3, 6, 10, 11)	14 236, 239, 241				
	2-25 Processes to remediate negative impacts	Stakeholder Engagement Materiality Assessment BRSR (Section A-25)	48 52 227				
	2-26 Mechanisms for seeking advice and raising concerns	BRSR (Section A-25)	227				
	2-27 Compliance with laws and regulations	Corporate Governance - Compliance with Laws and Regulations	33				
	2-28 Membership associations	BRSR (Principle 7 - Essential Indicator-1-b)	287				
	2-29 Approach to stakeholder engagement	Stakeholder Engagement BRSR (Principle 4 - Essential Indicator - 2)	48 263				
	2-30 Collective bargaining agreements	Human Capital - Employee Satisfaction at CTIL BRSR (Principle 3 - Essential Indicator - 7)	87				
Material topics							
GRI 3: Material Topics 2021	3-1 Process to determine material topics	Stakeholder Engagement Materiality Assessment	48 52				
	3-2 List of material topics	Materiality Matrix BRSR (Section A-26)	54 230				
	3-3 Management of material topics	Stakeholder Engagement Materiality Assessment BRSR (Section A- 26)	48 52 230				

Statutory Reports

Financial Statements

Statement of use		Century Textiles and Industries Limited (CTIL) has reported in accordance with the GRI Standards for the period 1 st April, 2023 to 31 st March, 2024.					
GRI 1 used		GRI 1: Foundation 2021					
GRI Standard/	Disclosure	Location	Page No.		Omissio	n	
Other Source				Requirement(s)	Reason	Explanation	
Economic perfor	mance						
GRI 201:	201-1 Direct	Financial Capital- Economic	60				
Economic	economic value	Value Generated					
Performance	generated and						
2016	distributed						
	201-2 Financial	Stakeholder Engagement	48				
	implications and	Materiality Assessment	52				
	other risks and	BRSR (Section A- 26)	230				
	opportunities due to						
	climate change						
	201-3 Defined	BRSR (Principle 3- Essential	254				
	benefit plan	Indicator-2)					
	obligations and other						
	retirement plans						
Market Presence	-						
GRI 202: Market	202-1 Ratios of	Human Capital- Employee	84				
Presence 2016	standard entry level	Compensation	267, 268				
	wage by gender compared to local	BRSR (Principle 5- Essential					
	minimum wage	Indicator-2, 3)					
Procurement Pra	-						
GRI 204:	204-1 Proportion of	Social and Relationship	120				
Procurement	spending on local	Capital - Supporting	290				
Practices 2016	suppliers	Regional Suppliers					
		BRSR (Principle 8- Essential					
		Indicator-4)					
Anti Corruption							
GRI 205: Anti-	205-1 Operations	Financial Capital - Business	63				
corruption 2016	assessed for risks	Ethics and Anti-corruption					
	related to corruption						
	205-2	Financial Capital - Business	63				
	Communication and	Ethics and Anti-corruption	244				
	training about anti-	BRSR (Principle 1- Essential					
	corruption policies	Indicator-3)					
	and procedures						
	205-3 Confirmed	Financial Capital- Business	63				
	incidents of	Ethics and Anti-corruption	245				
	corruption and actions taken	BRSR (Principle 1 - Essential Indicator - 5 and 7)					
Тах		inulcalor - 5 and 7)					
	00714	Financial Co. 11 J. T.	/ 1				
GRI 207: Tax 2019	207-1 Approach	Financial Capital - Tax Stratogy	61 106				
2019	to tax	Strategy Corporate Governance	196				

CENTURY TEXTILES AND INDUSTRIES LIMITED

Statement of use	•	Century Textiles and Industries Limited (CTIL) has reported in accordance with the GRI Standards for the period 1 st April, 2023 to 31 st March, 2024.					
GRI 1 used		GRI 1: Foundation 2021					
GRI Standard/	Disclosure	Location	Page No.		Omission		
Other Source				Requirement(s)	Reason	Explanation	
	207-2 Tax governance, control, and risk management	Financial Capital - Tax Strategy Corporate Governance Report	61 196				
	207-3 Stakeholder engagement and management of concerns related to tax	Financial Capital - Tax Strategy Corporate Governance Report	61 196				
Materials							
GRI 301: Materials 2016	301-1 Materials used by weight or volume	Natural Capital - Responsible Material Consumption	107				
	301-2 Recycled input materials used	Natural Capital - Responsible Material Consumption BRSR (Principle 2 - Leadership Indicator - 3)	107 250				
	301-3 Reclaimed products and their packaging materials	Natural Capital - Responsible Material Consumption BRSR (Principle 2 - Leadership Indicator - 4)	107 251				
Energy							
GRI 302: Energy 2016	302-1 Energy consumption within the organisation	Natural Capital - CTIL Energy Consumption Trends BRSR (Principle 6 - Essential Indicator - 1)	100 273				
	302-2 Energy consumption outside of the organisation	-	-	302-2 (a, b, c)	Information unavailable/ incomplete	CTIL is currently not tracking energy consumption outside the organisation. The Company is in process of implementing measures to track the same.	

Corporate Overview

Statutory Reports

Financial Statements

Statement of use	•	Century Textiles and Industries Limited (CTIL) has reported in accordance with the GRI Standards for the period 1 st April, 2023 to 31 st March, 2024.						
GRI 1 used		GRI 1: Foundation 2021						
GRI Standard/	Disclosure	Location	Page No.		Omissio	n		
Other Source				Requirement(s)	Reason	Explanation		
	302-3 Energy intensity	Natural Capital - CTIL Energy Intensity BRSR (Principle 6 - Essential Indicator - 1)	100 273					
	302-4 Reduction of energy consumption	Natural Capital - Energy Efficiency	100					
	302-5 Reductions in energy requirements of products and services	-	-	302-5 (a, b, c)	Not applicable	CTIL has excluded this indicator from the content index due to the inapplicability or lack of relevance to the products or services of CTIL. The excluded indicator do not significantly impact the overall understanding of the sustainability performance of CTIL.		
Water and efflue	ents							
GRI 303: Water and Effluents 2018	303-1 Interactions with water as a shared resource	Natural Capital - Effective Water Stewardship	108					
	303-2 Management of water discharge- related impacts	Natural Capital - Water Discharge	111					
	303-3 Water withdrawal	Natural Capital - Water Management at CTIL BRSR (Principle 6 - Essential Indicator - 3)	109 274					
	303-4 Water discharge	Natural Capital - Water Discharge BRSR (Principle 6 - Essential Indicator - 4)	111 275					
	303-5 Water consumption	Natural Capital - Water Management at CTIL BRSR (Principle 6 - Essential Indicator - 3)	109 274					

CENTURY TEXTILES AND INDUSTRIES LIMITED

Statement of use	e	Century Textiles and Industries Limited (CTIL) has reported in accordance with the GRI Standards for the period 1 st April, 2023 to 31 st March, 2024.						
GRI 1 used		GRI 1: Foundation 2021						
GRI Standard/	Disclosure	Location	Page No.		Omission			
Other Source				Requirement(s)	Reason	Explanation		
Biodiversity								
GRI 304: Biodiversity 2016	304-1 Operational sites owned, leased, managed in, or adjacent to, protected areas and areas of high biodiversity value outside protected areas	Natural Capital - Nurturing Biodiversity BRSR (Principle 6 - Essential Indicator - 11)	112 279					
	304-2 Significant impacts of activities, products and services on biodiversity	Natural Capital - Nurturing Biodiversity	112					
	304-3 Habitats protected or restored	Natural Capital - Nurturing Biodiversity	112					
	304-4 IUCN Red List species and national conservation list species with habitats in areas affected by operations	Natural Capital - Nurturing Biodiversity	112					
Emissions								
GRI 305: Emissions 2016	305-1 Direct (Scope 1) GHG emissions	Natural Capital - Emission Reduction BRSR (Principle 6 - Essential Indicator - 7)	104 276					
	305-2 Energy indirect (Scope 2) GHG emissions	Natural Capital - Emission Reduction BRSR (Principle 6 - Essential Indicator - 7)	104 276					
	305-3 Other indirect (Scope 3) GHG emissions	-	-	305-3 (a, b, c, d, e, f, g)	Information unavailable/ incomplete	CTIL is currently not tracking Scope 3 emissions. The Company is in process of implementing measures to track th same.		
	305-4 GHG emissions intensity	Natural Capital - Emission Reduction BRSR (Principle 6 - Essential Indicator - 7)	104 276					

Statutory Reports

Financial Statements

Statement of use	2	Century Textiles and Industries Limited (CTIL) has reported in accordance with the GRI Standards for the period 1 st April, 2023 to 31 st March, 2024.					
GRI 1 used		GRI 1: Foundation 2021					
GRI Standard/	Disclosure	Location	Page No.	Omission			
Other Source				Requirement(s)	Reason	Explanation	
	305-5 Reduction of GHG emissions	Natural Capital - Emission Reduction BRSR (Principle 6 - Essential Indicator - 7)	104 276				
	305-6 Emissions of ozone-depleting substances (ODS)	Natural Capital - Emission Reduction	104				
	305-7 Nitrogen oxides (NOx), sulfur oxides (SOx), and other significant air emissions	Natural Capital - Emissions other than GHG Emission BRSR (Principle 6 - Essential Indicator - 6)	105 276				
Waste							
GRI 306: Waste 2020	306-1 Waste generation and significant waste- related impacts	Natural Capital - Efficient Waste Management BRSR (Principle 6 - Essential Indicator - 10)	106 279				
	306-2 Management of significant waste- related impacts	Natural Capital - Efficient Waste Management BRSR (Principle 6 - Essential Indicator - 10)	106 279				
	306-3 Waste generated	Natural Capital -Waste Generation by CTIL BRSR (Principle 6 - Essential Indicator - 9)	106 277				
	306-4 Waste diverted from disposal	Natural Capital - Waste Generation by CTIL, Waste Management Journey: Divergence and Disposal BRSR (Principle 6 - Essential Indicator - 9)	106 277				
	306-5 Waste directed to disposal	Natural Capital - Waste Generation by CTIL, Waste Management Journey: Divergence and Disposal BRSR (Principle 6 - Essential Indicator - 9)	106 277				
Supplier enviror	nmental assessment						
GRI 308: Supplier Environmental Assessment 2016	308-1 New suppliers that were screened using environmental criteria	Social and Relationship Capital- Sustainable Procurement BRSR (Principle 2- Essential Indicator - 2, Principle 6 - Leadership Indicator - 7)	119 249, 285				

CENTURY TEXTILES AND INDUSTRIES LIMITED

Statement of use	•	Century Textiles and Indu Standards for the period				dance with the GRI
GRI 1 used		GRI 1: Foundation 2021				
GRI Standard/	Disclosure	Location	Page No.		Omissio	on
Other Source				Requirement(s)	Reason	Explanation
	308-2 Negative environmental impacts in the supply chain and actions taken	BRSR (Principle 6 - Leadership Indicator - 7)	285			
Employment						
GRI 401: Employment 2016	401-1 New employee hires and employee turnover	Human Capital - Workforce Composition and Workforce Diversity BRSR (Section A-22)	82 226			
	401-2 Benefits provided to full-time employees that are not provided to temporary or part- time employees	Human Capital - Employee Retention Strategies BRSR (Principle 3 - Essential Indicator - 1)	94 253			
	401-3 Parental leave	Human Capital - Employee Health, wellness, and Safety BRSR (Principle 3 - Essential Indicator - 5)	88			
Occupational he	alth and safety					
GRI 403: Occupational Health and Safety 2018	403-1 Occupational health and safety management system	Human Capital - Employee Health, wellness, and Safety BRSR (Principle 3 - Essential Indicator - 10-a)	88 257			
	403-2 Hazard identification, risk assessment, and incident investigation	Human Capital - Identifying Risks and Hazards BRSR (Principle 3 - Essential Indicator - 10-b)	90 257			
	403-3 Occupational health services	Human Capital - Employee Health, wellness, and Safety	88			
	403-4 Worker participation, consultation, and communication on occupational health and safety	Human Capital - Worker Participation and Consultation for Occupational Health and Safety	91			
	403-5 Worker training on occupational health and safety	Human Capital - Skill Development and Training BRSR (Principle 3 - Essential Indicator - 8)	85 256			

Statutory Reports

Statement of use	•	Century Textiles and Indu Standards for the period				ance with the GRI
GRI 1 used		GRI 1: Foundation 2021				
GRI Standard/	Disclosure	Location	Page No.		Omissio	1
Other Source				Requirement(s)	Reason	Explanation
	403-6 Promotion of worker health	Human Capital - Employee Health, wellness, and Safety BRSR (Principle 3 - Essential Indicator - 10-d, 12)	82 258, 259			
	403-7 Prevention and mitigation of occupational health and safety impacts directly linked by business relationships	Human Capital - Promoting a Safe and Healthy Workplace BRSR (Principle 3 - Essential Indicator - 10, 15)	93 257, 259			
	403-8 Workers covered by an occupational health and safety management system	Human Capital - Employee Health, Wellness and Safety	82			
	403-9 Work-related injuries	Human Capital - Identifying Risks and Hazards BRSR (Principle 3 - Essential Indicator - 11)	90 258			
	403-10 Work-related ill health	Human Capital - Identifying Risks and Hazards BRSR (Principle 3 - Essential Indicator - 11)	90 258			
raining and edu	ucation					
GRI 404: raining and Education 2016	404-1 Average hours of training per year per employee	Human Capital- Skill Development and Training	85			
	404-2 Programs for upgrading employee skills and transition assistance programs	Human Capital - Skill Development and Training BRSR (Principle 3 - Essential Indicator - 8)	85 256			
	404-3 Percentage of employees receiving regular performance and career development reviews	Human Capital - Performance Evaluation at CTIL BRSR (Principle 3 - Essential Indicator - 9)	95 257			
Diversity and eq	ual opportunity					
GRI 405: Diversity and Equal Opportunity 2016	405-1 Diversity of governance bodies and employees	Human Capital - Diversity, Equity, and Inclusion BRSR (Section A-21, 20)	84 225			

CENTURY TEXTILES AND INDUSTRIES LIMITED

Statement of use	•	Century Textiles and Industries Limited (CTIL) has reported in accordance with the GRI Standards for the period 1 st April, 2023 to 31 st March, 2024.					
GRI 1 used		GRI 1: Foundation 2021					
GRI Standard/	Disclosure	Location	Page No.	Omission			
Other Source				Requirement(s)	Reason	Explanation	
	405-2 Ratio of basic salary and remuneration of women to men	Human Capital - Diversity, Equity, and Inclusion BRSR (Principle 5 - Essential Indicator - 3)	84 268				
Non-discriminati	on						
GRI 406: Non- discrimination 2016	406-1 Incidents of discrimination and corrective actions taken	Social and Relationship Capital - Upholding Human Rights BRSR (Principle 5 - Essential Indicator - 6)	121 269				
Child Labor							
GRI 408: Child Labour	408-1 Operations and suppliers at significant risk for incidents of child labor	BRSR (Principle 5 - Essential Indicator - 10, Leadership Indicator - 4)	270, 271				
Forced or Comp	ulsory Labor						
GRI 409: Forced or Compulsory Labour	409-1 Operations and suppliers at significant risk for incidents of forced or compulsory labor	Social and Relationship Capital - Upholding Human Rights BRSR (Principle 5 - Essential Indicator - 10, Leadership Indicator - 4)	121 270, 271				
Security Practice	es						
GRI 410: Security Practices 2016	410-1 Security personnel trained in human rights policies or procedures	Human Capital - Skill Development and Training	86				
Local communiti	es						
GRI 413: Local Communities 2016	413-1 Operations with local community engagement, impact assessments, and development programs	Social and Relationship Capital - Forging Connections, Catalyzing Change: A Commitment to Social Responsibility	116				
	413-2 Operations with significant actual and potential negative impacts on local communities	Social and Relationship Capital - Forging Connections, Catalyzing Change: A Commitment to Social Responsibility	116				
Supplier social a	assessment						
GRI 414: Supplier Social Assessment 2016	414-1 New suppliers that were screened using social criteria	Social and Relationship Capital - Sustainable Procurement	119				

Statutory Reports

Financial Statements

Statement of use		Century Textiles and Indu Standards for the period				lance with the GRI	
GRI 1 used		GRI 1: Foundation 2021					
GRI Standard/	Disclosure	Location	Page No.		Omission		
Other Source				Requirement(s)	Reason	Explanation	
	414-2 Negative social impacts in the supply chain and actions taken	BRSR (Principle 3 - Leadership Indicator - 5, 6)	261				
Customer health	and safety						
GRI 416: Customer Health and Safety 2016	416-1 Assessment of the health and safety impacts of product and service categories	Social and Relationship Capital - Enhancing Customer Experience BRSR (Principle 9 - Leadership Indicator - 2)	122 297				
	416-2 Incidents of non-compliance concerning the health and safety impacts of products and services	Social and Relationship Capital - Enhancing Customer Experience BRSR (Principle 3 - Essential Indicator - 6)	122 255				
Marketing and la	abeling						
GRI 417: Marketing and Labeling 2016	417-1 Requirements for product and service information and labeling	Social and Relationship Capital - Enhancing Customer Experience BRSR (Principle 9 - Essential Indicator - 2)	122 295				
	417-2 Incidents of non-compliance concerning product and service information and labeling	Social and Relationship Capital - Enhancing Customer Experience BRSR (Principle 9 - Essential Indicator - 3)	122 296				
	417-3 Incidents of non-compliance concerning marketing communications	BRSR (Principle 9 - Essential Indicator - 3 and 6)	296				
Customer privac	у						
GRI 418: Customer Privacy 2016	418-1 Substantiated complaints concerning breaches of customer privacy and losses of customer data	Social and Relationship Capital - Enhancing Customer Experience BRSR (Principle 9 - Essential Indicator - 3 and 7)	122 296				

UN SDG Linkages



 Social and Relationship Capital



- Human Capital
- Social and Relationship Capital



- Human Capital
- Social and
 Relationship Capital



- Manufacturing Capital
- Natural Capital
- Intellectual Capital



 Social and Relationship Capital



- Human Capital
- Social and Relationship Capital



- Natural Capital
- Social and Relationship Capital
- Intellectual Capital



- Financial Capital
- Manufacturing Capital
- Human Capital
- Natural Capital
- Social and Relationship Capital
- Intellectual Capital





- Financial Capital
- Manufacturing Capital
- Natural Capital
- Intellectual Capital



- Financial Capital
- Manufacturing Capital
- Natural Capital
- Social and Relationship Capital
- Intellectual Capital



- Manufacturing Capital
- Natural Capital



0

Natural Capital



- Financial Capital
- Human Capital
- Social and Relationship Capital



- Financial Capital
- Manufacturing Capital
- Natural Capital
- Intellectual Capital



Natural Capital



- Financial Capital
- Natural Capital

Glossary of Abbreviations

ЗR	Reduce, Reuse, Recycle
ABG	Aditya Birla Group
AED	Automated External Defibrillator
AI	Artificial intelligence
AR	Augmented Reality
ASTM	American Society for Testing and Materials
AWOO	A World of Opportunity
BBS	Behaviour-Based Safety
BBSO	Behaviour-Based Safety Observation
BIM	Building Information Modelling
BOD	Biochemical Oxygen Demand
BoDs	Board of Directors
BRSR	Business Responsibility and Sustainability Reporting
C&D	Construction and Demolition
CEA	Central Electricity Authority
CEO	Chief Executive Officer
CFO	Chief Financial Officer
CIDC	Construction Industry Development Council
CMG	Compressed Methane Gas
COD	Chemical Oxygen Demand
CSAT	Customer Satisfaction Score
CRM	Customer Relationship Management
CSR	Corporate Social Responsibility
CTIL	Century Textiles and Industries Limited
DAC	Development Assistance Centre
DCS	Distributed Control Systems
DNA	Deoxyribonucleic Acid
EBITDA	Earnings Before Interest, Taxes, Depreciation, and Amortisation
ECF	Elemental Chlorine Free
EMS	Environmental Management Systems

ERM	Enterprise Risk Management
ERP	Enterprise Resource Planning
ESG	Environmental, Social, and Governance
ESP	Electrostatic Precipitators
ETP	Effluent Treatment Plant
FBB	Folding Box Board
FDA	Food and Drug Administration
FMCG	Fast-moving consumer goods
FRI	Forest Research Institute
FSC	Forest Stewardship Council
FSSAI	Food Safety and Standards Authority of India
GGBS	Ground Granulated Blast Furnace Slag
GHG	Greenhouse gas
GRESB	Global Real Estate Sustainability Benchmark
GRI	Global Reporting Initiative
HIRA	Hazard Identification and Risk Assessment
HO	Head Office
HoDs	Head of the Departments
HSD	High-Speed Diesel
IFC	
	International Finance Corporation
IFRS	International Financial Reporting Standards Foundation
IGBC	India Green Building Council
INR	Indian Rupee
IoT	Internet of Things
IPCC	Intergovernmental Panel on Climate Change
IRO	Investor Relations Officers
ISSB	International Sustainability Standards Board
ISO	International Organisation for Standardisation
ITBP	Indo Tibetan Border Force
IUCN	International Union for Conservation of Nature

JSA	Job Safety Analysis
KLD	Kilo Litre per day
KMPs	Key Managerial Personnel
KPI	Key Performance Indicator
L&D	Learning and Development
LEED	Leadership in Energy and Environmental Design
LOTO	Lockout Tagout
LPG	Liquefied Petroleum Gas
MICR	Magnetic Ink Character
MMR	Mumbai Metropolitan Area
MMRD	Mumbai Metropolitan Region Development
MSCI	Morgan Stanley Capital International
MSME	Micro, Small, and Medium Enterprises
MT	Metric Ton
NCR	National Capital Region
NGRBC	National Guidelines on Responsible Business Conduct
NGO	Non-Governmental Organisation
NOx	Nitrogen Oxides
NPS	Net Promoter Score
OBA	Optical Brightener Agent
OEM	Original Equipment Manufacturer
OGR	Oil and Grease Resistant
OHS	Occupational Health and Safety
OHSMS	Occupational Health and Safety Management System
OPS	One-point Lessons
PAT	Performance, Achieve and Trade
PCC	Precipitated Calcium Carbonate
PF	Provident Fund
PM	Particulate Matter
РМС	Project Management Consultancy

PPE	Personal Protective Equipment
PQCDESIM	Productivity, Quality, Cost, Delivery, Environment, Safety, Innovation, and Moral
QA	Quality Assurance
QC	Quality Control
QMS	Quality Management Systems
RCC	Reinforced Cement Concrete
RCS	Recycled Claim Standard
R&D	Research and development
RERA	Real Estate Regulatory Authority
RPA	Robotic Process Automation
SAP	Systems, Applications & Products in Data Processing
SASB	Sustainability Accounting Standards Board
SBB	Solid Bleached Board
SBS	Solid Bleached Sulphate
SCM	Supplementary Cementitious Material
SDGs	Sustainable Development Goals
SDM	Sub-Divisional Magistrate
SEBI	Securities and Exchange Board of India
SOP	Standard Operating Procedure
SOx	Sulphur Oxides
STP	Sewage Treatment Plant
UASB	Upflow Anaerobic Sludge Blanket
VOC	Volatile Organic Compound
VR	Virtual Reality
WCM	World Class Manufacturing
YOY	Year-on-year
ZLD	Zero Liquid Discharge

Independent Assurance Statement

Independent Assurance Statement

To the Directors and Management Century Textiles and Industries Limited, Century Bhavan, Dr. Annie Besant Road, Worli, Mumbai-400 030, India.

Century Textiles and Industries Limited (hereafter 'CTIL') commissioned TUV India Private Limited (TUVI) to conduct independent external assurance of non-financial information (Essential and Leadership Indicators) disclosed in CTIL's Business Responsibility and Sustainability Report (hereinafter 'the BRSR') as well ESG report ((hereinafter 'the IR') as per GRI standards for the period April 01, 2023 to March 31, 2024. The BRSR is based on the National Guidelines on Responsible Business Conduct (NGRBC), SEBI circular: SEBI/H0/CFD/CMD-2/P/CIR/2021/562, dated 10/05/2021 pertaining to Business Responsibility and Sustainability Report (BRSR) requirement.

Management's Responsibility

CTIL developed the BRSR's content. CTIL management is responsible for identifying materiality, related sustainability issues along with the "Essential and Leadership" indicators, carrying out the collection, analysis, and disclosure of the information presented in the BRSR (web-based and print forms) and ESG report as per GRI Standards, including website maintenance, integrity, and for ensuring its quality and accuracy in reference with the applied criteria stated in the BRSR, such that it's free of intended or unintended material misstatements. CTIL will be responsible for archiving and reproducing the disclosed data to the stakeholders upon request.

Scope and Boundary

The scope of work includes the assurance of the following non-financial performance - Essential and Leadership Indicators disclosed in the BRSR and IR. In particular, the assurance engagement included the following:

- i. Verification of the application of the Report content, and principles as mentioned in the Global Reporting Initiative (GRI)
- Standards, and the quality of information presented in the Report over the reporting period;
- i. Verification of the reliability of the GRI Standards Disclosure on environmental and social topics;
- iii. Confirmation of the fulfilment of the GRI Standards;
- iv. Review of General Disclosure, Management & Process and the disclosures against all 09 BRSR principles submitted by CTIL;
- v. Review of the quality of information;
- vi. Review of evidence (on a sample basis) for identified non-financial indicators.

TUVI has verified the below Essential and Leadership Indicators disclosed in the BRSR

Principles	Essential Indicators	Leadership Indicators
Principle 1: Businesses should conduct and govern themselves with integrity, and in a manner that is Ethical, Transparent and Accountable.	1,2,3,4,5,6,7	1, 2
Principle 2: Businesses should provide goods and services in a manner that is sustainable and safe.	1,2,3,4	1,2, 3, 4, 5
Principle 3: Businesses should respect and promote the well-being of all employees, including those in their value chains.	1,2,3,4,5,6,7,8,9,10,11 ,12, 13,14,15	1,2,3, 5, 6
Principle 4: Businesses should respect the interests of and be responsive to all its stakeholders.	1,2	1,2,3
Principle 5: Businesses should respect and promote human rights.	1,2,3,4,5,6,7,8,9,10,	1,3, 4,
Principle 6: Businesses should respect and make efforts to protect and restore the environment.	1,2,3,4,5,6,7,8,9,10,1 2, 13	1,,4, 5, 6,7
Principle 7: Businesses, when engaging in influencing public and regulatory policy, should do so in a manner that is responsible and transparent.	1,2	1
Principle 8: Businesses should promote inclusive growth and equitable development.	3,4,5	1,2,3,6
Principle 9: Businesses should engage with and provide value to their consumers in a responsible manner	1,3,5,6,7	1,2

TUVI has verified the below-mentioned GRI disclosures given in the Report 'Limited Level' assurance engagement in-line with ISAE 3000 (Revised) Standard:

Topic	Indicator	GRI Disclosure
Water & Effluents	Water withdrawa	303-3
	Water discharge	303-4
	Water consumption	303-5
Waste	Waste Generated	306-3

www.tuv-nord.com/in

TÜV®

TUVINDIA

Topic	Indicator	GRI Disclosure
	Waste diverted from disposal	306-4
	Waste directed to disposal	306-5
Emissions	Direct (Scope 1) GHG emissions	305-1
	Energy indirect (Scope 2) GHG emissions	305-2
	GHG emissions intensity	305-4
	Nitrogen Oxides (NOx), sulphur oxides (SOx), and other significant air emissions	305-7
Energy	Energy consumption within the organization	302-1
	Energy Intensity	302-3
Occupational Health	Occupational health and safety management system	403-1
and	Worker participation, consultation, and communication on occupational health and safety	403-4
Safety	Workers covered by an occupational health and safety management system	403-8
	Work-related injuries	403-9
	Work-related ill health	403-10
Employment	New Employee Hire & Turnover Details	401-1
	Benefits provided to full-time employees that are not provided to temporary or part-time employees	401-2
	Parental leaves	401-3
Fraining and	Average hours of training per year per employee	404-1
Education	Programs for upgrading employee skills and transition assistance programs	404-2
	Percentage of employees receiving regular performance and career development reviews	404-3
Local communities	Operations with local community engagement, impact assessments, and development programs	413-1

The reporting boundaries for the above topics include Century Textiles and Industries Limited (CTIL) and its three business segments, Pulp and Paper, Textiles, and its wholly owned subsidiary, Birla Estates Private Limited. An on-site verification was conducted at CTIL Corporate Office, site locations from 14th May 2024 to 17th May 2024.

The onsite visit was conducted at in the month of May 2024 for the below locations:

- Birla Estates Private Ltd, Birla Aurora, Century Bhavan, Dr. Annie Besant Road, Worli, Mumbai-400 030, Maharashtra, India for dates 14th May 2024 to 15th May 2024
- 2. Century Pulp and Paper, Lalkuan, Uttarakhand for dates 16th May 2024 to 17th May 2024.

Limitations

TUVI did not perform any assurance procedures on the prospective information disclosed in the report, including targets, expectations, and ambitions. Consequently, TUVI draws no conclusion on the prospective information. During the assurance process, TUVI did not come across any limitations to the agreed scope of the assurance engagement. TUVI didn't verified any ESG goals and claim through this assignment. TUVI is contracted by the CTIL and answerable to the CTIL's management only. TUVI verified the data on a sample basis; the responsibility for the authenticity of the data entirely lies with CTIL.

Our Responsibility

TUVI's responsibility in relation to this engagement was to perform a limited level of BRSR and GRI assurance and to express a conclusion based on the work performed. Our engagement did not include an assessment of the adequacy or the effectiveness of CTIL's strategy or management of ESG-related issues or the sufficiency of the report against BRSR reporting principles, and other than those mentioned in the scope of the assurance. TUVI's responsibility regarding this verification is in in reference to the agreed scope of work which includes non-financial quantitative and qualitative information (KPIs) disclosed by CTIL. Reporting Organization is responsible for archiving the related data for a reasonable time period. The intended users of this assurance statement are the management of 'CTIL'. This assurance engagement is based on the assumption that the data and information provided to TUV by CTIL are complete and true. TUVI expressly disclaims any liability or co-responsibility 1) for any decision a person or entity would make based on the assurance statement and 2) for any damages in case of erroneous data is reported. This assurance engagement is based on the at and information provided to TUVI by CTIL are complete and the assurance statement and 2) for any damages in case of erroneous data is reported. This assurance engagement is based on the at and information provided to TUVI by CTIL are complete and the assurance statement and 2) for any damages in case of erroneous data is reported. This assurance engagement is based on the assurance engagement are the management is based on the assurance engagement and the data and information provided to TUVI by CTIL are complete and the assurance engagement and the data and information provided to TUVI by CTIL are complete and the exception.

Verification Methodology

During the assurance engagement, TUVI adopted a risk-based approach, focusing on verification efforts with respect to disclosures. TUVI has verified the disclosures and assessed the robustness of the underlying data management system, information flows, and controls. In doing so:

- TUVI examined and reviewed the documents, data, and other information made available by CTIL for Essential and Leadership Indicators (non-financial disclosures) non-financial Essential and Leadership Indicators (non-financial disclosures);
- ii. TUVI reviewed the adherence to reporting requirements of "BRSR" and GRI.
- TUVI conducted interviews with key representatives, including data owners and decision- makers from different functions of CTIL;
- iv. TUVI reviewed the level of adherence to GRI and BRSR reporting principles;
- v. TUVI examined and reviewed the documents, data (on sample basis) and other information made available by CTIL for

www.tuv-nord.com/in

TÜV®

the reported disclosures including the Management Approach and performance disclosure.

vi. TUVI performed sample-based reviews of the mechanisms for implementing the sustainability-related policies and data management (qualitative and qualitative)

The GRI Report was evaluated against the following criteria:

Adherence to the principles of Stakeholder inclusiveness, Materiality, Responsiveness, Completeness, Neutrality, Relevance, Sustainability context, Accuracy, Reliability, Comparability, Clarity and Timeliness; as prescribed in the GRI Standards and ISAE 3000 (Revised) Standard;

During the assurance engagement, TUVI adopted a risk-based approach, focused on verification efforts on the issues of high material relevance to CTIL business and its stakeholders. TUVI has verified the statements and claims made in the Report and assessed the robustness of the underlying data management system, information flows and controls. In doing so:

- TUVI reviewed the approach adopted by CTIL for the stakeholder engagement and materiality determination process. TUVI conducted the interviews of internal stakeholder engagement to verify the qualitative statements made in the Report;
- TUVI verified the ESG-related statements and claims made in the Report and assessed the robustness of the data management system, information flow and controls;
- TUVI examined and reviewed the documents, data and other information made available by CTIL Limited for the reported disclosures including the disclosure on Management Approach and performance disclosures;
- 4) TUVI conducted interviews with key representatives including data owners and decision-makers from different functions of the CTIL during the remote assessments
- TUVI performed sample-based reviews of the mechanisms for implementing the ESG related policies, as described in CTIL Report;
- 6) TUVI verified sample-based checks of the processes for generating, gathering and managing the quantitative data and qualitative information included in the Report for the reporting period.

Opportunities for Improvement

The following are the opportunities for improvement reported to CTIL. However, they are generally consistent with CTIL management's objectives and programs:

- CTIL may further strengthen its internal ESG performance by opting a smart data management system and compliment the same with periodic internal data and performance reviews;
- ii. CTIL may implement a robust waste management system.
- iii. CTIL may work towards Zero Liquid Discharge.

Our Conclusion

BRSR:

In our opinion, based on the scope of this assurance engagement, the disclosures on BRSR essential indicator performance reported in the BRSR report along with the referenced information provides a fair representation of the material topics, related strategies, and meets the general content and quality requirements of the BRSR.

Disclosures: TUVI is of the opinion that the reported disclosures generally meet the BRSR requirements. CTIL refers to general disclosure to report contextual information about CTIL, while the Management & Process disclosures the management approach for each indicator (Essential and Leadership).

Limited Assurance Conclusion: Based on the procedures we have performed; nothing has come to our attention that causes us to believe that the information subject to the limited assurance engagement was not prepared in all material respects. TUVI

found the information to be reliable in all principles, with regards to the reporting criteria of the BRSR.

Report complies with the below requirements

- a. Governance, leadership and oversight: The messages of top management, business model to promote inclusive growth and equitable development, action and strategies, focus on products, risk management, protection and restoration of environment, and priorities are disclosed appropriately.
- b. Connectivity of information: CTIL discloses various principles and their inter-relatedness and dependencies with factors that affect the organization's ability to create value over the time.
- c. Stakeholder responsiveness: The Report covers mechanisms of communication with key stakeholders to identify major concerns and associated strategies. The BRSR provides insights into the organization's relationships (nature and quality) with its key stakeholders. In addition, the BRSR provides a fair representation of the extent to which the organization understands, takes into account and responds to the legitimate needs and interests of key stakeholders.
- d. Materiality: The materiality assessment process has been carried out to arrive the material issues. The materiality assessment process has been carried out already during GRI reporting, based on the requirements of "GRI".

www.tuv-nord.com/in

TÜV®

e. Conciseness: The Report reproduces the requisite information and communicates clear information in as few words as possible. The disclosures are expressed briefly and to the point sentences, graphs, pictorial and tabular representation are applied. At the same time, due care is taken to maintain continuity of information flow in the BRSR.

Corporate Overview

- f. Reliability and completeness: CTIL has established internal data aggregation and evaluation systems to derive the performance. The reported data is duly verified and authenticated by CTIL. The majority of the data and information was verified by TUVI's assurance team (on sample basis) during the assessment of the BRSR and found to be fairly accurate. All data, is reported transparently, in a neutral tone and without material error.
- g. Consistency and comparability: The information in the Report is presented on an annual basis in a reliable and complete manner. Thus, the principle of consistency and comparability is established.

This assurance statement has been prepared in reference with the terms of our engagement and ISAE 3000 (revised) requirements

Independence: TUVI follows IESBA (International Ethics Standards Board for Accountants) Code which, adopts a threats and safeguards approach to independence. It is confirmed that the Assurance Team is selected to avoid situations of self-interest, self-review, advocacy and familiarity. The Assessment Team was safeguarded from any type of intimidation.

Quality control: The Assurance Team complies with the Code of Ethics for Professional Accountants issued by the IESBA, which includes independence and other requirements founded on fundamental principles of integrity, objectivity, professional competence and due care, confidentiality and professional behaviour. In reference with International Standard on Quality Control, TUVI maintains a comprehensive system of quality control including documented policies and procedures regarding compliance with ethical requirements, professional standards and applicable legal and regulatory requirements.

GRI Report:

In our opinion, based on the scope of this assurance engagement, the "disclosures on ESG performance" and reference information provide a fair representation of the material topics, related strategies, and meets the general content and quality requirements of the GRI Standards.

CTIL appropriately discloses the KPI's and actions that focus on the creation of value over the short, medium and long term. The selected KPI's disclosures by CTIL are fairly represented. On the basis of the procedures we have performed, nothing has come to our attention that causes us to believe that the information subject to the limited level of assurance engagement was not prepared, in identified ESG information is not reliable in all material respects, with regards to the reporting criteria.

TUVI did not perform any assurance of procedures on the prospective information, such as targets, expectations, and ambitions, disclosed in the ESG information. Consequently, TUVI draws no conclusion on the prospective information. This assurance statement has been prepared in reference with the terms of our engagement.

Disclosures: TUVI is of the opinion that the reported disclosures generally meet the GRI Standards reporting requirements. CTIL refers to general disclosure to Report contextual information about CTIL, while the 'Management Approach' is discussed to Report the management approach for each material topic.

Universal Standard: CTIL followed GRI 1: Foundation 2021: Requirements and principles for using the GRI Standards; GRI 2: General Disclosures 2021: Disclosures about the reporting organization. General Disclosures were followed when reporting information about an organization's profile, strategy, ethics and integrity, governance, stakeholder engagement practices, and reporting process. and GRI 3: Material Topics 2021: Disclosures and guidance about the organization's material topics. GRI3 was selected for Management's Approach on reporting information about how an organization manages a material topic.

TUVI is of the opinion that this report has been prepared in reference with the GRI Standards.

Topic Specific Standard: 300 series (Environmental topics), and 400 series (Social topics); These Topic- specific Standards were used to Report information on the organization's impacts related to environmental and social topics. TUVI is of the opinion that the reported material topics and Topic-specific Standards that CTIL used to prepare its Report are appropriately identified and addressed.

Limited Assurance Conclusion: Based on the procedures we have performed; nothing has come to our attention that causes us to believe that the information subject to the limited assurance engagement was not prepared in all material respects. TUVI found the ESG information to be reliable in all principles, with regards to the reporting criteria of the GRI Standards. Evaluation of the adherence to adherence to GRI Principles along with other contemporary Principles

Stakeholder Inclusiveness: Stakeholder identification and engagement has been carried out by CTIL on a periodic basis to bring out key stakeholder concerns as material topics of significant stakeholders. In our view, the Report meets the requirements.

Sustainability Context: CTIL established the relationship between ESG and organizational strategy within the Report, as well as the context in which disclosures are made. In our view, the Report meets the requirements with regards to the ESG Context.

Materiality: The materiality assessment process has been carried out, based on the requirements of the GRI Standards, considering topics that are internal and external to the CTIL's range of businesses. The Report fairly brings out the aspects and topics (KPI's), and its respective boundaries of the diverse operations of CTIL In our view, the Report meets the requirements. **Responsiveness:** TUVI believes that the responses to the material aspects are fairly articulated in the report, i.e. disclosures on CTIL policies and management systems including governance. In our view, the Report meets the requirements.

www.tuv-nord.com/in



Impact: CTIL communicates its ESG performance through regular, transparent internal and external reporting throughout the year, aligned with BRSR, GRESB, GRI as part of its policy framework that include POSH, ESG, Code of Conduct Policy, Whistle Blower Policy etc. CTIL Reports on ESG performance to Board of Directors, who oversees and monitors the implementation and performance of objectives, as well as progress against goals and targets for addressing ESG related issues. CTIL completed the process of establishing contemporary goals and targets against which performance will be monitored and disclosed periodically.

Completeness: The Report has fairly disclosed the selected non-financial KPI's, as per GRI Standards. In our view, the Report meets the requirements.

Reporting Principles for defining report quality: The majority of the data and information was verified by TUVI's assurance team during the remote assessment and found to be fairly accurate. The disclosures related to ESG issues and performances are reported in a balanced manner and are clear in terms of content and presentation. In our view, the Report meets the requirements

Reliability: The majority of the data and information was verified by TUVI's assurance team and found to be fairly accurate. Some inaccuracies in the data identified during the verification process were found to be attributable to transcription, interpretation and aggregation errors and these errors have been corrected. Therefore, in reference with the GRI Standards and limited level assurance engagement, TUVI concludes that the ESG data and information presented in the Report is fairly reliable and acceptable. In our view, the Report meets the requirements.

Neutrality: The disclosures related to ESG issues and performance are reported in a neutral tone, in terms of content and presentation. In our view, the Report meets the requirements.

Our Assurance Team and Independence

TUVI is an independent, neutral third-party providing sustainability services with qualified environmental and social specialists. TUVI states its independence and impartiality and confirms that there is "No Conflict of Interest" with regard to this assurance engagement. In the reporting year, TUVI did not work with CTIL on any engagement that could compromise the independence or impartiality of our findings, conclusions, and recommendations. TUVI was not involved in the preparation of any content or data included in the BRSR and IR, with the exception of this assurance statement. TUVI maintains complete impartiality towards any individuals interviewed during the assurance engagement.

For and on behalf of TUV India Private Limited

Manojkumar Borekar Product Head – Sustainability Assurance Service TUV India Private Limited



Date: 06/06/2024 Place: Mumbai, India Project Reference No: 8122468161

www.tuv-nord.com/in

TUVNORDGROUP

TÜV[®]

STATUTORY REPORTS

DIRECTORS' REPORT

Dear Shareholders,

We are pleased to present the 127th Annual Report of the Company, accompanied by the audited statement of accounts for the year ended March 31, 2024. As we step into a new world emerging from the Covid pandemic, our Company is navigating through uncertainties stemming from inflationary pressures post-pandemic recovery and the challenges posed by the Ukraine-Russia conflict and the Israel-Hamas war. Despite these challenges, our Company has maintained growth momentum, with improved profitability in the continuing operations for the financial year 2023-24 after accounting for all expenses and interest costs. We remain vigilant, regularly monitoring our business operations, and exerting every effort to ensure the well-being of our staff and workers across all our offices and manufacturing plants.

The summarized financial results are given below.

1. SUMMARISED FINANCIAL RESULTS:

PARTICULARS	Standa		Consolid	(₹ in Crores)
PARTICULARS	2023-24	2022-23	2023-24	2022-23
Continuing Operations	2023 24	2022 23	2023 24	2022 23
Earnings before Exceptional items, Finance Cost, Tax,	882.71	745.29	717.67	593.30
Depreciation and Amortisation and Share of Profit/ (Loss) of				
Joint-Venture (EBITDA)				
Less: Finance Cost	96.42	69.52	35.51	34.22
Profit before Exceptional items, Tax Depreciation and	786.29	675.77	682.16	559.08
Amortisation and Share of Profit / (Loss) of Joint-Venture				
Less: Depreciation and Amortisation expenses	201.34	191.65	209.87	195.93
Profit before Exceptional items, Tax and Share of Profit /	584.95	484.12	472.29	363.15
(Loss) of Joint Venture				
Add: Exceptional item	-	134.21	-	134.21
Profit before Tax and Share of Profit/ (Loss) of Joint Venture	584.95	618.33	472.29	497.36
Less: Share of Profit/(Loss) of Joint Venture	-	-	(22.40)	(1.84)
Profit before tax	584.95	618.33	449.89	495.52
Less/(Add):				
Current Tax	72.29	92.84	117.45	92.84
Deferred Tax	115.11	98.99	27.39	79.54
Deferred tax relating to earlier period	0.19	0.55	0.19	0.55
Profit after tax from continuing operations	397.36	425.95	304.86	322.59
Discontinued Operations				
Add / (Less):				
Loss before tax from discontinued operations	(164.71)	(88.67)	(162.07)	(89.27)
Loss on remeasurement to Net Realisable Value	(214.00)	-	(214.00)	-
Tax (Expense)/ Income of discontinued operations	132.51	31.03	131.59	31.23
Loss from discontinued operations	(246.20)	(57.64)	(244.48)	(58.04)
Net Profit for the year	151.16	368.31	60.38	264.55
Other Comprehensive Income	(1.00)	1.19	(1.40)	0.18
Total Comprehensive Income	150.16	369.50	58.98	264.73
(Gain)/Loss Attributable to Non-Controlling Interest	-	-	(9.85)	7.33
Total Comprehensive Income of the Company Retained Earnings	150.16	369.50	49.13	272.06
Balance brought forward	1958.65	1633.83	1660.95	1433.57
Total comprehensive Income for the year	1958.05	369.50	49.13	272.06
Equity Dividend	(55.23)	(44.68)	(55.23)	(44.68)
Balance carried forward	2053.58	1958.65	1654.85	1660.95

The performance of each business segment of the Company has been comprehensively discussed in the Management Discussion and Analysis Report (forming part of the Annual Report).

2. DIVIDEND:

The Board of Directors has recommended a dividend of 50% i.e., ₹ 5/- (Rupees Five only) per share, of the face value of ₹ 10/- each, for your approval which will be subject to applicable tax in the hands of shareholders. This dividend will be paid when declared by the shareholders, in accordance with law. The aggregate amount of dividend will absorb ₹ 55.85 Crores. Last year the dividend was paid @ 50% subject to applicable tax in the hands of shareholders.

3. TRANSFER TO RESERVES:

The Board of Directors of your Company has decided not to transfer any amount to the General Reserves out of retained earnings, for the year ended 31st March, 2024.

4. SHARE CAPITAL:

The Company's paid-up equity Share Capital remains at ₹ 111.69 Crores as on 31st March, 2024. During the year, the Company has not issued any Shares or Convertible Securities.

5. EXPORTS:

The total exports of the Company amounted to ₹268.94 Crores (Previous year ₹ 306.62 Crores) representing about 6.71% of its turnover from continuing operations.

6. CREDIT RATING:

Your Company has adequate liquidity and a strong balance sheet. CRISIL reaffirmed their credit rating as 'CRISIL AA' / 'CRISIL A1+' respectively for Long-Term and Short-Term financial instruments of the Company. This stands as a testament to your Company's sound financial management and its capacity to fulfill financial obligations promptly.

7. DISCONTINUED OPERATIONS:

a. Birla Century Textile division:

Considering the operational challenges faced by our Company's Textile plant, Birla Century, located in Jhagadia, Bharuch, Gujarat, the Board took decisive action in the early second quarter of 2023-24. It approved the initiation of a restructuring process for our Textile Business Operations at the aforementioned plant. This involved discontinuing the in-house spinning and weaving departments, with subsequent approval for the disposal of plant and machinery, relevant spares, tools, and equipment associated with these departments.

Additionally, a Voluntary Retirement Scheme (VRS) was rolled out at the plant, resulting in a majority of workers from the spinning and weaving departments opting for voluntary retirement. To optimize the utilization of the process house, the Board sanctioned the operation of the plant solely as a process house. Under this arrangement, the plant procures 1,05,000 meters of specialized greige fabrics per day through outsourcing for processing purposes.

These strategic measures have led to a substantial reduction in operating expenses.

Despite vigorous efforts throughout the year to improve the financial performance of the aforementioned plant by adopting an outsourcing model and operating solely as a process house, the Unit continued to grapple with operational losses. This was primarily due to adverse market conditions, characterized by the absence of viable orders that could cover even the operational costs.

In light of these challenges, the Board of Directors convened a meeting on March 22, 2024, to review the operations of the said plant. After careful deliberation, the Board approved the discontinuation of most operations at the

plant, with only minor manufacturing activities and other related tasks, such as supplying Yarn to Birla Advanced Knits Private Limited (a Joint Venture of the Company and Grasim Industries Limited), to be retained.

b. Sale of Century Yarn and Century Denim:

As previously disclosed, the Company had sold and finalized the sale transactions concerning its Century Yarn and Century Denim Units within the Textile Segment, adhering to applicable laws. Despite the Labour Commissioner rejecting an application from a group of workers to raise an Industrial Dispute regarding the sale, the matter took a different turn following the direction of the High Court. Subsequently, the Labour Commissioner initiated a Dispute before the Industrial Tribunal, Madhya Pradesh.

The Company is currently assessing all available legal avenues to contest the aforementioned reference.

8. EXPANSION & MODERNISATION:

a. Pulp and Paper:

As part of technical upgradation and production enhancement, following initiatives have been taken-

• Paper Plant:

Paper Machine-1 (PM1):

A new head box has been installed, and the cooling dryer cylinder replaced with steam dryer cylinder at PM1 for capacity enhancement from 70 tpd to 100 tpd in Cupstock and quality improvement such as Formation and GSM variation.

Paper Machine-3 (PM3):

New LineOmatic A4 Copier Sheeter installed and commissioned on 20th September, 2023 to increase Copier sheeting capacity by 50,000 MT/annum. Apart from copier sheeting capacity increase, not only copier packing quality will be improved but additionally there will be packing cost saving.

Pulp Mill:

Bagasse:

New Meloni filter installed and commissioned in bagasse mill to filter black liquor going to recovery plant.

<u>WPP :</u>

One additional digester is made operational in WPP plant and with this, unbleached pulp production is expected to increase from 90 tpd to 108 tpd.

<u> PGP :</u>

PGP pulp plant was stopped to improve structural safety and for other installations like higher capacity pumps etc. and the same has resumed production in April, 24 as scheduled.

Recovery Plant:

New Evaporator was commissioned in October, 2023 and has started giving results. Firing solids increased from 62% to 70% due to which steam generation increased from 3.1 to 3.28 t/t of black liquor solids.

b. To sustain competitiveness and enhance quality, the Company continues to implement modernization and technological upgrade programs across all its units. Stringent cost-control measures are rigorously enforced across various areas and are subject to regular review. Special attention is dedicated to energy and water conservation efforts.

9. DIRECTORS:

a. Appointment / Reappointment of Directors:

i. Ms. Preeti Vyas (DIN: 02352395) completed her first term of five years as an Independent

Corporate Overview

Financial Statements

DIRECTORS' REPORT (Contd.)

Director of the Company on 31st March, 2024. On recommendation of the Nomination & Remuneration Committee ('NRC') and the Board of Directors, the Shareholders of the Company approved the reappointment of Ms. Vyas on 20th March, 2024 as an Independent Director of the Company for second term of five years commencing from 01st April, 2024 up to 31st March, 2029 (both days inclusive), by way of a special resolution passed through Postal ballot by remote e-voting.

ii. Pursuant to the provisions of Section 152 of the Companies Act, 2013, ('the Act') and Articles of Association of the Company Mr. Kumar Mangalam Birla (DIN: 00012813) retires by rotation, as Director, at the ensuing Annual General Meeting of the Company and being eligible, offers himself for reappointment. A brief profile of Mr. Kumar Mangalam Birla is provided in the Notice of AGM.

The Board recommends his reappointment.

iii. Pursuant to the provisions of Articles of Association of the Company and the Companies Act, 2013, Mr. Sunirmal Talukdar (DIN: 00920608), a Chartered Accountant having specialization and comprehensive experience in various areas such as Strategic and Tactical Planning, Mergers and Acquisitions, Corporate Governance, Project Evaluation & Financing, Equity and Debt Syndication, Internal Control / Audit Compliance, Direct / Indirect and International Taxation, Organizational Restructuring, has been appointed as an Independent Director on the Board of the Company for a period from 24th July, 2024 to 5th December, 2026 and Mr. Pramod Kabra (DIN: 02252403), a Chartered Accountant having vide ranging global experience in Strategy, Finance, Merger & Acquisition, Supply Chain and Innovations, has been appointed as an Independent Director on the Board of the Company w.e.f.

24th July, 2024 for a period of five years. The advantage of their vast experience will be available for the benefit of the Company. The requisite resolutions for approving the appointment of Mr. Sunirmal Talukdar and Mr. Pramod Kabra as Independent Directors of the Company are being placed before the members at the ensuing 127th Annual General Meeting of the Company.

The Board recommends their appointment.

b. Familiarization Program for the Independent Directors:

Throughout the years, the Company has established a robust familiarization process for newly appointed Directors, ensuring they understand their roles and responsibilities in alignment with the requirements of the Companies Act, 2013. This comprehensive process encompasses an overview of the Company's Textiles, Pulp & Paper, and Real Estate businesses, including associated risks and opportunities.

Additionally, Directors receive regular updates on best business practices and industry developments pertaining to the Company's Textiles, Pulp and Paper, and Real Estate segments, ensuring they remain informed and equipped to make informed decisions.

c. Board Evaluation:

Pursuant to the provisions of the Companies Act, 2013 and SEBI (Listing Obligations and Disclosure Requirements) Regulations, 2015 (SEBI LODR Regulations), the Board has carried out an annual performance evaluation of its own performance; that of the Directors individually; as well as the evaluation of the working of its Audit, Nomination & Remuneration, CSR, and other Committees of the Board.

At the Board meeting, a thorough discussion was held on all pertinent factors essential for evaluating the performance of individual Directors, the Board, and its various Committees. A structured questionnaire, in line with SEBI's

circular, was meticulously prepared by the Nomination & Remuneration Committee and recommended to the Board. This questionnaire facilitated the evaluation of the Board, its committees, and individual Directors. Inputs from Directors were considered, covering various aspects of the Board's functioning, including the adequacy of its composition, execution of specific duties, obligations, and governance.

Whilst evaluating the performance of individual Directors, including the Chairman of the Board, parameters such as engagement level, contribution, independence of judgment, knowledge, and perspective for discussion were considered, along with the safeguarding of the Company's interests and those of its minority shareholders.

The evaluation of Independent Directors was carried out by the entire Board, excluding the Director under evaluation, ensuring their independence from management. The performance evaluation of the Chairman and non-independent Directors was conducted by the Independent Directors in a separate meeting. Overall, the Directors expressed satisfaction with the evaluation process.

d. Meetings:

During the year, 8 (eight) Board meetings were convened and held. The details thereof are given in the Corporate Governance Report. The intervening gap between the Meetings was within the period prescribed under the Companies Act, 2013.

10. AWARDS, CERTIFICATES, PRIZES:

Various Divisions/Subsidiary of the Company have received notable awards as mentioned below:

Birla Estates Private Limited (100% subsidiary):

 Birla Tisya, a project in Bengaluru was awarded the "Safety Shield Award" and "Five Golden Stars Award" by National Safety Council, India recognizing exceptional excellence and performance in Occupational Safety and Health (OSH) Management System.

- Birla Niyaara, a project in Mumbai was awarded the winner of prestigious "15th CIDC Vishwakarma Safety Award 2024" for the best HSE practices.
- Birla Navya, a project in Gurugram was Awarded the "Platinum Award" for the Quality Excellence at "Apex India Quality Excellence Award 2023" and the "National EHS Award" in the GSS (Global Safety Summit) powered by World Safety Forum, London.

Birla Century (Textiles Division):

- SEEM National Energy Management Gold Award was successively received 3rd time in a row from Society of Energy Engineers & Managers. This is about improving energy efficiency by any manufacturing facility.
- Greentech Safety Gold Award 2023 by Green Tech Foundation, New Delhi for Safety Excellence.

Century Pulp & Paper Division:

- The Division has received first prize in 114th and 115th "All India Farmers' Fair and Agro-Industrial Exhibition" 2023 and 2024 respectively, organized by and held at G B Pant University of Agriculture & Technology, Pantnagar, Uttrakhand.
- Award for Creativity for plantation activities in 36th Quality Circle Competition conducted by Confederation of Indian Industry (CII) at Rudrapur on 22nd September, 2023.

11. STATUTORY AUDITORS:

S R B C & Co. LLP, Chartered Accountants (ICAI Firm Registration No.324982E/ E300003), who are the Statutory Auditors of the Company were initially appointed for a term of five years at the Annual General Meeting of the Company held on 28th July, 2016. S R B C & Co. LLP completed their said term of five years as Statutory Auditors of the Company at the conclusion of the 124th Annual General Meeting held on 16th July, 2021 and being eligible under section 141 of the Companies Act, 2013 were reappointed for a second term of 5 (five) consecutive years w.e.f. 16th July, 2021 by the shareholders at the said AGM.

Financial Statements

DIRECTORS' REPORT (Contd.)

12. AUDITORS' REPORT:

The Auditors' Report to the Shareholders does not contain any reservation, qualification, adverse remark, or disclaimer. During the year under review, neither the Statutory Auditors nor the Cost Accountant & Secretarial Auditors have under Section 143(12) of the Companies Act, 2013 reported to the Audit Committee of the Board, any instances of fraud committed against the Company by its officers and employees, the details of which would otherwise be required to be mentioned in this report.

13. COST AUDITORS AND COST AUDIT REPORT:

Pursuant to Section 148 of the Companies Act, 2013 read with the Companies (Cost Records and Audit) Rules, 2014, the cost accounts and cost records are required to be maintained by the Company, in respect of various manufacturing activities and are required to be audited. Accordingly, such accounts and cost records are maintained in respect of various manufacturing activities. The cost audit report for the financial year 2022-23 was filed with the Ministry of Corporate Affairs on 8th August, 2023. M/s. R. Nanabhoy & Co., Cost Accountants, were appointed as the Company's Cost Auditor.

Your directors have on the recommendation of the Audit Committee, appointed M/s. R. Nanabhoy & Co., Cost Accountants, to audit the cost accounts of the Textiles and Pulp & Paper products of the Company for the financial year 2024-25 at a remuneration of ₹ 0.90 lac.

As required under the Companies Act, 2013, the remuneration payable to the cost auditor is required to be placed before the members in a general meeting for their ratification. Accordingly, a proposed resolution seeking the members' ratification for the remuneration payable to M/s. R. Nanabhoy & Co., Cost Auditors, is included in the Notice convening the Annual General Meeting of the Company.

14. SECRETARIAL AUDIT:

Pursuant to the provisions of Section 204 of the Companies Act, 2013 and the Companies (Appointment and Remuneration of Managerial Personnel) Rules, 2014, the Company has appointed M/s. Gagrani & Gagan, Company Secretaries in practice (CP No.1388), to undertake the Secretarial Audit of the Company for the year ending 31st March, 2025. The Secretarial Audit Report for the year ended 31st March, 2024 is annexed herewith as **'Annexure I'** to this Report. The Company has complied with all applicable Secretarial Standards (SS) issued by the Institute of Company Secretaries of India (SS1 and SS2), relating to the meetings of the Board including its Committees and General Meetings which have mandatory application during the year under review. The Secretarial Audit Report does not contain any adverse qualification, reservation, remark, or disclaimer.

15. FIXED DEPOSITS:

During the year, the Company has not invited or accepted any deposits from the public and there are no outstanding deposits in terms of the Companies (Acceptance of Deposits) Rules, 2014.

16. LOANS, GUARANTEES AND INVESTMENTS:

The details of loans and guarantees given and securities provided, and the investments made by the Company as covered under the provisions of Section 186 of the Companies Act, 2013 are given in the Consolidated and Standalone Financial Statements of the Company.

17. TRANSFER OF UNCLAIMED DIVIDEND AND UNCLAIMED SHARES TO INVESTOR EDUCATION AND PROTECTION FUND (IEPF):

The details pertaining to the transfer of unclaimed dividend and unclaimed shares to IEPF are given in the Corporate Governance Report which forms part of this Annual Report.

18. DIRECTORS' RESPONSIBILITY STATEMENT:

The Board of Directors acknowledge the responsibility for ensuring compliance with the provisions of Section 134(3)(c) read with Section 134(5) of the Companies Act, 2013 in the preparation of the annual accounts for the year ended on 31st March, 2024 and state that:

a. in the preparation of the annual accounts, the applicable accounting standards have been

Century Textiles and Industries Limited Integrated Annual Report 2023-24

followed along with proper explanation relating to material departures;

- the directors have selected such accounting policies and applied them consistently and made judgments and estimates that are reasonable and prudent so as to give a true and fair view of the state of affairs of the Company at the end of the financial year and of the profit and loss of the Company for that period;
- c. the directors have taken proper and sufficient care for the maintenance of adequate accounting records in accordance with the provisions of the Companies Act, 2013 for safeguarding the assets of the Company and for preventing and detecting fraud and other irregularities;
- d. the directors have prepared the annual accounts on a going concern basis;
- e. the directors have laid down internal financial controls to be followed by the Company and that such internal financial controls are adequate and were operating effectively; and
- f. the directors have devised proper systems to ensure compliance with the provisions of all applicable laws and that such systems were adequate and operating effectively.

19. CTIL EMPLOYEE STOCK OPTION SCHEME 2023:

At a meeting held on 16th January, 2023, the Board of Directors approved the formulation of an Employee Stock Option Scheme viz. CTIL Employee Stock Option Scheme 2023 ("ESOS 2023" or "Scheme") in terms of the Securities and Exchange Board of India (Share Based Employee Benefits & Sweat Equity) Regulations, 2021 (SEBI SBEB and SE Regulations). The Board mandated the Nomination and Remuneration Committee to implement and administer ESOS 2023. The Shareholders of the Company have approved ESOS 2023 on 09th March, 2023 by way of postal ballot under which the Company may create, offer, and grant from time to time, in one or more tranches, not exceeding 17,25,000 employee stock options to its employees as defined in the aforesaid scheme working exclusively with the Company and its group company(ies) (as defined under SEBI SBEB and SE Regulations)

including subsidiary company(ies) and associate company(ies) of the Company. For implementation of the Scheme, a trust viz. 'CTIL Employee Welfare Trust' was formed which acquired 12,52,480 equity shares of the Company through secondary acquisition on the platform of a recognized Stock Exchange for cash consideration during the year. As per Ind AS, purchase of own equity shares is treated as treasury shares and is disclosed under 'Other Equity' in the Financial Statements. As on 31st March, 2024, the trust holds 12,52,480 equity shares of your Company for transfer to the eligible employees under the Scheme upon exercise of options. Each option when exercised would be converted into one fully paid-up equity share of ₹ 10/- each of the Company. Further, the Company has granted 12,27,535 options to the employees of its wholly owned subsidiary viz. Birla Estates Private Limited as per the Scheme.

The Scheme is in compliance with the SEBI SBEB and SE Regulations and the approval of the shareholders and a certificate to that effect from the secretarial auditors of the Company will be available on our website www. centurytextind.com for inspection by the shareholders. The web-link for the details on the aforesaid Scheme as required to be disclosed in terms of SEBI SBEB and SE Regulations are placed on the Company's website which is https://www.centurytextind.com/assets/pdf/ others/esop-disclosure.pdf

20. KEY MANAGERIAL PERSONNEL:

Mr. R. K. Dalmia is the Managing Director of the Company. Mr. Snehal Shah and Mr. Atul K. Kedia are the Chief Financial Officer and Company Secretary respectively of the Company.

21. CORPORATE GOVERNANCE:

A separate report on Corporate Governance is enclosed as a part of this Annual Report. A certificate from the Auditors of the Company regarding compliance with the Corporate Governance norms stipulated is annexed to this Annual Report on Corporate Governance.

22. AUDIT COMMITTEE AND VIGIL MECHANISM:

The Audit Committee is comprised of four members and all of them are Independent Directors. The Company

Corporate Overview

Financial Statements

DIRECTORS' REPORT (Contd.)

Secretary is the Secretary of the Committee. All transactions with related parties are on an arm's length basis. During the year, there are no instances where the Board has not accepted the recommendations of the Audit Committee. The Company has in place a vigil mechanism for Directors and Employees, to report genuine concerns about any wrongful and/or unethical conduct with respect to the Company or its business or affairs. This policy provides for formal reporting by whistle blowers of malpractices, misuse or abuse of authority, fraud, and violation of the Company's policies or rules, negligence, manipulations, causing danger to public health and safety, misappropriation of monies, unethical behavior and other matters or activity on account of which the interest of the Company is affected or is likely to be affected. The Policy requires that all protected disclosures can be addressed to the Vigilance and Ethics Officer of the Company or to the Chairman of the Audit Committee / Managing Director in exceptional cases. All protected disclosures under this policy are to be recorded and thoroughly investigated. If an investigation leads the Vigilance and Ethics Officer / Chairman of the Audit Committee to conclude that an improper or unethical act has been committed, the Vigilance and Ethics Officer / Chairman of the Audit Committee shall recommend to the management of the Company to take such disciplinary or corrective action as he may deem fit. The details of the vigil mechanism are also available on the Company's website www.centurytextind.com.

23. RISK MANAGEMENT:

The Company has constituted a Risk Management Committee, mandated to review the risk management plan/process of the Company. The Risk Management Committee identifies potential risks and assesses their potential impact with the objective of taking timely action to mitigate the risks, as provided under the Enterprise Risk Management (ERM) Framework of the Company.

The Audit Committee has also been delegated with the responsibility of monitoring and reviewing risk management, assessment, and minimization procedures, developing, implementing and monitoring the risk management plan and identifying, reviewing and mitigating all elements of risks which the Company may be exposed to.

The key risks identified by the Company include financial & economic risk, operational risk, competition risk, cyber security and data protection risk and compliance of all applicable statutes and regulations. The Company has a well-defined ERM policy & mechanism to mitigate these risks.

During the year the Board approved Business Continuity Management System (BCMS) policy document consisting of Business Continuity plan including policy / procedures / manual of the Company. The Company reviews the risk register periodically, to align with the changes in the economic environment, market practices and regulations. The top risks of the company and its businesses are reviewed at least twice in a year by the Risk Management Committee. The last such review was done on 28th February, 2024.

24. CORPORATE SOCIAL RESPONSIBILITY (CSR) COMMITTEE:

In terms of the provisions of section 135 of the Companies Act, 2013, read with Companies (Corporate Social Responsibility Policy) Rules, 2014, the Board of Directors of the Company has constituted a Corporate Social Responsibility ("CSR") Committee. The Committee recommends to the Board activities as specified in Schedule VII of the Companies Act, 2013 to be undertaken during the year. The composition and terms of reference of the CSR Committee are provided in the Corporate Governance report, which forms part of this Annual Report.

The Company has also in place a CSR Policy and the same is available on the Company's website: www.centurytextind.com. As per the CSR Policy, the Company actively contributes to the social and economic development of the local communities and builds a better sustainable way of life for the weaker sections of society, through engagement in the areas of Education, Promotion of Sports activities, Sustainable Livelihood & Women Empowerment, Infrastructure Development, Health Care and Sanitation etc. The projects are primarily undertaken in neighboring villages around the Company's plant locations. During the year under review, your Company spent

Century Textiles and Industries Limited Integrated Annual Report 2023-24

₹ 4.88 Crores, against ₹ 4.87 Crores being its statutory obligation for the financial year 2023-24, towards identified and approved CSR initiatives covered under Schedule VII of the Companies Act 2013, directly/ through the implementing agencies.

During the year, the Company undertook several projects covering promotion of education (inclusive of providing scholarship for needy and meritorious students through A World of Opportunity Foundation - AWOO), preventive healthcare, promotion of sports activities, rural infrastructure development etc. Through Mpower the Company also provided awareness of mental health which has become increasingly prominent in recent times. The Company reached out to around 144 locations across 19 States.

As a socially responsible and caring Company, we are committed to play a larger role in building a better, sustainable way of life for the weaker and marginalized sections of society and raising the country's human development index.

The particulars required to be disclosed pursuant to the Companies (Corporate Social Responsibility Policy) Rules, 2014 are given in **'Annexure II'** forming part of this Annual Report.

25. NOMINATION AND REMUNERATION COMMITTEE:

The Nomination and Remuneration Committee comprises of four members, of which three, including the Chairman of the Committee, are Independent Directors.

The salient feature of the Company's Remuneration Policy is attached as **'Annexure III'** and forms a part of this Report. The Remuneration Policy is available on the website of the Company viz. www.centurytextind. com.

26. RELATED PARTY TRANSACTIONS:

All transactions entered with related parties as defined under the Companies Act, 2013 during the financial year, were in the ordinary course of business and on an arm's length pricing basis and do not attract the provisions of Section 188 of the Companies Act, 2013. There were no materially significant transactions with the related parties during the financial year, which conflicted with the interest of the Company and hence, enclosing Form AOC-2 is not required. Suitable disclosure as required by the Accounting Standard (Ind-AS 24) has been made in the notes to the Financial Statements.

Prior approval of the Audit Committee is obtained for all the related party transactions. Further, prior omnibus approval of the Audit Committee is obtained on a yearly basis for the transactions which are of a foreseen and repetitive nature. The transactions entered pursuant to the omnibus approval so granted are audited and a statement giving details of all related party transactions is placed before the Audit Committee for its approval, on a quarterly basis. The policy on Related Party Transactions as approved by the Board has been uploaded on the Company's website.

None of the Directors has any pecuniary relationships or transactions vis-à-vis the Company.

The Solicitors for the Company, M/s. Mulla & Mulla & Craigie Blunt & Caroe, provide the legal services required by the Company from time to time. The transactions with the said firm are on an arm's length basis and in the ordinary course of business. Mr. Yazdi P. Dandiwala, one of the Directors of the Company, is a Senior Partner in the said firm of Solicitors.

27. DECLARATION BY INDEPENDENT DIRECTORS:

Necessary declarations have been obtained from all the Independent Directors that they meet the criteria of independence under sub-section (6) of Section 149 of the Companies Act, 2013 and as per Regulation 25 read with Regulation 16 of SEBI LODR Regulations. In the opinion of the Board there has been no change in the circumstances which may affect the status of independent directors of the Company and the Board is satisfied of the integrity, expertise, and experience (including proficiency in terms of Section 150(1) of the Companies Act, 2013 and applicable rules thereunder) of all Independent Directors on the Board. In terms of Section 150 read with Rule 6 of the Companies (Appointment and Qualification of Directors) Rules, 2014 Independent Directors of the Company have already undertaken requisite steps towards the inclusion of their names in the databank of Independent Directors maintained with the Indian Institute of Corporate Affairs.

28. SIGNIFICANT AND MATERIAL ORDERS PASSED BY THE REGULATORS OR COURTS:

During the year 2023-24, no significant and material order has been passed by any regulator or by any Court or Tribunal which has a material impact on the financial position of the Company.

29. INTERNAL FINANCIAL CONTROL:

The Company maintains robust internal financial control systems tailored to the size, scale, and complexity of its operations. Throughout the year, these controls underwent testing, revealing no reportable material weaknesses. Adequate policies and procedures are in place to ensure the orderly and efficient conduct of business operations, encompassing adherence to Company policies, asset safeguarding, fraud and error prevention and detection, accuracy and completeness of accounting records, and timely generation of reliable financial information.

Throughout the review period, the Company did not encounter any instances of fraud. The internal auditor diligently monitors and assesses the effectiveness and sufficiency of internal control systems. Based on the internal auditor's report, corrective actions are initiated by respective departments to reinforce controls in their respective domains. Significant audit findings and subsequent corrective measures are presented to the Audit Committee of the Board for review.

30. SUBSIDIARIES, ASSOCIATE AND JOINT VENTURE COMPANIES:

Birla Estates Private Ltd., a Wholly Owned Subsidiary of the Company has various on-going projects viz. Phase II of 'Birla Vanya' at Kalyan near Mumbai, 'Birla Navya' (under Avarna Projects, LLP between Birla Estates and Anantraj) at Gurugram and 'Birla Niyaara' at Worli, Mumbai, 'Birla Tisya' at Rajajinagar, Bengaluru. During the year it launched a project viz. 'Birla Trimaya' at Devanhalli, Bengaluru and new Phase Silas of Birla Niyaara at Worli, Mumbai.

During the year, Birla Estates Pvt. Ltd. registered a profit after tax of ₹ 12.77 Crores (previous year loss after tax of ₹ 47.90 Crores) and Birla Century Exports Pvt. Ltd., another Wholly Owned Subsidiary of the Company registered a profit of ₹ 1.67 Crores (previous year loss of ₹ 0.62 Crores). Further, "CTIL Community Welfare Foundation" a not-for-profit Company incorporated under Section 8 of the Companies Act, 2013 (wholly owned subsidiary) during the year for undertaking Charitable and Corporate Social Responsibility (CSR) activities of the Company registered a surplus of ₹ 0.16 lac.

None of the Subsidiaries mentioned above is a material subsidiary for the FY2023-24 as per the threshold limit laid down under the SEBI LODR Regulations. However, in terms of the said Regulations, Birla Estates Private Limited is a material subsidiary of the Company for the FY2024-25.

Industry House Ltd., in which the Company holds about 35% of equity share capital, is an Associate Company. Despite this fact, the accounts of Industry House Ltd. have not been consolidated with those of the Company as there is no requirement for the same as per the IND-AS 28.

As reported in earlier years your Company has formed a 50:50 Joint Venture in collaboration with Grasim Industries Limited namely 'Birla Advanced Knits Private Limited' (JV Company) to manufacture Circular Knit Fabrics. The project is located at the existing Birla Century Campus in Bharuch District. It is having knitting and processing capacity of about 600 Ton of fabric per month. The salient feature of this project is blending of different fibres majorly Viscose, Modal and Excel (Lyocell) fibres.

During the year, the J V Company registered a loss of ₹ 22.40 crores (previous year's loss of ₹ 1.84 crores) (50% profit/loss).

31. CONSOLIDATED FINANCIAL STATEMENT:

The Directors also present the audited consolidated financial statements incorporating the duly audited financial statements of the subsidiaries, as prepared in compliance with the Companies Act, 2013, applicable Accounting Standards and other applicable laws, if any. A separate statement containing the salient features of its subsidiaries, associates and joint venture in the prescribed form AOC-1 is annexed separately.

32. ENERGY CONSERVATION, TECHNOLOGY ABSORPTION AND FOREIGN EXCHANGE EARNINGS AND OUTGO:

The information on conservation of energy, technology absorption and foreign exchange earnings and outgo stipulated under Section 134(3) (m) of the Companies Act, 2013 read with Rule 8(3) of The Companies (Accounts) Rules, 2014, is annexed herewith as **'Annexure IV'**.

33. PREVENTION OF SEXUAL HARASSMENT OF WOMEN AT WORKPLACE:

The Company has zero tolerance for sexual harassment at workplace. During the year under review, the Company has not received any complaint under the Sexual Harassment of Women at Workplace (Prevention, Prohibition and Redressal) Act, 2013. The Company has complied with the provisions relating to the constitution of an Internal Complaint Committee under the Sexual Harassment of Women at Workplace (Prevention, Prohibition and Redressal) Act, 2013. The Company is committed to providing a safe and conducive work environment to all its employees and associates.

34. BUSINESS RESPONSIBILITY AND SUSTAINABILITY REPORTING:

A separate section of Business Responsibility and Sustainability Report forms part of this Annual Report as required under Regulation 34(2) (f) of the SEBI LODR Regulations.

35. PARTICULARS OF EMPLOYEES:

The prescribed particulars of employees required under Rule 5(1) of the Companies (Appointment and Remuneration of Managerial Personnel) Rules, 2014 are attached as **'Annexure V'** and form a part of this Report.

The information required under Section 197(12) of the Companies Act, 2013 read with Rule 5(2) and 5(3) of the Companies (Appointment and Remuneration of Managerial Personnel) Rules, 2014 and forming part of the Directors' Report for the year ended 31st March, 2024 is given in a separate Annexure to this Report.

The said Annexure is not being sent along with this Report to the Members of the Company in line with the provisions of Section 136 of the Companies Act, 2013. Members who are interested in obtaining this annexure may write to the Company Secretary at the Registered Office of the Company. The aforesaid Annexure is also available for inspection by the Members at the Registered Office of the Company, 21 days before the 127th Annual General Meeting and up to the date of the said Annual General Meeting during business hours on working days.

None of the employees listed in the said Annexure is a relative of any Director of the Company. None of the employees holds (by himself or along with his/ her spouse and dependent children) more than two percent of the equity shares of the Company.

36. ANNUAL RETURN:

The web-link for the Annual Return placed on the Company's website is https://www.centurytextind. com/assets/pdf/download-forms/annualreturn-2024.pdf

37. NAME OF THE COMPANY:

Since the Company's focus is now on real estate business, it is appropriate that the name of the Company should be suitably changed so as to give a better perspective of its activities. It is therefore, proposed that the name of the Company be changed to reflect the focus on the real estate business and as may be made available and approved by the Registrar of Companies, Ministry of Corporate Affairs which will be subject to your approval and other statutory authorities as may be required.

38. GENERAL DISCLOSURES:

- There were no material changes or commitments affecting the financial position of the Company between the end of the financial year and the date of report.
- ii. There was no revision in the financial statements.
- iii. The Company has not issued any sweat equity shares.



- iv. The Company has not issued any shares with differential voting rights.
- v. There has been no change in the nature of business except as mentioned in the item no. 7(a) of this Report.
- vi. The Company has not made any application during the year under the Insolvency and Bankruptcy Code, 2016 and there is no proceeding pending under the said Code as at the end of the financial year.
- vii. During the year, the Company has not undergone any one-time settlement and therefore the disclosure in this regard is not applicable.

39. ACKNOWLEDGEMENTS:

Your directors thank the various Central and State Government Departments, Organizations and

Agencies for the continued help and co-operation extended by them. The Directors also gratefully acknowledge all stakeholders of the Company viz. members, customers, dealers, vendors, banks, and other business partners for the excellent support received from them during the year. The Directors place on record their sincere appreciation to all employees of the Company for their unwavering commitment and continued contribution to the Company's well-being.

Registered Office:	On beh	alf of the Board
Century Bhavan		
Dr Annie Besant Road	R.K. Dalmia	Y.P. Dandiwala
Worli, Mumbai-400 030	Managing Director	Director
Dated: 7 th May, 2024	DIN: 00040951	DIN: 01055000

This report encapsulates the operational and financial performance of Century Textiles and Industries Limited for the fiscal year ended 31st March, 2024, and constitutes an integral part of the Annual Report.

1. OVERALL REVIEW :

In the year under review, the Company witnessed growth in earnings before interest, tax, and depreciation (EBITDA) compared to the previous year. This growth was primarily driven by the robust performance of the Real Estate Division, benefiting from increasing demand in the sector. However, the Pulp and Paper Division faced challenges due to cost pressures stemming from low-priced imports and surplus supply domestically. The performance of the Textile Division of the Company, despite taking a number of improvement steps continued to incur EBITDA losses due to poor market conditions. Accordingly, in view of the adverse conditions and non-availability of viable orders covering even the cost, there was no option but to discontinue operations at the Textile plant except for certain minor manufacturing activities and supply chain operations relating to supply of yarn to Birla Advanced Knits Pvt. Ltd., a joint venture of the Company and Grasim Industries Ltd. to continue at the said plant. Accordingly, the Board of Directors of the Company at its meeting held on 22nd March, 2024 has approved discontinuation of operations of Textile plant viz. Birla Century at Jhagadia, Bharuch. In view of this the textiles business is not included in the business segment reporting mentioned hereinafter.

India's real estate market exhibited resilience amidst global turbulence, buoyed by factors such as urbanization, rising middle-class incomes, foreign investments, and government support. This positive momentum spurred the Company's real estate development endeavors across key cities like Mumbai, Bengaluru, Gurugram, NCR, and Pune.

During FY24, the Company achieved substantial sales across various projects, marked by the successful launch of Silas at Birla Niyaara in Mumbai and Birla Trimaya in Bengaluru.

In FY24, the Company sold nearly 1.7 million sq.ft. of space, generating a total value of ₹ 3,985 Crores across

all launched projects. The flagship project, Birla Niyaara in Worli, Mumbai, saw a phenomenal success with the launch of its new phase, Silas. Within a month of its launch, Sales for Silas surpassed a staggering ₹ 2,391 Crores. Similarly, Birla Trimaya in Bengaluru achieved equally impressive results. The project completely sold out within 36 hours of its launch, achieving a Booking Value of ₹ 486 Crores.

During FY24, Birla Estates Private Limited (BEPL), a wholly-owned subsidiary of your Company, strategically expanded its portfolio. This was achieved through the successful acquisition and joint development rights of five projects across Mumbai, Thane, Delhi, Bengaluru and Pune. These projects have a combined Gross Development Value (GDV) exceeding ₹ 16,000 Crores.

Project handovers have been initiated for Birla Alokya, Bengaluru, Birla Vanya Phase I, Kalyan and Birla Navya Phase I, Gurugram. This marks a notable achievement and provides customers with an exceptional experience during the handover process in all three regions.

2. BUSINESS SEGMENT – PULP AND PAPER (PULP, WRITING & PRINTING PAPER, TISSUE PAPER, AND MULTILAYER PACKAGING BOARD)

a. Industry Structure and Development:

Over the past few years, the world has steadily rebounded from the disruptions caused by COVID-19, yet geopolitical tensions have kept industries on edge.

According to the latest India Development Update from the World Bank, India continues to demonstrate resilience amidst a challenging global environment. It stands out as one of the fastest-growing major economies. Paper consumption is closely tied to a country's economic development. Although India currently has low per capita paper consumption, this trend is steadily improving alongside economic progress and various governmental initiatives.

The primary drivers of demand for the paper industry stem from a combination of factors. These include increasing income levels, expanding

per capita expenditure, rapid urbanization, rising demand for Personal Care & Sanitation products, government initiatives, phenomenal increase in online shopping, heightened hygiene awareness, and a larger proportion of the population earning income. These factors are anticipated to fuel consumption and indicate significant growth potential for the paper industry within the country.

b. Opportunities and Threats:

The Indian paper industry has experienced substantial transformations over the past few decades, marked by the adoption of modern technology and heightened investments in the sector. Additionally, the industry has reaped the rewards of government policies aimed at fostering sustainable forest management practices and promoting the utilization of ecofriendly materials.

Following are the Opportunities & Threats for the Industry :

Opportunities:

- Literacy: Government policies on education (NEP), rising enrolment, and various schemes promoting education.
- Growing Consumption: Increased consumption of packaging paper/board in the food (Food & Beverages) and pharma/ cosmetic sectors.
- Hygiene Emphasis: Government emphasis on hygiene and steady growth in healthcare and hospitality demand, boosting demand for the tissue segment.
- E-commerce Growth: Rapidly rising shipments in the e-retail industry and increased penetration levels in overall retail, driving growth in segment volumes.
- Demand for Eco-friendly Products: Increasing demand for high-quality and eco-friendly paper packaging products.
- Market Expansion: Opportunities to widen the market through bans on single-use

plastics, leading to innovative product creation.

- E-commerce Demand: With the exponential growth of the e-commerce sector, demand for packaging paper, Kraft & board expected to increase in parallel.
- Plastic Substitution: Multinational companies seeking to minimize plastic from their packaging, with paper being a strong contender due to its biodegradable properties.

Threats:

- Rising Raw Material Costs: Increasing costs of raw materials.
- Wood Scarcity: Challenges related to the scarcity of wood.
- Increasing Input Costs: Rising input costs including coal, chemicals, and other inputs.
- Competition from Imports: Growing competition from imports, especially from ASEAN countries.
- BIS Certification Impact: BIS certification leading to an increase in Copier Paper imports.
- Digitalization Impact: Digitalization affecting paper demand in certain areas.
- Higher Energy Costs: Higher energy costs affecting competitiveness.

c. Segmental Review and Analysis:

The paper, paperboard, and packaging sector continue to grapple with competitive pricing from ASEAN and Chinese markets, subdued domestic demand, and a surge in wood costs.

Throughout the year, the demand for paper and tissue experienced fluctuating market conditions. However, the packaging board sector faced challenges, particularly due to lower demand from domestic pharma, FMCG, export food and beverage sectors, and the hosiery market in the middle of the year. Additionally, high-volume imports from ASEAN countries in the tissue,

writing, and printing segments, along with BIS certification requirements for other imported brands increasing copier imports, have impacted the domestic paper market.

The upcoming addition of approximately 24 lakh tons of virgin board capacity in China and Indonesia over the next few months is expected to create a temporary excess supply situation, which will likely impact the Indian industry as well.

d. Risks and Concerns:

Price fluctuations, interrupted raw material availability, and rising input costs remain major concerns for the paper industry. As businesses pass on the increased costs to consumers, consumer sentiments are affected, leading to further contraction in demand.

The Indian virgin board packaging market is expected to encounter tough price competition from international suppliers in FY 2024-25.

The risk of higher imports in the writing, printing, copier, and board segments by international manufacturers will result in volume and cost pressures.

e. Outlook:

India's projected GDP growth for the current fiscal year has been revised upward to 7% from the previous estimate of 6.7%. This robust growth will be driven by investments from both the public and private sectors, as well as an improvement in consumer demand.

Paper demand is anticipated to grow moderately in fiscal 2025. The paperboard segment is expected to be a key driver of demand in both the near and long term, fueled by healthy demand from various end-use industries. Demand for writing and printing (W&P) paper is forecasted to experience sharp growth in fiscal 2025, as schools, colleges, and office spaces reopen alongside the anticipated rollout of the National Education Policy (NEP). The Government's increased spending on education for the next three years, estimated to be approximately 20% higher than the previous three years, will place greater emphasis on education and literacy. This, coupled with the demand for higher-quality paper and increasing advertising expenditure, will drive growth in the writing and printing paper segment. Similarly, the demand for higher-quality packaging for FMCG, pharmaceuticals, textile products, driven by organized retail, booming e-commerce, and rising healthcare needs, will catalyze the growth of the paperboard and packaging paper market.

Furthermore, the increasing awareness of hygiene and preference for quick-service restaurants will bolster demand for tissue products, both for At Home and Away from Home (AFH) consumption.

Looking ahead, the medium to long-term outlook for the Indian paper industry remains positive and is expected to further expand in tandem with the country's GDP and overall economy.

3. BUSINESS SEGMENT - REAL ESTATE

a. Industry Structure and Development:

India is likely to become the third-largest economy in 2027¹, based on projections that account for the Country's sustained economic growth and expanding market size. Additionally, India has recorded the highest growth rates among major advanced and emerging economies¹. Supported by a growing economy, the real estate sector in India has experienced significant transformation. It is poised for substantial growth, with a projected value of USD 1.5 trillion by 2034². This estimate reflects a threefold increase from its current size and highlights its substantial contribution to the nation's economic output, accounting for 10.5%².

¹ Source: Press Release by Press Information Bureau, Government of India, Ministry of Finance, dated 01st February, 2024. Link: https://pib.gov.in/ PressReleasePage.aspx?PRID=2001124 accessed on 15th April, 2024

² Source: Press Release by CII Link: https://www.cii.in/Pressreleases Detail.aspx?enc=OfwnSJRdDlux9mCmI0eD2D09OzURPeEI7qsEBP071LA =#:~:text=We%20anticipate%20the%20Indian%20real,brighter%2C%20 more%20prosperous%20tomorrow.%22

The Indian residential real estate market shows a trend shift. New launches saw a modest rise, while total absorption surged by YoY. This robust demand exceeding new supply by 18% led to a significant decline in unsold inventory. This gap provides an opportunity to launch new projects to cater to the existing demand³.

The office space has seen significant growth, driven primarily by multinational corporations establishing Global Capability Centres (GCCs). India's favourable ecosystem and large untapped potential make it the preferred destination for GCCs. Economic resilience, evolving perceptions and rising demand from global corporations position India for sustainable growth. As companies leverage India's growth-oriented environment and expand, the office market is set for continued growth⁴.

The strategic integration of innovation and technology is propelling the real estate sector forward, fostering increased efficiency and facilitating the introduction of novel property formats, such as fractional ownership and data centres. This represents a significant evolution in the real estate landscape, expanding the spectrum of offerings to cater to a more diverse range of investor demands². Exhibiting a robust and persistent upward trajectory, the Indian Data Centre market is experiencing significant growth. This momentum is fuelled by the nation's rapidly growing digital infrastructure, driven by the burgeoning use of digital services and the ever-increasing demand for data storage and processing capabilities⁵.

b. Opportunities and Threats:

The Indian real estate market presents a unique opportunity for strategic development. Driven by rapid urbanization and rising income levels, metropolitan landscapes are undergoing significant transformations. This has led to a surge in demand for high quality housing and a Customer centricity is a key pillar of your Company. Prioritizing a data-driven understanding of client's needs and aspirations, ensuring a seamless and positive experience throughout their journey with us. This commitment is reflected in every touchpoint, from the initial engagement to the ongoing support provided after purchase. Product innovation informed by thoughtful design principles, timely delivery and transparency in operations all contribute to achieving this goal.

c. Segment Review Analysis:

Statutory Reports

Your Company has achieved significant milestones in FY24, demonstrating continued growth and strong customer trust.

In FY24, nearly 1.7 million sq. ft. were sold, amounting to ₹ 3,985 Crores across all launched projects. The new phase, Silas of our flagship project Birla Niyaara in Worli, Mumbai, has witnessed exceptional success. Within just a month of its launch, it recorded sales exceeding ₹ 2,391 Crores. Similarly, Birla Trimaya in Bengaluru was completely sold out within 36 hours of its launch, achieving a Booking Value of ₹ 486 Crores.

Further, solidifying our reach, we recently inaugurated our first international office in Dubai, a strategic expansion designed to cater to the prospective customer base in the Gulf region and around.

superior lifestyle. As more people move to cities and experience a higher standard of living, there is a growing preference for premium residential properties that offer prime locations, superior amenities, holistic living, community of likeminded people and modern comfort. These include well-designed living spaces, recreational facilities, green areas and advanced security measures. As a result, your Company is focusing on creating residential projects that cater to this evolving demand for luxury and convenience.

³ Source: prop equity

⁴ Source: Article published by JLL on "India's office market enters the next growth phase". Link: https://research.jllapsites.com/indias-office-market-enters-the-next-growth-phase/

⁵ Source: Report published by CBRE "From Byte to Business: India Data Centre Market Powering in Progress in 2023". Link: https://www.cbre. co.in/insights/reports/from-bytes-to-business-india-data-centre-market-powering-progress-in-2023

Furthermore, in FY24, Collection stood at ₹ 1,525 Crores with an efficiency rate of over 97%, underscoring the strong connection we have established with our customers and the trust they have placed in us.

During FY24, Birla Estates Pvt. Ltd. (BEPL), the 100% subsidiary of your Company, expanded its portfolio through the successful finalization of five projects with a combined Gross Development Value (GDV) surpassing ₹ 16,000 Crores. Notably, this includes an acquisition of a 5.8 acre land parcel in Sangamwadi, Pune, marking its entry into the Pune market with a gross potential of over ₹ 2,500 Crores. Other acquisitions comprised a marquee plot in Walkeshwar, Mumbai, a 28 acre land parcel in Sarjapur, Bengaluru, approximately 31 acre land parcel in Thane and a joint development agreement with India Hume Pipe for a 6.8 acre residential project situated in Mathura Road, Delhi.

Project handovers have been initiated for Birla Alokya, Bengaluru, Birla Vanya Phase I, Kalyan and Birla Navya Phase I, Gurugram. This marks a notable achievement and provides customers with an exceptional experience during the handover process in all three regions. At all other launched projects, execution is in full swing, with a complete focus on ensuring safety, maintaining high-quality and ensuring timely delivery. Approximately 13 million safe man-hours have been successfully completed across all our under-construction projects.

Our commercial assets, Birla Aurora and Birla Centurion, continue to generate steady rental income. Birla Aurora has successfully transitioned to green energy and Birla centurion has achieved 100% green energy utilization in its common areas, marking a significant milestone in our commitment to a greener future.

In Global Real Estate Sustainability Benchmark (GRESB) rating, BEPL scored 91 in Development Benchmark (Residential) and 80 in Standing Investments (Commercial). We remain committed to reducing carbon emissions across all our properties. BEPL unwavering commitment to safety at its project site has been recognized at multiple forums. Birla Niyaara, Mumbai, recognized with the "Safety Trophy at 15th CIDC Vishwakarma Awards 2024" for its best HSE Practices. Birla Tisya, Bengaluru received "Safety Shield Award" from National Safety Council, India. Birla Navya, Gurugram received the "National EHS Award" from Global Safety Summit and "Merit Winner Award trophy" from the British Safety Council. Birla Tisya, Bengaluru was awarded "Five Golden Stars award" by the National Safety Council.

d. Risk and Concerns:

The declining inventory and stable absorption are positive signs but challenges remain. Streamlining approvals is essential to attract investment and expedite project completion. Effective cost management is crucial to combat price volatility caused by global economic uncertainty. Close monitoring is required to maintain the supply and demand of raw materials and other commodities.

e. Outlook:

Residential real estate is poised for a strong growth potential in the upcoming year, driven by surging demand and a strong consumption record. Urbanization trends, a thriving rental market and consistent property value appreciation are poised to fuel a transformative period in the coming quarters. The industry's growing demand for premium and luxury housing aligns perfectly with our expertise, positioning us for significant growth and expansion. Our unwavering commitment to customer centricity, operational excellence and sustainable practice will propel us forward in the coming years.

4. INTERNAL CONTROL SYSTEMS AND THEIR ADEQUACY:

The Company maintains robust internal control systems to align with growth objectives while ensuring compliance with regulations and safeguarding against fraud. An extensive internal audit framework, overseen by the Audit Committee, evaluates control effectiveness and recommends enhancements. The



Company's Internal Control system is underpinned by an extensive, year-round, independent internal audit. Annually, a comprehensive internal audit plan covering various functions across all divisions is formulated and ratified by the Audit Committee. Quarterly, the Audit Committee convenes with auditors and management personnel to conduct an audit review, reaching consensus on an action plan to address areas identified for improvement or enhancement from these audits. Audit findings are categorized as High, Medium, or Low based on associated risks and impacts, with a scientifically derived Control Effectiveness Index (CEI©) score. A CEI score exceeding 90% is deemed satisfactory performance, while anything below 71% is considered inadequate. Presently, your Company's CEI score stands at 88 %.

5. HIGHLIGHTS OF THE COMPANY'S FINANCIAL PERFORMANCE:

				(₹ in Crores)
PARTICULARS	Standa	lone	Consolid	ated
	2023-24	2022-23	2023-24	2022-23
Continuing Operations				
Total income	4010.74	3890.51	4570.01	3856.40
Earnings before Exceptional items, Finance Cost, Tax,	882.71	745.29	717.67	593.30
Depreciation and Amortisation and Share of Profit/ (Loss) of				
Joint Venture (EBITDA)				
Less: Finance Cost	96.42	69.52	35.51	34.22
Profit before Exceptional items, Tax, Depreciation and Amortisation and Share of Profit / (Loss) of Joint Venture	786.29	675.77	682.16	559.08
Less: Depreciation and Amortisation expenses	201.34	191.65	209.87	195.93
Profit before Exceptional items, Tax and Share of Profit /	584.95	484.12	472.29	363.15
(Loss) of Joint Venture				
Add: Exceptional item	-	134.21	-	134.21
Profit before Tax and Share of Profit/ (Loss) of Joint Venture	584.95	618.33	472.29	497.36
Less: Share of Profit/(Loss) of Joint Venture	-	-	(22.40)	(1.84)
Profit before tax	584.95	618.33	449.89	495.52
Less/(Add):				
Current Tax	72.29	92.84	117.45	92.84
Deferred Tax	115.11	98.99	27.39	79.54
Deferred tax relating to earlier period	0.19	0.55	0.19	0.55
Profit after tax from continuing operations	397.36	425.95	304.86	322.59
Discontinued Operations				
Add / (Less):				
Loss before tax from discontinued operations	(164.71)	(88.67)	(162.07)	(89.27)
Loss on Remeasurement to Net Realisable Value	(214.00)	-	(214.00)	-
Tax (Expense)/ Income of discontinued operations	132.51	31.03	131.59	31.23
Loss from discontinued operations	(246.20)	(57.64)	(244.48)	(58.04)
Net Profit for the year	151.16	368.31	60.38	264.55

Century Textiles and Industries Limited | 1 01

The Consolidated EBITDA including exceptional item from continuing operations for the year 2023-24 is ₹ 695.27 Crores (including share of Joint Venture) as against ₹ 725.67 Crores.

The Standalone EBIDTA including exceptional gain from continuing operations for the year 2023-24 is ₹ 882.71 Crores as against ₹ 879.50 Crores.

In Consolidated financial statement finance cost has gone up from ₹ 34.22 Crores to ₹ 35.51 Crores.

Key financial metrics for the fiscal year, including total income, EBITDA, and net profit, reflect the Company's performance. Noteworthy changes include increased interest costs and satisfactory technical performance across all plants.

6. DETAILS OF SIGNIFICANT CHANGES (I.E. CHANGE AS COMPARED TO IMMEDIATE PREVIOUS FINANCIAL YEAR) IN KEY FINANCIAL RATIOS:

Rat	tios	2023-24	2022-23	Change (%)	Explanation for change
1.	Debtors Turnover Ratio	31.36	25.29	24.00%	-
2.	Inventory Turnover Ratio	6.41	3.99	60.65%	Due to decrease in closing inventory of textile division on account of discontinuation of textile division
З.	Interest Coverage Ratio	6.07	6.08	-0.16%	-
4.	Current Ratio	1.72	1.16	48.28%	Due to increase in Real Estates inventory on account of Real Estates projects developments and increase in liquid fund investments
5.	Debt Equity Ratio	0.61	0.26	-134.62%	Due to increase in debt on account of issue of NCD, LRD and term loan for Real Estates projects
6.	Operating Profit Margin (including discontinued operations) (%)	5.86	6.26	-6.39%	-
7.	Net Profit Margin (including discontinued operations) (%)	1.13	5.51	-79.49%	Refer Note
8.	Return on Net Worth (%)	1.47	6.55	-77.56%	Refer Note

The above key financial ratios are in accordance with Note 46A of Consolidated Financial Statements prepared in accordance with Ind AS requirements and Schedule III of the Companies Act, 2013 and exhibit changes compared to the previous fiscal year, attributed to various factors impacting operational and financial performance.

Note: Due to discontinuation of textile business during the year, the Group has assessed the recoverability of Property, plant and equipment and other assets of the said Division and recognized a provision aggregating to Rs. 214.00 Crores as Loss on measurement to net realizable value and in previous year, the Group had recorded exceptional gain on account of transfer of leasehold land of Rs.134.21 crores. Accordingly, all ratios related to cash flows, revenue and profitability of the Group have been impacted as compared to previous year.

7. HUMAN RESOURCE DEVELOPMENT / INDUSTRIAL RELATIONS:

The Company emphasizes fostering a high-performance work culture, supported by robust HR systems and development initiatives. The employee count decreased due to operational changes in the Textile segment.

We are genuinely inspired by our organization's dedication to nurturing an agile, high-performance, and diverse work culture. With over 125 years of existence, our esteemed legacy stands as a beacon, highlighting robust values, innovation, customer-centricity, and sustainability. The combined skills, expertise, experience, passion, and steadfast commitment

Financial Statements

MANAGEMENT DISCUSSION AND ANALYSIS REPORT (Contd.)

of our workforce greatly enrich our understanding of customers and reinforce relationships, thereby elevating our brand as an employer of choice. The ongoing cultivation of harmonious industrial relations across all our plants and sites serves as a testament to the enduring success of our organization.

Our organization's thrilling and ambitious growth strategies undeniably create pathways to unmatched career advancements. The demand for excellence from our employees, coupled with differentiation based on performance, merits, and potential, alongside a robust emphasis on development, mentoring, and training, collectively fosters operational brilliance. We have adopted several best-in-class HR systems such as the Talent Management System, Employee Engagement Assessment through Employee Voice Systems, and benchmark policies to ensure the highest standards across our operations.

As of March 31, 2024, the total employee strength stands at 2,439 (4,080 as on 31st March, 2023), exemplifying our collective dedication and commitment to our strategic objectives. It's noteworthy that this year, the number of employees has decreased by 1,641 due to the discontinuation of operations at the Textile plant, namely Birla Century, located in Jhagadia, Bharuch, Gujarat.

8. HEALTH, SAFETY AND SECURITY MEASURES:

Stringent health, safety, and security measures are integral to the Company's operations, ensuring a "Zero Harm" environment and prioritizing employee wellbeing across all locations.

As a responsible corporate citizen, the Company's steadfast dedication to human health and safety is commendable. Our plants and sites strictly adhere to Occupational Health and Safety management standards, seamlessly integrating responsibilities for occupational health, hygiene, and safety into daily business operations. Our employees' well-being receives the utmost priority, with comprehensive safety inspections and audits regularly conducted at every plant and project site. Furthermore, health and safety awareness programs are organized across all

locations, cultivating a culture of well-being among our employees.

As a cherished organization, we are dedicated to fostering a "Zero Harm" environment, placing the utmost value on lives above all else. Our Occupational Health and Safety standards and procedures guarantee a uniform approach to managing significant hazards throughout our business operations, always in compliance with relevant laws and regulations. The availability of modern occupational health and medical services through well-equipped health centers at all manufacturing plants highlights our unwavering commitment to employee well-being.

The Company consistently places the safety and well-being of its employees as the highest priority. Through proactive implementation of precautionary and safety measures, we demonstrate our dedication to safeguarding employees against potential threats. By consistently enforcing preventive and protective safeguards at our plants and sites, the Company reinforces its commitment to creating a secure work environment for all.

9. CAUTIONARY STATEMENT:

Statements in this report on Management Discussion and Analysis, describing the Company's objectives, projections, estimates, expectations, or predictions may be forward looking, considering the applicable laws and regulations. These statements are based on certain assumptions and expectations of future events. Actual results could, however, differ materially from those expressed or implied. Important factors that could make a difference to the Company's operations include finished goods prices, raw materials costs and availability, global and domestic demand supply conditions, fluctuations in exchange rates, changes in Government regulations and tax structure, economic developments within India and the countries with which the Company has business contacts. The Company assumes no responsibility in respect of the forward-looking statements herein, which may undergo changes in future based on subsequent developments, information, or events.

Annexure-I

SECRETARIAL AUDIT REPORT FOR THE FINANCIAL YEAR ENDED 31ST MARCH, 2024 [Pursuant to section 204(1) of the Companies Act, 2013 and rule No.9 of the Companies (Appointment and Remuneration of Managerial Personnel) Rules, 2014]

To, The Members.

CENTURY TEXTILES AND INDUSTRIES LIMITED,

Century Bhavan, Dr. Annie Besant Road, Worli, Mumbai - 400030

We have conducted the secretarial audit of the compliance of applicable statutory provisions and the adherence to good corporate practices by **Century Textiles and Industries Limited CIN: L17120MH1897PLC000163** (hereinafter called the "Company"). Secretarial Audit was conducted in a manner that provided us a reasonable basis for evaluating the corporate conducts/statutory compliances and expressing our opinion thereon.

Based on our verification of the Company's books, papers, minute books, forms and returns filed and other records maintained by the Company and also the information provided by the Company, its officers, agents and authorized representatives during the conduct of secretarial audit, **we hereby report that** in our opinion, the Company has, during the audit period covering the financial year ended on 31st March, 2024 complied with the statutory provisions listed hereunder and also that the Company has proper Boardprocesses and compliance-mechanism in place to the extent, in the manner and subject to the reporting made hereinafter:

We have examined the books, papers, minute books, forms and returns filed and other records maintained by the Company for the financial year ended on 31st March, 2024 according to the provisions of:

- (i) The Companies Act, 2013 (the Act) and the rules made thereunder;
- (ii) The Securities Contracts (Regulation) Act, 1956('SCRA') and the rules made thereunder;
- (iii) The Depositories Act, 1996 and the Regulations and Bye-laws framed thereunder;
- (iv) Foreign Exchange Management Act, 1999 and the rules and regulations made thereunder to the extent of Foreign Direct Investment, Overseas Direct Investment and External Commercial Borrowings;
- (v) The following Regulations and Guidelines prescribed under the Securities and Exchange Board of India Act, 1992 ('SEBI Act'):-

- (a) The Securities and Exchange Board of India (Substantial Acquisition of Shares and Takeovers) Regulations, 2011;
- (b) The Securities and Exchange Board of India (Prohibition of Insider Trading) Regulations, 2015;
- (c) The Securities and Exchange Board of India (Issue of Capital and Disclosure Requirements) Regulations, 2018;
- (d) The Securities and Exchange Board of India (Share Based Employee Benefits and Sweat Equity) Regulations, 2021;
- (e) The Securities and Exchange Board of India (Issue and Listing of Non- Convertible Securities) Regulations, 2021;
- (f) The Securities and Exchange Board of India (Registrars to an Issue and Share Transfer Agents) Regulations, 1993 regarding the Companies Act and dealing with client;
- (g) The Securities and Exchange Board of India (Delisting of Equity Shares) Regulations, 2021; and
- (h) The Securities and Exchange Board of India (Buyback of Securities) Regulations, 2018;
- (vi) The following laws applicable specifically to the Company:
 - 1. The Real Estates (Regulations and Development) Act, 2016.

We have also examined compliance with the applicable clauses of the following:

- Secretarial Standards issued by The Institute of Company Secretaries of India;
- (ii) The Securities and Exchange Board of India (Listing Obligations and Disclosure Requirements) Regulations, 2015 and amendments made thereunder. ('Listing Regulations')

During the period under review the Company has complied with the provisions of the Act, Rules, Regulations, Guidelines, Standards etc. mentioned above.

WE FURTHER REPORT THAT

The Board of Directors of the Company is duly constituted with proper balance of Executive Directors, Non-Executive

184

SECRETARIAL AUDIT REPORT (Contd.)

Directors and Independent Directors. No change in the composition of the Board of Directors took place during the period under review,

Adequate notice is given to all Directors to schedule the Board Meetings, agenda and detailed notes on agenda were sent at least seven days in advance except in case of meetings called at a short notice for urgency of business and a system exists for seeking and obtaining further information and clarifications on the agenda items before the meeting and for meaningful participation at the meeting.

All decisions at Board Meetings and Committee Meetings have been carried out unanimously as recorded in the minutes of the meetings of the Board of Directors or Committee of the Board, as the case may be.

We further report that there are adequate systems and processes in the Company commensurate with the size and operations of the Company to monitor and ensure compliance with applicable laws, rules, regulations and guidelines.

We further report that during the audit period -

- (i) The Company has issued and allotted 65000 Unsecured, Redeemable, Listed, Non-Convertible Debentures of ₹ 1,00,000 each amounting to ₹ 650 crores and Redeemed 2380 Secured, Non-convertible Debentures of ₹ 10, 00,000 each amounting to ₹ 238 crores.
- (ii) The Company has, during the year discontinued Business operations of textiles unit at Jhagadia, Bharuch (Gujarat).
- (iii) The Company has, during the year incorporated a section 8 company "CTIL Community Welfare Foundation" for Charitable and Corporate Social Responsibility (CSR) activities of the Company.

For Gagrani & Gagan Company Secretaries PR No.1199/2021

Gagan B. Gagrani

Place : Mumbai Date : May 07, 2024

M.No. : FCS 1772 CP No. : 1388 4 UDIN : F001772F000311202

Note: This report is to be read with our letter of even date which is annexed as **Annexure A** and forms an integral part of this report.

Annexure-A

To, The Members.

CENTURY TEXTILES AND INDUSTRIES LIMITED,

Century Bhavan, Dr. Annie Besant Road, Worli, Mumbai – 400030

Our Secretarial Audit Report of even date is to be read along with this letter.

- 1. Maintenance of secretarial record is the responsibility of the management of the company. Our responsibility is to express an opinion on these secretarial records based on our audit.
- 2. We have followed the audit practices and processes as were appropriate to obtain reasonable assurance about the correctness of the contents of the Secretarial records. The verification was done on test basis to ensure that correct facts are reflected in secretarial records. We believe that the processes and practices, we followed provide a reasonable basis for our opinion.
- 3. We have not verified the correctness and appropriateness of financial records and Books of Accounts of the company.
- 4. Where ever required, we have obtained the Management representation about the compliance of laws, rules and regulations and happening of events etc.
- 5. The compliance of the provisions of Corporate and other applicable laws, rules, regulations, standards is the responsibility of management. Our examination was limited to the verification of procedures on test basis.
- 6. The Secretarial Audit report is neither an assurance as to the future viability of the company nor of the efficacy or effectiveness with which the management has conducted the affairs of the company.

For Gagrani & Gagan Company Secretaries PR No.1199/2021

Place : Mumbai Date : May 07, 2024 Gagan B. Gagrani M.No. : FCS 1772 CP No. : 1388 UDIN : F001772F000311202

Annexure-II

ANNUAL REPORT ON CSR ACTIVITIES

1. Brief outline on CSR Policy of the Company:

To actively contribute to the social and economic development of the communities and build a better sustainable way of life for the weaker sections of society, through our meaningful engagement in the areas of Education, Promotion of Sports activities, Health Care, Sustainable Livelihood & Women Empowerment, Infrastructure Development and Sanitation. The projects undertaken are within the broad framework of Schedule VII of the Companies Act, 2013. The Company's CSR policy can be accessed on the Company's website: www.centurytextind.com

2. Composition of CSR Committee:

Sr. No.	Name of Director	Designation/Nature of Directorship	Number of meetings of CSR Committee held during the year	Number of meetings of CSR Committee attended during the year
1	Smt. Rajashree Birla	Chairperson, Non-Independent, Non- Executive Director	3	3
2	Mr. Yazdi P. Dandiwala	Member, Independent, Non-Executive Director	3	3
3	Mr. Rajan A. Dalal	Member, Independent, Non-Executive Director	3	3
4	Mr. R. K. Dalmia	Member, Non-Independent, Managing Director	3	3

Web-link Sr. No. Particulars 3 i. Provide the web-link(s) **CSR** Committee where Composition of https://www.centurytextind.com/assets/pdf/others/committees-of-the-board-CSR Committee, CSR and-name-of-its-members-08112019.pdf Policy and CSR Projects **CSR Policy** approved by the Board https://www.centurytextind.com/assets/pdf/others/csr-policy-2020.pdf. are disclosed on the **CSR Projects** website of the Company. https://www.centurytextind.com/assets/pdf/others/csr-projects-approved-bythe-board-for-the-fy-2023-24.pdf

- 4. Provide the executive summary along with web-link(s) of Impact Assessment of CSR Projects carried out in pursuance of sub-rule (3) of rule 8, if applicable: N.A.
- 5. (a) Average net profit of the Company as per sub-section (5) of section 135: ₹ 243.43 Crores
 - (b) Two percent of average net profit of the Company as per sub-section (5) of section 135: ₹ 4.87 Crores
 - (c) Surplus arising out of the CSR projects or programmes or activities of the previous financial years: NIL
 - (d) Amount required to be set-off for the financial year, if any: NIL
 - (e) Total CSR obligation for the financial year (b+c-d): ₹ 4.87 Crores
- 6. (a) Amount spent on CSR Projects (both Ongoing Project and other than Ongoing Project): ₹ 4.80 crores
 - (b) Amount spent in Administrative Overheads: ₹ 0.08 crores
 - (c) Amount spent on Impact Assessment, if applicable: N.A.
 - (d) Total amount spent for the Financial Year [(a)+(b)+(c)]: ₹ 4.88 crores



ANNUAL REPORT ON CSR ACTIVITIES (Contd.)

(e) CSR amount spent or unspent for the Financial Year 2023-24:

Total Amount Spent		Amo	unt Unspent (₹ in Cro	res)	
for the Financial Year (₹ in Crores)	Unspent CSF	nt transferred to Account as per 6) of section 135.	Amount transferr Schedule VII as pe (5)		so to sub-section
	Amount	Date of Transfer	Name of the Fund	Amount	Date of Transfer
4.88	_	-	-	-	-

f) Excess amount for set-off, if any:

Sr. No.	Particulars	Amount (₹ in Crores)
(1)	(2)	(3)
i)	Two percent of average net profit of the company as per sub-section (5) of section 135	4.87
ii)	Total amount spent for the Financial Year	4.88
iii)	Excess amount spent for the Financial Year [(ii)-(i)]	0.01
iv)	Surplus arising out of the CSR projects or programmes or activities of the previous Financial Years, if any	NIL
v)	Amount available for set off in succeeding Financial Years [(iii)-(iv)]	0.01

(7) Details of Unspent Corporate Social Responsibility amount for the preceding three financial years:

1	2	3	4	5	6	5	7	8
Sr. No.	Preceding Financial Year (s)	Amount transferred to Unspent CSR Account under sub-section (6) of section	Balance Amount in Unspent CSR Account under sub- section (6) of	Amount spent in the Financial Year (₹ in lacs)	Schedule second prov	cified under VII as per viso to sub- f section 135,	Amount remaining to be spent in succeeding financial	Deficiency, if any
		135 (₹ in lacs)	section 135 (₹ in lacs)		Amount (₹ in lacs)	Date of Transfer	years (₹ in lacs)	
1	2022-23				NIL			
2	2021-22	73.07	NIL	NIL	NIL	-	NIL	NIL
3	2020-21	*509.27	NIL	NIL	NIL	-	NIL	NIL

* The Company has spent in FY 2021-22 ₹ 1.18 lac in addition to ₹ 509.27 lacs transferred to unspent CSR Account..

(8) Whether any capital assets have been created or acquired through Corporate Social Responsibility amount spent in the Financial Year:

(√) Yes () No

If Yes, enter the number of Capital assets created/ acquired: 10

Furnish the details relating to such asset(s) so created or acquired through Corporate Social Responsibility amount spent in the Financial Year :

Ē	(2)	(3)	(4)	(2)			(6)
Sr.	Short particulars of the property	Pincode	Date of	Amount	Details of ent	ity/ Authority/ber	Details of entity/ Authority/beneficiary of the registered owner
No.	or asset(s) [including complete address and location of the property]	of the Property or asset(s)	creation	of CSR Amount spent (₹ In lacs)	CSR Registration Number, if applicable	Name	Registered address
-	Television for Smart Class (2 nos.) Diwan Dhanji High School, Post: Jhagadia, Tal: Jhagadia, Dist: Bharuch, Gujarat 393110	393110	22 nd December, 2023	4.12	A. Z	Diwan Dhanji High School	Diwan Dhanji High School, Post: Jhagadia, Tal: Jhagadia, Dist: Bharuch, Gujarat 393110
5	Construction of Mid-Day Meal Centre at Valia Primary School Post:Valia, Tal: Valia, Dist: Bharuch, Gujarat 393135	393135	15 th March, 2024	17.27	A. Z	Valia Primary School	Valia Primary School Post: Valia, Tal: Valia, Dist: Bharuch, Gujarat 393135
n	Construction of Library Building at Boridra Primary School Post: Boridra, Tal: Jhagadia, Dist: Bharuch, Gujarat- 393110	393110	15 th March, 2024	20.00	А.И	Boridra Primary School	Boridra Primary School Post: Boridra, Tal: Jhagadia, Dist: Bharuch, Gujarat- 393110
4	Construction of compound wall around Community Hall at Nana Sanja Gram Panchayat, Post: Nana Sanja, Tal: Jhagadia, Dist: Bharuch, Gujarat - 393110	393110	1ª July, 2023	7.70	N.A.	Nana Sanja Gram Panchayat	Nana Sanja Gram Panchayat, Post: Nana Sanja, Tal: Jhagadia, Dist: Bharuch, Gujarat- 393110
5	Construction of Cowsheds (2 nos.) Village: Elar, Teh: Thakurdwara District: Moradabad, Uttar Pradesh- 244001	244001	25 th March, 2024	25.96	.A.	Deputy District Officer, Thakurdwara	Village: Elar, Teh: Thakurdwara District: Moradabad, Uttar Pradesh- 244001
٥	Handpumps (Safe Drinking water- Sanitation) (31 nos.) Village: Lalkua & Bindukhatta District: Nainital, Uttarakhand- 262402 Village: Shantipuri, District: Udham Singh Nagar, Uttarakhand- 263148	262402 263148	16 th March, 2024	15.55	.А.	Community residing in villages viz; Lalkua, Bindukhatta & Shantipuri	Village: Lalkua & Bindukhatta Dist: Nainital, Uttarakhand- 262402 Village: Shantipuri, Dist: Udham Singh Nagar, Uttarakhad- 263148

ANNUAL REPORT ON CSR ACTIVITIES (Contd.)

Pincode of the creationDate of of CSR Amount spentAmount constructionDetails of entity/ Authority/banProperty or asset(s)creation of CSRMount spent applicablePointies of communityInth March, 2624028.74N.A.C.SR applicableName26240211th March, spent 20248.74N.A.Construction of toilets for community26240203d sold1.59N.A.Construction of toilets for community26240203d sold1.59N.A.Bindukhatta & Shantipuri26240203d sold1.59N.A.Rajkiya Uchtar Nadhymic26240221st sold1.59N.A.Bindukhatta & Shantipuri26313906th November,0.24N.A.Janta Inter Shastri Govt PG26313906th November,0.24N.A.Lal Bahadur Shastri Govt PG20232023024N.A.Shastri Govt PG203306th November,0.24N.A.Shastri Govt PG203306th November,0.24N.A.Shastri Govt PG203306th November,0.24N.A.Shastri Govt PG	č							
or asset(s) [including complete address and location of the property1of the reationof CSR AmountCSR AmountName Registration0 construction of Toilets (30 nos.)Property of (7 In lacs)MountRegistration0 construction of Toilets (30 nos.)11 th March,8.74N.A.Construction0 construction of Toilets (30 nos.)11 th March,8.74N.A.Construction0 construction of Toilets (30 nos.)11 th March,8.74N.A.Construction0 construction of Toilets (30 nos.)20242024N.A.Construction0 construction of pilars, RC.2624022024N.A.Construction0 that attak26240220341.59N.A.Bindukhatta & Shantipuri0 that attak2631481.59N.A.Bajkya Uchtar0 that attak2631481.59N.A.Bajkya Uchtar0 that attak26314820341.59N.A.Bajkya Uchtar0 steel door at Rajkya Uchtar20231.59N.A.Bajkya Uchtar0 f steel door at Rajkya Uchtar2023 </th <th><u>о</u>.</th> <th>Short particulars of the property</th> <th>Pincode</th> <th>Date of</th> <th>Amount</th> <th>Details of ent</th> <th>tity/ Authority/ber</th> <th>neficiary of the registered owner</th>	<u>о</u> .	Short particulars of the property	Pincode	Date of	Amount	Details of ent	tity/ Authority/ber	neficiary of the registered owner
address and location of the property)Property or asset(s)Amount spentRegistration spentpropertyl asset(s)asset(s) (7 Inlacs)Mmount (7 Inlacs)Registration applicableConstruction of Toilets (30 nos.)UtilacesI1" March, (7 Inlacs)N.A.Construction of toilets for communityStated District: Udham Singh Nagar, Uttarakhand- 2631482024N.A.Construction of toilets for communityUttarakhand- 26314826240203"1.59N.A.Registration of toilets for in villagesUttarakhand- 26314826240203"1.59N.A.Rajkiya Uchtar ShantipuriConstruction of pillars, RCC road26240203"1.59N.A.Rajkiya Uchtar ShantipuriConstruction of pillars, RCC road26240203"1.59N.A.Rajkiya Uchtar ShantipuriSulders, work with plaster, fixing of steel door at Rajkiya Uchtar20231.59N.A.Rajkiya Uchtar ShantipuriUttarakhand- 26314826240203"1.59N.A.Rajkiya Uchtar ShantipuriConstruction of poundary wall and Village: GhoranalaDist. Nainital, Uttarakhand- 26240203"1.59N.A.Bajkiya Uchtar ShantipuriSubrick, work with plaster, fixing of steel door at Rajkiya Uchtar2023N.A.Rajkiya Uchtar ShantipuriSubrick, work with plaster, fixing of steel door at Rajkiya Uchtar20240.3"1.59N.A.Subrick, work with plaster, fixing of steel door at Rajkiya Uchtar <t< th=""><th>No.</th><th>or asset(s) [including complete</th><th>of the</th><th>creation</th><th>of CSR</th><th>CSR</th><th>Name</th><th>Registered address</th></t<>	No.	or asset(s) [including complete	of the	creation	of CSR	CSR	Name	Registered address
Construction of Tollets (30 nos.)11" March, 8.74N.A.ConstructionVillage: Bindukhatta & Lalkua20248.74N.A.ConstructionDistrict: Nainital, Uttarakhand-2624022024of foilets for262402Village: Shantipuri,262402262402in villagesVillage: Shantipuri,262402263148262402in villagesVillage: Shantipuri,263148263148263148ShantipuriDistrict: Udham Singh Nagar,263148263148ShantipuriUttarakhand- 263148263148263134N.A.Rajkya UchtarMadhymic VidhyalayaNovember,1.59N.A.Rajkya UchtarMadhymic Vidhyalaya202303"1.59N.A.Janta InterMadhymic Vidhyalaya202320242023VidhyalayaVidhyalayaMadhymic Vidhyalaya202321"1.56N.A.Janta InterDist: Nainital, Uttarakhand-262402203"21"1.56N.A.Lal BahadurConstruction of boundary wall and26240221"0.24N.A.Lal BahadurDist: Nainital, Uttarakhand-262402203"0.24N.A.Lal BahadurDist: Nainital, Uttarakhand-2623306"0.24N.A.Lal BahadurConstruction of boundary wall26313906"0.24N.A.Lal BahadurDist: Nainital, Uttarakhand-2623305"02.4N.A.Lal BahadurDist: Nainital, Uttarakhand-26233306"0.24N.A. <t< th=""><th></th><th>address and location of the property]</th><th>Property or asset(s)</th><th></th><th>Amount spent (₹ In lacs)</th><th>Registration Number, if applicable</th><th></th><th>1</th></t<>		address and location of the property]	Property or asset(s)		Amount spent (₹ In lacs)	Registration Number, if applicable		1
wmedic 262402 263148 262402 263148 262402 263148 2023 2023 2023 2023 2023 2023 2023 2023 2024 2		construction of Toilets (30 nos.) illana: Bindubbatta & Labua		11 th March,	8.74	N.A.	Construction of toilate for	Village: Bindukhatta & Lalkua Dist: Nainital THarakhand
262402 262402 262402 residing Village: Shantipuri, District: Udham Singh Nagar, utrarakhand- 263148 residing Uttarakhand- 263148 263148 263148 rivillages Uttarakhand- 263148 263148 rivillages viz, Lalkua, Construction of pillars, RCC road 263148 N.A. Rajkiya Uchtar Construction of pillars, RCC road 263402 03 rd 1.59 N.A. Rajkiya Uchtar Kabrick work with plaster, fixing of steel door at Rajkiya Uchtar November, 2023 N.A. Rajkiya Uchtar Kadhymic Vidhyalaya November, 1.59 N.A. Rajkiya Uchtar Village: Ghoranala 2023 1.59 N.A. Janta Inter Dist. Nainital, Uttarakhand-262402 21 st 1.56 N.A. Janta Inter Village: Ghoranala Dist. Nainital, Uttarakhand-262402 21 st 1.56 N.A. Janta Inter Dist. Nainital, Uttarakhand-262402 Dist. Nainital, Uttarakhand-262402 21 st 1.56 N.A. Lal Bahdur Sist. Nainital, Uttarakhand-262402 Dist. Nainital, Uttarakhand-262402 21 st	> 🗀	histrict: Nainital, Uttarakhand-		1-0-7			community	262402
Village: Shantipuri, District: Udham Singh Nagar, Uttarakhand- 263148263148in villages viz; Lalkua, Bindukhatta & ShantipuriConstruction of pillars, RCC road & brick work with plaster, fixing of steel door at Rajkiya Uchtar2631481.59N.A.Rajkiya Uchtar NadhymicConstruction of pillars, RCC road & brick work with plaster, fixing of steel door at Rajkiya Uchtar26240203rd November, 20231.59N.A.Rajkiya Uchtar MadhymicWidhyalaya of steel door at Rajkiya Uchtar26240221st2023N.A.Janta Inter VidhyalayaUtiage: Ghoranala Dist: Nainital, Uttarakhand-26240220231.56N.A.Janta Inter VidhyalayaDist: Nainital, Uttarakhand-26240221st1.56N.A.Janta Inter VidhyalayaDist: Nainital, Uttarakhand-262313906th0.24N.A.Lal Bahadur Shastri Govt PGNovember, Dist: Nainital, Uttarakhand-26313906th0.24N.A.Lal Bahadur Shastri Govt PGDist: Nainital, Uttarakhand-26313905th0.24N.A.Lal Bahadur Shastri Govt PGDist: Nainital, Uttarakhand-26313905th0.24N.A.Shastri Govt PGDist: Nainital, Uttarakhand-263139Dist: Nainital, Uttarakhand-263139Dist. Nainital, Uttarakhand-263139Dist: Nainital, Uttarakhand-263139Dist. Nainital, Uttarakhand-263139Dist. Nainital, Uttarakhand-263139	2	62402	262402				residing	Village: Shantipuri,
District: Udham Singh Nagar, Uttarakhand- 263148263148263148263148Uttarakhand- 263148263148263148263148Construction of pillars, RCC road & brick work with plaster, fixing of steel door at Rajkiya Uchtar26240203 rd Construction of pillars, RCC road & brick work with plaster, fixing of steel door at Rajkiya Uchtar26240203 rd Nadhymic VidhyalayaNovember, November,1.59N.A.Rajkiya UchtarMadhymic Vidhyalaya202307 steel door at Rajkiya UchtarNilage: GhoranalaNilage: GhoranalaDist: Nainital, Uttarakhand-26240221st1.56N.A.Janta InterInstallation of boundary wall and Village: Bindukhatta, Dist: Nainital, Uttarakhand- 26240221st1.56N.A.Janta InterInstallation of Sanitary Napkin202421st1.56N.A.Lal BahadurVidhyalaya2024202420242024CollegeVidhge: Bindukhatta, Dist: Nainital, Uttarakhand- 26240221stN.A.Lal BahadurVidhge: Bindukhatta, Dist: Nainital, Uttarakhand- 26240221st0.24N.A.Lal BahadurVidhge: Bindukhatta, Dist: Nainital, Uttarakhand- 26240221st0.24N.A.CollegeVidhge: Halduchaur202306 th 0.24N.A.CollegeVidhyalayaVidhge: Halduchaur202305 th 0.24N.A.CollegeVidhyalayaVidhge: Halduchaur202305 th 0.24N.A.CollegeVidhyalaya <td>></td> <td>fillage: Shantipuri,</td> <td></td> <td></td> <td></td> <td></td> <td>in villages</td> <td>Dist: Udham Singh Nagar,</td>	>	fillage: Shantipuri,					in villages	Dist: Udham Singh Nagar,
Ottatraktiation Zoo 146 Zoo 146 Zoo 146 Dimutilatia & Construction of pillars, RCC road 262402 03 rd 1.59 N.A. Rajkiya Uchtar & brick work with plaster, fixing 0 steel door at Rajkiya Uchtar November, November, Nadhymic of steel door at Rajkiya Uchtar November, November, November, November, Nadhymic village: Ghoranala 2023 2023 1.59 N.A. Rajkiya Uchtar Dist: Nainital, Uttarakhand-262402 21 st 1.56 N.A. Janta Inter Oinstruction of boundary wall and 262402 21 st 1.56 N.A. Janta Inter Oring work at Janta Inter College Vidhyalaya Vidhyalaya Vidhyalaya Village: Bindukhatta, 1.56 N.A. Janta Inter Dist: Nainital, Uttarakhand-262402 21 st 1.56 N.A. Janta Inter Village: Bindukhatta, Dist: Nainital, Uttarakhand-262402 21 st N.A. Lal Bahadur Nending Work at Janta Inter College Vidhyalay Dist: Nainital, Uttarakhand-262402 21 st N.A. Lal Bahadur		Vistrict: Udham Singh Nagar,	01 1030				(Uttarakhand- 263148
Construction of pillars, RCC road26240203rd1.59N.A.Rajkiya Uchtar& brick work with plaster, fixing of steel door at Rajkiya Uchtar26240203rd1.59N.A.Rajkiya UchtarMadhymic VidhyalayaMadhymic VidhyalayaNovember, Nadhymic Vidhyalaya2023N.A.RadhymicMadhymic VidhyalayaVidhyalaya2023N.A.Janta InterVillage: GhoranalaDist: Nainital, Uttarakhand-26240221st1.56N.A.Janta InterDist: Nainital, Uttarakhand-26240221st1.56N.A.Janta InterN.A.Construction of boundary wall and flooring work at Janta Inter College20241.56N.A.Janta InterDist: Nainital, Uttarakhand- 26240221st1.56N.A.Janta InterConstruction of boundary wall and flooring work at Janta Inter College2024N.A.Janta InterVillage: Bindukhatta, Dist: Nainital, Uttarakhand- 26313906 th 0.24N.A.Lal BahadurInstallation of Sanitary Napkin Vending Machine at Lal Bahadur202306 th 0.24N.A.Lal BahadurShastri Govt PG CollegeVillage: Halduchaur202306 th 0.24N.A.Shastri Govt PGDist: Nainital. Uttarakhand-263139Stastri Govt PGShastri Govt PGShastri Govt PGCollegeNillage: HalduchaurDist: Nainital. Uttarakhand-263139Stastri Govt PGShastri Govt PGShastri Govt PGDist: Nainital. Uttarakhand-263139Dist: Nainital. Uttarakhand-263139		Juarakhanu- 203148	203148				σ	
& brick work with plaster, fixing November, November, Madhymic of steel door at Rajkiya Uchtar 2023 Madhymic Vidhyalaya Madhymic Vidhyalaya 2023 November, November, Madhymic Vidhyalaya Vilage: Ghoranala 2023 Nachtar Village: Ghoranala Dist: Nainital, Uttarakhand-262402 21 st 1.56 N.A. Dist: Nainital, Uttarakhand-262402 21 st 1.56 N.A. Janta Inter Construction of boundary wall and flooring work at Janta Inter College 2024 Janta Inter Dist: Nainital, Uttarakhand-262402 Dist: Nainital, Uttarakhand-262402 Dist: Nainital, Uttarakhand-262402 2024 N.A. Janta Inter Installation of Sanitary Napkin 2024 Dist: Nainital, Uttarakhand-262402 Dist: Nainital, Uttarakhand-263139 Dist: Nainital, Uttarakhand-263139 Dist: Nainital, Uttarakhand-263139 Installation of Sanitary Napkin 2024 N.A. Lal Bahadur Shastri Govt PG Dist: Nainital, Uttarakhand-263139 Dist: Nainital, Uttarakhand-263139 Dist Dist: Nainital, Uttarakhand-263139 Dist: Nainital, Uttarakhand-263139 Dist Dist Dist		construction of pillars, RCC road	262402	03rd	1.59	N.A.	Rajkiya Uchtar	Rajkiya Uchtar Madhymic
of steel door at Rajkiya Uchtar20232023Madhymic VidhyalayaVidhyalayaVidhyalayaMadhymic VidhyalayaVillage: GhoranalaVillage: GhoranalaDist: Nainital, Uttarakhand-26240221st1.56N.A.Dist: Nainital, Uttarakhand-26240221st1.56N.A.Construction of boundary wall and flooring work at Janta Inter College2024Janta InterConstruction of boundary wall and flooring work at Janta Inter College2024Janta InterInstallation of Sanitary Napkin26313906th0.24N.A.Installation of Sanitary Napkin26313906th0.24N.A.Vending Machine at Lal Bahadur Shastri Govt PG2023N.A.Lal BahadurShastri Govt PG College2023Dist. Nainital, Uttarakhand-263139Stastri Govt PGDist. Nainital, Uttarakhand-263139Dist. Nainital, Uttarakhand-263139Dist.Dist. Nainital, Uttarakhand-263139Dist. Nainital, Uttarakhand-263139Dist. Nainital, Uttarakhand-263139Dist.Dist. Nainital, Uttarakhand-263139	ø	, brick work with plaster, fixing		November,			Madhymic	Vidhyalaya
Madhymic VidhyalayaMadhymic VidhyalayaVillage: GhoranalaDist: Nainital, Uttarakhand-262402Dist: Nainital, Uttarakhand-262402Construction of boundary wall and flooring work at Janta Inter CollegeConstruction of boundary wall and flooring work at Janta Inter CollegeVillage: Bindukhatta, Dist: Nainital, Uttarakhand- 262402Dist: Nainital, Uttarakhand- 262402Dist: Nainital, Uttarakhand- 262402Dist: Nainital, Uttarakhand- 262402Dist: Nainital, Uttarakhand- 263139Dist: Nainital, Uttarakhand-263139Dist: Nainital, Uttarakhand-263139Dist: Nainital, Uttarakhand-263139Dist: Nainital, Uttarakhand-263139Dist: Nainital, Uttarakhand-263139	0	f steel door at Rajkiya Uchtar		2023			Vidhyalaya	Village: Ghoranala
Village: GhoranalaDist: Nainital, Uttarakhand-262402Dist: Nainital, Uttarakhand-262402Construction of boundary wall and flooring work at Janta Inter CollegeConstruction of boundary wall and flooring work at Janta Inter CollegeVillage: Bindukhatta, Dist: Nainital, Uttarakhand- 262402Dist: Nainital, Uttarakhand- 262402Dist: Nainital, Uttarakhand- 262402Installation of Sanitary NapkinVending Machine at Lal BahadurShastri Govt PG CollegeVillage: HalduchaurDist: Nainital, Uttarakhand-263139Dist: Nainital, Uttarakhand-263139Dist: Nainital, Uttarakhand-263139Dist: Nainital, Uttarakhand-263139	2	1adhymic Vidhyalaya						Dist: Nainital,
Dist: Nainital, Uttarakhand-262402Dist: Nainital, Uttarakhand-263139Dist: Nainital, Uttarakhand-263139	>	illage: Ghoranala						Uttarakhand-262402
Construction of boundary wall and flooring work at Janta Inter College flooring work at Janta Inter College village: Bindukhatta,1.56N.A.Janta Inter Janta Inter CollegeVillage: Bindukhatta, Dist: Nainital, Uttarakhand- 26240220242024CollegeNovember, Vending Machine at Lal Bahadur Shastri Govt PG College Nillage: Halduchaur0.24N.A.Lal BahadurShastri Govt PG College Installation of Sanitary Napkin Shastri Govt PG College Shastri Gut PG College0.24N.A.Lal BahadurShastri Gut PG College Shastri Gut PG College Village: Halduchaur26313906 th 0.24N.A.Lal BahadurDist: Nainital, Uttarakhand-263139Dist: Nainital, Uttarakhand-263139DistDistCollegeDist		vist: Nainital, Uttarakhand-262402						
flooring work at Janta Inter College Village: Bindukhatta, Dist: Nainital, Uttarakhand- 262402 Installation of Sanitary Napkin Vending Machine at Lal Bahadur Shastri Govt PG College Village: Halduchaur Shastri Govt PG College Village: Halduchaur Dist: Nainital. Uttarakhand-263139		construction of boundary wall and	262402	21 st	1.56	N.A.	Janta Inter	Janta Inter College
Village: Bindukhatta, Dist: Nainital, Uttarakhand- 262402 Installation of Sanitary Napkin Vending Machine at Lal Bahadur Shastri Govt PG College Village: Halduchaur Dist: Nainital. Uttarakhand-263139 Dist: Nainital. Uttarakhand-263139	<u> </u>	ooring work at Janta Inter College		February,			College	Village: Bindukhatta,
Dist: Nainital, Uttarakhand- 262402Dist: Nainital, Uttarakhand- 262402Lal BahadurInstallation of Sanitary Napkin26313906 th 0.24N.A.Lal BahadurVending Machine at Lal BahadurShastri Govt PG CollegeNovember,Shastri Govt PGCollege'Shastri Govt PG College20232023Dist: Nainital. Uttarakhand-263139College'	>	ʻillage: Bindukhatta,		2024				Dist: Nainital,
Installation of Sanitary Napkin26313906th0.24N.A.Lal BahadurVending Machine at Lal BahadurNovember,November,Shastri Govt PGShastri Govt PG College20232023CollegeVillage: HalduchaurLan Bahadur2023Dist: Nainital. Uttarakhand-263139		vist: Nainital, Uttarakhand- 262402						Uttarakhand- 262402
3ahadur November, Shastri Govt PG 2023 College		nstallation of Sanitary Napkin	263139	06 th	0.24	N.A.	Lal Bahadur	Lal Bahadur Shastri Govt PG
College College College	>	ending Machine at Lal Bahadur)		November,			Shastri Govt PG	College
	S	hastri Govt PG College		2023			College	Village: Halduchaur
	>	ʻillage: Halduchaur						Dist: Nainital,
		Dist: Nainital, Uttarakhand-263139						Uttarakhand-263139

Managing Director Chairperson – CSR Committee (DIN: 00040951) (DIN: 00022995)

Place: Mumbai Date: 07th May, 2024

Corporate Overview

Rajashree Birla

ANNUAL REPORT ON CSR ACTIVITIES (Contd.)

(

Century Textiles and Industries Limited Integrated Annual Report 2023-24 189

6

Annexure-III

REMUNERATION POLICY

Salient Features of Nomination and Remuneration Policy: POLICY RELATING TO THE REMUNERATION FOR THE MANAGING DIRECTOR, WHOLE TIME DIRECTOR, NON-EXECUTIVE/INDEPENDENT DIRECTOR, KMP AND SENIOR MANAGEMENT PERSONNEL

GENERAL:

- (a) The remuneration / compensation / commission etc. to the Managing Director, Whole-time Director, Non-Executive / Independent Director, KMP and Senior Management Personnel will be determined by the Committee and recommended to the Board for approval. The remuneration / compensation / commission etc. shall be subject to the prior/post approval of the shareholders of the Company and Central Government, wherever required.
- (b) The remuneration and commission to be paid to the Managing Director and Whole-time Director shall be in accordance with the percentage / slabs / conditions as per the provisions of the Companies Act, 2013 and the Rules made thereunder.
- (c) Increments to the existing remuneration / compensation structure linked to performance, should be clear and meet appropriate performance benchmarks and may be recommended by the Committee to the Board which should be within the slabs approved by the Shareholders in the case of Managing Director and Whole-time Director.
- (d) The Committee does not propose to fix the actual amounts of remuneration that may be payable to each individual key managerial personnel or senior management personnel. However, the management, whilst fixing the remuneration of any such key personnel must consider the following:
 - 1. The Industry practice for the same level of employment/office.
 - 2. Past performance/seniority of the concerned appointee.
 - The nature of duties and responsibilities cast upon such person by reason of his holding that office.
 - 4. The remuneration should be such that it provides adequate incentive to the person to give his best to the Company and feel essence of high satisfaction with his employment.
 - 5. The perquisites to be given to Managing Director, Whole-time Director/s, KMP & Senior Management Personnel will be as per industry practice and as may be recommended by the Committee to the Board.

REMUNERATION TO MANAGING DIRECTOR, WHOLE-TIME DIRECTOR, KMP AND SENIOR MANAGEMENT PERSONNEL:

The Managing Director, Whole-time Director / KMP and Senior Management Personnel shall be eligible for a monthly remuneration as may be approved by the Board on the recommendation of the Committee. The break-up of the pay scale and quantum of perquisites including, employer's contribution to P.F, pension scheme, medical expenses, club fees etc. shall be decided and approved by the Board on the recommendation of the Committee and approved by the shareholders and Central Government, wherever required, reflecting the short and long term performance objectives appropriate to the working of the Company and its goals.

REMUNERATION TO NON- EXECUTIVE / INDEPENDENT DIRECTOR:

(a) Remuneration / Commission:

The Committee noted that in the past the Company has paid remuneration to Non-Executive Directors by way of commission and if the Company's net profits computed for the purpose under the applicable provisions of the Companies Act, 2013 so permits in future, that practice should be restored. Commission may be paid within the monetary limit fixed and approved by the Board subject to the overall limit not exceeding 1% of the net profits of the Company computed as per the applicable provisions of the Companies Act, 2013.

(b) Sitting Fees:

The Non- Executive / Independent Director may receive remuneration by way of fees for attending meetings of Board or Committees thereof as may be recommended by the Committee and approved by the Board provided that the amount of such fees shall not exceed amount prescribed in this behalf by the Central Government from time to time. So far as the Sitting Fees are concerned, presently, for meetings of the various Committees, the same are at par for all the Committees. It should be suitably modified in due course keeping in mind the time and work involved for each of the Committees and the industry practice.



ANNEXURE IV

DISCLOSURE OF PARTICULARS WITH RESPECT TO CONSERVATION OF ENERGY, TECHNOLOGY ABSORPTION AND FOREIGN EXCHANGE EARNINGS AND OUTGO AS PRESCRIBED UNDER RULE 8(3) OF THE COMPANIES (ACCOUNTS) RULES, 2014

A. CONSERVATION OF ENERGY:

(i) the steps taken or impact on conservation of energy:

Textile Division:

- Revamping of existing Turbine to back pressure turbine.
- Replacement of HOT Insulation with Perlite Insulation.
- Reuse of media filter backwash water rejection by Small RO.
- Optimizing steam consumption in dearator.
- Replacement of VAM Chiller with Small capacity.

Pulp and Paper Division:

- Installation of New Evaporator 275 TPH.
- Boiler no. 8 MP heater taken in line to increase feed water temperature.
- Feed water power optimization.
- Cooling tower power optimization by cleaning condenser tubes.
- Installation of LED lights.
- Installation of VFD on cooling towers.
- Filtrate pump power optimization at Bagasse Pulp Mill (during off season).
- So2 circulation pump 110 KW motor replaced with 22 KW.
- (ii) The Steps taken by the unit for utilizing alternative sources of energy:

Textile Division:

• 3MW Renewable (Wind) power is purchased from Kutch Wind farm Pvt. Ltd. (KWDPL).

Pulp and Paper Division:

- Continued usage of Black Liquor & Pith (Biomass product) for steam generation.
- Continued usage of CMG at Tissue plant in place of LPG.
- Continued utilization of solar Energy.
- Continued utilization of Bark in Boiler 7&8 as a blending fuel for saving fossil fuels.

- During pine needle (perul) season continued burning pine needle (perul) as blending fuel for saving fossil fuels.
- Replacement of LHSH in place of FO.
- (iii) Capital investment on energy conservation equipment: ₹ 120.65 Crores

Textile Division:

- Revamping of existing Turbine to back pressure Turbine.
- Replacement of HOT Insulation with Perlite Insulation.
- Replacement of VAM Chiller with Small capacity.

Pulp and Paper Division:

New Evaporator.

B) TECHNOLOGY ABSORPTION:

(i) the efforts made towards technology absorption:

- New head box at WPP Plant.
- New CHM cutter at Paper Machine (PM) 3.
- Installation of new evaporator by shutting down of old evaporator 1.
- Retrofitting of breakers at PM 1,2,3, Board plant, Bagasse Pulp mill, Recovery & Fiberline.
- Relay upgradation at Bagasse Pulp Mill.
- ESP controller upgradation at Powerhouse & Recovery.
- Upgradation of PM 1 refine motor from 750 rpm to 600 rpm.
- PM 1 fan pump motor upgrade from 1000 to 750 rpm.
- PM 1& 2 Shower upgradation.
- Upgradation of Old ECH braking system with pneumatic braking system.
- BM 6 Miltex Sheeter unwind stand auto centering unit coupling upgradation.
- Board Machine drive section HMI upgradation.

Century Textiles and Industries Limited Integrated Annual Report 2023-24

DISCLOSURE OF PARTICULARS WITH RESPECT... (Contd.)

- Desuperheating pressure control converted to Auto control by providing Pressure Transmitter & Control Valve.
- At 21 MW TG, for Main steam temperature relay logic modification provided for low alarm & tripping.
- At Powerhouse Schreader makes solenoid valves changed with SMC / Genetic make solenoid valves for easy override to manual operation.
- Boiler 5/6/7/8 DCS Panel rack power supply upgraded from 110VAC coming from single transformer to 220VAC output (from UPS).
- . Enmass Boiler DCS controller upgraded from 451 to 457 due to this complex networking (multi networking & multi-media converters) eliminated. Now a single FO based network is there.
- Recovery in wash tank Butterfly type control valve changed with Ball valve type control valve to resolve the issue of frequent failure of internal gasket & metallic sheet.
- Bagasse Pulp Mill, in screen surge chest • outlet Optical type consistency transmitter installed in place of rotary type.
- At Fiberline, Air Dryer is installed in instrument airline to overcome the problem of frequent failure of control valves positioners.

(ii) the benefits derived as a result of above efforts:

- Reduction in Power consumption. •
- Quality Improvement. ٠
- Reduction in Steam consumption. .
- Increase in Renewable share.

(iii) in case of imported technology (imported during the last three years reckoned from the beginning of the financial year):

NIL

(iv) The expenditure incurred on Research and Development

	(₹ in Crore		
(a)	Capital expenditure	0.48	
(b)	Recurring expenditure	2.88	
(c)	Total	3.36	
(d)	Total R&D expenditure as a percentage of total turnover	0.06%	

FOREIGN EXCHANGE EARNINGS AND OUTGO: С.

The Foreign Exchange earned in terms of actual inflows during the year and Foreign Exchange outgo during the year in terms of actual outflows.

(;	₹ in Crores)
Foreign Exchange earned (inflow)	276.68
Foreign Exchange used (outflow)	1039.83

On behalf of the Board.

R. K. DALMIA	Y. P. DANDIWALA				
Managing Director	Director				
DIN: 00040951	DIN: 01055000				
Dated: 07th May 2024					

Dated: 07th May, 2024



Annexure-V

DETAILS PERTAINING TO REMUNERATION AS REQUIRED UNDER SECTION 197(12) OF THE COMPANIES ACT, 2013 READ WITH RULE 5(1) OF THE COMPANIES (APPOINTMENT AND REMUNERATION OF MANAGERIAL PERSONNEL) RULES, 2014

(i) The percentage increase in remuneration of each Director, Chief Financial Officer and Company Secretary during the financial year 2023-24, ratio of the remuneration of each Director to the median remuneration of the employees of the Company for the financial year 2023-24:

Sr. No.	Name of Director / KMP	Designation	Remuneration of Director / KMP for financial year 2023-24 (₹ in lacs)	% increase in Remuneration in the financial year 2023-24	Ratio of remuneration of each Director / to median remuneration of employees
1.	Mr. Kumar Mangalam Birla	Chairman	33.83	0.33	8.17
2.	Smt. Rajashree Birla	Non-Executive Non- Independent Director	37.28	8.00	9.00
3.	Mr. Yazdi P. Dandiwala	Non-Executive Independent Director	40.73	7.13	9.84
4.	Mr. Rajan A. Dalal	Non-Executive Independent Director	39.98	6.27	9.66
5.	Mr. Sohanlal K. Jain	Non-Executive Independent Director	37.98	3.29	9.17
6.	Ms. Preeti Vyas	Non-Executive Independent Director	37.88	7.10	9.15
7.	Mr. R. K. Dalmia	Managing Director	572.56	7.71	138.30
8.	Mr. Snehal Shah	Chief Financial Officer	203.61	17.93	NA
9.	Mr. Atul K. Kedia	Company Secretary	94.27	4.63	NA

(ii) The median remuneration of employees of the Company during the financial year 2023-24 was ₹ 4.14 lacs.

(iii) In the financial year, there was an increase of 3.24% in the median remuneration of employees.

(iv) There were 2,439 permanent employees on the roll of the Company as on 31st March, 2024.

- (v) Average percentage increase made in the salaries of employees other than Managerial Personnel in the last financial year i.e. 2023-24 was 10.66%. Whereas the average increase in the Managerial remuneration for the financial year 2023-24 was not comparable with 2022-23 as during the financial year 2022-23, Mr. J. C. Laddha ceased as Managing Director of the Company w.e.f. 12th August, 2022 and Mr. R. K. Dalmia ceased as Whole-time Director of the Company and became Managing Director of the Company w.e.f. the said date.
- (vi) It is hereby affirmed that the remuneration paid is as per the Remuneration Policy for Directors, Key Managerial Personnel and other Employees.

"FORM AOC-1"

Statement containing salient features of the financial statement of subsidiaries or associate companies or joint ventures

(Pursuant to first proviso to sub-section (3) of section 129 of the Companies Act, 2013 read with rule 5 of Companies (Accounts) Rules, 2014)

Part A: Subsidiaries

(₹ in Crores)

								(₹ in Crores)
Sr. No.	Name of the subsidiary	Birla Estates Private Limited	Birla Century Exports Private Limited	Birla Century International LLC (Subsidiary of Birla Century Exports Private limited)	Avarna Projects LLP (Subsidiary of Birla Estates Private Limited)	Birla Tisya LLP (Subsidiary of Birla Estates Private Limited)	Arnaa LLP (Subsidiary of Birla Estates Private	CTIL Community Welfare Foundation
1	The date since when subsidiary was acquired/ incorporated	26 th December 2017	13 th November 2018	19 th August 2019	19 th June 2019	21 st November 2019	24 th February 2022	02 nd November 2023
2	Reporting period for the subsidiary concerned, if different from the holding company's reporting period	Same as re	eporting peri	od of Century Tex	tiles and Indus	tries Limited		
3	Reporting currency and Exchange rate as on the last date of the relevant Financial year in the case of foreign subsidiaries	Indian Rupees	Indian Rupees	USD Exchange Rate as at 31 st March 2024: ₹ 83.37	Indian Rupees	Indian Rupees	Indian Rupees	Indian Rupees
4	Share capital	200.00	0.50	0.10	0.05	0.05	0.25	0.01
5	Reserves and surplus	(139.61)	(0.40)	(0.11)	(2.52)	(7.18)	(8.92)	-
6	Total assets	2431.74	0.11	-	960.28	339.07	160.51	0.01
7	Total Liabilities	2371.35	0.02	-	962.70	346.15	168.94	-
8	Investments	0.35	-	-	-	-	-	-
9	Turnover	605.54	-	0.20	222.02	-	-	0.01
10	Profit / (Loss) before taxation	(6.06)	(0.19)	1.86	24.03	(2.64)	(8.75)	-
11	Provision for taxation	(1.03)	-	-	2.75	4.47	-	-
12	Profit / (Loss) after taxation	(7.09)	(0.19)	1.86	26.78	1.83	(8.75)	-
13	Proposed Dividend	-	-	-	-	-	-	-
14	Extent of shareholding (in percentage)	100%	100%	100%	50%	40%	47%	100%

Notes:

- 1. Names of subsidiaries which are yet to commence operations: NIL
- 2. Names of subsidiaries which have been liquidated or sold during the year: NIL
- 3. Avarna Projects LLP, Birla Tisya LLP and Birla Arnaa LLP have been considered as the subsidiaries of Birla Estates Private Limited as per Ind AS.



Part B: Associates and Joint Ventures

Sr. No.	Name of Associates or Joint Ventures	Industry House Limited	Birla Advanced Knit Private Limited
1	Latest audited Balance Sheet Date	31 st March 2023	31 st March 2024
2	Date on which the Associate or Joint Venture was associated or acquired	27 th November 1952	14 th July, 2021
3	Shares of Associate or Joint Ventures held by the company on the year end		
	a. Number of shares	5,625 Equity Shares	2,50,00,000 Equity Shares
	b. Amount of Investment in Associates or Joint Venture	0.04	25.00
	c. Extent of Holding (in percentage)	35.28%	50.00%
4	Description of how there is significant influence	No significant influence as per Ind AS 28	Joint Venture
5	Reason why the associate/joint venture is not consolidated	As the Company (Century Textiles and Industries Limited) does not have significant influence over Industry House Limited, the Company has not considered it as an associate as per Ind AS 28 "Investment in Associates and Joint Ventures" and hence not consolidated	Consolidated
6	Net worth attributable to shareholding as per latest audited Balance Sheet	4.31	0.76
7	Profit or Loss for the year attributable to shareholding as per latest audited Balance Sheet	(0.01)	(22.40)
	i. Considered in Consolidation	No	Yes
	ii. Not Considered in Consolidation	(0.01)	-

Notes:

- 1. Names of Associates and Joint Ventures which are yet to commence operations: NIL
- 2. Names of Associates and Joint Ventures which have been liquidated or sold during the year: NIL

For and on behalf of Board of Directors of Century Textiles and Industries Limited

Directors

Kumar Mangalam Birla-DIN No: 00012813 Rajashree Birla-DIN No: 00022995 Yazdi P. Dandiwala-DIN No: 01055000 Rajan A. Dalal-DIN No: 00546264 Sohanlal K. Jain-DIN No: 02843676 Preeti Vyas-DIN No: 02352395

Atul K.Kedia Sr. Vice President (Legal) & Company Secretary **Snehal Shah** Chief Financial Officer

Mumbai : 07 May 2024

R.K.Dalmia Managing Director DIN No: 00040951

Century Textiles and Industries Limited Integrated Annual Report 2023-24

CORPORATE GOVERNANCE REPORT

A report on Corporate Governance is set out in compliance with the Corporate Governance requirements as stipulated in Regulation 34(3) read with Schedule V of the Securities and Exchange Board of India (Listing Obligations and Disclosure Requirements) Regulations, 2015 ('Listing Regulations').

I. THE COMPANY'S PHILOSOPHY ON CORPORATE GOVERNANCE:

Corporate Governance refers to a set of laws, regulations and good practices that enables an organisation to perform its business efficiently and ethically to generate long-term wealth and create value for all its stakeholders. Good Corporate Governance emerges from the application of the best and sound management practices and compliance with the laws coupled with adherence to the highest standards of transparency and business ethics.

Aditya Birla Group ("Group") is committed towards the adoption of the best Corporate Governance practices and its adherence in true spirit, at all times. As a part of the Group, we feel proud to belong to a Group whose visionary founders laid the foundation stone for good governance and sustainable businesses long back and made it an integral principle of the business. Your Company continuously endeavours for excellence and at the same time focuses on enhancement of long-term stakeholder value through adoption of best governance and disclosure practices.

II. BOARD OF DIRECTORS:

(a) Composition of the Board:

As on 31st March, 2024, the Board of Directors comprises seven members consisting of six Non-Executive Directors who account for eighty five percent of the Board's strength as against the minimum requirement of fifty percent as per the Listing Regulations. The Non-Executive Directors are eminent professionals, having considerable professional experience in their respective fields. The composition is as under:-

Name of the Director	Indian Public which he/she is a held in		Shares held in the	List of Directorship held in other Listed Companies and its Category of Directorship N-(Non-Executive, Non-Independent		
		Companies ^s	Member	Chairman		Director) I-(Non-Executive, Independent Director) E-(Executive Director)
Mr. Kumar Mangalam Birla - Chairman [DIN: 00012813]	Promoter - Non- Executive	07	-			 Grasim Industries Limited(N) Hindalco Industries Limited(N) UltraTech Cement Limited(N) Aditya Birla Fashion and Retail Limited (N) Aditya Birla Capital Limited (N) Vodafone Idea Limited (N)
Smt. Rajashree Birla [DIN: 00022995]	Promoter- Non- Executive	05	-		-	 Grasim Industries Limited(N) Hindalco Industries Limited(N) UltraTech Cement Limited(N) Pilani Investment and Industries Corporation Limited (N) Century Enka Limited (N)



Name of the Director	Category of Director	Directorships in other Indian Public Limited	Committee(s) of which he/she is a		No. of Shares held in the Company	List of Directorship held in other Listed Companies and its Category of Directorship N-(Non-Executive, Non-Independent	
		Companies⁵	Member	Chairman		Director) I-(Non-Executive, Independent Director) E-(Executive Director)	
Mr. Yazdi P. Dandiwala [DIN: 01055000]	Independent- Non-Executive	05	05	-	-	 Hindalco Industries Limited(I) Pilani Investment and Industries Corporation Limited(I) Grasim Industries Limited(I) Rashi Peripherals Limited(I) 	
Mr. Rajan A. Dalal [DIN: 00546264]	Independent-Non- Executive	02	01	01	-	 Sutlej Textiles and Industries Limited (I) Hindustan Composites Limited (I) 	
Mr. Sohanlal K. Jain [DIN: 02843676]	Independent- Non-Executive	01	02	02	-	1. Century Enka Limited (I)	
Ms. Preeti Vyas ³ [DIN: 02352395]	Independent- Non-Executive	03	-	-	-	 Aditya Birla Fashion and Retail Limited (I) TCNS Clothing Company Limited (I) 	
Mr. R. K. Dalmia [DIN: 00040951]	Executive- Managing Director	04	-	-	7,150	-	

[®] Committee positions only of the Audit Committee and Stakeholders' Relationship Committee in Public Limited Companies have been considered.

^s Directorship is excluding Private Limited Companies, Foreign Companies and Companies under Section 8 of the Companies Act, 2013.

Notes:

- 1. In terms of provisions of the Companies Act, 2013, Smt. Rajashree Birla is related to Mr. Kumar Mangalam Birla being her son, except this, no director is related to any other director on the Board.
- 2. Memberships of the Directors in various Committees are within the permissible limits of the Listing Regulations.
- 3. Ms. Preeti Vyas (DIN: 02352395) completed her first term of five years as Independent Director on 31st March, 2024. On recommendation of the Nomination and Remuneration Committee and Board of Directors, Shareholders of the Company approved the reappointment of Ms. Vyas as an Independent Director for a second term of five years commencing from 1st April, 2024 up to 31st March, 2029 (both days inclusive). The said approval was received on 20th March, 2024, by way of a special resolution passed through Postal ballot.
- 4. The Board of Directors at its meeting held on 7th May, 2024, has appointed Mr. Sunirmal Talukdar (DIN: 00920608) & Mr. Pramod Kabra (DIN: 02252403) as Independent Directors of the Company w.e.f. 24th July, 2024, subject to the approval of the shareholders at the ensuing Annual General Meeting of the Company.

(b) Board Meetings and attendance of Directors:

(i) The members of the Board have been provided with the requisite information mentioned in the Listing Regulations well before the Board Meetings.

- (ii) During the year, the Board of Directors met 8 (eight) times on 24th April, 2023, 23rd May, 2023, 11th July, 2023, 19th July, 2023, 18th August, 2023, 20th October, 2023, 2nd February, 2024 and 22nd March, 2024. The maximum interval between any two meetings held during the year did not exceed 120 days.
- (iii) The attendance recorded for each of the Directors at the Board Meetings during the year ended as on 31st March, 2024 and of the last Annual General Meeting (AGM) is as under:-

Name of Board of Directors	Number o	Number of meetings		
	Held during the	Attended during	27 th July, 2023	
	tenure	the tenure		
Mr. Kumar Mangalam Birla	08	01	Yes	
Smt. Rajashree Birla	08	07	Yes	
Mr. Yazdi P. Dandiwala	08	08	Yes	
Mr. Rajan A. Dalal	08	08	No	
Mr. Sohanlal K. Jain	08	06	Yes	
Ms. Preeti Vyas	08	07	Yes	
Mr. R. K. Dalmia	08	07	Yes	

(c) Code of Conduct:

The Company has framed a Code of Conduct for the members of the Board of Directors and Senior Management Personnel of the Company. The said Code of Conduct is available on the website of the Company i.e. www. centurytextind.com. The declaration by Mr. R. K. Dalmia, Managing Director of the Company regarding compliance by the Board members and Senior Management Personnel, with the said Code of Conduct is given as Annexure A to this report. In addition to this, a separate Code of Conduct for dealing in equity shares and other securities conferring voting rights in the Company is also in place and has been complied with.

(d) Chart or a Matrix setting out the Skills/Expertise/Competencies of the Board of Directors:

The Board of Directors of the Company possess the requisite skills/expertise/competencies in the context of its businesses to function effectively. The core skills/expertise/competencies that are available with the Directors are as under:

Name of Directors	(Skills/Expertise/Competencies)
Mr. Kumar Mangalam Birla	Business Strategy, Planning and Corporate Management
Smt. Rajashree Birla	Corporate Management and Discharge of Corporate Social Responsibility
Mr. Yazdi P. Dandiwala	Legal Compliance and Risk Management
Mr. Rajan A. Dalal	Accounting and Financial Skills
Mr. Sohanlal K. Jain	Legal Compliance and Risk Management
Ms. Preeti Vyas	Designing and Communication, Advertising and Media
Mr. R. K. Dalmia	Production, Marketing, Accounting and Financial Skills

All directors of the Company have expertise in the field of Corporate Governance.

e) Confirmation from the Board of Directors in context to Independent Directors:

The Board of Directors has confirmed that in the opinion of the board, the Independent Directors fulfill the conditions specified in Listing regulations and are independent of the management.



f) Detailed reasons for the resignation of an Independent Director who resigns before the expiry of his/her tenure along with a confirmation by such director that there are no other material reasons other than those provided:

No Independent Director has resigned before the expiry of his/her tenure.

III. COMMITTEES OF THE BOARD OF DIRECTORS:

The Board has constituted various Committees of Directors with respective terms of reference as per the provisions of the Listing Regulations and the Companies Act, 2013 (the Act) to deal with matters and plays a vital role in improving the Board effectiveness in the areas where more focus and extensive discussions are required. The composition of the committees of the Board as on 31st March, 2024 are as follows:

Audit	Nomination and	Stakeholders'	Corporate	Risk		Finance	Prevention of
Committee	Remuneration	Relationship	Social	Management		Committee	Insider Trading
	Committee	Committee	Responsibility Committee	Committee	Independent Directors		Regulations Committee
Mr. Yazdi P. Dandiwala (Chairman)	Mr. Rajan A. Dalal (Chairman)	Mr. Rajan A. Dalal (Chairman)	Smt. Rajashree Birla (Chairperson)		Mr. Yazdi P. Dandiwala	Mr. Yazdi P. Dandiwala	Mr. Yazdi P. Dandiwala (Chairman)
Mr. Rajan A.	Mr. Kumar	Mr. Yazdi P.	Mr. Yazdi P.	Mr. Rajan A.	Mr. Rajan A	Mr. Rajan A.	Mr. Rajan A.
Dalal	Mangalam Birla	Dandiwala	Dandiwala	Dalal	Dalal	Dalal	Dalal
Mr. Sohanlal	Mr. Yazdi P.	Ms. Preeti	Mr. Rajan A.	Mr. Sohanlal	Mr. Sohanlal	Mr. R. K.	Mr. R. K. Dalmia
K. Jain	Dandiwala	Vyas	Dalal	K. Jain	K. Jain	Dalmia	
Ms. Preeti Vyas	Mr. Sohanlal K. Jain	Mr. R. K. Dalmia	Mr. R. K. Dalmia	Mr. R. K. Dalmia	Ms. Preeti Vyas		

a. Audit Committee:

The Audit Committee was constituted by the Board at its meeting held on 27th May, 2000 and was reconstituted on 05th May, 2014. All the members of the Audit Committee are Non-Executive Independent Directors and are financially literate and one member has accounting and related financial management expertise.

During the year four meetings of the Audit Committee were held i.e. on 24th April, 2023, 19th July, 2023, 20th October, 2023 and 2nd February, 2024.

The details of composition as on 31st March, 2024 and attendance of the members at the Audit Committee meeting held during FY2023-24 are as given below:

Name of the members of the Audit Committee	Number of meetings		
	Held during the tenure	Attended during the tenure	
Mr. Yazdi P. Dandiwala (Chairman)	04	04	
Mr. Rajan A. Dalal	04	04	
Mr. Sohanlal K. Jain	04	03	
Ms. Preeti Vyas	04	03	

At the invitation of the Company, representatives from various divisions of the Company, Internal Auditors, Cost Auditors, Statutory Auditors, Chief Financial Officer and Company Secretary, who acted as Secretary to the Audit Committee, also attended the Audit Committee meetings to respond to queries raised at the Committee meetings.

The role and Terms of Reference of the Audit Committee cover the matters specified for Audit Committee under Listing Regulations as well as in Section 177 of the Act.

b. Nomination and Remuneration Committee:

The brief description of the terms of reference of Nomination and Remuneration Committee (NRC) is to guide the Board in relation to the appointment and removal, identifying persons and to recommend / review remuneration of the directors including Executive Director, Key Managerial Personnel (KMP) and Senior Management Personnel.

Remuneration policy of the Company is directed towards rewarding performance, based on review of achievements on a periodical basis. The remuneration policy is in accordance with the existing industry practice.

Nomination and Remuneration Committee has presently four Non-Executive Directors as its members comprising of three Independent Directors and one Promoter Director (i.e. Chairperson of the Company).

During the year, four meetings of the NRC were held i.e. on 24th April, 2023, 22nd June, 2023, 18th August, 2023 and 2nd February, 2024. The recommendations of the NRC have been accepted by the Board.

The details of composition as on 31st March, 2024 and attendance of the members at the NRC meetings held during FY2023-24 are as given below:

Name of the members of Nomination and Remuneration	Number of meetings		
Committee	Held during the tenure	Attended during the tenure	
Mr. Rajan A. Dalal (Chairman)	04	03	
Mr. Kumar Mangalam Birla	04	-	
Mr. Yazdi P. Dandiwala	04	04	
Mr. Sohanlal K. Jain	04	04	

Performance evaluation criteria for Independent Directors:

The framework used to evaluate the performance of the Independent Directors is based on the expectation that they are performing their duties in a manner which should create and continue to build sustainable value for the shareholders, and in accordance with the duties and obligations imposed upon them. The performance of the Independent Directors is evaluated, with emphasis on:

- · Time invested in understanding the Company and its unique requirements;
- External knowledge and perspective;
- Views expressed on the issues discussed at the Board; and
- Keeping updated on areas and issues that are likely to be discussed at the Board.

c. Stakeholders' Relationship Committee:

Stakeholders' Relationship Committee (SRC) of the Board comprises of three Non-Executive Independent Directors and one Executive Director. The composition of the Committee complies with the requirements of the Listing Regulations and the Act.

During the year, one meeting of the SRC was held i.e. on 29th January, 2024.

The details of composition as on 31st March, 2024 and attendance of the members at the SRC meeting held during FY2023-24 are as given below:



Name of the members of Stakeholders' Relationship	Number	Number of meetings			
Committee	Held during the tenure	Attended during the tenure			
Mr. Rajan A. Dalal (Chairman)	01	01			
Mr. Yazdi P. Dandiwala	01	01			
Ms. Preeti Vyas	01	01			
Mr. R. K. Dalmia	01	01			

The Company Secretary viz. Mr. Atul K. Kedia has been designated as the Compliance Officer.

Details of Shareholders' complaints as on 31st March, 2024:

Number of complaints received during the financial year	32
Number of complaints resolved during the financial year	32
Number of pending complaints as on 31 st March, 2024	0

d. Risk Management Committee:

The Board of Directors of the Company has constituted the Risk Management Committee of the Board, and the composition is in line with the provisions of the Listing Regulations. Presently it comprises of three Non-Executive Independent Directors and one Executive Director. There is no regular Chairman appointed for the Committee, the members themselves elect a Chairman for each meeting of the Committee.

During the year, two meetings of the Risk Management Committee were held i.e. on 6th September, 2023 and 28th February, 2024.

The details of composition as on 31st March, 2024 and attendance of the members at the Risk Management Committee meetings held during FY2023-24 are as given below:

Name of the members of Risk Management Committee	Number of meetings			
	Held during the tenure	Attended during the tenure		
Mr. Yazdi P. Dandiwala	02	02		
Mr. Rajan A. Dalal	02	-		
Mr. Sohanlal K. Jain	02	01		
Mr. R. K. Dalmia	02	02		

The terms of reference of the Risk Management Committee cover the matters as specified under Part D of Schedule II of Listing Regulations for Risk Management Committee.

e. Corporate Social Responsibility (CSR) Committee:

The Board of Directors of the Company has constituted a Corporate Social Responsibility (CSR) Committee of the Board presently comprising of one Non-Executive Promoter Director and two Non-Executive Independent Directors and one Executive Director.

The CSR committee recommends to the Board, the CSR activities to be undertaken during the year and the amount to be spent on the activities. The CSR Committee monitors the progress of the activities and amount spent.

During the year three meetings of the committee were held i.e. on 20th April, 2023, 17th October, 2023 and 29th January, 2024.

The details of composition as on 31st March, 2024 and attendance of the members at the CSR Committee meetings held during FY2023-24 are as given below:

Century Textiles and Industries Limited Integrated Annual Report 2023-24

Name of the members of Corporate Social Responsibility	Number of meetings		
Committee	Held during the tenure	Attended during the tenure	
Smt. Rajashree Birla (Chairperson)	03	03	
Mr. Yazdi P. Dandiwala	03	03	
Mr. Rajan A. Dalal	03	03	
Mr. R. K. Dalmia	03	03	

f. Committee of Independent Directors:

The Board of Directors of the Company has constituted a Committee of Independent Directors of the Board presently comprising of four Non-Executive Independent Directors viz. Mr. Yazdi P. Dandiwala, Mr. Rajan A. Dalal, Mr. Sohanlal K. Jain and Ms. Preeti Vyas.

During the year, one meeting of the Committee of Independent Director was held i.e. on 27th March, 2024, which was attended by all the members as aforesaid.

g. Finance Committee:

The Board of Directors of the Company has constituted a Finance Committee of the Board presently comprising of two Non-Executive Independent Directors and one Executive Director. There is no regular Chairman appointed for the Committee, the members themselves elect a Chairman for each meeting of the Committee.

During the year, four meetings of the Finance Committee were held i.e. on 30th May, 2023, 31st May, 2023, 29th February, 2024 and 1st March, 2024.

The details of composition as on 31st March, 2024 and attendance of the members at the Finance Committee meetings held during the FY2023-24 are as given below:

Name of the members of Finance Committee	Number of meetings	
	Held during the tenure	Attended during the tenure
Mr. Yazdi P. Dandiwala	04	04
Mr. Rajan A. Dalal	04	02
Mr. R. K. Dalmia	04	03

h. Prevention of Insider Trading Regulations Committee:

The Board of Directors of the Company had constituted a Prevention of Insider Trading Regulations (PITR) Committee presently comprising of two Non-Executive Independent Directors and one Executive Director.

During the year, one meeting of the Prevention of Insider Trading Regulations Committee was held i.e. on 28th November, 2023.

The details of composition as on 31st March, 2024 and attendance of the members at the PITR Committee meeting held during FY2023-24 are as given below:

Name of the members of Prevention of Insider Trading	Number of meetings		
Regulations Committee	Held during the tenure	Attended during the tenure	
Mr. Yazdi P. Dandiwala (Chairman)	01	01	
Mr. Rajan A. Dalal	01	01	
Mr. R. K. Dalmia	01	-	



IV. REMUNERATION OF DIRECTORS:

Remuneration to Non-Executive Directors is decided by the Board of Directors as authorized by the Articles of Association of the Company and within the limits set out in Section 197 of the Act. The members of the Company have in their meeting held on 18th July, 2022, authorised the Board of Directors of the Company to pay commission to Non-Executive Directors within the limits as set out in Section 197(1) of the Act, for a period of 5 years w.e.f. 01st April, 2022. The Board of Directors of the Company each year determines the quantum of commission payable to Non-Executive Directors considering the performance of the Company for the said year. The rates of sitting fees paid to the Non-Executive Directors for attending each meeting are mentioned hereunder:

Particulars	Sitting fees per meeting
	(In ₹)
Board	50,000
Audit committee	25,000
All other Committees	15,000

Sr. Name of the Directors **Remuneration paid / payable** No. (All figures in Rupees) Sitting fees paid^a **Commission payable** Total Mr. Kumar Mangalam Birla 50,000 33,33,333 33,83,333 Smt. Rajashree Birla 3.95.000 33.33.333 37,28,333 Mr. Yazdi P. Dandiwala 7,40,000 33,33,333 40,73,333 Mr. Rajan A. Dalal 6,65,000 33,33,333 39,98,333 Mr. Sohanlal K. Jain 4,65,000 33.33.334 37.98.334 Ms. Preeti Vyas 4,55,000 33,33,334 37,88,334 **Executive Director Remuneration^b** Mr. R. K. Dalmia - Managing Director Salary and allowances 5,42,51,572 Contribution to Provident Fund 11,70,999 14,63,751 Superannuation Fund Perquisites 3,69,600 Total 5,72,55,922

Details of sitting fees and remuneration paid/payable to Directors:

a. Sitting fees for attending meetings of the Board and/or Committee thereof.

b. As the employee-wise break up of liability on account of Employee Benefits based on actuarial valuation is not available, the amount relatable to the Managing Director is not considered.

Notes:

1. None of the Non-Executive Directors have any material financial interest in the Company apart from the remuneration by way of fees and commission received by them. Certain professional services were rendered to the Company by a firm in which a Non-Executive Director is a partner. In the opinion and judgment of the Board, this did not affect the independence of the said director.

- 2. There is no severance fee or stock option in the case of the aforesaid managerial personnel. The respective tenure of the aforesaid managerial personnel shall be governed by the resolutions passed by the shareholders in general meeting with a notice period of three months by either side.
- Commission to Non-Executive Directors including Independent Directors for financial year 2023-24 will be paid after the accounts are approved by the shareholders at the ensuing Annual General Meeting scheduled to be held on 23rd July, 2024.
- 4. Directors' commission amount is exclusive of applicable Goods and Service Tax (GST) which shall be borne by the Company.

V. EMPLOYEE STOCK OPTION SCHEME (CTIL EMPLOYEE STOCK OPTION SCHEME 2023):

At a meeting held on 16th January, 2023, the Board of Directors approved the formulation of an Employee Stock Option Scheme viz. CTIL Employee Stock Option Scheme 2023 ("ESOS 2023" or "Scheme") in terms of the Securities and Exchange Board of India (Share Based Employee Benefits & Sweat Equity) Regulations, 2021 (SEBI SBEB and SE Regulations). The Board mandated the Nomination and Remuneration Committee to implement and administer ESOS 2023. The Shareholders of the Company have approved ESOS 2023 on 9th March, 2023 by way of postal ballot under which the Company may create, offer, and grant from time to time, in one or more tranches, not exceeding 17,25,000 employee stock options to its employees as defined in the aforesaid scheme working exclusively with the Company and its group company(ies) (as defined under SEBI SBEB and SE Regulations) including subsidiary company(ies) and associate company(ies) of the Company. For implementation of the Scheme, a trust viz. 'CTIL Employee Welfare Trust' was formed which acquired 12,52,480 equity shares of the Company through secondary acquisition on the platform of a recognized Stock Exchange for cash consideration during the year. As per Ind AS, purchase of own equity shares is treated as treasury shares and is disclosed under 'Other Equity' in the Financial Statements. As on 31st March, 2024, the trust holds 12,52,480 equity shares of your Company for transfer to the eligible employees under the Scheme upon exercise of options. Each option when exercised would be converted into one fully paid-up equity share of ₹ 10/- each of the Company. Further, the Company has granted 12,27,535 options to the employees of its wholly owned subsidiary viz. Birla Estates Private Limited as per the Scheme.

The Scheme is in compliance with the SEBI SBEB and SE Regulations and the approval of the shareholders and a certificate to that effect from the secretarial auditors of the Company will be available on our website www.centurytextind.com for inspection by the shareholders.

VI. SENIOR MANAGEMENT PERSONNEL:

The details of change in Senior Management Personnel (SMP) of the Company during FY 2023-24 and SMP as on 31st March, 2024 are as follows:

Name of the Senior Management	Designation	Date of change	Reason for change	
Personnel				
Mr. Arun Gaur	Chief Human Resource Officer	30 th June, 2023	Retirement	
Mr. Vinod Chaturvedi	Chief Human Resource Officer	1 st July, 2023	Appointment (1)	
Mr. Vijay Kaul	Chief Executive Officer - Century Pulp	29th March,	Demise (2)	
	& Paper, division of the Company	2024		
Mr. Snehal Shah	Chief Financial Officer	-	-	
Mr. Atul K. Kedia	Company Secretary	-	-	

(1) Mr. Vinod Chaturvedi resigned from the office w.e.f. 29th May, 2024 and Mr. Anand Tripathi appointed as Chief Human Resource Officer w.e.f. 1st June, 2024.

(2) Mr. Ajay Kumar Gupta is appointed as CEO – Century Pulp & Paper division of the Company w.e.f. 1st June, 2024.



FOR SHAREHOLDERS' INFORMATION:

VII. GENERAL BODY MEETINGS:

(a) (i) The details of Annual General Meetings held in the last three years and the Special Resolution(s) passed thereat are as under.

Year	AGM	Day, Date and Time	Venue	Special Resolution passed
2021	124 th	Friday; 16 th July, 2021; 02:30 p.m.	Conducted through Video Conferencing from the Registered office of the Company at Century Bhavan, Dr. Annie Besant Road, Worli, Mumbai 400 030.	 Approval of remuneration paid to Mr. J.C. Laddha, Managing Director for the year ended 31st March, 2021. Approval of the remuneration paid to Mr. R.K. Dalmia, Whole-time Director for the year ended 31st March, 2021.
2022	125 th	Monday; 18 th July, 2022; 02:30 p.m.	-do-	There was no matter which required passing of Special Resolution.
2023	126 th	Thursday; 27 th July, 2023; 02:30 p.m.	-do-	 Re-appointment of Smt. Rajashree Birla as a Non-Excutive Director. Approval of amendments in Article 73(i) of Articles of Association of the Company.

(ii) The details of Extra-Ordinary General Meeting held in the last three years are as under.

No Extra- Ordinary General Meeting was held in the last three years.

(b) Postal Ballot:

i. Details of special resolution passed last year through postal ballot:

During the year, the Company has sought the approval of members through postal ballot via remote e-voting for the following special resolution:

Date of Postal Ballot	Date of Passing of	Brief particulars of the resolution	
Notice	Postal Ballot		
8 th February, 2024	20 th March, 2024	Reappointment of Ms. Preeti Vyas as an Independent Director of the Company for second term of five consecutive years with effect from 1 st April, 2024 to 31 st March, 2029.	

ii. Details of voting pattern:

Total Shares	No. of votes	In favour		Against	
	polled	No. of votes	% of votes	No. of votes	% of votes
11,16,95,680	8,13,91,946	7,61,85,242	93.60	52,06,704	6.40

iii. Person who conducted the postal ballot exercise?

The Company had appointed Mr. Gagan B. Gagrani, Practicing Company Secretary, Membership No. FCS 1772 and C.P. No. 1388 as the scrutinizer for conducting Postal Ballot through e-voting process in a fair and transparent manner.

iv. Whether any special resolution is proposed to be conducted through postal ballot?

Special Resolutions to be passed at the ensuing Annual General Meeting of the Company are not proposed to be put through postal ballot. However, for other special resolutions, if any, in the future, the same will be decided at the relevant time.

v. Procedure followed for postal ballot:

Pursuant to and in compliance with the provisions of Sections 108, 110 and other applicable provisions, if any, of the Act read with Rules 22 and 20 of the Companies (Management and Administration) Rules, 2014 and Regulation 44 of the Listing Regulations, Secretarial Standard-2 on General Meetings ('SS-2'), read with the guidelines prescribed by the Ministry of Corporate Affairs ('MCA') for holding general meetings/conducting postal ballot process through e-voting vide General Circular No. 09/2023 dated 25th September, 2023 along with other relevant General Circulars issued by the MCA from time to time, and other applicable laws and regulations, as amended from time to time (including any statutory modification(s) or re-enactment thereof for the time being in force), the notice was sent to the Members of the Company to transact the special business as set out in the postal ballot notice for passing Special Resolution, as applicable, by remote e-voting process only.

The Company had provided facility to the Members to exercise voting through electronic voting system ('remote e-voting') on the e-voting platform provided by National Securities Depository Limited ('NSDL').

Members whose names appear in the Register of Members / List of Beneficial Owners as on the cut-off date i.e., Friday, 9th February, 2024 were eligible to cast their votes on the resolutions set out in the Notice.

The Scrutiniser, after the completion of scrutiny, submitted his report in accordance with the provisions of the Act, the Rules framed thereunder and the SS-2. The consolidated results of the voting by postal ballot and e-voting were then announced on 20th March, 2024 and are also available on the Company's website at www.centurytextind.com besides being communicated to BSE Limited ('BSE') and National Stock Exchange of India Limited ('NSE').

VIII. MEANS OF COMMUNICATION:

(a)	Quarterly results:	
	(i) Newspapers wherein results normally published	Financial Express, All India editions.
	in	Loksatta, Mumbai edition.
	(ii) Any website, where displayed	www.centurytextind.com
	(iii) Whether it also displays official news releases	Official news releases are displayed on the website. As and
	and presentations made to Institutional	when any presentation is made to Institutional investors /
	investors/to the analysts	analysts, the same are also displayed on the website.
(b)	Shareholders' grievances / complaints:	•
	Grievance Redressal division's E-mail ID for investors	ctil.investorrelations@adityabirla.com



IX. GENERAL SHAREHOLDER INFORMATION:

(a) Annual General Meeting to be held:

- Day : Tuesday
- Date : 23rd July, 2024
- Time : 02:30 P.M

Venue : Through Video Conferencing or other Audio-Visual Means

(b)	Financial Year	:	2024-25
	First Quarterly Results	:	On or before 14 th August, 2024
	Second Quarterly Results	:	On or before 14 th November, 2024
	Third Quarterly Results	:	On or before 14 th February, 2025
	Audited Yearly Results for the	:	On or before 30 th May, 2025
	year ending 31 st March, 2025		

(c) Dates of Book Closure:

Friday, 12th July, 2024 to Tuesday, 23rd July, 2024 (Both days inclusive).

(d) Dividend payment date:

Dividend on equity shares will be made payable on or after Thursday, 25th July, 2024 once approved. In respect of shares held in physical form, the dividend will be paid to those shareholders whose name appear in the Register of Members as at Tuesday, 23rd July, 2024. In respect of shares held in electronic form, the dividend will be paid on the basis of beneficial ownership position as per the data to be furnished by National Securities Depository Limited (NSDL) and Central Depository Services (India) Limited (CDSL) for this purpose.

(e) Stock Exchange related information:

(i) Listing on Stock Exchanges:

Equity Shares	Privately-placed Redeemable Non-Convertible Debentures
BSE Limited Phiroze Jeejeebhoy Towers, Dalal Street, Mumbai – 400 001.	BSE Limited Phiroze Jeejeebhoy Towers, Dalal Street, Mumbai – 400 001.
National Stock Exchange of India Limited Exchange Plaza, Bandra Kurla Complex, Bandra (East), Mumbai – 400 051.	

Sr. No.	Particulars	Name of Stock Exchange where securities are listed	Stock codes	ISIN Number
1.	Equity shares	BSE Limited	500040	INE055A01016
		National Stock Exchange of India Limited	CENTURYTEX	
2.	Secured Redeemable Non-Convertible Debentures (privately placed) (XIX Series)	BSE	973812*	INE055A07104
3.	Unsecured Redeemable Non-Convertible Debentures (privately placed)(XX Series)	BSE	974571	INE055A08029
4.	Unsecured, Redeemable, Non-Convertible Debentures (privately placed)(XXI Series)	BSE	947877	INE055A08037
5.	Unsecured, Redeemable, Non-Convertible Debentures (privately placed)(XXII Series)	BSE	975457	INE055A08045

(ii) Stock codes and ISIN numbers for the Company's Listed securities:

*On 22nd February, 2022, 2500 NCDs of ₹ 10,00,000/- each aggregating to ₹ 250 crores were issued with availability of put option. On 22nd February, 2024, 2380 NCDs of ₹ 238 crores have been redeemed pursuant to put option exercised by the Debenture holders.

Notes:

- i) Listing fees have been paid to the Stock Exchanges for the financial year 2024-25.
- Depository connectivity: National Securities Depository Limited
 Central Depository Services (India) Limited

(f) Market price data:

The details of monthly highest & lowest closing quotations of the equity shares of the Company during financial year 2023-24 are as under :-

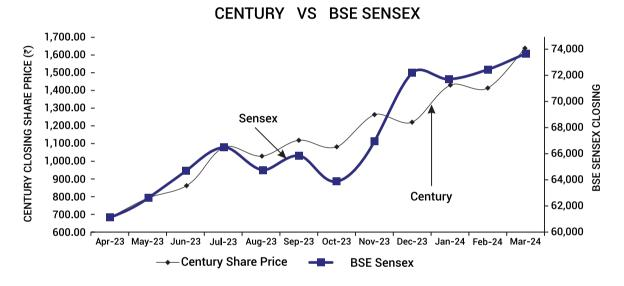
				(in ₹ per share)	
Month	BSE Limit	BSE Limited		National Stock Exchange of India Limited	
	High	Low	High	Low	
April, 2023	683.15	644.75	682.75	644.80	
May, 2023	822.50	679.20	822.85	678.75	
June, 2023	861.80	783.90	861.50	783.05	
July, 2023	1,076.15	866.60	1,076.20	866.15	
August, 2023	1,075.65	976.65	1,075.55	977.40	
September, 2023	1,117.50	1,007.75	1,117.05	1,008.15	
October, 2023	1,193.65	1,063.20	1,195.05	1,061.85	
November, 2023	1,262.45	1,071.50	1,263.75	1,072.05	

Statutory Reports

CORPORATE GOVERNANCE REPORT (Contd.)

				(in ₹ per share)
Month	BSE Lii	mited		ange of India Limited
	High	Low	High	Low
December, 2023	1,332.10	1,206.55	1,331.85	1,206.15
January, 2024	1,583.70	1,245.65	1,587.00	1,246.05
February, 2024	1,545.45	1,357.70	1,547.25	1,355.95
March, 2024	1,632.50	1,338.80	1,629.90	1,344.55

(g) Performance in comparison to broad based indices:



(h) Suspension from trading:

No Securities of the Company have been suspended from trading on any of the Stock Exchanges where they are listed.

(i) Registrar and Transfer Agents:

The Company has appointed Link Intime India Private Limited as its Share Transfer Agent for both physical and demat segments of Equity Shares and Debentures.

Details of the Share Transfer Agent is:

Address:

Link Intime India Private Limited

C-101, 247 Park, L.B.S. Marg, Vikhroli (West), Mumbai- 400 083. Maharashtra Telephone No. 022 - 4918 6000, Fax No. 022 - 4918 6060.

> Century Textiles and Industries Limited Integrated Annual Report 2023-24 209

For shareholders queries :

Telephone No.	:	8108116767
Email ID	:	rnt.helpdesk@linkintime.co.in;
		bonds.helpdesk@linkintime.co.in

Please quote on all the correspondence: Unit - Century Textiles and Industries Limited.

(j) Share Transfer System:

As per SEBI norms, all requests for transfer, transmission and transposition of securities is effected only in dematerialized form. Further, the securities are issued in dematerialized form only. For processing any service requests from shareholders viz., issue of duplicate share certificates, endorsement, transmission, transposition, etc. after processing the service request, a letter of confirmation is issued to the shareholders and is valid for a period of 120 days, within which the shareholder is required to make a request to the Depository Participant for dematerializing those shares. If the shareholders fail to submit the dematerialization request within 120 days, then RTA credits those shares in the Suspense Escrow Demat account held by the Company. Shareholders can claim these shares transferred to Suspense Escrow Demat account on submission of necessary documentation.

Executives of the Company have been authorised to approve transfers in addition to the Committee.

(k) Awareness about Online Dispute Resolution (SMART ODR):

SEBI vide its circular dated 31st July, 2023, 4th August, 2023 and 20th December, 2023 has introduced Securities Market Approach for Resolution through Online Dispute Resolution (SMART ODR) Portal. This platform is designed to enhance investor grievance redressal by enabling investor to access online conciliation and online arbitration for resolution of disputes arising in the Indian Securities Market. The SMART ODR Portal allows investors with additional mechanism to resolve the grievances and the same can be accessed at https://smartodr.in/. The said circulars and link to access SMART ODR portal are hosted on the website of the Company viz. www.centurytextind.com. Shareholders could avail ODR mechanism only if resolution provided by the Company/RTA and SCORES platform of the SEBI are not satisfactory.

(I) Distribution of shareholding:

The shareholding distribution of equity shares of face value of ₹ 10/- each as at 31st March, 2024 is given below:-

Sr. No.	No. of Equity Shares held	No. of Folios	No. of Shares	Percentage of Shareholding
1.	1 to 100	53,208	17,50,892	1.57
2.	101 to 500	12,875	31,58,954	2.83
3.	501 to 1000	2,679	20,37,350	1.82
4.	1001 to 5000	2,570	56,48,404	5.06
5.	5001 to 10000	347	24,68,484	2.21
6.	10001 to 100000	310	82,59,797	7.39
7.	100001 to 500000	46	1,01,45,343	9.08
8.	500001 & above	25	7,82,26,456	70.04
	Total	72,060	11,16,95,680	100



Sr. No.	Category	No. of Folios	% of Folios	No. of shares held	% of share holding
1.	Promoter and Promoter group	7	0.01	5,60,77,970	50.21
2.	Resident Individuals	69,412	96.33	2,01,61,379	18.05
З.	Private Corporate Bodies	870	1.21	71,30,519	6.38
4.	Nationalised Banks, Govt. Insurance Companies, Mutual Funds and AIF	101	0.14	1,76,80,625	15.83
5.	FIIs & Foreign Portfolio Investors (Corporate)	122	0.17	83,37,927	7.47
6.	NRIs and OCBs	1,547	2.14	10,54,780	0.94
7.	Employee Welfare Trust / ESOP	1	0.00	12,52,480	1.12
	Total	72,060	100.00	11,16,95,680	100.00

(m) Shareholding pattern as on 31st March, 2024:

(n) 26,789 equity shares of the face value of ₹ 10/- each for 237 folios in respect of which dividend was not encashed for seven consecutive years were transmitted to Investor Education and Protection Fund (IEPF) Authority on 23rd September, 2023. The above mentioned shares were transmitted pursuant to requirement under Section 124 of the Companies Act, 2013 read with Rule 6 of Investor Education and Protection Fund Authority (Accounting, Audit, Transfer and Refund) Rules, 2016 as amended from time to time.

During the year, dividend of ₹ 35,26,462.50/- declared by the Company for the financial year ended 31st March, 2016, which remained unclaimed/ unpaid for seven consecutive years was transferred to IEPF on 14th September, 2023.

(o) Dematerialisation of equity shares:

About 98.97% of total equity share capital is held in dematerialised form with NSDL and CDSL.

(p) Hedging of Risk:

The Company is not having much exposure to foreign exchange and there is a natural hedging partly available in terms of exports made by the Company. Further, the Company has a Risk Management Policy which addresses the foreign currency risk. Refer Note no. 43 to the financial statement.

The Company has a robust framework in place to protect its interest from risks arising out of market volatility. Based on market intelligence and continuous monitoring, the procurement team is advised on appropriate strategy to deal with such market volatility. Except for Foreign currency exposure, the Company does not have any exposure hedged during the financial year 2023-24.

(q) List of all credit ratings obtained by the Company for financial facilities:

Long-Term Rating	CRISIL AA / Stable (Reaffirmed)	23 rd February, 2024
Short-Term Rating	CRISIL A1+ (Reaffirmed)	23 rd February, 2024

(r) Plant Locations:

- (i) BIRLA CENTURY[#]
 Plot No. 826,
 GIDC Industrial Estate,
 Jhagadia 393 110,
 Dist. Bharuch (Gujarat).
- (ii) CENTURY RAYON* Rayon, Tyre Cord & Chemical Plants, Murbad Road, Kalyan - 421 103, (Maharashtra).

Other Unit (Property Development)

Nawa Nagna, Jamnagar - 361 007, (Gujarat).

(iii) CENRAY MINERALS AND CHEMICALS

(iv) CENTURY PULP & PAPER
 Ghanshyamdham,
 P.O. Lalkuan - 262 402,
 Dist. Nainital (Uttarakhand).

CENTURY ESTATES

Birla Aurora, Level 8, Dr. Annie Besant Road,

Worli, Mumbai – 400 030

[#] In the early second quarter of the year, the Company had initiated the process to restructure its operations of Textiles business viz. Birla Century Plant ('Plant') which included outsourcing some of the material from the third party instead of manufacturing it in the plant. Subsequently, on 22nd March, 2024, the Board of Directors approved the discontinuation of operations of the said plant.

* With effect from 1st February, 2018, the Company has granted to Grasim Industries Limited (GIL) the right and responsibility to manage, operate, use and control the viscose filament yarn business of Century Rayon Division of the Company for 15 years, for a commuted royalty of ₹ 600 Crores, interest free, refundable, security deposit of ₹ 200 Crores and Century Rayon's working capital to GIL at actuals.

(s) Address for correspondence:

Century Textiles and Industries Limited Century Bhavan, Dr. Annie Besant Road, Worli, Mumbai- 400 030. Tel No.: 022 2495 7000

X. OTHER DISCLOSURES:

- (i) All related party transactions have been entered into in the ordinary course of business and were placed periodically before the Audit Committee in summary form including transactions for which omnibus approval of the Audit Committee was taken. There were no material individual transactions with related parties which were not in the normal course of business, required to be placed before the Audit Committee and that may have potential conflict with the interest of the Company at large. All individual transactions with related parties or others were on an arm's length basis. Transactions with related parties as per requirements of IND AS 24 'Related Party Disclosures' are disclosed in Note 40 to the Financial Statements.
- (ii) No penalties or strictures have been imposed on the Company by Stock Exchanges or SEBI or any statutory authority on any matter related to capital markets during the last three years.

- (iii) The Company has established a Vigil mechanism / Whistle blower policy for directors and employees to report concerns about unethical behaviour, actual or suspected fraud etc. and the same has been disclosed on the website of the Company. Further in terms to the provisions of Listing Regulations, no personnel has been denied access to the Chairperson of the Audit Committee.
- (iv) Direct wholly owned subsidiary Companies incorporated under the Act:
 - a. Birla Estates Private Limited
 - b. Birla Century Exports Private Limited
 - c. CTIL Community Welfare Foundation
- (v) Web-links:

Sr.	Particulars	Web-link
No.		
1	Familiarization programme	https://www.centurytextind.com/assets/pdf/others/insidertrading.pdf
	for Independent Directors	
2	Related party Transaction	https://www.centurytextind.com/assets/pdf/others/related_prty_transaction_
	Policy	policy.pdf
3	Material subsidiary	https://www.centurytextind.com/assets/pdf/corporate-policies/policy-for-
		determining-material-subsidiaries.pdf
4	Dividend Distribution Policy	https://www.centurytextind.com/assets/pdf/others/dividend-distribution-policy.
		pdf

- (vi) Details of utilization of funds raised through preferential allotment or qualified institutions placement as specified under Regulation 32(7A) of SEBI (Listing Obligations & Disclosure Requirements) Regulations, 2015 N.A.
- (vii) Certificate from Practicing Company Secretary:

The Company has obtained a certificate from Gagrani & Gagan, Company Secretaries, Membership no. FCS 1772 and CP No. 1388, that none of the directors on the board of the company has been debarred or disqualified from being appointed or continuing as directors of companies by the Securities and Exchange Board of India / Ministry of Corporate Affairs or any such statutory authority.

(viii) Recommendation of any Committee of the board which is mandatorily required:

Any recommendations given by the Committees of the Board are required to be placed before the Board. The Board has accepted all the recommendations by various committees of the Board during the financial year 31st March, 2024.

(ix) Total fees for all services paid by the listed entity and its subsidiaries, on a consolidated basis, to the Statutory Auditor and all entities in the network firm/network entity of which the statutory auditor is a part.

Total fees for all services paid by Century Textiles and Industries Limited and its subsidiaries, on a consolidated basis, to SRBC & Co. LLP and other firms in the network entity of which SRBC & Co. LLP is a part of:

	₹ in Crores
Particulars	Amount
Fees for audit and related services paid to SRBC & Co. LLP affiliate firms and to entities of the	1.98
network of which SRBC & Co. LLP is a part of (Including fees for limited review, tax audit and reimbursment).	
Other fees paid to SRBC & Co. LLP and other firms in the network entity of which SRBC & Co.	0.34
LLP is a part of :	
Total	2.32

(x) Disclosure in relation of Sexual Harassment of Women at Workplace:

The Company has zero tolerance for sexual harassment at workplace and has adopted a Policy in line with the provisions of the Sexual Harassment of Women at Workplace (Prevention, Prohibition and Redressal) Act, 2013 and the Rules thereunder for prevention and redressal of complaints of sexual harassment at workplace. The details of complaints are as under:

No. of complaints filed during the financial year	0
No. of complaints disposed off during the financial year	0
No. of complaint pending as on end of the financial year	0

- (xi) All Accounting Standards mandatorily required have been followed without exception in preparation of the financial statements.
- (xii) Procedures for assessment of risk and its minimisation have been laid down by the Company and reviewed by the Board. These procedures are periodically reassessed to ensure that executive management controls risks through means of a properly defined framework.
- (xiii) No money was raised by the Company through public issue, rights issue etc. in the last financial year.
- (xiv) (a) All pecuniary relationships or transactions of the Non-Executive Director vis-à-vis the Company have been disclosed in item IV of this report.
 - (b) The Company has a Managing Director on the Board of the Company viz. Mr. R. K. Dalmia whose appointment and remuneration has been fixed by the Board on the recommendation of Nomination and Remuneration Committee of the Board and approved by shareholders of the Company on 20th October, 2022 through postal ballot via remote e-voting.

The remuneration paid to Mr. R. K. Dalmia, Managing Director of the Company is mentioned in item IV of this report.

- (xv) (a) Management Discussion and Analysis forms part of the Annual Report to the shareholders and it includes discussion on matters as required by Regulation 34(3) of the Listing Regulations.
 - (b) There were no material financial & commercial transactions by Senior Management as defined in Regulation 26 of the Listing Regulations where they have any personal interest that may have a potential conflict with the interests of the Company at large requiring disclosure by them to the Board of Directors of the Company.
- (xvi) Details of Loans & Advances given by the Company & its subsidiaries in the nature of loans to firms / Companies in which Directors are interested: NIL
- (xvii) Details of Material Subsidiaries of the Company, including date and place of incorporation and name and date of appointment of Statutory Auditors of such subsidiaries:

Not applicable since there is no material subsidiary of the Company for the FY 2023-24.

(xviii)Disclosure of certain types of agreements binding listed entities as mentioned under Clause 5A of paragraph A of Part A of Schedule III of Listing Regulations:

There are no agreements impacting the management or control of the Company or imposing any restriction or creating any liability upon the Company.

XI. NON-COMPLIANCE:

There is no non-compliance of any of the requirements of the Corporate Governance report as required under the Listing Regulations.



XII. DISCRETIONARY REQUIREMENTS:

1. The Board:

An office for the use of the Chairman is made available whenever required.

2. Shareholders' Rights:

Half yearly financial results including summary of the significant events in last six months are presently, not being sent to shareholders of the Company.

3. Modified opinion(s) in audit report:

There are no qualifications in the Auditor's report on the financial statements to the Shareholders of the Company.

4. Separate posts of Chairperson and Chief Executive Officer.

The Company has a Managing Director in addition to the Non-Executive Chairman of the Board. The Chairman of the Board is Non-Executive Director and is not related to the Managing Director as per the definition of the term 'relative' defined under the Companies Act, 2013.

5. Reporting of Internal Auditor.

Internal Auditors are invited to the meetings of Audit Committee wherein they report directly to the Committee.

XIII. DISCLOSURE OF COMPLIANCES:

The Company has disclosed the compliance of regulations in respect of Corporate Governance under the Listing Regulations on its website viz. www.centurytextind.com.

XIV. COMPLIANCE CERTIFICATE:

Compliance Certificate for Corporate Governance from Auditors of the Company is given as Annexure B to this report.

XV. CEO/CFO CERTIFICATION:

As required under Regulation 17(8) of Listing Regulations, the Managing Director and CFO have certified to the Board about compliance by the Company with the requirements of the said sub-regulation for the financial year ended 31st March, 2024.

XVI. DISCLOSURES WITH RESPECT TO SUSPENSE ESCROW DEMAT ACCOUNT AND UNCLAIMED SUSPENSE ACCOUNT:

As per the Circulars/guidelines issued by SEBI, after due verification of the investor service requests received from the Shareholders/Claimants, 'Letter of Confirmation (LOC)' are issued in lieu of physical share certificate(s) by Companies/RTAs. The validity of such LOCs is one hundred twenty (120) days from the date of issuance, within which the Shareholder/Claimant is required to make a request to the Depository Participant (DP) for dematerializing the shares covered by the LOC. In case the demat request is not submitted within the aforesaid timeline of one hundred twenty (120) days, the Companies are required to transfer such shares to Suspense Escrow Demat Account (SEDA) of the Company opened for this purpose. Shareholders/Claimants can claim back their shares from SEDA by submitting the required documents to RTA as per SEBI Advisory dated 30th December, 2022.

Details of shares transferred to / released from SEDA during the FY2023-24 are as under:

Particulars	Number of shareholders	Number of equity shares
Shares lying as on 1 st April, 2023	0	0
Shares transferred to SEDA during FY 2023-24	3	320
Shares claimed back from SEDA during FY2023-24	1	100
Shares lying in SEDA as on 31st March, 2024	2	220

As required under Regulation 39 of Listing Regulations, an Unclaimed Suspense Account of the Company has been
opened during the year for crediting to the said account the unclaimed shares lying with the Company. The crediting
of the unclaimed shares to the said account is under process.

XVII. RECONCILIATION OF SHARE CAPITAL AUDIT:

As stipulated by the Securities and Exchange Board of India (SEBI), a qualified practicing Company Secretary carries out Reconciliation of Share Capital Audit. This audit is carried out every quarter and the reports thereon are submitted to the Stock Exchanges and are also placed before the Board of Directors.

XVIII. FILING OF COST AUDIT REPORT:

As per Section 148 of the Companies Act, 2013 read with Rule 6 of the Companies (Cost Records and Audit) Rules, 2014, Cost Auditors have to forward Cost Audit Report to the Board of Directors of the Company within a period of 180 days from the closure of financial year and the said report is required to be filed within a period of 30 days from the date of receipt with the Ministry of Corporate Affairs.

Details of the Cost Audit Reports for the financial year 2022-23 filed during the year in compliance of the aforesaid are tabled below:

Products	Name of the Cost Auditors	Date of Filing
Textiles: Birla Century	M/s. R. Nanabhoy and Co.	08 th August, 2023
Paper: Century Pulp and Paper		

XIX. DEBENTURE TRUSTEE DETAILS:

Details about Debenture Trustee for Non-Convertible Debentures issued by the Company as per Regulation 53(e) of Listing Regulations:-

Name	SBICAP Trustee Company Limited	Axis Trustee Services Limited
Address	Mistry Bhavan, 4 th Floor, 122 Dinshaw Vachha	The Ruby, 2 nd Floor,
	Road, Churchgate, Mumbai – 400 020	SW 29, Senapati Bapat Marg I, Dadar West,
		Mumbai – 400 028
Telephone No.	022-4302 5555/5566	022-62300451
Fax No.	-	022-6230 0700
E-mail	corporate@sbicaptrustee.com	debenturetrustee@axistrustee.in
Investor Grievance email	investor.cell@sbicaptrustee.com	complaints@axistrustee.in
Website	www.sbicaptrustee.com	www.axistrustee.in
Contact person	Mr. Rajiv Ranjan, Compliance Officer	Mr. Anil Grover, Operations Head
	Tel. No.: 022-4302 5503	
SEBI Registration No.	IND00000536	IND00000494

The above report has been placed before the Board at its meeting held on 07th May, 2024 and the same was approved.



ANNEXURE A

DECLARATION ON COMPLIANCE OF THE COMPANY'S CODE OF CONDUCT

Τo,

Century Textiles and Industries Limited Century Bhavan, Dr. Annie Besant Road, Worli, Mumbai – 400 030

The Company has a specific Code of Conduct for the members of the Board of Directors and the Senior Management Personnel of the Company in terms of Regulation 17(5) of SEBI (Listing Obligations and Disclosure Requirements) Regulations, 2015 to further strengthen corporate governance practices of the Company.

All the members of the Board and Senior Management Personnel of the Company have affirmed due observance of the said Code of Conduct in so far as it is applicable to them and there is no non-compliance thereof during the year ended 31st March, 2024.

Place: Mumbai Date: 07th May, 2024 R. K. Dalmia Managing Director DIN: 00040951

ANNEXURE B

AUDITORS' CERTIFICATE REGARDING COMPLIANCE OF CONDITIONS OF CORPORATE GOVERNANCE

Independent Auditor's Report on compliance with the conditions of Corporate Governance as per provisions of Chapter IV of Securities and Exchange Board of India (Listing Obligations and Disclosure Requirements) Regulations, 2015, as amended

The Members of Century Textiles and Industries Limited

 The Corporate Governance Report prepared by Century Textiles and Industries Limited (hereinafter the "Company"), contains details as specified in regulations 17 to 27, clauses (b) to (i) of sub – regulation (2) of regulation 46 and para C, D, and E of Schedule V of the Securities and Exchange Board of India (Listing Obligations and Disclosure Requirements) Regulations, 2015, as amended ("the Listing Regulations") ('Applicable criteria') for the year ended March 31, 2024 as required by the Company for annual submission to the Stock exchange.

MANAGEMENT'S RESPONSIBILITY

- The preparation of the Corporate Governance Report is the responsibility of the Management of the Company including the preparation and maintenance of all relevant supporting records and documents. This responsibility also includes the design, implementation and maintenance of internal control relevant to the preparation and presentation of the Corporate Governance Report.
- 3. The Management along with the Board of Directors are also responsible for ensuring that the Company complies with the conditions of Corporate Governance as stipulated in the Listing Regulations, issued by the Securities and Exchange Board of India.

AUDITOR'S RESPONSIBILITY

- 4. Pursuant to the requirements of the Listing Regulations, our responsibility is to provide a reasonable assurance in the form of an opinion whether, the Company has complied with the conditions of Corporate Governance as specified in the Listing Regulations.
- 5. We conducted our examination of the Corporate Governance Report in accordance with the Guidance Note on Reports or Certificates for Special Purposes and the Guidance Note on Certification of Corporate Governance, both issued by the Institute of Chartered Accountants of India ("ICAI"). The Guidance Note on Reports or Certificates for Special Purposes requires that we comply with the ethical requirements of the Code of Ethics issued by ICAI.
- 6. We have complied with the relevant applicable requirements of the Standard on Quality Control (SQC) 1, Quality Control for Firms that Perform Audits and Reviews of Historical Financial Information, and Other Assurance and Related Services Engagements.
- 7. The procedures selected depend on the auditor's judgement, including the assessment of the risks associated in compliance of the Corporate Governance Report with the applicable criteria. Summary of procedures performed include:
 - i. Read and understood the information prepared by the Company and included in its Corporate Governance Report;
 - ii. Obtained and verified that the composition of the Board of Directors with respect to executive and non-executive directors has been met throughout the reporting period;
 - iii. Obtained and read the Register of Directors as on March 31, 2024 and verified that atleast one independent woman director was on the Board of Directors throughout the year;
 - iv. Obtained and read the minutes of the following committee meetings held from April 01, 2023 to March 31, 2024:
 - (a) Board of Directors;
 - (b) Audit Committee;
 - (c) Annual General Meeting (AGM) / Extra Ordinary General Meeting (EGM);
 - (d) Nomination and Remuneration Committee;
 - (e) Stakeholders Relationship Committee;
 - (f) Risk Management Committee;
 - (g) Independent Director's Committee;
 - (h) Finance Committee;
 - (i) Corporate Social Responsibility (CSR) Committee
 - v. Obtained necessary declarations from the directors of the Company;
 - vi. Obtained and read the policy adopted by the Company for related party transactions;
 - vii. Obtained the schedule of related party transactions during the year and balances at the year- end. Obtained and read the minutes of the audit committee meeting where in such related party transactions have been pre-approved prior by the audit committee;
 - viii. Performed necessary inquiries with the management and also obtained necessary specific representations from management.
- 8. The above-mentioned procedures include examining evidence supporting the particulars in the Corporate Governance Report on a test basis. Further, our scope of work under this report did not involve us performing audit tests for the purposes of expressing an opinion on the fairness or accuracy of any of the financial information or the financial statements of the Company taken as a whole.



OPINION

9. Based on the procedures performed by us, as referred in paragraph 7 above, and according to the information and explanations given to us, we are of the opinion that the Company has complied with the conditions of Corporate Governance as specified in the Listing Regulations, as applicable for the year ended March 31, 2024, referred to in paragraph 4 above.

OTHER MATTERS AND RESTRICTION ON USE

- 10. This report is neither an assurance as to the future viability of the Company nor the efficiency or effectiveness with which the management has conducted the affairs of the Company.
- 11. This report is addressed to and provided to the members of the Company solely for the purpose of enabling it to comply with its obligations under the Listing Regulations with reference to compliance with the relevant regulations of Corporate Governance and should not be used by any other person or for any other purpose. Accordingly, we do not accept or assume any liability or any duty of care or for any other purpose or to any other party to whom it is shown or into whose hands it may come without our prior consent in writing. We have no responsibility to update this report for events and circumstances occurring after the date of this report.

For SRBC&COLLP

Chartered Accountants ICAI Firm Registration Number: 324982E/E300003

per Ravi Bansal

Partner Membership Number: 049365 UDIN: 24049365BKGVJF2083 Place of Signature: Mumbai Date: 7th May, 2024



Business Responsibility & Sustainability Report



Statutory Reports

Financial Statements

Century Textiles and Industries Limited (also referred to as 'CTIL' or 'the Company') is pleased to release its Business Responsibility and Sustainability Report (BRSR) for FY 2023-24. In terms of the requirements of Regulation 34(2) (f) of the SEBI (Listing Obligations and Disclosure Requirements) Regulations, 2015, pursuant to Gazette notification no. SEBI/HO/CFD/CFD-SEC-2/P/CIR/2023/122 dated 12th July, 2023, the Company is submitting herewith the Business Responsibility and Sustainability Report for FY 2023-24, along with the Independent Assurance Statement provided by TUV India Private Limited. As part of CTIL's firm commitment to responsible and sustainable business practices, the Company has methodically reported its business performance and impact, aligning with the nine National Guidelines on Responsible Business Conduct (NGRBC) Principles.

This document outlines CTIL's strategic initiatives aimed at fostering sustainable expansion and creating substantial value for all stakeholders. It underscores the Company's indomitable commitment to sustainability objectives, deeply ingrained in its corporate responsibilities. Additionally, the Report elaborates on collaborative efforts among value chain partners, when relevant, underscoring the Company's concerted actions in achieving commendable sustainability benchmarks. CTIL has undergone assurance (refer to the Independent Assurance Report) and has taken extra steps to ensure transparent and accountable reporting practices.

CTIL's journey commenced in 1897. Amid numerous market fluctuations, the Company has remained persistent, resonating with ethical operations. Operating across three different segments, the Company has undertaken every conceivable measure to stand out as a leader in each business segment. The Company's success in every field is underpinned by research and development, coupled with technical innovations integrated into its business operations.

CTIL is committed to environmental protection through a series of impactful initiatives. These efforts are geared towards reducing emissions and minimising the environmental impact on surrounding communities. Beginning at the design stage, stringent measures are implemented, especially in the Real Estate segment. All residential projects are green building-certified, with the flagship Birla Niyaara project aiming for the prestigious Building Research Establishment Environmental Assessment Methodology (BREEAM) certification. Furthermore, commercial buildings operate majorly on renewable energy, while energy efficiency measures across other business segments have resulted decrease in non-renewable electricity consumption compared to the Previous Year (PY). CTIL proactively manages waste to minimise the use of virgin materials. All generated waste and by-products are either recycled, repurposed for energy generation, or vended to third parties.

Moreover, the Company prioritises the health and safety of its workforce. These efforts have resulted in zero cases of human rights violations among the Company's workers and its value chain. In this financial year, no fatalities or high-consequence injuries has occurred, ensuring a much more suitable work environment for the entire workforce of the Company.

In line with CTIL's policies, the diversity ratio has increased by 19% year-on-year. This BRSR also brings into the limelight the approaches implemented or in process at CTIL and the achievements of the Company, so far.

> Century Textiles and Industries Limited 1221 Integrated Annual Report 2023-24

SECTION A: GENERAL DISCLOSURES

I. Details of the listed entity

1	Corporate Identity Number (CIN) of the listed entity	L17120MH1897PLC000163
2	Name of the listed entity	Century Textiles and Industries Ltd.
3	Year of incorporation	1897
4	Registered office address	Century Bhavan, Dr. Annie Besant Road, Worli, Mumbai - 400 030
5	Corporate address	Century Bhavan, Dr. Annie Besant Road, Worli, Mumbai - 400 030
6	E-mail	ctil.esgcentury@adityabirla.com
7	Telephone	022-24957000
8	Website	www.centurytextind.com
9	Financial year for which reporting is being done	1 st April, 2023 to 31 st March, 2024
10	Name of the Stock Exchange(s) where shares are listed	National Stock Exchange of India Limited (NSE) BSE Ltd.
11	Paid-up capital	₹ 111.69 Crores
12	Name and contact details (telephone, email address) of the person who may be contacted in case of any queries on the BRSR report	Contact person: Mr. Yogesh Natu Designation: Head – Sustainability E-mail: ctil.esgcentury@adityabirla.com Telephone: +91-22-24957000
13	Reporting boundary * Are the disclosures under this report made on a standalone basis (i.e., only for the entity) or on a consolidated basis (i.e., for the entity and all the entities which form a part of its consolidated financial statements, taken together).	The disclosures in this report are presented on a consolidated basis for Century Textiles and Industries Limited (CTIL) and its three business segments, Pulp and Paper, Textiles, and its wholly owned subsidiary, Birla Estates Private Limited. This comprehensive approach ensures a holistic view of CTIL's sustainability efforts across all sectors of its operations.
14	Name of assurance provider	TUV India Private Limited
15	Type of assurance obtained	Limited Assurance



II. Products/services

16. Details of business activities (accounting for 90% of the turnover):

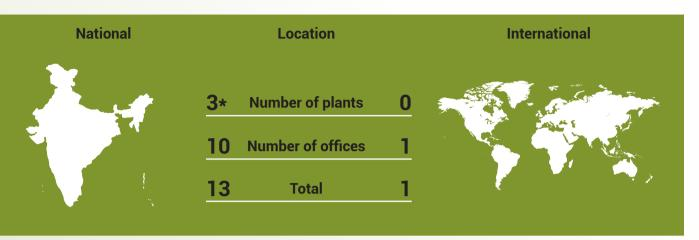
S. no.	Description of main activity	Description of business activity	% of turnover of the entity
1.	Construction and Development	Real Estate – Birla Estates, the Real Estate segment, has presence in the premium to ultra-luxury residential markets and includes commercial and retail developments such as office spaces and retail outlets. The segment continues to expand aggressively by acquiring land parcels and forming strategic alliances across major cities, demonstrating CTIL's commitment to excellence and versatility in Real Estate development.	21
2.	Manufacturing	Pulp and Paper – The Company's manufacturing unit in Lalkua, Uttarakhand, produces an extensive array of paper products, including writing and printing paper, tissue paper, and paper board. This facility also houses a specialised unit dedicated to manufacturing raw materials for viscose filament yarn, staple fibre, and paper-grade pulp. This vertically integrated approach not only enhances efficiency but also underscores CTIL's commitment to sustainability and innovation.	64
3.	Manufacturing	Textiles – The Company crafts exquisites textiles, ranging from sophisticated suiting and shirting to luxurious fine fabrics and elegant household linen.	15

17. Products/services sold by the entity (accounting for 90% of the entity's turnover):

	Product/service	NIC code	% of total turnover contributed
1	Real Estate a. Leasing activity (Real estate activity with owned or leased property) and sale of residential properties	6810	21
2	Pulp and Papera.Wood/bagasse/recycled paperb.Multilayer packaging board	1701, 1702, 1709	64
3	Textilesa. Fabricsb. Made ups	1311, 1312, 1313, 1392	15

III. Operations

18. Number of locations where plants and/or operations/offices of the entity are situated:



*This does not include plant locations of Century Minerals and Chemicals and Century Rayon.

*The information with respect to Century Minerals and Chemicals is minuscule and can be considered as non-material for this reporting period.

*With respect to Century Rayon – the Company has granted to Grasim Industries Ltd. (GIL) the right and responsibility to manage, operate, use, and control the viscose filament yarn business of the Century Rayon Division of the Company for 15 years with effect from 1st February, 2018.

c.

19. Markets served by the entity

a. Number of locations

Locations	Number
National (No. of states)	36 (PAN India)
International (No. of countries)	45

b. What is the contribution of exports as a percentage of the total turnover of the entity?

Exports contribute 5.88% to the total turnover of CTIL.

A brief on types of customers:

- **Real Estate:** In its Real Estate business segment, the Company is dedicated to developing highend residential projects designed for discerning customers who seek luxurious and comfortable living spaces. Beyond its opulent residential offerings, the Company also provides premium commercial asset leasing services tailored to meet the needs of business clients. Committed to expansion and excellence, this segment focusses on strategic land development and forming powerful alliances across major cities.
- Pulp and Paper. The Pulp and Paper segment caters to a wide range of industries, including major printing and publishing houses, packaging, pharmaceuticals, Fast Moving Consumer Goods (FMCG), and Fast Moving Consumer Durables (FMCD).
- **Textiles:** The textiles segment caters to a broad spectrum of clients, including renowned clothing manufacturers, importers, distributors, and institutional channels.



Employees IV.

- 20. Details as at the end of the financial year.
- Employees and workers (including differently abled): a.

S. no.	Particulars	Total (A)	Male		Female	
			No. (B)	% (B/A)	No. (C)	% (C/A)
		Employees				
1.	Permanent (D)	1,078	979	91	99	9
2.	Other than permanent (E)	101	86	85	15	15
3.	Total employees (D + E)	1,179	1,065	90	114	10
		Workers				
4.	Permanent (F)	1,562	1,562	100	0	0
5.	Other than permanent (G)	4,967	4,773	96	194	4
6.	Total workers (F + G)	6,529	6,335	97	194	3

b. Differently abled employees and workers

S. no	Particulars	Total (A)	Male		Female	
			No. (B)	% (B/A)	No. (C)	% (C/A)
	Diffe	rently abled er	nployees			
1.	Permanent (D)	1	1	100	0	0
2.	Other than permanent (E)	0	0	100	0	0
3.	Total differently abled employees (D + E)	1	1	100	0	0
	Dif	ferently abled v	workers			
4.	Permanent (F)	5	5	100	0	0
5.	Other than permanent (G)	4	4	0	0	0
6.	Total differently abled workers (F + G)	9	9	100	0	0

21. Participation/inclusion/representation of women

	Total (A)	No. and percentage of Females	
		No. (B)	% (B/A)
Board of Directors	7	2	29
Key Management Personnel	3	0	0

22. Turnover rate for permanent employees and workers

	FY 2023-24 (Turnover rate in current FY)		FY 2022-23 (Turnover rate in previous FY)			FY 2021-22 (Turnover rate in year prior to the previous FY)			
	Male	Female	Total	Male	Female	Total	Male	Female	Total
Permanent employees	33.10%	26.29%	32.58%	15.01%	24.32%	15.58%	14.54%	18.48%	14.74%
Permanent workers	62.93%	200.00%	64.59%	2.53%	8.92%	2.65%	6.25%	14.15%	6.39%

V. Holding, subsidiary and associate companies (including joint ventures)

23. Names of holding/subsidiary/associate companies/joint ventures

S. no.	Name of the holding/ subsidiary/associate companies/joint ventures (A)	Indicate whether holding/ subsidiary/associate/joint venture	% of shares held by listed entity	Does the entity indicated at column A participate in the business responsibility initiatives of the listed entity? (Yes/No)
1.	Birla Estates Pvt. Ltd.	Wholly Owned Subsidiary	100	
2.	Birla Century Exports Pvt. Ltd.	Wholly Owned Subsidiary	100	Yes, CTIL is a part of the Aditya Birla Group
З.	Birla Advanced Knits Pvt. Ltd.	Joint Venture	50	(ABG), is inherently dedicated to business
4.	Avarna Projects LLP	A Subsidiary of Birla Estates Pvt. Ltd.	50 (*Refer to the note below)	responsibility initiatives. This commitment is embedded in the
5.	Birla Tisya LLP	A Subsidiary of Birla Estates Pvt. Ltd.	40 (*Refer to the note below)	Company's corporate philosophy. Every entity within the Company
6.	Birla Arnaa LLP	A Subsidiary of Birla Estates Pvt. Ltd.	47 (*Refer to the note below)	aligns closely with the parent company, actively participating in these
7.	Birla Century International LLC	A Subsidiary of Birla Century Exports Pvt. Ltd.	100	approach across all subsidiaries ensures the consistent pursuit and
8.	Industry House Ltd.	Associate	35.28	advancement of CTIL's business responsibility
9.	CTIL Community Welfare Foundation (Section 8 Company)	Wholly Owned Subsidiary	100	goals.

*Note- Consolidation of entities in which the Group does not hold most of the voting rights (de facto control): The Group has consolidated the LLPs as subsidiaries under Ind AS-110 even though it only holds 50% or less of the voting rights in the LLPs. This is because the Group controls all relevant decisions regarding the operation of these entities.

^Note- Investments in Industry House Ltd. (IHL) are among the unquoted investments. 35.28% of the equity shares in IHL are held by the Company. According to "Ind AS 28 "Investments in Associates and Joint Ventures," the Company has not regarded Industry House Ltd. as an associate and has not consolidated because it does not have a substantial amount of influence over the Company. The Company's portion of Industry House Ltd.'s profits is negligible.



Financial Statements

V. CSR Details:

24.

- (i) Whether CSR is applicable as per Section 135 of Companies Act, 2013: (Yes/No) Yes, CSR is applicable as per Section 135 of the Companies Act, 2013.
- (ii)
 Turnover (in ₹)
 (iii)
 Net worth (in ₹)

 ₹ 5,049.96 Crores
 ₹ 4,094.70 Crores

VII. Transparency and Disclosures -compliance

25. Complaints/grievances on any of the principles (Principles 1 to 9) under the National Guidelines on Responsible Business Conduct:

Stakeholder group from	Grievance Redressal Mechanism in Place (Yes/No)		FY 2023-24 nt Financial Y	′ear)	FY 2022-23 (Previous Financial Year)		
whom complaint is received	(If yes, then provide web-link for grievance redress policy)	Number of complaints filed during the year	Number of complaints pending resolution at close of the year	Remarks	Number of complaints filed during the year	Number of complaints pending resolution at close of the year	Remarks
Communities	Yes, the business segments of CTIL have developed effective mechanisms for resolving grievances to address the concerns of local communities. These include holding periodic meetings with community representatives, installing complaint drop boxes at the entrances of factories and project sites, keeping a detailed log of complaints, and designating a specific individual tasked with resolving these issues promptly.	0	0	-	0	0	-
Shareholders /Investors	Yes, CTIL is committed to maintaining transparent and open communication with its shareholders and investors. To facilitate this, the Company provides various channels such as dedicated helplines for shareholders and investor, a specific email address for investor relations (ctil.investorrelations@ adityabirla.com), and regular meetings with stakeholders. Additionally, the Company has established a dedicated investor relations team tasked with addressing queries, managing complaints, and offering the necessary support. This arrangement ensures that CTIL' stakeholders can directly reach out to the investor relations department with any concerns, questions, or grievances they may have.	32	0	-	8	0	-

CENTURY TEXTILES AND INDUSTRIES LIMITED

Stakeholder group from	Grievance Redressal Mechanism in Place (Yes/No)		FY 2023-24 nt Financial \	(ear)	FY 2022-23 (Previous Financial Year)		
whom complaint is received	(If yes, then provide web-link for grievance redress policy)		Number of complaints pending resolution at close of the year	Remarks	Number of complaints filed during the year	Number of complaints pending resolution at close of the year	Remarks
Employees and Workers	Yes, CTIL has appointed an Ethics and Vigilance Officer specifically tasked with addressing employee concerns related to ethics and compliance. The Company actively encourages its employees to express their concerns and suggestions through suggestion and complaint boxes, which are conveniently located throughout the Company's office premises. Additionally, it provides an ethics helpline that employees can use anonymously to report any ethical or compliance-related issues. To further assist its employees, the Company has established various committees and maintains a dedicated HR department that acts as a reliable point of contact. This structure ensures that employees receive the necessary support to address and resolve their concerns. These committees are committed to addressing employee grievances, offering guidance, and facilitating resolutions effectively.	0	0	-	0	0	_
Customers	Yes, the marketing teams of the respective business units play a crucial role in promptly addressing customer complaints and feedback. When customers raise complaints, the marketing team takes proactive steps to resolve the issues. This may involve scheduling meetings at the customer's site, engaging in phone call discussions, or communicating through messages, depending on the type of concern.	0	0	-	0	0	-

Stakeholder group from whom complaint is received	Grievance Redressal Mechanism in Place (Yes/No)	FY 2023-24 (Current Financial Year)				FY 2022-23 (Previous Financial Year)		
	(If yes, then provide web-link for grievance redress policy)		Number of complaints pending resolution at close of the year	Remarks		Number of complaints pending resolution at close of the year	Remarks	
Value Chain Partners	Yes, the procurement teams across CTIL's various business units are instrumental in addressing concerns raised by its value chain partners. When issues or complaints are reported, these teams take proactive measures to resolve them. Depending on the nature and urgency of the concern, they may schedule meetings, initiate phone call discussions, or communicate via messages to ensure an effective resolution.	0	0	-	0	0	-	

26. Overview of the entity's material responsible business conduct issues

Please indicate material responsible business conduct and sustainability issues pertaining to environmental and social matters that present a risk or an opportunity to your business, rationale for identifying the same, approach to adapt or mitigate the risk along-with its financial implications, as per the following format:

SI. no.	Material issue identified	Indicate whether risk or opportunity (R/O)	Rationale for identifying the risk/opportunity	In case of risk, approach to adapt or mitigate	Financial implications of the risk or opportunity (Indicate positive or negative implications)
1	Business Ethics	Risk	ethics can have direct consequences, including legal action, damaged reputation, and eroded trust among stakeholders. Misconduct such as fraud, corruption, or	Key Management Personnel (KMPs), thus setting clear ethical	ethical standards can lead to significant expenses related to legal proceedings and fines, as well as reputational damage. This could
2	Data Privacy and Cyber Security	Risk	as Real Estate, Pulp and Paper, and Textiles where handling sensitive information is critical. Insufficient safeguards can expose the Company to cyber	enhanced firewalls and newer operating systems for improved security, and maintaining a	cybersecurity lapses might seriously jeopardise the Company's reputation and expose CTIL's

(

SI. no.	Material issue identified	Indicate whether risk or opportunity (R/O)	Rationale for identifying the risk/opportunity	In case of risk, approach to adapt or mitigate	Financial implications of the risk or opportunity (Indicate positive or negative implications)
3	Occupational Health and Safety	Risk	procedures could lead to accidents, injuries, and potentially fatalities, thus negatively affecting workforce morale, increasing turnover, and reducing productivity. These issues may result in higher expenses for hiring and training, legal liabilities, compensation claims, fines, increased insurance premiums,	maintaining rigorous compliance with the Health, Safety, and Environment (HSE) policy. The Company has implemented an ISO 45001:2018 certified Occupational Health and Safety Management System to proactively identify and mitigate risks. Regular training	safety risks pose legal liabilities, increased insurance costs, and compensation claims. Lost productivity due to injuries or illness further impacts the Company's profitability and reputation, with potential substantial
				The Company has documented procedures to carry out assessment of work-related hazards and risks. Some of the key ones include Hazard Identification and Risk Assessment (HIRA), Job Safety Analysis (JSA), Behaviour Based Safety Operations (BBSO), Incident Investigation, Safety Audits.	

CENTURY TEXTILES AND INDUSTRIES LIMITED

SI. no.	Material issue identified	Indicate whether risk or opportunity (R/O)	Rationale for identifying the risk/opportunity	In case of risk, approach to adapt or mitigate	Financial implications of the risk or opportunity (Indicate positive or negative implications)
4	Compliance	Risk	statutory and regulatory requirements, particularly around environmental, social and governance parameters, can lead to legal action, brand damage, and decreased stakeholder trust. Thus, adherence to evolving regulatory and industry standards is critical to mitigating these risks	CTIL has a robust compliance framework to ensure adherence to legal and regulatory requirements. This framework includes the periodic revision and updating of detailed checklists that capture regulatory demands, internal policies, and industry best practices. Regular concurrent audits and process monitoring during project execution are done to ensure compliance. For the Real Estate segment, a detailed regulatory checklist is prepared and verified by relevant stakeholders. Compliance data is documented quarterly and stored at the Head Office for subsequent discussions with the audit committee and the Board.	could lead to substantial fines and legal penalties, adversely affecting its financial health and potentially harming its reputation among
5	Corporate Governance	Risk	the foundation for a company's ethical and successful operation. It establishes a framework of rules, processes, and practices that ensure transparency, accountability, and responsible decision- making. Strong corporate governance fosters trust with investors, employees, and the public, ultimately leading to sustainable growth and positive impacts on all stakeholders. A lack of diversity on the Company's Board and inadequate Board oversight can impair reputation, regulatory compliance, decision- making processes, and long-term competitiveness. Poor management in key areas such as environmental sustainability, corporate ethics, or strategic decisions can	believes in fostering a culture of transparency, accountability, and fairness for all stakeholders. This includes a strong and independent Board of Directors, robust risk management practices, and open communication with its shareholders, employees, and the communities. The Company promotes diversity within its Board of Directors and Independent Directors to ensure unbiased decision-making. The Board's agile assessment processes are aligned with current market conditions to effectively determine strategies, policies, and sustainable development goals. This oversight extends to monitoring the Company's impact on the economy, environment, and society, facilitated by dedicated Board Committees that	governance can lead to reputational damage, legal expenses, and operational inefficiencies. These issues can collectively result in significant financial losses and reduced shareholder

1	
(1	ົ ຕ ໂ

SI. no.	Material issue identified	Indicate whether risk or opportunity (R/O)	Rationale for identifying the risk/opportunity	In case of risk, approach to adapt or mitigate	Financial implications of the risk or opportunity (Indicate positive or negative implications)
6	Environment, Social, Governance (ESG) Incident and Risk Management	Risk	environmental damage, social conflicts, and governance failures, pose significant risks of regulatory fines, reputational damage, and financial losses. These incidents can disrupt operations, strain stakeholder relationships, and hinder long- term sustainability. On the other hand, proactive ESG management can enhance a company's attractiveness to investors and customers, reduce operational costs, open new market opportunities,	framework includes systematic risk identification, assessment, profiling, and response strategies, aligning with the Company's ESG principles. Each business unit identifies and escalates significant risks, ensuring proactive oversight. The Board of Directors establishes clear roles and responsibilities for comprehensive risk management	ESG risks can lead to substantial regulatory fines, reputational damage, operational disruptions, decreased profitability, increased borrowing costs, and reduced investor confidence. These consequences may result in lower stock prices and diminished
7	Customer Experience and Satisfaction	Opportunity	customer service offers an opportunity to differentiate itself, enhance customer loyalty, and strengthen its	CTIL prioritises actively engaging across various channels to listen to and incorporate their feedback and address customer concerns promptly. The Company has employed the Net Promoter Score (NPS) and Customer Satisfaction Score (CSAT) to monitor customer satisfaction.	satisfaction drives repeat business and revenue growth, and boosts reputation, thus attracting new customers and
8	Brand Management	Opportunity	portfolio of brands and a multichannel distribution network offers opportunities to enhance customer segmentation, develop a future-ready product portfolio,	CTIL has strategically enhanced brand management across all operations. In Real Estate, its dedicated marketing team ensures customer satisfaction from construction to handover, utilising future-centric designs and virtual reality for greater transparency and engagement. In the Pulp and Paper sector, the Company is broadening its market reach, supported by sustainable practices like FSC- certified production and proactive reforestation.	management leads to increased customer loyalty and acquisition, reduced marketing costs, and improved brand equity. These improvements contribute to greater profitability and a stronger competitive

CENTURY TEXTILES AND INDUSTRIES LIMITED

SI. no.	Material issue identified	Indicate whether risk or opportunity (R/O)	Rationale for identifying the risk/opportunity	In case of risk, approach to adapt or mitigate	Financial implications of the risk or opportunity (Indicate positive or negative implications)
9	Energy and Emission Management (Decarbonisation)	Risk	manufacturing sectors are energy-intensive, facing significant challenges related to energy use and emissions. Adherence to stringent	CTIL advances its decarbonisation strategy by integrating renewable energy sources into its operations, which can significantly reduce the Company's reliance on grid energy and fossil fuels. This includes powering its commercial premises entirely with renewable energy and waste- to-energy practices across its manufacturing processes. CTIL uses energy efficient technologies such as advanced evaporators in the Pulp and Paper segment and pursues green building certifications like Leadership in Energy and Environmental Design (LEED), Indian Green Building Research Establishment Environmental Assessment Methodology (BREEAM) for its Real Estate projects. These efforts underscore the Company's commitment to reducing its carbon footprint and enhancing its environmental performance.	manage energy and emissions could lead to regulatory fines (transition risk), reduced product demand, and reputational harm, negatively impacting
10	Water and Wastewater Management	Risk	water-intensive Pulp and Paper industry and during the construction phase in Real Estate. Mismanagement can	advanced water management strategies across its business segments. In the Pulp and Paper segment, it focusses on reducing water consumption and recycling water through	to higher operational expenses, fines for non- compliance, and it can impact project delivery



Financial Statements

SI. no.	Material issue identified	Indicate whether risk or opportunity (R/O)	Rationale for identifying the risk/opportunity	In case of risk, approach to adapt or mitigate	Financial implications of the risk or opportunity (Indicate positive or negative implications)
11	Waste Management	Risk	can lead to environmental pollution, resulting in regulatory	In CTIL 's Real Estate segment, they have implemented organic waste converters at commercial sites and have made provisions for the same at residential sites to transform organic waste into manure, enhancing sustainability. The business segment utilises recycled concrete aggregates in construction to reduce landfill dependency and reuse construction and demolition waste into paver blocks used onsite. In the Company's Pulp and Paper segment, it employs a systematic approach to waste utilisation where organic solid wastes are used as boiler fuel. Fly ash, a major byproduct, is sold to the cement industry as an initiative towards a circular economy. Additionally, sludge from the effluent treatment plants is repurposed in board manufacturing, and precipitated calcium carbonate is produced from carbon dioxide captured during the manufacturing process.	effectively could lead to substantial fines, increased operational costs, and legal

Century Textiles and Industries Limited Integrated Annual Report 2023-24 235

SECTION B: MANAGEMENT AND PROCESSES DISCLOSURES

This section is aimed at helping businesses demonstrate the structures, policies and processes put in place towards adopting the NGRBC Principles and Core Elements.

Dis	closu	Ire Questions	P1	P2	Р3	P4	Р5	P6	P7	P8	P9			
Pol	icy aı	nd management processes												
1.	a.	Whether your entity's policy/policies cover each principle and its core elements of the NGRBCs. (Yes/No)	Yes											
	b.	Has the policy been approved by the Board? (Yes/No)	Yes											
	c.	Web link of the policies, if available**	CTIL upholds a comprehensive policy framework that encompasses both universal policies applicable across all business segments and specific policies tailored to individual segments. The Company is firm in its commitment to bolstering the coherence and uniformity of its policies, and is currently engaged in a thorough review and refinement process to achieve this objective. Fo access to the Company's policy portal and internal policies applicable to employees, please refer to the link mentioned below https://www.centurytextind.com/investors.html#investorTab4											
2.		ether the entity has translated the policy into cedures. (Yes/No)	Yes											
3.		the enlisted policies extend to your value chain tners? (Yes/No)	Yes											
4.		ne of the national and international codes/corrade, Rainforest Alliance, Trustea) standards (ouncil,			
P1				rovision: equirem			-	-	ions a	nd Dis	closure			
			• Q	uality M	anager	nent Sy	stem (IS	50 9001	:2015)					
			• F	air Trade	e Certifi	cation (USA an	d Germ	any)					
			• S	META (S	edex N	1ember:	s Ethica	l Trade	Audit R	eport)				
			• Ir	nformatio	on Seci	urity Ma	nageme	ent Syst	ems (IS	0 2700	1:2013)			
P2			• E	nvironm	ental N	lanager	nent Sy	stem (1	4001:20	015)				
			• Z	ero Disc	harge o	of Hazar	dous C	hemica	s (ZDH	C)				
			• Q	uality M	anager	nent Sy	stem (IS	50 9001	:2015)					
				ccupatio 5001:20		ealth an	d Safet	y Mana	gement	Systen	ns (ISO			
			• NABL Certification (R&D) (17025:2017)											
			• E	nergy M	anager	nent Sy	stem (5	0001:20	018)					
			• 0	EKO-TE	X® Ma	de in Gr	een (MI	G)						

Disclosure Questions	P1	P2	Р3	P4	P5	P6	P7	P8	Р9			
P2	•	OEKO-TE (STeP)	X® Star	ndard ⁻	100 • SI	ustainal	ole Text	ile Proc	duction			
	•	Fair Trad	e Certific	ation (USA and	d Germa	any)					
	•	Supima (Certificat	ion								
	•	LEED (Le	adership	in Ene	rgy and	Enviror	nmental	Design)			
	•	Indian Gr	een Build	ding Ce	ertificatio	on						
	•	Global Or	ganic Te	extile St	andard	s (GOTS	6)					
	•											
	•	Global Re	ecycled S	Standar	d (GRS))						
	•	Recycled	Claim S	tandar	d (RCS)							
P3	•	Occupati (45001:20		ealth a	and Sa	afety N	/lanager	ment S	System			
	•	The Inte Framewo		I Integ	grated	Reporti	ng Cou	ıncil (I	IRC) -			
Ρ4	•	CSR dis Act, 201 Responsi	3, read	with	the Co	ompanie	es (Cor					
	•	Social Ac	countab	ility (SA	\$8000:2	014)						
	•	Higg Inde	ex - Facil	ity Soc	ial & Lal	oor Moo	dule (Hig	jg FSLN	/)			
Р5	•	Social Ac	countab	ility (SA	\$8000:2	014)						
	•	Fair Trad	e Certific	ation (USA and	d Germa	any)					
	•	Higg Ind	ex - Faci	lity Soc	cial & La	bor Mo	dule (Hi	gg FSLI	∨)			
P6	•	Higg Inde	ex- Facili	ty Envi	ronmen	tal Mod	ule (Hig	g FEM)				
	•	Environm	iental Ma	anagen	nent Sys	stem (1	4001:20	15)				
	•	Zero Disc	harge of	f Hazar	dous Cl	nemical	s (ZDHC	2)				
	•	Occupati (45001:20		ealth a	and Sa	afety N	/lanager	ment S	System			
	•	Energy M	anagem	ent Sys	stem (5	0001:20	18)					
	•	OEKO-TE	X® Stan	idard 1	00							

Disclosure Questions	P 1	P2	Р3	P4	P5	P6	P7	P8	P9			
	•	Sustainat	ole Texti	le Prod	uction (STeP)						
	•	OEKO-TE	X® Mad	le in Gre	een (MI	G)						
	•	Fair Trade	e Certific	ation (I	JSA an	d Germa	any)					
	•	LEED (Lea	adership	in Ene	rgy and	Enviror	nmental	Design)			
	•	Indian Gre	een Build	ding Ce	rtificati	on						
	•	Global Or	ganic Te	extile St	andard	s (GOTS	S)					
	•	Organic C	Contents	Standa	ard (OC	S)						
	Global Recycled Standard (GRS)Recycled Claim Standard (RCS)											
	•	Recycled	Claim S	tandaro	d (RCS)							
P7	•	The Inte Framewo		al Integ	grated	Reporti	ng Co	uncil (II	IRC) -			
	•	United Na	ations Su	ustaina	ble Dev	elopmei	nt Goals	s (SDGs))			
P8	•	CSR disc Act, 201 Responsi	3, read	with	the Co	ompanie	es (Cor	porate				
	•	The International Integrated Reporting Council (IIRC) Framework										
P9	•	Quality M	anagem	ent Sys	stem (IS	SO 9001	:2015)					
	•	Informati	on Secu	rity Mai	nageme	ent Syste	ems (IS	0 27001	:2013)			
5. Specific commitments, goals and targets set by	Env	ironment										
the entity with defined timelines, if any.	•	Reduce efficiency	-	-				-	energy			
	•	Achieve z reusing w				-		: measu	res for			
	•	Make wa enhancin						all seg	ments,			
	Soc	ial										
	•	Achieve a	nd impr	ove the	diversi	ty ratio	across	the busi	ness.			
	•	Maintain of CSR ac		t impro	vement	in the n	umber o	of benefi	ciaries			
	•	Aim for chain par segments	tners o			-						
	•	Enhance e procurem		nent wi	th value	chain p	artners	forrespo	onsible			



(h)

Dise	closure Questions	P1	l	P2	P3	P4	P5	P6	P7	P8	P9			
		Governance												
			• Governance development and implementation of relevant ESG policies (based on topics identified in the materiality assessment).											
							the po ne Com		amewor	k of d	ifferent			
		Moreover, CTIL rigorously assesses its operational and busin specific targets, actively refining and setting more pre- quantitative goals. This proactive approach ensures that Company's commitments lead to measurable and sustain outcomes.									precise, nat the			
6.	Performance of the entity against the specific	Environment												
	commitments, goals, and targets along-with reasons in case the same are not met.	•	Rene	ewabl	e Energ	gy Utilis	ation							
			o 100% of commercial buildings are powered by renevent energy for own operations.							ewable				
			0		increa olidate		renewał	ole elec	tricity u	ıtilisatio	n at a			
		•	Emis	ssions	and Ei	nergy E	fficienc	у						
			0	a rec segn evap	duction nents.	in GH In the is enha	G emis Pulp a	sion int and Pa	rgy usa tensity i per seg fficiency	n all bu gment,	usiness a new			
		•	Wate	er Mai	nagem	ent								
			0	from	the ta	rgeted	28m³/1	tonne ii	ion of 2 n the P -on-yea	ulp and	Paper			
			0	49 w segn		onserva	tion sc	hemes	in the P	ulp and	l Paper			
			0			-		its are er segm	met thr ent.	ough re	ecycled			
			0		water l ential s		ing is	in plac	e at co	mmerci	al and			

Disclosure Questions	P1	P	2 P	93	P4	Р5	P6	P7	P8	P9	
	•	Waste	e Mana	gemei	nt and	Biodive	ersity				
			Zero wa segmen		landfi	ll was a	achieved	l in the I	Pulp and	Paper	
									ersity Po species.	olicy to	
		l	underta	ken tł	nrougł	n the s	ocial fo	restry i	iectares nitiative tarakhai	in the	
	Soci	al									
		 CSR Beneficiaries: The Company provided support to 1,18 beneficiaries through its CSR initiatives. 									
		Divers by 199	-	io: Th	e Con	npany's	diversi	ty ratio	has inc	reased	
			/ Perfo				alities	or high	-consec	luence	
		segme haras:	ent wei sment,	re ass discr	sessec iminat	l for so tion at	cial asp	ects in prkplace	s Real cluding e, child	sexual	
	Gove	ernanc	e								
		comp	laints a	nd ze	ro dat	a breac		monstra	record c ating its		
		impler	mentec	for	CTIL	s Real	Estate	segme	cy has ent to s ewardsh	upport	
		rights emplo	policy byees a	nhas 19	been 9.07%	impler of the t	nented.	60.319 orkers v	aining: H % of the vho have policy.	e total	

Governance, leadership, and oversight

7. Statement by director responsible for the business responsibility report, highlighting ESG related challenges, targets, and achievements (listed entity has flexibility regarding the placement of this disclosure) –

For further details, please refer to the message from the Managing Director (MD) on page no. 14 of the Integrated Annual Report.

8. Details of the highest authority responsible for implementation and oversight of the Business Responsibility policy/policies
 Mr. R.K. Dalmia, Managing Director, Century Textiles and Industries Limited (CTIL), holds the highest responsibility for implementing and overseeing business responsibility policies related to the environment, social and governance.



Dis	Disclosure Questions			P3	P4	Р5	P6	P7	P8	P9
9.	Does the entity have a specified Committee of the Board/Director responsible for decision making on sustainability related issues? (Yes/No). If yes, provide details.	of ove issues focus	rseeing Bi-anr	the Co iual me ainabilit	mpany' etings a	s appro are con	bach to vened t	sustaii o ensui	nability- re a per	related sistent
		Mr. Yaz	zdi P. Da	ndiwala	a – Inde	penden	t Direct	or		
		Mr. Rajan A. Dalal – Independent Director Mr. Sohanlal K. Jain – Independent Director					ector			
		Mr. Raj	endra k	(umar D	almia –	Manag	ging Dire	ector		

10. Details of Review of NGRBCs by the Company

Subject for Review			ctor/	Comr	revie nitteo Com	e of t	he Bo			C				nnua ther ·				
		P2	Р3	Ρ4	Р5	P6	Ρ7	P8	P9	Р1	P2	P3	P4	Р5	P6	Ρ7	Р8	Р9
Performance against above policies and follow up action and frequency of review for performance against above policies and follow up action					Yes								Anı	nual b	basis			
Compliance with statutory requirements of relevance to the principles, and rectification of any non-compliances and frequency of review					Yes								Anr	nual b	asis			

	P1	P2	Р3	P4	Р5	P6	P7	P8	P9
11. Has the entity carried out independent assessment/evaluation of the working of its policies by an external agency?					No				

12. If answer to question (1) above is "No" i.e., not all Principles are covered by a policy, reasons to be stated:

Questions	Р1	P2	Р3	P4	Р5	Р6	Ρ7	P8	P9
The entity does not consider the principles material to its business (Yes/No)									
The entity is not at a stage where it is able to formulate and implement the policies on specified principles (Yes/No)	_	Not applicable, as all principles are comprehensively addressed within their respective policies.					2		
The entity does not have the financial or/human and technical resources available for the task (Yes/No)	C								
It is planned to be done in the next financial year (Yes/No)	-								
Any other reason (please specify)	ny other reason (please specify)								
Century Textiles and Industries Limited Integrated Annual Report 2023-24									

SECTION C: PRINCIPLE - WISE PERFORMANCE DISCLOSURE



Principle

Businesses should conduct and govern themselves with integrity, and in a manner that is Ethical, Transparent and Accountable.

In line with this principle, the business must inform all its stakeholders about its adherence to local laws and initiatives to raise awareness about the National Guidelines on Responsible Business Conduct (NGRBC).

Ethics and integrity are fundamental to fostering sustainable business growth. CTIL has embedded corporate governance as a core aspect of its



operations, promoting transparency, accountability, and honesty. Every employee undergoes training in ethical practices, supported by robust measures to mitigate risks and ensure compliance. Aligned with Principle 1 of the NGRBC and dedicated to the United Nations' Sustainable Development Goals (UNSDGs), particularly SDGs 16 and 17, the Company actively advances peace, justice, and strong institutions through stringent ethical practices.



Essential Indicators /

1. Percentage coverage by training and awareness programs on any of the principles during the financial year.

Segment	Total number of training and awareness programs held	Topics/principles covered under the training and its impact	% of persons in respective category covered by the awareness programs
Board of Directors	Training and awareness programmes are conducted continuously to meet evolving needs and ensure ongoing improvement.	CTIL regularly acquaints its Independent Directors through comprehensive orientation programmes that cover the Company's industry landscape, business strategy, vision, values, and business model. Emphasis is placed on instilling principles of business ethics, equal employment opportunities, and fair practices, guaranteeing informed and impactful governance.	100
Key Managerial Personnel (KMP)	1	The Company's training programmes for KMPs encompass a wide array of crucial topics. These include customer focus, equal employment opportunities, fair practices, insider trading prevention, non-harassment, and the prevention of sexual harassment. Additionally, they address conflict of interest, data protection, anti-corruption, and anti-bribery measures.	66.67
Employees other than BoD and KMPs	155	The training programmes for employees and workers at CTIL are strategically focussed on key essential areas for personal and professional growth, fostering a positive work environment. These areas include:	74.05
Workers	208	 Health and Safety: Conducting regular sessions to maintain a safe working environment. Prevention of Sexual Harassment: Implementing programmes to educate and prevent harassment, ensuring a workplace built on respect. Skill Upgradation: Continuously, learning opportunities are provided in both technical and non-technical areas, empowering the workforce with evolving skills and knowledge. Ethical Standards (Code of Conduct): Emphasising the importance of integrity and ethical practices. Other Technical and Non-Technical Skills: Improving diverse skills is essential for professional growth. Insider Trading Compliance: Conducting awareness sessions on the SEBI (Prohibition of Insider Trading) Regulations, 2015, specifically tailored for designated employees to prevent insider trading. Data Protection and Privacy: Educating employees on the importance of data security and privacy practices. Anti-Corruption and Anti-Bribery: Training on laws and policies to combat corruption and bribery in all business dealings. Conflict of Interest: Identifying and managing potential conflicts of interest to uphold fairness and transparency. Customer Service Excellence: Enhancing customer interaction skills and service quality through programmes. 	13.08

2. Details of fines/penalties/punishment/award/compounding fees/settlement amount paid in proceedings (by the entity or by directors/KMPs) with regulators/law enforcement agencies/judicial institutions, in the financial year, in the following format (Note: the entity shall make disclosures based on materiality as specified in Regulation 30 of SEBI (Listing Obligations and Disclosure Requirements) Regulations, 2015 and as disclosed on the entity's website):

Monetary									
	NGRBC principle	Name of the regulatory/ enforcement agencies/ judicial institutions	Amount (in ₹)	Brief of the case	Has an appeal been preferred? (Yes/No)				
Penalty/fine	-	-	Nil	NA	NA				
Settlement	-	-	Nil	NA	NA				
Compounding fee	-	-	Nil	NA	NA				

Non-Monetary										
	NGRBC principle	Name of the regulatory/ enforcement agencies/ judicial institutions	Brief of the case	Has an appeal been preferred? (Yes/No)						
Imprisonment	-	-	NA	NA						
Punishment	-	-	NA	NA						

 Of the instances disclosed in Question 2 above, details of the Appeal/Revision preferred in cases where monetary or non-monetary action has been appealed.

Case Details Name of the regulatory/enforcement agencies/judicial institutions

Not applicable, as there have been no reported incidents of this nature during FY 2023-24.

 Does the entity have an anti-corruption or antibribery policy? If yes, provide details in brief and if available, provide a web-link to the policy.

Yes, CTIL's commitment to integrity and ethical business practices is upheld through its dedicated Code of Conduct for the Board, senior management, and employees alike. This code places importance on ethics, integrity, and honesty, providing clear guidance for addressing ethical issues, establishing mechanisms to report unethical behaviour, and fostering a culture of accountability. Additionally, it enforces a robust Related Party Transactions Policy to ensure transparency and fairness in dealings involving related parties.

Access CTIL's comprehensive Code of Conduct for the Board and senior management d through the Investor section of its website: <u>https://www.centurytextind.</u> <u>com/</u> or directly through this link: <u>https://www. centurytextind.com/assets/pdf/code-of-conduct/</u> <u>code-of-conduct.pdf</u>. Moreover, the Code of Conduct for employees is readily accessible to all through the Company's intranet.



5. Number of Directors/KMPs/employees/workers against whom disciplinary action was taken by any law enforcement agency for the charges of bribery/corruption.

	FY 2023-24 (Current Financial Year)	FY 2022-23 (Previous Financial Year)
Directors		
KMPs	- Nil	NU
Employees	- Nil	Nil
Workers	-	

6. Details of complaints about conflict of interest:

	FY 2023-24 (Current Financial Year)		FY 2022-23 (Previous Financial Year		
	Number	Remarks	Number	Remarks	
Number of complaints received in relation to issues of Conflict of Interest of the Directors	Nil	-	Nil	-	
Number of complaints received in relation to issues of Conflict of Interest of the KMPs	Nil	-	Nil	-	

 Provide details of any corrective action taken or underway on issues related to fines/penalties/action taken by regulators/law enforcement agencies/ judicial institutions, on cases of corruption and conflicts of interest.

During FY 2023-24, CTIL has not been subjected to any fines, penalties, or regulatory actions related to cases of corruption or conflicts of interest. Number of days of accounts payables ((Accounts payable *365)/Cost of goods or services procured) in the following format:

FY 2023-24 (Current Financial Year)

Number of days of accounts payable

| 54

FY 2022-23 (Previous Financial Year)

Number of days of accounts payable 61

CENTURY TEXTILES AND INDUSTRIES LIMITED

9. Open-ness of business: Provide details of concentration of purchases and sales with trading houses, dealers, and related parties along-with loans and advances & investments, with related parties, in the following format:

Parameter	Metrics	FY 2023-24 (Current Financial Year)	FY 2022-23 (Previous Financial Year)
	a. Purchases from trading houses as % of total purchases	65	69
Concentration of Purchases	b. Number of trading houses where purchases are made from	80	80
	c. Purchases from top 10 trading houses as % of total purchases from trading houses	69	67
	a. Sales to dealers/distributors as % of total sales	79	88
Concentration of Sales	b. Number of dealers/distributors to whom sales are made	89	90
	c. Sales to top 10 dealers/distributors as % of total sales to dealers/distributors	49	58
	a. Purchases (Purchases with related parties/total purchases)	0	0
	b. Sales (Sales to related parties/total sales)	0	0
Share of RPTs in	c. Loans & advances (Loans & advances given to related parties/total loans & advances)	0	0
	d. Investments (Investments in related parties/total Investments made)	13.09%	25.69%







1. Awareness programs conducted for value chain partners on any of the principles during the financial year.

Business Segment	Total number of awareness programs held	Topics/principles covered under the training	% of value chain partners covered (by value of business done with such partners) under the awareness programs
Real Estate	41	Safety related trainings, prevention of child labour, and good governance practices	72
Pulp and Paper	4	Organisation principles, Century Pulp and Paper (CPP) sale approach and policies Dealer plant visit - Organisation principles, CPP sustainable initiatives and machine capabilities, among others	90
Textiles	0	NA	0

Does the entity have processes in place to avoid/ manage conflict of interests involving members of the Board? (Yes/No) If yes, provide details of the same.

Yes, CTIL has established robust processes to prevent and manage conflict of interest among its Board members and senior management, as outlined in the Company's Code of Conduct for these stakeholders. This code underscores the values of ethics, integrity, and honesty, offering clear guidance on addressing ethical issues, establishing mechanisms to report unethical conduct, and fostering a culture of accountability. These stringent measures ensure that every decision and action adheres to the highest ethical standards. The code can be accessed through the Company's website, https://www.centurytextind.com/, or directly via this link: https://www.centurytextind.com/assets/ pdf/code-of-conduct/code-of-conduct.pdf.



Principle 2

Businesses should provide goods and services in a manner that is sustainable and safe.

The requirement of this principle revolves around safety and resource efficiency in product design and manufacture. To create value, a business must adhere to the principle of minimising and mitigating its negative effects on the environment and society at every stage of the product's life cycle, from design to final disposal.

CTIL integrates sustainability as a core pillar of its operations, ensuring that its products and services maintain high environmental and social standards. CTIL extends this commitment to its supply chains, prioritising sustainable raw materials and collaborating with firms committed to achieving net-zero emissions. In the upcoming fiscal year, CTIL plans to implement sustainable supply chain assessments to better track its efforts. Additionally, aligning with NGRBC's Principle 2, the Company actively supports several UN Sustainable Development Goals, including sustainable cities, responsible consumption, climate action, and ensuring clean water and sanitation for all.





Essential Indicators

1. Percentage of R&D and capital expenditure (capex) investments in specific technologies to improve the environmental and social impacts of product and processes to total R&D and capex investments made by the entity, respectively.

	FY 2023-24 (Current FY)	FY 2022-23 (Previous FY)	Details of improvements in environmental and social impacts
R&D	0	20.92	-
Сарех	0	0	-

2. Does the entity have procedures in place for sustainable sourcing? (Yes/No)

Yes, CTIL has established procedures for sustainable sourcing across all its segments. In the Company's Real Estate segment, it ensures sustainability by collaborating with ISO-certified suppliers who are dedicated in achieving environmental targets. An innovative use of Ground Granulated Blast Furnace Slag (GGBS) in concrete underscores the Company's commitment in reducing carbon emissions and effective waste management. In the Pulp and Paper segment, sustainability remains a priority with the adoption of FSC-certified raw materials and active support for social forestry initiatives. The Company continuously reviews and adapts its sourcing policies to uphold stringent environmental standards and ethical business practices.

b. If yes, what percentage of inputs were sourced sustainably?

62.09%

 Describe the processes in place to safely reclaim your products for reusing, recycling, and disposing at the end of life, for (a) Plastics (including packaging)
 (b) E-waste (c) Hazardous waste and (d) other waste.

As part of Extended Producer Responsibility (EPR), the Company has implemented processes to manage the end-of-life reclamation of its plastic packaging materials. Partnering with a third-party agency, CTIL ensures the responsible reclamation and recycling of these materials. Meanwhile, other categories of waste such as e-waste, hazardous waste, and miscellaneous waste, are disposed of in strict compliance with applicable regulations and guidelines. 4. Whether Extended Producer Responsibility (EPR) is applicable to the entity's activities (Yes/No). If yes, whether the waste collection plan is in line with the Extended Producer Responsibility (EPR) plan submitted to Pollution Control Boards? If not, provide steps taken to address the same.

Yes, EPR applies to CTIL specifically for it's plastic packaging waste. The Company is registered with the Central Pollution Control Board (CPCB) as a Producers, Importers, and Brand Owners (PIBO) and CTIL acknowledges its responsibility to mitigate the environmental impact of its packaging materials.

Aligned with the CPCB guidelines, CTIL has implemented a comprehensive waste collection plan to ensure the effective gathering, recycling, and disposal of packaging waste associated with PIBO. Moreover, CTIL maintains full compliance with the Plastic Waste Management (PWM) rules, 2016. It is important to note that the Real Estate business operated by CTIL does not fall within the scope of EPR regulations.

Century Textiles and Industries Limited Integrated Annual Report 2023-24

Leadership Indicators

1. Has the entity conducted Life Cycle Perspective/Assessments (LCA) for any of its products (for the manufacturing industry) or for its services (for the service industry)? If yes, provide details in the following format?

Ν	VIC Code	Name of product/service	% of total turnover contributed	Boundary for which the Life Cycle Perspective/ Assessment was conducted		Results communicated in public domain (Yes/No) If yes, provide the web-link.
	-	-	-	-	-	-

CTIL plans to conduct LCA for its products in the near future.

2. If there are any significant social or environmental concerns and/or risks arising from production or disposal of your products/services, as identified in the Life Cycle Perspective/Assessments (LCA) or through any other means, briefly describe the same along-with action taken to mitigate the same.

Name of product/service	Description of the risk/concern	Action taken
_	_	_

3. Percentage of recycled or reused input material to total material (by value) used in production (For manufacturing industry) or providing services (for service industry).

Business segment	Indicate input material	Recycled or re-used inpu	t material to total material	
		FY 2023-24 (Current Financial Year)	FY 2022-23 (Previous Financial Year)	
	Granulated Blast Furnace Slag (GGBS) in concrete	1.22	Currently, the Company does not have systems in place to record the	
Real Estate	Secondary steel	9.68	percentage of recycled or reused input materials relative to the total material used.	
	Veneer chips	6.72		
Pulp and Paper	Bagasse (residual of sugar cane)	28.61	3.70	
	Wastepaper (domestic & imported)	3.52	-	
Textiles	Fibre	8.84	0.02	

* The % calculation of recycled or input material to the total material used in production is determined based on the mass of the material.



Of the products and packaging reclaimed at end of life of products, amount (in metric tons) reused, recycled, and safely 4. disposed of.

	(Cur	FY 2023-24 rent Financial	Year)	FY 2022-23 (Previous Financial Year)			
	Re-Used	Recycled	Safely Disposed	Re-Used	Recycled	Safely Disposed	
Plastics (including packaging)	0	0	0	0	0	0	
E-waste	0	0	0	0	0	0	
Hazardous waste	0	0	0	0	0	0	
Other waste	0	0	0	0	0	0	

Reclaimed products and their packaging materials (as percentage of products sold) for each product category. 5.

Indicate product category	Reclaimed products and their packaging materials as % of total products sold in respective category
Plastic waste as part of EPR	NA





Principle 3

The aforementioned principle mandates policies and procedures that uphold fairness, respect, and welfare for all workers throughout the Company and its supply chain, promoting diversity without bias. According to this principle, ensuring the well-being of employees and their families is integral to the overall welfare of the Company.

CTIL recognises the vital role its employees play in its business operations. Their well-being is foundational to the Company's success. As part of the Aditya Birla Group, the Company is firm in its commitment to diversity, ensuring equal opportunities and inclusion for all, including Businesses should respect and promote the well-being of all employees, including those in their value chains.

minority groups, across all levels of its operations. The Company's comprehensive Human Rights Policy adheres to international standards set by organisations like the International Labour Organisation (ILO) and the United Nations Global Compact (UNGC), ensuring a workplace free from physical and mental harassment. Aligned with Principle 3, the Company's commitment extends to UN Sustainable Development Goals (SDGs) such as good health and well-being, decent work, reduced inequalities, and gender equality. CTIL strives to maintain a supportive work culture that complies with all necessary requirements and promotes the overall welfare of its employees.





Essential Indicators

1. a. Details of measures for the well-being of employees.

				% of	employe	es covered	l by				
Category	Total (A)	Health ins	urance	Accid insura			ernity efits	Paternity Day o benefits facili			
		Number % Number % Number % (D/A) (B) (B/A) (C) (C/A) (D)		Number (E)	% (E/A)	Number (F)	% (F/A)				
				Perma	nent emp	oloyees					
Male	979	979	100	979	100	NA	NA	238	24	0	0
Female	99	99	100	99	100	99	100	NA	NA	0	0
Total	1,078	1,078	100	1,078	100	99	100	238	24	0	0
			C)ther than p	ermaner	nt employe	es				
Male	86	86	100	0	0	NA	NA	0	0	0	0
Female	15	15	100	0	0	15	100	NA	NA	0	0
Total	101	101	100	0	0	15	100	0	0	0	0

*Currently, paternity benefits are available in our Real Estate segment, with plans to extend this crucial support to employees across all other business segments in the upcoming financial year.

b. Details of measures for the well-being of workers:

Category	% of workers covered by										
	Total (A)	Hea insur			Accident insurance		Maternity benefits		rnity efits	Day care facilities	
		Number (B)	% (B/A)	Number % (C/A) (C)		Number (D)	% (D/A)	Number (E)	% (E/A)	Number (F)	% (F/A)
				Perm	nanent wo	orkers					
Male	1,562	1,562	100	1,562	100	NA	NA	0	0	0	0
Female	0	0	0	0	0	0	0	NA	NA	0	0
Total	1,562	1,562	100	1,562	100	0	0	0	0	0	0
				Other tha	n perman	ent worke	rs				
Male	4,773	0	0	0	0	NA	NA	0	0	0	0
Female	194	0	0	0	0	194	100	NA	NA	0	0
Total	4,967	0	0	0	0	194	100	0	0	0	0

c. Spending on measures towards well-being of employees and workers (including permanent and other than permanent) in the following format –

FY 2023-24 (Current Financial Year)

Cost incurred on wellbeing measures as a % of total revenue of the Company 0.12

FY 2022-23 (Previous Financial Year)

Cost incurred on wellbeing measures as a % of total revenue of the Company

2. Details of retirement benefits.

	FY 2	023-24 (Curre	ent FY)	FY 2022-23 (Previous FY)			
Benefits	No. of employees covered as a % of total employees	No. of workers covered as a % of total workers	Deducted and deposited with the authority (Y/N/N.A.)	No. of employees covered as a % of total employees	No. of workers covered as a % of total workers	Deducted and deposited with the authority (Y/N/N.A.)	
PF	100	100	Y	100	100	Y	
Gratuity	100	100	Y	100	100	Y	
ESI	0	0	NA	52.9	62.4	Y	
Others – please specify	0	0	NA	0	0	NA	

3. Accessibility of workplaces

Are the premises/offices of the entity accessible to differently abled employees and workers, as per the requirements of the Rights of Persons with Disabilities Act, 2016? If not, whether any steps are being taken by the entity in this regard.

Yes, CTIL is deeply dedicated to fostering inclusion and diversity within its workforce. In accordance with the Rights of Persons with Disabilities Act, 2016, the Company ensures that all its premises, including project sites and offices across various business segments, are fully accessible to differently abled employees and workers. This commitment is reflected in provisions like wheelchair-accessible restrooms on ground floors, as well as the installation of ramps and other necessary accessibility features at all business locations.

4. Does the entity have an equal opportunity policy as per the Rights of Persons with Disabilities Act, 2016? If so, provide a web-link to the policy.

Yes, CTIL integrates the provision of nondiscrimination and equal opportunity for employment into its Human Rights Policy in accordance with the Rights of Persons with Disabilities Act, 2016. This policy is readily accessible to all employees through the Company's intranet systems. CTIL strives to provide equal opportunities to all employees and qualified applicants, without regard to race, colour, gender identity or expression, religion, national origin, age, disability, or any other protected status. Furthermore, the Company's hiring, promotion, and compensation practices are grounded in merit, qualifications, and capabilities.



5. Return to work and retention rates of permanent employees and workers that took parental leave.

Gender	Permanent e	employees	Permanent workers			
Gender	Return to work rate	Retention rate	Return to work rate	Retention rate		
Male	100% 100%		NA	NA		
Female	33%	0%	#	#		
Total	67%	75%	-	-		

None of the permanent female workers availed of parental leave during this financial year.

6. Is there a mechanism available to receive and redress grievances for the following categories of employees and workers? If yes, give details of the mechanism in brief.

Vee/Ne (If yes, then give details of th

	Yes/No (If yes, then give details of the mechanism in brief)
Permanent workers	CTIL prioritises effective communication and swift resolution for any issue
Other than permanent workers	employees and workers might face. The Company's open-door policy allows direct interactions with senior management, ensuring immediate attention to
Permanent employees	concerns. Additionally, the Grievance Drop Box in Company premises allows — the workforce to anonymously and confidentially report their issues. CTIL
Other than permanent employees	enforces a robust Whistle Blower Policy and a comprehensive Prevention of Sexual Harassment (POSH) policy, fostering a transparent and respectful work environment. The Company's Ethics and Vigilance Officer is specifically appointed to handle all complaints sensitively and confidentially. In terms of safety, the Company provides emergency contact cards in the Pulp and Paper segment and stringent safety regulations in the Real Estate segment. Non- compliance with these safety measures can result in penalties ranging from fines to termination, underscoring the Company's commitment to a safe and secure work environment.
	This framework ensures every employee and worker has access to a robust grievance redressal mechanism, fostering a supportive and secure workplace environment at CTIL.

CENTURY TEXTILES AND INDUSTRIES LIMITED

Category	FY 2023-24	(Current Financial Ye	ear)	FY 2022-23 (Previous Financial Year)				
	Total employees/ workers in the respective category (A)	No. of employees/ workers in the respective category who are part of association(s) or Union (B)	% (B/A)	Total employees/ workers in the respective category (C)	No. of employees/ workers in the respective category who are part of association(s) or Union (D)	% (D/C)		
Total permanent employees	1,078	0	0	1,200	0	0		
Male	979	0	0	1,133	0	0		
Female	99	0	0	67	0	0		
Total permanent workers	1,562	0	0	3,147	0	0		
Male	1,562	0	0	3,092	0	0		
Female	0	0	0	55	0	0		

7. Membership of employees and workers in association(s) or Unions recognised by the listed entity:

8. Details of training given to employees and workers:

Category	FY 2023-24 (Current Financial Year)					FY 2022-23 (Previous Financial Year)				
	Total (A)	al (A) On health safety mea			skill dation	Total (D)		alth and neasures	On skill upgradation	
		No. (B)	% (B/A)	No. (C) % (C/A)			No. (E)	% (E/D)	No. (F)	% (F/D)
				En	nployees					
Male	979	784	80	499	51	1,149	789	69	962	84
Female	99	18	18	40	40	78	72	92	27	35
Total	1,078	802	74	539	50	1,227	861	70	989	81
				V	Vorkers					
Male	1,562	1,262	81	864	55	3,028	2,476	82	1,606	53
Female	0	0	0	0	0	55	55	100	55	100
Total	1,562	1,262	81	864	55	3,083	2,531	82	1,661	54

Category	FY 2023-24 (Current Financial Year) FY 2022-23 (Previous Financ			ncial Year)			
	Total (A)	No. (B)	% (B/A)	Total (C)	No. (D)	% (D/C)	
	Employees						
Male	979	937	96	1,149	1,149	100	
Female	99	96	97	78	78	100	
Total	1,078	1,033	96	1,227	1,227	100	
Workers							
Male	1562	1365	87	3,028	3,028	100	
Female	0	0	NA	55	55	100	
Total	1,562	1,365	87	3,083	3,083	100	

9. Details of performance and career development reviews of employees and worker:

* As per CTIL's policy, all employees and workers are entitled to an annual performance and career development review. These reviews align with the Financial Calendar Year cycle, running from April to March. The percentage of employees or workers not included in the current review primarily comprises those who joined the organisation between January 2024 and March 2024. They will be included in next year's performance review cycle, ensuring that all members have the opportunity to participate in the evaluation process within the designated timeframe.

10. Health and safety management system:

a. Whether an occupational health and safety management system has been implemented by the entity? (Yes/No). If yes, what is the coverage of such a system?

Yes, the Company has implemented Occupational Health and Safety Management Systems (OHSMS) certified under ISO 45001:2018. This system provides comprehensive coverage for all employees, including contract workers. It ensures that occupational health and safety measures are effectively implemented and monitored throughout the organisation.

b. What are the processes used to identify work-related hazards and assess risks on a routine and non-routine basis by the entity?

CTIL adheres to its comprehensive Standard Operating Procedures (SOPs) across all business segments to proactively identify workplace hazards and evaluate risks. Moreover, as part of the ISO 45001:2018 Occupational Health and Safety Management System, the Company has documented procedures for conducting assessments of work-related hazards and risks. Key components include:

Hazard Identification and Risk Assessment (HIRA): CTIL proactively engages with its working personnel to identify risks, analyse potential dangers, and implement appropriate controls to mitigate these risks effectively.

Job Safety Analysis (JSA): Before initiating any critical operations, the Company conducts JSA, meticulously analysing each job task at the activity level to assess and mitigate potential risks at every step.

Behaviour-Based Safety Operations (BBSO): This system helps the Company to identify risks associated with behaviours, foster a culture of reporting unsafe acts and conditions, and encourage voluntary adherence to safety practices.

Incident Investigation: The Company maintains a robust mechanism for investigating incidents, crucial for identifying root causes.

Safety Audits: The Company conducts rigorous safety audits regularly, both internally and by external parties, ensuring continuous adherence to safety standards.

These measures demonstrate CTIL's dedication to provide a safe and healthy work environment for all its employees and workers.

c. Whether you have processes for workers to report the work-related hazards and to remove themselves from such risks.

CTIL prioritises the thorough training of its workers and employees in hazard identification and ensures they understand the protocols for reporting risks. To facilitate this, the Company has established several channels for reporting potential job-related hazards, including specialised written forms, direct conversations with managers, and communication with the Company's health and safety department. Additionally, the Whistle Blower Policy supports anonymous reporting of potential or actual risks. In the event of identifying a hazard, employees are empowered to promptly remove themselves from the danger zone, inform their managers, and adhere to defined evacuation protocols. These procedures guarantee timely reporting and proactive participation in maintaining a secure workplace environment.

d. Do the employees/workers of the entity have access to non-occupational medical and healthcare services?

CTIL goes beyond occupational health concerns by offering comprehensive non-occupational medical

services to guarantee the well-being of its employees and their families.

The Company's health benefits include robust health insurance covering Outpatient Department (OPD) consultations and hospitalisations for all employees and their immediate family members. This insurance not only addresses medical expenses for family members but also provides crucial support during emergencies, ensuring employees receive necessary medical care unrelated to work.

Additionally, the Company places a strong focus on mental and physical health through a range of wellness programmes. Regular health check-ups are conducted to ensure preventative care and the early detection of health issues.

In a significant initiative to support mental health, particularly in its Real Estate segment, CTIL has appointed 25 employees certified as wellness ambassadors by Mpower. The Company has partnered with Mpower to conduct mental health sessions for employees. Furthermore, a team of counsellors is available over the phone whenever employees or their family members seek assistance.

11. Details of safety related incidents, in the following format:

	Category	FY 2023-24 (Current Financial Year)	FY 2022-23 (Previous Financial Year)
Lost Time Injury Frequency Rate (LTIFR) (per one	Employees	1.28	1.06
million-person hours worked)	Workers	0.48	0.37
Total recordable work-related injuries	Employees	6	11
Total recordable work-related injunes	Workers	12	7
No. of fatalities	Employees	0	0
NO. OF TALAILLIES	Workers	0	2
High consequence work-related injury or ill-health	Employees	0	0
(excluding fatalities)	Workers	0	0

Statutory Reports

12. Describe the measures taken by the entity to ensure a safe and healthy workplace.

At CTIL, maintaining a safe and healthy workplace is foundational across all business segments. The Company's dedicated health and safety team diligently oversees operations and continually enhances performance in occupational health and safety. Specific risks such as electrical hazards are systematically addressed through targeted mitigation measures, while rigorous safety protocols safeguard employees working at heights.

Comprehensive safety handbooks provide employees with essential rules and practices, supported by regular

safety training that equips them with the necessary knowledge and skills. Monthly patrols are conducted to proactively identify and address any potential risks. Through a robust safety awareness programme, CTIL ensures employees are well-informed about regulations and procedures, fostering a strong safety culture. Segment-specific safety cards provide quick access to essential information and resources tailored to each operational area's needs. Thorough training on fire safety and emergency response prepares staff to effectively manage crises. Clear 'Dos and Don'ts' guidelines reinforce safe behaviours and procedures, minimising risks and accidents. These initiatives include all workers and employees, empowering them to recognise, report, and mitigate work-related risks.

13. Number of complaints on the following made by employees and workers.

	FY 2023	FY 2023-24 (Current Financial Year)			FY 2022-23 (Previous Financial Year)		
	Filed during the year	Pending resolution at the end of the year	Remarks	Filed during the year	Pending resolution at the end of the year	Remarks	
Working conditions	0	0	NA	0	0	NA	
Health & safety	0	0	NA	0	0	NA	

14. Assessments for the year

	% of your plants and offices that were assessed (by entity or statutory authorities or third parties)
Health and safety practices	100
Working conditions	100

15. Provide details of any corrective action taken or underway to address safety-related incidents (if any) and on significant risks/concerns arising from assessments of health & safety practices and working conditions.

Yes. The assessment of health and safety practices and working conditions has enabled CTIL to identify key risk areas across its diverse segments. To streamline this process, a specialised high-risk team has been established, tasked with identifying and addressing key safety concerns within each operational domain. This team conducts safety patrols, visiting various sites and areas to perform audits and generate reports. Additionally, a detailed Strengths, Weaknesses, Opportunities, and Threats (SWOT) analysis is conducted to enhance risk mitigation strategies. The high-risk focus team has identified electrical hazards and working at height as significant risks to employee health and well-being.

To address these issues, frequent electrical audits are conducted in the segment by the electrical head of the respective segment. Furthermore, Electrical Lockout Tagout (LOTO) procedures are implemented at the plant, alongside the utilisation of equipment meeting IP65-rated standards.

In the realm of Real Estate, the primary high-risk concern pertains to working at height. Given that CTIL develops high-rise buildings, ensuring the safety of workers operating at elevated heights is paramount. To achieve this, fall-resistant equipment is deployed within the Real Estate segment.

Century Textiles and Industries Limited Integrated Annual Report 2023-24

Leadership Indicators

1. Does the entity extend any life insurance or any compensatory package in the event of death of (A) Employees (Y/N) (B) Workers (Y/N).

Yes, the Company guarantees extensive benefits for all its workers and employees, including life insurance coverage and compensation packages in the event of an unfortunate demise.

2. Provide the measures undertaken by the entity to ensure that statutory dues have been deducted and deposited by the value chain partners.

CTIL diligently ensures that its value chain partners comply with statutory dues, implementing a series of robust measures to maintain transparency and adherence to regulations. These measures include:

Engagement with Vendors: The Company engages vendors with a proven track record of compliance with regulatory laws, an essential criterion across all its business segments.

Internal Control Mechanism: The Company has instituted an internal mechanism to ensure the punctual and thorough delivery of statutory dues, monitoring and verifying that all obligations are fulfilled timely.

Verification of Challan Copies: CTIL mandates that its contractors and third parties submit copies of the challan for Provident Fund (PF) and Employee State Insurance (ESI) contributions made on behalf of their employees. This step helps ensure that statutory payments are properly processed.

Online Compliance Checks: The Company employs online checks to verify the PF, ESI, and Goods and Services Tax (GST) returns filed by its contractors and third parties. This proactive approach allows efficient oversight and ensures compliance across its entire supply chain.

3. Provide the number of employees/workers having suffered high consequence work related injury/ill-health/fatalities (as reported in Q11 of Essential Indicators above), who have been rehabilitated and placed in suitable employment or whose family members have been placed in suitable employment:

		of affected es/workers	No. of employees/workers that are rehabilitated and placed in suitable employment or whose family members have been placed in suitable employment		
	FY 2023-24 (Current Financial Year)	FY 2022-23 (Previous Financial Year)	FY 2023-24 (Current Financial Year)	FY 2022-23 (Previous Financial Year)	
Employees	0	Nil	0	Nil	
Workers	0	2	0	2	



4. Does the entity provide transition assistance programs to facilitate continued employability and the management of career endings resulting from retirement or termination of employment? (Yes/No)

Yes, CTIL extends comprehensive transition assistance programmes to facilitate the continued employability of its workforce, especially for mid- to senior-level employees and executives post-retirement. While the Company does not have a formal programme, it aligns with Aditya Birla Group (ABG) policies by offering a weeklong training programme covering areas like savings, spirituality, socialisation, health, and exercise for retired professionals and their spouses.

The Human Resources team conducts personalised assessments, provides guidance, and offers support throughout the transition, demonstrating CTIL's commitment to ensuring the long-term prosperity and employability of its personnel.

5. Details on assessment of value chain partners:

	(by value of busines	% of value chain partners (by value of business done with such partners) that were assessed		
	Real estate	Pulp and paper	Textiles	
Health and safety conditions	8.83	0	2.80	
Working conditions	8.83	0	2.80	

Provide details of any corrective actions taken or underway to address significant risks/concerns arising from assessments of health and safety practices and working conditions of value chain partners.

In the current financial year, the Company has not identified any significant risks necessitating immediate action through its rigorous assessment process. CTIL employs a detailed checklist to evaluate its value chain partners, encompassing critical factors such as creditworthiness, market presence, feedback from peers, financial capacity, client preferences, net worth, and experience. For vendors deemed material to the Company, CTIL conducts half-yearly assessments focussing on quality, supply reliability, and service delivery, assigning ratings from 1 to 5. This structured evaluation process enables the Company to take appropriate actions, which may include vendor removal, warnings, developmental guidance, updates, or retention, fostering accountability and continuous enhancement within its partnerships.





Principle

According to the principle, the Company must acknowledge that it functions within an ecosystem that includes several stakeholders. Additionally, it mandates that the Company accept responsibility for maximising the benefits and minimising and mitigating the negative effects of its operations on the stakeholders.

CTIL recognises the critical role stakeholders play in its business operations and remains indomitable in creating an environment that addresses their needs. In the current financial year, the Company conducted a materiality assessment to thoroughly understand Businesses should respect the interests of and be responsive to all its stakeholders.

and incorporate stakeholder perspectives and requirements. This assessment goes beyond a mere snapshot; CTIL maintains continuous communication with stakeholders to swiftly and adeptly address their concerns.

Aligned with Principle 4 of the NGRBC Policy, the Company's commitment extends to promoting sustainable cities and communities, advocating for peace, justice, and strong institutions, and championing gender equality and poverty reduction among its stakeholders.



Essential Indicators

1. Describe the processes for identifying key stakeholder groups of the entity

CTIL recognises stakeholders as it encompasses all individuals, groups, or entities impacted by its activities, products, or services, as well as those who can influence or have an interest in its operations. The process of identifying and prioritising stakeholders starts with a thorough mapping and assessment of each stakeholder's relevance based on their impact, influence, and significance to the Company. To ensure comprehensive engagement, the Company collects data through surveys and feedback mechanisms. The finalisation of key stakeholders is achieved through consultation and discussion among Board members, managers, and relevant staff.

Stakeholders are categorised into internal and external groups. External stakeholders include investors, lenders, customers, regulatory bodies, suppliers, other supply chain partners, local communities, nongovernment organisations, joint venture partners and the media. Internal stakeholders comprise employees, permanent workers and contractual support workers.

2. List stakeholder groups identified as key for your entity and the frequency of engagement with each stakeholder group.

Stakeholder group	Whether identified as vulnerable & marginalised group (Yes/No)	Channels of communication (E-mail, SMS, newspaper, pamphlets, advertisement, community meetings, notice board, website), other	Frequency of engagement (Annually/half yearly/ quarterly/others – please specify)	Purpose and scope of engagement including key topics and concerns raised during such engagement
Investors and shareholders	No	 Quarterly investor conferences One-on-one engagements Annual general meetings (AGMs) Annual/Integrated Reports 	Quarterly	 Continuous operational performance Timely disclosures and compliance Updated corporate governance framework Consistent return on investment and profitable growth
Regulatory bodies	No	 Annual/Integrated reports Regular meetings Industry forums E-mails and letters Policy updates and ministry directives Conferences Regulatory filings 	Periodic/annual	 Compliance to regulations Pollution prevention Tax and royalties
Customers/ consumers	No	 Virtual sessions Grievance redressal mechanism Exhibitions and trade fairs Advertising campaigns Regular business interactions Customer satisfaction surveys 	Quarterly	 Product quality and fair pricing Post-sales support Product safety Sustainable product offerings and solutions

CENTURY TEXTILES AND INDUSTRIES LIMITED

Stakeholder group	Whether identified as vulnerable & marginalised group (Yes/No)	Channels of communication (E-mail, SMS, newspaper, pamphlets, advertisement, community meetings, notice board, website), other	Frequency of engagement (Annually/half yearly/ quarterly/others – please specify)	Purpose and scope of engagement including key topics and concerns raised during such engagement
Supply chain partners	Yes (small and local suppliers)	 Supplier grievance mechanism Emails and meetings Supplier assessments and review Training workshops and seminars 		 Good deals/pricing Value creation Continuity of orders Timely payment Long-term commitments with business partners
Community/ local community	No	 Training and workshops Engagement and assessment surveys CSR reports Emails and telephonic conversations 		 Water and sanitation facilities Infrastructure development Training and inclusive growth Environmentally friendly operations Improvement in overall living standards Livelihood creation and adequate opportunities
Employees	No	 Grievance redressal mechanism Employee engagement programmes Emails and meetings Performance reviews 		 Physical and mental well- being Occupational health and safety Rewards and recognition Work-life balance Fair wages and equal opportunities Training and upskilling Career growth
Media	No	 Press conferences Press releases Discussions and interviews with leadership Industry events 	Need-basis	- Transparent communication
Joint venture partners	No	 E-mails and meetings Personal interactions Workshops and seminars 	Continuous	 Value creation Long-term commitments Timely disclosures and compliance

Leadership Indicators

1. Provide the processes for consultation between stakeholders and the Board on economic, environmental, and social topics or if consultation is delegated, how is feedback from such consultations provided to the Board.

CTIL conducts an extensive stakeholder engagement process to gather diverse perspectives and insights on key economic, environmental, and social issues affecting the Company's business. Identified gaps and insights from this process undergo thorough review by the Board, with findings promptly communicated to senior management. This ensures the swift implementation of corrective actions where necessary. Furthermore, the Company maintains transparent communication with the Board, providing updates on the progress of initiatives undertaken to address these identified gaps and observations.

2. Whether stakeholder consultation is used to support the identification and management of environmental, and social topics (Yes/No). If so, provide details of instances as to how the inputs received from stakeholders on these topics were incorporated into policies and activities of the entity.

Yes, stakeholder consultations are integral to the process of identifying and managing environmental and social issues. CTIL actively solicits feedback from relevant parties and seamlessly integrates their insights into the operational practices and strategic procedures. This methodical approach ensures that it remains focussed on the substantive topics identified during these dialogues. By aligning the initiatives with stakeholder expectations, CTIL enhances the sustainability of its operations and underscores the significance of its contributions to the Company's strategic objectives.

3. Provide details of instances of engagement with, and actions taken to, address the concerns of vulnerable/ marginalised stakeholder groups.

CTIL is committed to engaging with and addressing the concerns of vulnerable and marginalised stakeholder groups across its business segments. The Company's initiatives aim to empower these communities and provide them with access to opportunities and essential services. A key aspect of CTIL's efforts involve collaborating with local stakeholders and authorities to prevent environmental hazards and promote sustainability. For instance, in partnership with the Forest Department of Nainital, the Pulp and Paper segment has initiated a project to collect and utilise dried leaves from forests. This initiative not only reduces the risk of forest fires during the summer but also contributes to environmental protection and minimises dependency on non-renewable energy sources.

Additionally, CTIL'S CSR projects are strategically designed to cater to the specific needs of marginalised communities. The Company conducts healthcare initiatives such as medical camps, addressing the healthcare needs of individuals and benefiting hundreds in the process. Emphasising sanitation and hygiene, CTIL implements cleanliness projects that significantly contribute to disease prevention and overall public health improvement.

Furthermore. the Company's infrastructure development projects, such as the construction of toilets, play a crucial role in enhancing living standards and promoting dignity for the local population. The Company also extends support to vulnerable families through initiatives like distributing blankets during the winter season. Additionally, CTIL focusses on women's development by offering skill development and vocational education, empowering women with suitable livelihood opportunities. The Company is also dedicated to promoting education for vulnerable and marginalised groups, helping uplift their status and providing a brighter future. Environmental sustainability is another key aspect of CTIL's CSR activities, ensuring the environment around their operations remains healthy and sustainable. Through these comprehensive efforts, CTIL has positively impacted 1,18,208 individuals, providing various forms of aid and support to foster a better quality of life.



Principle 5

This principle states that businesses have an obligation to protect human rights by not inadvertently generating or negatively contributing to human rights and by addressing such impacts when they do arise.

The employees and workers of the Company form the backbone of the Company. CTIL upholds robust human rights policies that extend across its entire value chain, aligned with the guidelines of the International Labour Organisation (ILO) and United Nations Guiding Principles (UNGP). The Company is committed to respecting the human rights of its workforce, communities and all those impacted by its operations, including contractors and suppliers. This commitment is in accordance with Businesses should respect and promote human rights.

internationally recognised frameworks, including the Social Accountability 8000 International Standard and its associated international instruments. CTIL proactively addresses and mitigates potential human rights issues, ensuring that risks are managed before they can lead to significant consequences. By adhering to these high standards, the Company fosters a respectful and ethical work environment that benefits everyone involved in its operations.

As Principle 5 is in line with human rights, it accomplishes different areas covered under SDGs like gender quality, decent work, and economic growth, reduces inequalities, ensures quality education, and reaches a stage of no poverty.



266



Essential Indicators

Employees and workers who have been provided training on human rights issues and policy(ies) of the entity, in the 1. following format:

Category	FY 202	FY 2023-24 (Current Financial Year)			FY 2022-23 (Previous Financial Year)			
	Total (A)	No. of employees/ workers covered (B)	% (B/A)	Total (C)	No. of employees/ workers covered (D)	% (D/C)		
		E	nployees					
Permanent	1,078	675	63	1,227	1,197	98		
Other than permanent	101	36	36	78	0	0		
Total employees	1,179	711	60	1,305	1,197	92		
		l.	Norkers					
Permanent	1,562	154	10	3,083	1,517	49		
Other than permanent	4,967	1,091	22	5,915	1,864	32		
Total workers	6,529	1,245	19	8,998	3,381	38		

Details of minimum wages paid to employees and workers, in the following format 2.

Category	FY 2023-24 (Current Financial Year)			FY 2022-23 (Previous Financial Year)						
	Total (A)		minimum Ige		e than Im wage	Total (D)		minimum age		e than Im wage
		No. (B)	% (B/A)	No. (C)	% (C/A)	-	No. (E)	% (E/D)	No. (F)	% (F/D)
				Emp	loyees					
				Pern	nanent					
Male	979	0	0	979	100	1,149	0	0	1,149	100
Female	99	0	0	99	100	78	0	0	78	100
				Other tha	n permaner	nt				
Male	86	0	0	86	100	60	0	0	60	100
Female	15	0	0	15	100	18	0	0	18	100
				Wo	orkers					
				Pern	nanent					
Male	1,562	154	10	1,408	90	3,028	274	9	2,754	91
Female	0	0	0	0	NA	55	14	22	43	78
				Other tha	n permaner	nt				
Male	4,773	789	17	3,984	83	5,587	806	14	4,781	86
Female	194	192	99	2	1	328	307	94	21	6

Century Textiles and Industries Limited Integrated Annual Report 2023-24

3. Details of remuneration/salary/wages, in the following format

	Male			Female
	Number	Median remuneration/ salary/wages of the respective category	Number	Median remuneration/ salary/wages of the respective category
Board of Directors (BoD)	5	39,98,333	2	37,58,334
Key Managerial Personnel	3	2,03,60,658	0	NA
Employees other than BoD and KMP	979	10,88,640	99	16,27,433
Workers	1,562	5,04,813	0	NA

b. Gross wages paid to females as % of total wages paid by the entity, in the following format:

	FY 2023-24 (Current Financial Year)	FY 2022-23 (Previous Financial Year)
Gross wages paid to females as % of total wages	10	-

4. Do you have a focal point (Individual/Committee) responsible for addressing human rights impacts or issues caused or contributed to by the business? (Yes/No)

Yes, CTIL is firm in protecting workforce rights and ensuring well-being at work, spearheaded by its dedicated Ethics and Vigilance Officer. The Company's robust human rights policies extend to its employees, suppliers, and service providers, emphasising strict adherence to applicable laws and the spirit of human rights. In alignment with the Prevention of Sexual Harassment (POSH) of Women at Workplace Act, 2013 the Company has established Internal Complaints Committees at each of its offices and units. These committees are tasked with receiving and addressing complaints related to sexual harassment, ensuring a supportive and respectful workplace for women.

5. Describe the internal mechanisms in place to redress grievances related to human rights issues.

CTIL is indomitable in its commitment to upholding human rights across all its operations. The Company has established robust internal mechanisms to address grievances related to human rights issues, underscored by a comprehensive Human Rights Policy. This policy outlines the Company's dedication to respecting human rights in every facet of its operations and serves as a guiding framework to ensure adherence to human rights standards across the organisation. Employees are encouraged to report any human rights concerns to the Company's Ethics and Vigilance Officer.

Upon receiving a complaint, a preliminary inquiry is promptly conducted to ascertain the nature and severity of the issue. The findings of this investigation are then presented to the Audit Committee, which plays a crucial role in examining and resolving human rights matters. Based on the Audit Committee's recommendations, appropriate steps are taken to ensure the grievance is appropriately addressed.

6. Number of complaints on the following made by employees and workers:

	FY 2023-24 (Current Financial Year)			FY 2022-23 (Previous Financial Year)		
	Filed during the year	Pending resolution at the end of the year	Remarks	Filed during the year	Pending resolution at the end of the year	Remarks
Sexual harassment	0	0	-	2	2	Redressed
Discrimination at workplace	0	0	-	0	0	
Child labour	0	0	-	0	0	
Forced labour/Involuntary labour	0	0	-	0	0	
Wages	0	0	-	0	0	
Other human rights related issues	0	0	-	0	0	

7. Complaints filed under the Sexual Harassment of Women at Workplace (Prevention, Prohibition and Redressal) Act, 2013, in the following format:

	FY 2023-24 (Current Financial Year)	FY 2022-23 (Previous Financial Year)
Total complaints reported under Sexual Harassment on of Women at Workplace (Prevention, Prohibition and Redressal) Act, 2013 (POSH)	0	2
Complaints on POSH as a % of female employees/workers	0	0.41
Complaints on POSH upheld	0	0

 Mechanisms to prevent adverse consequences to the complainant in discrimination and harassment cases.

CTIL has implemented robust procedures to safeguard complainants against discrimination and harassment. The Company maintains a well-defined grievance redressal mechanism designed to address violations of the Code of Conduct, instances of discrimination, harassment, and complaints related to POSH guidelines. All cases are handled confidentially by designated committee members who are trained and appointed specifically to manage complaints in strict adherence to Company policies and the established grievance redressal mechanism. CTIL also places emphasis on frequent awareness, education, and sensitisation initiatives to ensure the effectiveness and strengthening of these processes.

9. Do human rights requirements form part of your business agreements and contracts? (Yes/No)

Yes, across all business segments, CTIL mandates adherence to human rights requirements in all business agreements and contracts. The Company's human rights policy, based on Social Accountability 8000 (SA8000), ensures the protection of human rights for contractors and suppliers alike.

Century Textiles and Industries Limited Integrated Annual Report 2023-24

10. Assessments of the year

	% of your plants and offices that were assessed (By entity or statutory authorities or third parties)
Child labour	100
Forced/involuntary labour	100
Sexual harassment	100
Discrimination at workplace	100
Wages	100
Others – please specify	-

11. Provide details of any corrective actions taken or underway to address significant risks/concerns arising from the assessments at Question 10 above.

In this year's assessment, CTIL has not identified any significant risks or concerns warranting immediate attention.

Leadership Indicators

1. Details of a business process being modified/ introduced because of addressing human rights grievances/complaints.

This financial year, no modification was required as CTIL did not counter any complaints regarding human rights.

2. Details of the scope and coverage of any human rights due diligence conducted

CTIL acknowledges the importance of human rights due diligence as a systematic approach to identify and mitigate risks over time. While no formal human rights due diligence has been conducted yet, the Company is actively progressing towards implementing comprehensive measures. These steps aim to conduct detailed assessments across all business segments, considering evolving circumstances and ensuring adherence to ethical standards and legal requirements.

3. Is the premise/office of the entity accessible to differently abled visitors, as per the requirements of the Rights of Persons with Disabilities Act, 2016?

Yes, CTIL is committed to upholding the Rights of Persons with Disabilities Act, 2016 and has taken proactive measures to ensure inclusivity and accessibility across its establishments. Most of the Company's facilities are designed to cater to the needs of differently abled individuals, including visitors, with features such as wheelchair accessibility, Persons with Disabilities (PWD) friendly entrances, braille systems, and tactile pavers, among others.

It is important to note that the Real Estate business does not have any specific plants or factories. However, within the office space and project sites, accessibility measures are implemented to ensure inclusivity for all individuals. Even the residential projects implemented have put into place measures to ensure accessibility of people with disability.




4. Details on assessment of value chain partners:

	% of value chain partners (By value of business done with such partners) that were assessed			
	Real Estate	Pulp and Paper	Textiles	
Sexual harassment	8.83	0	2.8	
Discrimination at workplace	8.83	0	2.8	
Child labour	8.83	0	2.8	
Forced/involuntary labour	8.83	0	2.8	
Wages	0	0	2.8	
Others – please specify	0	0	2.8	

5. Provide details of any corrective actions taken or underway to address significant risks/concerns arising from the assessments at Question 4 above.

In this financial year no significant risk has been identified during the assessment of the value chain partners.





Principle 6

According to this principle, businesses must acknowledge that social responsibility and sustainable economic growth are contingent on environmental stewardship. The idea pushes companies to implement environmental policies and procedures that reduce or eliminate the negative effects of their operations and supply chains.

CTIL deeply understands the intricate connection between its business operations and the environment. Embracing its role as a steward of the planet, the Company is committed to respecting, Businesses should respect and make efforts to protect and restore the environment.

protecting, and restoring the natural world that underpins its success and prosperity. This commitment is reflected in its proactive approach to environmental initiatives, emphasising sustainable business practices and dedicated environmental stewardship. As a responsible corporate entity, the Company prioritises sustainable practices across all facets of its operations. The Company is dedicated to implementing effective and efficient resource management strategies and ensuring responsible consumption and production patterns.





Essential Indicators /

1. a. Details of total energy consumption (in Joules or multiples) and energy intensity, in the following format:

Parameter	Unit	FY 2023-24 (Current Financial Year)	FY 2022-23 (Previous Financial Year)
From Renewable Sources			
Total electricity consumption (A)	TJ	37.04	33.05
Total fuel consumption (B)	TJ	5,038.46	6,425.22
Energy consumption through other sources (C)	TJ	0	0
Total energy consumed from renewable sources (A + B + C)	TJ	5,075.50	6,458.27
From non-renewable sources			
Total electricity consumption (D)	TJ	235.77	477.51
Total fuel consumption (E)	TJ	10,539.32	9,064.59
Energy consumption through other sources (F)	TJ	0	0
Total energy consumed from non- renewable sources (D + E + F)	TJ	10,775.08	9,542.10
Total energy consumed (A + B + C + D + E + F)	TJ	15,850.58	16,000.37
Energy intensity per rupee of turnover (Total energy consumed/ Revenue from operations)	TJ/Lakh ₹	0.030	0.034
Energy intensity per rupee of turnover adjusted for Purchasing Power Parity (PPP) (Total energy consumed/Revenue from operations adjusted for PPP)*	TJ/Lakh ₹ adjusted for PPP	0.68	0.78
Energy intensity in terms of physical	TJ/Sq. Meter (Real Estate)	0.00013	0.00025
output	TJ/MT (Pulp and Paper)	0.032	0.033
	TJ/MT (Textile)	0.12	0.14

*The revenue from operations has been adjusted for PPP based on the latest PPP conversion factor published for the year 2022 by the World Bank for India, which is 22.88 (Source: <u>https://data.worldbank.org/indicator/PA.NUS.PPP</u>).

Note: Indicate if any independent assessment/evaluation/assurance has been carried out by an external agency? (Y/N) If yes, name of the external agency.

Yes, limited assurance has been carried out by TUV India Private Limited.

2. Does the entity have any sites/facilities identified as designated consumers (DCs) under the Performance, Achieve and Trade (PAT) Scheme of the Government of India? (Y/N) If yes, disclose whether targets set under the PAT scheme have been achieved. In case targets have not been achieved, provide the remedial action taken, if any.

Yes, the site operated by CTIL under the Pulp and Paper segment have been recognised as Designated Consumers (DCs) under the Performance, Achieve and Trade (PAT) Scheme initiated by the Government of India.

During PAT cycle-1 and cycle-2 targets were overachieved by 17.26% and 12.38%, respectively, while PAT cycle-3 is currently under progress.

3. Provide details of the following disclosures related to water, in the following format:

Parameter	FY 2023-24 (Current Financial Year)	FY 2022-23 (Previous Financial Year)
Water withdrawal by source (in kilolitres)		
(i) Surface water	-	672,886.80
(ii) Groundwater	12,029,001.00	13,206,081.05
(iii) Third party water (Municipal water supplies)	685,749.00	71,938.00
(iv) Seawater/desalinated water	-	
(v) Others (Recycled)	4,283.20	
Total volume of water withdrawal (in kilolitres) (i + ii + iii + iv + v)	1,27,19,033.20	1,39,50,905.85
Total volume of water consumption (in kilolitres)	1,27,19,033.20	1,92,61,415.85
Water intensity per rupee of turnover (Total water consumption/ revenue from operations) (KL/Lakh ₹)	23.90	40.81
Water intensity per rupee of turnover adjusted for Purchasing Power Parity (PPP)* (Total water consumption/revenue from operations adjusted for PPP) (KL/Lakh ₹ adjusted for PPP)	546.91	933.82
Water intensity in terms of physical output (Real Estate) (KL/Sq. Meter)	0.63	0.92
Water intensity in terms of physical output (Pulp and Paper) (KL/MT)	25.82	28.93
Water intensity in terms of physical output (Textile) (KL/MT)	75.87	78.40

*The revenue from operations has been adjusted for PPP based on the latest PPP conversion factor published for the year 2022 by the World Bank for India, which is 22.88 (Source: <u>https://data.worldbank.org/indicator/PA.NUS.PPP</u>).

Note: Indicate if any independent assessment/evaluation/assurance has been carried out by an external agency? (Y/N) If yes, name of the external agency.

Yes, limited assurance has been carried out by TUV India Private Limited.



4. Provide the following details related to water discharged:

Para	meter	FY 2023-24 (Current Financial Year)	FY 2022-23 (Previous Financial Year)
Wat	er discharge by destination and level of treatment (in kilolitre	es)	
(i)	To surface water		
	- No treatment	0	0
	- With treatment – please specify level of treatment	78,47,476.00	82,99,391.00
(ii)	To groundwater		
	- No treatment	0	0
	- With treatment – please specify level of treatment	0	0
(iii)	To seawater		
	- No treatment	0	0
	- With treatment – please specify level of treatment	0	0
(iv)	Sent to third parties		
	- No treatment	0	0
	- With treatment – please specify level of treatment	0	0
(v)	Others		
	- No treatment	0	0
	- With treatment – please specify level of treatment	0	0
Tota	l water discharged (in kilolitres)	78,47,476.00	82,99,391.00

Note: Indicate if any independent assessment/evaluation/assurance has been carried out by an external agency? (Y/N) If yes, name of the external agency.

Yes, limited assurance has been carried out by TUV India Private Limited.

5. Has the entity implemented a mechanism for Zero Liquid Discharge? If yes, provide details of its coverage and implementation.

Yes, CTIL has implemented a Zero Liquid Discharge (ZLD) mechanism in one of the commercial buildings in the Real Estate segment, namely Birla Centurion.

Birla Centurion commercial premise is equipped with a water treatment plant with a capacity of 150 Kilolitre/day. The discharged water from the washroom and kitchen is collected and treated. Then the treated water is directed to the tank, where it is used for flushing and gardening.

Thus, Birla Centurion Building does not have any wastewater discharged from its premises.

6. Please provide details of air emissions (Other than GHG emissions) by the entity, in the following format:

Parameter	Please specify unit	FY 2023-24 (Current Financial Year)	FY 2022-23 (Previous Financial Year)
NOx	MT	581.42	866.16
SOx	MT	234.79	365.85
Particulate matter (PM)	MT	740.77	730.33
Persistent organic pollutants (POP)	MT	-	-
Volatile organic compounds (VOC)	MT	-	-
Hazardous air pollutants (HAP)	MT	-	-
Others - please specify	MT	-	-

Note: Indicate if any independent assessment/evaluation/assurance has been carried out by an external agency? (Y/N) If yes, name of the external agency.

Yes, limited assurance has been carried out by TUV India Private Limited.

7. Provide details of greenhouse gas emissions (Scope 1 and Scope 2 emissions) & its intensity, in the following format:

Parameter	Unit	FY 2023-24 (Current Financial Year)	FY 2022-23 (Previous Financial Year)
Total Scope 1 emissions (Break-up of the GHG into CO ₂ , CH4, N2O, HFCs, PFCs, SF6, NF3, if available)	Metric tonnes of CO ₂ equivalent	9,86,562.33	8,03,839.79
Total Scope 2 emissions (Break-up of the GHG into CO ₂ , CH4, N2O, HFCs, PFCs, SF6, NF3, if available)	Metric tonnes of CO ₂ equivalent	39,422.34	1,04,456.16
Total Scope 1 and Scope 2 emissions per rupee of turnover (Total Scope 1 and Scope 2 GHG emissions/revenue from operations)	MTCO ₂ e/Lakh ₹	1.93	1.92
Total Scope 1 and Scope 2 emission intensity adjusted for Purchasing Power Parity (PPP)*	MTCO₂e/Lakh ₹ adjusted for PPP	44.12	44.04
(Total Scope 1 and Scope 2 GHG emissions/ revenue from operations adjusted for PPP)			
Total Scope 1 and Scope 2 emission intensity in terms of physical output	MT CO ₂ e/Sq. Meter (Real Estate)	0.02	0.04
	MT CO ₂ e/MT (Pulp and Paper)	2.02	1.69
	MT CO ₂ e/MT (Textile)	11.35	16.74

*The revenue from operations has been adjusted for PPP based on the latest PPP conversion factor published for the year 2022 by the World Bank for India, which is 22.88 (Source: <u>https://data.worldbank.org/indicator/PA.NUS.PPP</u>).

Note: Indicate if any independent assessment/evaluation/assurance has been carried out by an external agency? (Y/N) If yes, name of the external agency.

Yes, limited assurance has been carried out by TUV India Private Limited.

8. Does the entity have any project related to reducing Greenhouse Gas emissions? If yes, then provide details.

This financial year, CTIL has executed various initiatives aimed at minimising energy consumption to reduce Greenhouse Gas (GHG) emissions. Furthermore, the Company's Real Estate segment has successfully integrated 2244.41 MT of Ground GGBS into construction projects, a deliberate move that markedly curbed the Company's GHG emissions.

Real Estate

The Real Estate segment has implemented innovative solutions to reduce the carbon footprint of the projects by using locally sourced materials and managing construction waste responsibly. The energy efficient buildings maximise natural light and ventilation, reducing the need for artificial lighting and air conditioning. Additionally, the installation of solar for hot water and lighting shared areas and streets has led to a reduction in grid electricity.

All the commercial buildings in the Real Estate segment are majorly powered by renewable energy.

Pulp and Paper

Renewable Energy: The Pulp and Paper segment contributes to cleaner and more sustainable energy by utilising energy sources such as black liquor, bark, pith, and bioenergy (CMG) by replacing conventional fuels like coal, diesel, and LPG, among others. Particularly, the utilisation of Compressed Methane Gas (CMG) generated from the Bio-Methanation plant has contributed significantly to overall emissions reduction. In the Pulp and Paper segment, a 2.6 MWp solar plant was installed in the last FY, which has enhanced the energy use from the renewable section. As a result, the energy from grid sources has decreased, thus reducing carbon emissions (Scope 2 emissions).

Energy Efficiency: By strategically installing air agitators across various processes, introducing new evaporators and implementing other innovative energy saving initiatives, this segment has achieved a substantial reduction in its annual energy consumption requirements.

Farm Forestry Programme: Through large-scale farm forestry programmes and advocacy for sustainable forest management, the Company ensures a secure supply of pulpwood essential for uninterrupted business operations. Additionally, CTIL robust Social Forestry programme not only aids in carbon sequestration but also enhances stakeholder benefits.

9. Provide details related to waste management by the entity, in the following format:

Parameter	FY 2023-24 (Current Financial Year)	FY 2022-23 (Previous Financial Year)
Total waste generated (in metric tonnes)		
Plastic waste (A)	30.03	23.92
E-waste (B)	7.56	2.00
Bio-medical waste (C)	0.02	0
Construction and demolition waste (D)	5,120.81	2,177.89
Battery waste (E)	1.66	2.14
Radioactive waste (F)	0	0
Other hazardous waste. Please specify, if any. (G)	40,504.20	1,237.24
Other non-hazardous waste generated (H) . Please specify, if any. (Break-up by composition i.e., by materials relevant to the sector)		2,90,895.49
Total (A + B + C + D + E + F + G + H)	3,93,532.31	2,94,338.68

Century Textiles and Industries Limited Integrated Annual Report 2023-24

CENTURY TEXTILES AND INDUSTRIES LIMITED

Parameter	FY 2023-24 (Current Financial Year)	FY 2022-23 (Previous Financial Year)
Waste intensity per rupee of turnover (Total waste generated/Revenue from operations) (MT/Lakh ₹)	0.78	0.62
Waste intensity per rupee of turnover adjusted for Purchasing Power Parity (PPP)* (Total waste generated/ Revenue from operations adjusted for PPP) (MT/Lakh ₹ adjusted for PPP)	17.83	14.27
Waste intensity in terms of physical output (Real Estate) (MT/Sq. Meter)	0.02	0.02
Waste intensity in terms of physical output (Pulp and Paper) (MT/MT of production)	0.82	0.61
Waste intensity in terms of physical output (Textiles) (MT/MT of production)	1.39	1.75
For each category of waste generated, total waste recove (in metric tonnes)	red through recycling, re-usi	ng or other recovery operations
Category of waste		
(i) Recycled	8,199.87	2,109.92
(ii) Re-used	3,79,894.40	2,87,696.21
(iii) Other recovery operations	125.92	1,176.51
Total	3,88,220.19	2,90,982.64
For each category of waste generated, total waste dispos	ed by nature of disposal met	hod (in metric tonnes)
Category of waste		
(i) Incineration	0.06	0
(ii) Landfilling	5,311.45	1,178.14
(iii) Other disposal operations	0.02	2,177.89
Total	5,311.53	3,356.03

*The revenue from operations has been adjusted using the latest PPP conversion factor of 22.88 for India in 2022, sourced directly from the World Bank. (Source: <u>https://data.worldbank.org/indicator/PA.NUS.PPP</u>).

Note: Indicate if any independent assessment/evaluation/assurance has been carried out by an external agency? (Y/N) If yes, name of the external agency.

Yes, TUV India Private Limited has conducted a limited assurance assessment.

10. Briefly describe the waste management practices adopted in your establishments. Describe the strategy adopted by your Company to reduce usage of hazardous and toxic chemicals in your products and processes and the practices adopted to manage such wastes.

CTIL has implemented the principle of circular economy across its entire value chain to mitigate environmental impact. Embracing the '3R' strategy—Reduce, Reuse and Recycle—the Company ensures robust waste management. It carefully adheres to legal frameworks, employing environmentally sound disposal techniques for both hazardous and non-hazardous waste. Across all business segments, the Company maintains a strong waste management infrastructure, highlighting its commitment to sustainability and ecological stewardship. Key practices include:

Real Estate

The Real Estate segment employs innovative techniques to significantly minimise waste throughout all project stages: design, construction, and occupancy. Through meticulous value engineering, design interventions, and practices like reusing, recycling, and safe disposal at designated sites, the segment minimises waste generation.

At residential and commercial sites, the Company has installed organic waste converters to efficiently manage organic waste. These converters break down on-site organic waste, which is then utilised as fertiliser for plantations. Additionally, the project integrates recycled materials like glass and fly ash to reduce reliance on virgin materials, thus easing the burden on natural resources and reducing landfill waste. For instance, at Birla Niyaara GGBS, a by-product of iron manufacturing is used as a replacement for cement. This adoption not only results in stronger, more durable, workable concrete but also diverts waste from landfills.

Pulp and Paper

The Pulp and Paper segment has identified innovative ways to reuse various non-hazardous wastes by maximising the reuse of dry pith, wet pith and bark.

11. If the entity has operations/offices in/around ecologically sensitive areas (such as national parks, wildlife sanctuaries, biosphere reserves, wetlands, biodiversity hotspots, forests, coastal regulation zones etc.) where environmental approvals/ clearances are required, please specify details in the following format:

Location of operations/ offices	Type of operations	Whether the conditions of environmental approval/ clearance are being complied with? (Y/N) If no, the reasons thereof and corrective action taken, if any.

CTIL operates exclusively outside ecologically sensitive areas, ensuring environmental preservation and sustainable practices.

10 M

11 H H

 12. Details of environmental impact assessments of projects undertaken by the entity based on applicable laws, in the current financial year.

Name and brief details of project	EIA notification no.	Date	Whether conducted by independent external agency (Yes/No)	Results communicated in public domain (Yes/No)	Relevant web link
M/s. Birla Arnaa LLP*, Residential Project in Devanahalli, Bengaluru townships and area development projects	EC23B039KA188881	11/05/2023	Yes	Yes	https://parivesh.nic. in/newupgrade/#/ trackYourProposal/ proposal-details?pr oposalId=SIA%2FKA %2FINFRA2%2F416 222%2F2023&propo sal=2766108

13. Is the entity compliant with the applicable environmental law/regulations/guidelines in India, such as the Water (Prevention and Control of Pollution) Act, Air (Prevention and Control of Pollution) Act, Environment protection act and rules thereunder (Y/N). If not, provide details of all such non-compliances, in the following format:

S. no.	Specify the law/regulation/	Provide details	Any fines/penalties/action taken by	Corrective
	guidelines which was not	of the non-	regulatory agencies such as pollution	action taken
	complied with	compliance	control boards or by courts	if any

CTIL adheres to and upholds all pertinent environmental laws, regulations, and guidelines in India, including the Water (Prevention and Control of Pollution) Act of 1974, the Air (Prevention and Control of Pollution) Act of 1981, the Environment (Protection) Act of 1986, and their associated rules and regulations.

Leadership Indicators 🖊

1. Water withdrawal, consumption, and discharge in areas of water stress (in kilolitres):

For each facility/plant located in areas of water stress, provide the following information:

(i) Name of the area: Bengaluru and NCR (ii) Nature of operations: Building constructions



(iii) Water withdrawal, consumption, and discharge in the following format:

Para	ameter	FY 2023-24 (Current Financial Year)	FY 2022-23 (Previous Financial Year)
Wat	er withdrawal by source (in kilolitres)		
(i)	Surface water	0	0
(ii)	Groundwater	0	20,009.09
(iii)	Third party water	33,820.00	12,340.00
(iv)	Seawater/desalinated water	-	
(v)	Others (Recycled) Recovered water from treated effluent	4,283.20	
Tota	I volume of water withdrawal (in kilolitres)	38,103.20	32,349.09
Tota	I volume of water consumption (in kilolitres)	38,103.20	32,349.09
	er intensity per rupee of turnover (Total water sumption/revenue from operations) (KL/Lakh ₹)	0.07	0.07
	er intensity (optional) – the relevant metric may be selected ne entity	-	-
Wat	er discharge by destination and level of treatment (in kilolitre	es)	
(i)	Into surface water		
	- No treatment	0	0
	- With treatment – please specify level of treatment	0	0
(ii)	Into groundwater		
	- No treatment	0	0
	- With treatment – please specify level of treatment	0	0
(iii)	Into seawater		
	- No treatment	0	0
	- With treatment – please specify level of treatment	0	0
(iv)	Sent to third parties		
	- No treatment	0	0
	- With treatment – please specify level of treatment	0	0
(v)	Others		
	- No treatment	0	0
	- With treatment – please specify level of treatment	0	0
Tota	I water discharged (in kilolitres)	0	0

281

2. Please provide details of total Scope 3 emissions & its intensity, in the following format:

Parameter	Unit	FY 2023-24 (Current Financial Year)	FY 2022-23 (Previous Financial Year)
Total Scope 3 emissions (Break-up of the GHG into CO ₂ , CH4, N2O, HFCs, PFCs, SF6, NF3, if available)	Metric tonnes of CO ₂ equivalent	Currently there are plans to incorporate systems which will account for	-
Total Scope 3 emissions per rupee of turnover	Metric tonnes of CO ₂ equivalent	the Scope 3 emission for produced by CTIL.	-
Total Scope 3 emission intensity (optional) – the relevant metric may be selected by the entity	Metric tonnes of CO ₂ equivalent		-

3. With respect to the ecologically sensitive areas reported at Question 10 of Essential Indicators above, provide details of significant direct & indirect impact of the entity on biodiversity in such areas along-with prevention and remediation activities.

CTIL operates responsibly without any manufacturing, construction sites, or office locations situated in ecologically sensitive areas.

4. If the entity has undertaken any specific initiatives or used innovative technology or solutions to improve resource efficiency, or reduce impact due to emissions/effluent discharge/waste generated, please provide details of the same as well as outcome of such initiatives, as per the following format:

Sr. no	Initiative undertaken	Details of the initiative (Web-link, if any, may be provided along-with summary)	Outcome of the initiative
1	Energy and water saving Initiative	1. New evaporator is installed in the Pulp and Paper segment. The process started in the last quarter of the previous year and is in operation in this financial year. It has increased both energy efficiency and water conservation.	1. Total water evaporation capacity increased by 190 TPH.
2	Emission saving initiative	1. Increase in the renewable energy portion in the Real Estate segment.	1. The Real Estate segment of CTIL commercial buildings. In FY 2023-24, Birla Aurora has shifted to 100% renewable energy, while Birla Centurion has met 38% of its energy needs from renewable energy. Thus decreasing the dependency on non- renewable energy and reducing emissions at the same time. At Birla Tisya, an average of 900 kwh is generated each month at the labour colony with the use of solar energy.

 \bigcirc

Statutory Reports

Financial Statements

Sr. no	Initiative undertaken	Details of the initiative (Web-link, if any, may be provided along-with summary)	Outcome of the initiative
3	Emission avoided initiatives	1. In-house production of Precipitated Calcium Carbonate (PCC). The carbon dioxide that is produced during the operation is used for the generation of PCC. This PCC is required or used up again in the production process of the Pulp and Paper segment. Thus, raw materials are generated from waste materials.	 Below are the outcomes of the production of Precipitated Calcium Carbonate (PCC): - Precipitated Calcium Carbonate (PCC) plant plays a crucial role in environmental sustainability by consuming CO₂ generated from the lime kiln, thereby minimising overall CO₂ emissions. Roughly 440 kg of CO₂ is adsorbed to produce one tonne of PCC. PCC improves the quality of the paper (and mill competitiveness) and reduces the amount of wood pulp and energy required by the mill. This reduced pulp use can result in lower emissions. PCC reduces the amount of filler that must be produced at other locations and transported to the paper mill. This reduces costs for the mill as well as the environmental impact of hauling other dry materials to the mill.
		2. Ground granulated blast furnace slag (GGBS) used in Birla Niyaara is a by-product of iron manufacturing that can reduce carbon dioxide emissions and improve construction sustainability. GGBS helps in reduction in the heat of hydration. The reaction between Ordinary Portland Cement (OPC) and water produces heat, which can cause thermal cracking and reduce the durability of the concrete. GGBS, on the other hand, has a lower heat of hydration, which helps to mitigate these issues.	 2. Total CO₂ emissions avoided by the use of GGBS are 1,805 tCo₂ per year. GGBS is used as a partial replacement for cement, which can: Reduce carbon dioxide emissions Improve the long-term strength, durability, and workability of concrete Reduce the use of primary energy consumption Save million of tonnes of quarrying Save a potential landfill
4	Water conservation initiatives	1. 49 water conservation schemes are in place in the Pulp and Paper segment	1. These conservation schemes are saving a substantial amount of water. As an outcome, the amount of water conserved and the amount of water utilised back in the process from these initiatives is 51,348 m3/day.
		2. Wastewater reuse initiative in the Real Estate segment	2. The STP water that is produced in the labour colony of Birla Tisya is used for the construction work at the site.

CENTURY TEXTILES AND INDUSTRIES LIMITED

Sr. no	Initiative undertaken	Details of the initiative (Web-link, if any, may be provided along-with summary)	Outcome of the initiative
5	Waste management	1. The waste produced in Pulp and Paper production is reused in the production process and contributes to the circular economy.	1. 99% of the waste is diverted from landfills. The by- products that are produced, like pith, and sawdust, among others, are used for the process of energy generation. Additionally, black liquor, CMG and biomass are used as fuel in the boiler. As a circular economy initiative, the fly ash that is produced is sold off to the cement industry.
6	Waste to energy	1. Compressed Methane Gas (CMG) is generated within the Pulp and Paper sector. A pioneering green technology has been developed for treating high-chemical oxygen demand (COD) wastewater. This technology facilitates the transformation of wastewater into biogas via the Upflow Anaerobic Sludge Blanket (UASB) process. The resulting biogas comprises approximately 65-70% methane, along with $CO_{2^{1}}$ moisture, and $H_{2}S$, among other constituents. Subsequently, this gas undergoes further processing through caustic and water scrubbing to achieve a composition of 95% methane, resulting in Compressed Methane Gas (CMG). This CMG is subsequently utilised as a substitute for LPG in the tissue plant.	1. This process has resulted in the conversion of waste into energy. This waste-to-energy initiative in turn reduced the dependency on non-renewable fuels like LPG. In this FY, about 23.43 TJ of energy had been produced from CMG.

Financial Statements

5. Does the entity have a business continuity and disaster management plan? Give details in 100 words/web link.

CTIL recognises the pivotal role of business continuity and disaster management in safeguarding the resilience of its operations. The Company understands the imperative of robust planning to navigate unforeseen disruptions and protect its stakeholders. Committed to leveraging its diverse industry strengths and reducing sector-specific dependencies, CTIL prioritises the security and wellbeing of all stakeholders amidst an ever-evolving business landscape.

At the core of its strategy, CTIL has developed a comprehensive Business Continuity Plan (BCP) tailored to mitigate potential risks impacting its operations. Through rigorous Business Impact Assessments (BIA), the Company identifies and prioritises risks to critical assets, stakeholders, and processes based on their severity and likelihood. A dedicated Business Continuity Management (BCM) team, led by senior management, oversees the planning and implementation of these strategies, ensuring integration within the Company's governance framework.

To enhance preparedness, CTIL conducts training courses and awareness programs throughout the year, educating employees on their roles in business continuity and crisis management. Drills and exercises across the organisation evaluate response capabilities and readiness levels, fostering a culture of proactive resilience. The Company also emphasises proactive communication with internal stakeholders, including employees, and external stakeholders such as investors, customers, and government agencies, ensuring a cohesive and effective BCP implementation.

6. Disclose any significant adverse impact to the environment, arising from the value chain of the entity. What mitigation or adaptation measures have been taken by the entity in this regard?

CTIL is dedicated to ensuring that its value chain has no negative environmental impacts. To achieve this, the Company regularly engages with its suppliers, conducting thorough evaluations to assess and mitigate their environmental effects. Through these proactive interactions and assessments, CTIL has not observed any adverse environmental impacts from its suppliers, reinforcing its commitment to sustainability and responsible sourcing.

7. Percentage of value chain partners (by value of business done with such partners) that were assessed for environmental impacts.

No value chain partners were accessed on environmental impacts in the reporting period. However, the Company plans to initiate assessments of its critical suppliers, focussing on key aspects of environmental compliance and management practices.



Principle [–]

The guiding concept of this principle acknowledges that CTIL operates within established national and international legal and policy frameworks. It acknowledges the legitimacy of the Company interacting with governments to influence policies that promote public welfare.

CTIL, a member of multiple trade organisations, actively participates in various forums to voice concerns and share initiatives that safeguard stakeholders' interests. The Company is committed Businesses, when engaging in influencing public and regulatory policy, should do so in a manner that is responsible and transparent.

to ethical business practices, sustainability, social stability, and human rights. By collaborating with trade associations, governmental bodies, and similar platforms, CTIL advocates for these principles and supports relevant programmes.

Principle 7 of the NGRBC aligns the SGDs with the partnership for the goals. It also covers large areas like the reduction of inequality, sustainable cities and communities, and climate action.





Essential Indicators

- 1. a. Number of affiliations with trade and industry chambers/associations. CTIL is affiliated with 12 trade and industry chambers.
- 1. b. List the top 10 trade and industry chambers/associations (determined based on the total members of such a body) the entity is a member of/affiliated to.

S. no.	Name of the trade and industry chambers/associations	Reach of trade and industry chambers/ associations (State/National)
1	CREDAI-MCHI (Maharashtra Chamber of Housing Industry)	State
2	NAREDCO West Foundation	National
3	Employers Association of Northern India, Kanpur	State
4	Federation of Indian Exports Organisation	National
5	Indian Paper Manufacturers Association	National
6	Confederation of Indian Industry	National
7	Indian Pulp & Paper Technical Association	State
8	National Safety Council	National
9	Jhagadia Association	State

2. Provide details of corrective action taken or underway on any issues related to anti-competitive conduct by the entity, based on adverse orders from regulatory authorities.

During this financial year, the Company did not encounter any adverse orders related to anti-competitive conduct.

Leadership Indicators

1. Details of public policy positions advocated by the entity:

S. no.	Public policy advocated	Method resorted for such advocacy	Whether information available in the public domain? (Yes/No)	Frequency of Review by Board (Annually/half yearly/quarterly/ others – please specify)	Web link, if available
1.	its responsibilit beneficial relati	ty to support laws that p ionships with governmen	romote social welfare. CTII t bodies, regulators, trade u	As a responsible company, the Compa L is dedicated to building and susta unions, investors, suppliers, and com flecting the Company's focus on cre	ining mutually imunities. This



Principle 8

The principle encourages the Company to innovate and contribute to the nation's growth, with a particular focus on vulnerable groups, while also acknowledging their entrepreneurial abilities. Reiterating the interdependence of corporate success, equitable development, and inclusive growth is the ideology of this principle.

CTIL operates with a strong commitment to benefitting local society. In the Pulp and Paper segment, particularly in Uttarakhand, Company sources raw materials locally, using abundant Businesses should promote inclusive growth and equitable development.

resources like bagasse and pine leaves sold by local women. The Company prefers sourcing from local farmers, especially wood from cloned Eucalyptus plants, reinforcing its dedication to sustainable and community-centric practices.

Principle 8 of the NGRBC speaks of the growth and development of the communities thriving on the nearby premises of the organisation. This aligns with the SGDs like zero hunger, good health and well-being, quality education, decent work, economic development and a few more.







1. Details of Social Impact Assessments (SIA) of projects undertaken by the entity based on applicable laws, in the current financial year. -

Name and brief details of project	SIA notification no.	Date of notification		Results communicated in public domain (Yes/No)	Relevant web link
SIA was not applicable during the reporting period.					

Provide information on project(s) for which ongoing Rehabilitation and Resettlement (R&R) is being undertaken by your entity, in the following format:

Name of project for which R&R is ongoing	District	No. of Project Affected Families (PAFs)	Amounts paid to PAFs in the 2022-23 (In ₹)

Rehabilitation and Resettlement (R&R) was not applicable during the reporting period.

3. Describe the mechanisms to receive and redress grievances of the community.

CTIL has established robust procedures to guarantee that grievances and feedback from all stakeholders, including communities, are promptly acknowledged, and addressed.

Recognising the importance of resolving community complaints, the Company has implemented effective mechanisms to facilitate communication and resolution, thereby fostering strong ties with the community. The Company promotes open communication and active engagement with local communities. To ensure this, it provides forums and regular meetings where community members can directly discuss their grievances and concerns. Additionally, complaint drop boxes are installed at the entrances to make it easier for individuals to raise complaints. CTIL maintains a grievance register to guarantee monitoring and record-keeping, which tracks all community complaints and monitors the resolution process.

Each business segment within the Company has dedicated personnel assigned to handle and resolve community grievances. The grievance redressal method at CTIL extends beyond internal procedures, actively involving relevant stakeholders like local authorities and community leaders, among others, to jointly identify and address community needs. This approach ensures that problems are resolved effectively and maintains open, positive communication within the community, consistently seeking win-win solutions.

CENTURY TEXTILES AND INDUSTRIES LIMITED

4. Percentage of input material (inputs to total inputs by value) sourced from suppliers:

		FY 2023-24 (Current Financial Year)	FY 2022-23 (Previous Financial Year)
Real Estate	Directly sourced from MSMEs/small producers	2.30	4.82
	Directly from within India	100	100
Pulp and Paper	Directly sourced from MSMEs/small producers	2.51	2.5
	Directly from within India	67.58	71.42
Textiles	Directly sourced from MSMEs/small producers	9.29	5.86
	Directly from within India	100	98.85

5. Job creation in smaller towns – Disclose wages paid to persons employed (including employees or workers employed on a permanent or non-permanent/on contract basis) in the following locations, as % of total wage cost:

Location	FY 2023-24 (Current Financial Year)	FY 2022-23 (Previous Financial Year)
Rural	1	1
Semi-urban	70	73
Urban	0	1
Metropolitan	29	26



Leadership Indicators

1. Provide details of actions taken to mitigate any negative social impacts identified in the Social Impact Assessments (Reference: Question 1 of Essential Indicators above):

Details of negative social impact identified	Corrective action taken
Not applicable, as no SIA was con	ducted during the reporting period.

2. Provide the following information on CSR projects undertaken by your entity in designated aspirational districts as identified by government bodies:

S. no	State	Aspirational district	Amount spent (in ₹)
1	Uttarakhand	Udham Singh Nagar	5,59,867
2	Bihar	Aurangabad	11,760
3	Bihar	Gaya	60,000
4	Bihar	Katihar	60,000
5	Chhattisgarh	Bastar	60,000
6	Jharkhand	Bokaro	2,40,000
7	Jharkhand	Chatra	66,454
8	Jharkhand	Giridih	60,000
9	Jharkhand	Hazaribag	60,000
10	Jharkhand	Lohardaga	60,000
11	Jharkhand	Ranchi	60,000
12	Karnataka	Raichur	2,00,000
13	Uttar Pradesh	Chandauli	60,000

 (a) Do you have a preferential procurement policy where you give preference to purchase from suppliers comprising marginalised/vulnerable groups? (Yes/No)

> Yes, CTIL has a preferential procurement policy for its Pulp and Paper business segment. The Company is committed to breaking down sociocultural, structural, and economic obstacles to create opportunities for everyone. By expanding its spending with diverse suppliers, the Company aims to integrate historically underrepresented groups into its supply chain, fostering collaboration to scale up and accelerate business. This approach not only helps uncover potential but also drives creativity, agility, and resilience within the Company and its partners.

(b) From which marginalised/vulnerable groups do you procure?

CTIL actively sources raw materials from a diverse range of suppliers, including small and local suppliers, intermediaries, and Micro, Small, and Medium Enterprises (MSMEs).

(c) What percentage of total procurement (by value) does it constitute?

NA

4. Details of the benefits derived and shared from the intellectual properties owned or acquired by your entity (in the current financial year), based on traditional knowledge:

S. no.	Intellectual property based on traditional knowledge	Owned/Acquired (Yes/No)	Benefit shared (Yes/No)	Basis of calculating benefit share		
	This is not applicable, as the Company has not acquired any intellectual property based on traditional					
		knowledge for any of	its businesses.			


5. Details of corrective actions taken or underway, based on any adverse order in intellectual property related disputes wherein usage of traditional knowledge is involved.

Name of authority	Brief of the case	Corrective action taken
This is not applicable, as	CTIL has not acquired any intellectual pro knowledge for any of its businesses.	perty based on traditional



7. Details of beneficiaries of CSR projects:

S. no	CSR project	No. of persons benefited from CSR Projects	% of beneficiaries from vulnerable and marginalised groups	
1	Preventive and curative health services in communities	30,600	Most of the CSR activities and projects undertaken by the Compa	
2	Sanitation provisions	41,700	 are strategically focussed on uplifting vulnerable and marginalised groups within society. While quantifying the exact percentage of beneficiaries from these groups is challenging at present, the Company's indomitable commitment to supporting and empowering these communities is evident. Through its targeted CSR initiatives, CTIL continues to strive for meaningful impact and positive 	
3	Promoting education	10,408		
4	Rural infrastructure development projects	17,499		
5	Environmental sustainability	5,000		
6	Promotion of sports	1		
7	Community development	10,000		
8	Skill development and vocational education to enhance employability and livelihood & women empowerment	3,000	change in the lives of those who need it most.	





Principle **G**

This Principle is founded on the idea that a company's primary goal is to give its customers safe, easy-to-use products and services that can be disposed safely and in a way that benefits both parties.

CTIL serves both Business-to-Business (B2B) and Business-to-Customer (B2C) markets, with customers playing a vital role as stakeholders. The Company places significant emphasis on Businesses should engage with and provide value to their consumers in a responsible manner.

understanding customer requirements and enhancing product development through various feedback mechanisms and Net Promoter Scores (NPS). This proactive approach has enabled the Company to innovate and introduce new products that resonate strongly with a broader market base.

Principle 9 of the NGRBC covers different SDGs like responsible consumption, peace, justice, and strong institutions.



Essential Indicators

1. Describe the mechanisms in place to receive and respond to consumer complaints and feedback.

At CTIL, there is a robust mechanism to receive, and address consumer complaints and feedback, ensuring customised support, and a seamless customer experience.

Real Estate: The Company's dedicated Customer Relationship Management (CRM) team interacts with customers from post-sale to handover stages. Utilising platforms like the customer-facing app, SAP-Cloud for Customer, and instant messaging chatbots, among others, CTIL facilitates effective communication and resolution of any issues. Relationship managers are assigned to promptly address and resolve customer concerns.

Pulp and Paper. In the Pulp and Paper division, specialised personnel carefully investigate customer

feedback. Upon receiving negative feedback, the team categorises it as technical, marketing, or quality-related. Internal discussions ensue to determine appropriate actions, which may include compensation, or product replacement, offering customer satisfaction.

Textiles: CTIL's textiles business has implemented a streamlined Complaint File Identification and Resolution (CFIR) system. Each customer's feedback or complaint triggers a CFIR number, enabling detailed analysis to identify root causes and propose effective solutions. This proactive approach not only resolves issues promptly but also drives continuous improvement based on customer insights.

CTIL is dedicated to delivering exceptional service and consistently enhancing operations to meet customer expectations.

	As a percentage to total turnover
Environmental and social parameters relevant to the product	100
Safe and responsible usage	100
Recycling and/or safe disposal	100

2. Turnover of products and/services as a percentage of turnover from all products/service that carry information about:



3. Number of consumer complaints in respect of the following:

	FY 2023-24 (Current Financial Year)			FY 2022-23 (Previous Financial Year)		
	Received during the year	Pending resolution at the end of the year	Remarks	Received during the year	Pending resolution at the end of the year	Remarks
Data privacy	0	0	NA	0	0	NA
Advertising	0	0	NA	0	0	NA
Cyber-security	0	0	NA	0	0	NA
Delivery of essential services	0	0	NA	0	0	NA
Restrictive trade practices	0	0	NA	0	0	NA
Unfair trade practices	0	0	NA	0	0	NA
Other	10	10	-	0	0	NA

4. Details of instances of product recalls on account of safety issues:

	Number	Reasons for recall
Voluntary recalls	NA	NA
Forced recalls	NA	NA

Does the entity have a framework/policy on cyber security and risks related to data privacy? (Yes/No) If available, provide a web-link of the policy.

Yes, CTIL maintains a robust framework dedicated to addressing cybersecurity concerns with the utmost vigilance. This framework monitors new practices and technologies, offering expert guidance to improve the security of the Company's IT systems and infrastructure. The Chief Information Officer bears the responsibility of guaranteeing the continued effectiveness and advancement of cybersecurity systems.

For more details, access the 'Security Policy' at the link provided below : <u>https://sustainability.adityabirla.com/</u> images/Security%20Policy.pdf 6. Provide details of any corrective actions taken or underway on issues relating to advertising, and delivery of essential services; cyber security and data privacy of consumers; re-occurrence of instances of product recalls; penalty/action taken by regulatory authorities on safety of products/services.

Not applicable. No such instance occurred during FY 2023-24.

- 7. Provide the following information relating to data breaches:
 - a. Number of instances of data breaches alongwith impact.

Nil

- b. Percentage of data breaches involving personally identifiable information of consumers Not Applicable
- c. Impact if any of the breaches Not applicable

Leadership Indicators

1. Channels/platforms where information on products and services of the entity can be accessed (provide web link, if available).

Each business segment of CTIL Textiles has a dedicated section on its website, offering detailed information about its wide range of products and services. The websites are listed below:

Real Estate: https://www.birlaestates.com/projects

Pulp and Paper: <u>https://www.centurypaperindia.com/</u> product-b2b

Textiles:<u>https://www.birlacentury.com/product_index.</u> html

Steps taken to inform and educate consumers about safe and responsible usage of products and/or services.

Real Estate: In FY 2023-24, the handover of commercial projects has begun, accompanied by the collection of customer feedback. Customers are also informed about the environment and safety-related measures that are incorporated into the projects. The Company provides detailed information on waste disposal practices, energy-saving measures, and fire safety guidelines for commercial projects. This proactive communication ensures that consumers are aware of the responsible usage of the security measures provided by the Company.

Pulp and Paper: To guarantee the safe and responsible usage of products, the Pulp and Paper business employs a multifaceted approach to consumer education. Additionally, customer meetings are conducted to educate them about the safe handling and use of the Company's products. The Company provides a product booklet with the product.

Textiles: In the Textiles business, safety warnings are prominently displayed on polybags used for packaging. These warnings play a critical role in educating consumers on the safe usage and proper handling of textile products.

3. Mechanisms in place to inform consumers of any risk of disruption/discontinuation of essential services.

Not applicable, as CTIL's products do not qualify as essential services.

4. Does the entity display product information on the product over and above what is mandated as per local laws? (Yes/No/Not Applicable) If yes, provide details in brief.

No

Did your entity carry out any survey about consumer satisfaction relating to the major products/services of the entity, significant locations of operation of the entity or the entity as a whole? (Yes/No)

In the Real Estate segment of CTIL, a customer satisfaction survey (CSAT) was conducted at the outset of FY 2023-24. This Financial Year marked the commencement of project handovers, prompting the Company to actively seek feedback on product quality, design, and service. By carefully documenting this feedback, CTIL aims to enhance and elevate their offerings, guaranteeing they seamlessly align with customer expectations and requirements.

Conclusion

This Business Responsibility and Sustainability Report by CTIL offers stakeholders a comprehensive overview of the Company's non-financial performance. With this report, the Company ensures the highest possible accuracy in disclosing essential details regarding ethical practices, sustainable raw materials, and innovative, efficient operations.

CTIL is poised for significant advancements with planned innovations designed to enhance operations. Strategic partnerships with start-ups are underway, aimed at developing new technologies that will reduce production time and boost efficiency. These initiatives will not only

strengthen the Company's performance but also meet stakeholders' expectations. As an integral part of the Aditya Birla Group, CTIL is committed to continuous development and improving disclosure practices each year.

In conclusion, CTIL remains firm in its dedication to sustainability, guided by the core principles of environmental stewardship, social responsibility, and economic viability. Through transparent reporting, ongoing improvements, and active stakeholder engagement, the Company strives to garner comprehensive support. CTIL is dedicated to ensuring a resilient future for both the Company and its stakeholders.

1



INDEPENDENT AUDITOR'S REPORT

To the Members of Century Textiles and Industries Limited

Report on the Audit of the Standalone Financial Statements

OPINION

We have audited the accompanying standalone financial statements of Century Textiles and Industries Limited ("the Company") which includes financial statements of CTIL Employee Welfare Trust (the "Trust"), and comprise the Balance sheet as at March 31 2024, the Statement of Profit and Loss, including the statement of Other Comprehensive Income, the Cash Flow Statement and the Statement of Changes in Equity for the year then ended, and notes to the standalone financial statements, including a summary of material accounting policies and other explanatory information.

In our opinion and to the best of our information and according to the explanations given to us, the aforesaid standalone financial statements give the information required by the Companies Act, 2013, as amended ("the Act") in the manner so required and give a true and fair view in conformity with the accounting principles generally accepted in India, of the state of affairs of the Company as at March 31, 2024, its profit including other comprehensive income, its cash flows and the changes in equity for the year ended on that date.

BASIS FOR OPINION

We conducted our audit of the standalone financial statements in accordance with the Standards on Auditing (SAs), as specified under section 143(10) of the Act. Our responsibilities under those Standards are further described in the 'Auditor's Responsibilities for the Audit of the Standalone Financial Statements' section of our report.

We are independent of the Company in accordance with the 'Code of Ethics' issued by the Institute of Chartered Accountants of India together with the ethical requirements that are relevant to our audit of the financial statements under the provisions of the Act and the Rules thereunder, and we have fulfilled our other ethical responsibilities in accordance with these requirements and the Code of Ethics. We believe that the audit evidence we have obtained is sufficient and appropriate to provide a basis for our audit opinion on the standalone financial statements.

KEY AUDIT MATTERS

Key audit matters are those matters that, in our professional judgment, were of most significance in our audit of the standalone financial statements for the financial year ended March 31, 2024. These matters were addressed in the context of our audit of the standalone financial statements as a whole, and in forming our opinion thereon, and we do not provide a separate opinion on these matters. For each matter below, our description of how our audit addressed the matter is provided in that context.

We have determined the matters described below to be the key audit matters to be communicated in our report. We have fulfilled the responsibilities described in the Auditor's responsibilities for the audit of the standalone financial statements section of our report, including in relation to these matters. Accordingly, our audit included the performance of procedures designed to respond to our assessment of the risks of material misstatement of the standalone financial statements. The results of our audit procedures, including the procedures performed to address the matters below, provide the basis for our audit opinion on the accompanying standalone financial statements.

Key audit matters	How our audit addressed the key audit matter			
Recognition and Measurement of Deferred tax (as described in Note 16 of the standalone financial statements)				
The Company has recognized Minimum Alternate Tax (MAT) credit receivable of ₹ 363.93 crores as at March 31, 2024. The Company also has recognized deferred tax assets of ₹ 84.23 crores as at March 31, 2024 on indexation benefit on land.	Considered Company's accounting policies with respect to recognition and measurement of tax balances in accordance with			

INDEPENDENT AUDITOR'S REPORT (Contd.)

Key audit matters	How our audit addressed the key audit matter			
Further, pursuant to the Taxation Laws (Amendment) Act, 2019 (new tax regime), the Company has measured its deferred tax balances expected to reverse after the likely transition to new tax regime, at the rate specified in the new tax regime. The recognition and measurement of MAT credit receivable and deferred tax balances is a key audit matter as the recoverability of such credits within the allowed time frame in the manner prescribed under tax regulations and estimation of year of transition to the new tax regime involves significant estimate of the financial projections, availability of sufficient taxable income in the future and admissibility of tax positions adopted by the Company.	 Performed the tests of details including the following key procedures: Involved tax specialists to evaluate the Company's tax positions basis the tax law and also by comparing it with past precedents. Discussed the future business plans and financial projections as approved by the management. Assessed the management's long-term financial projections and the key assumptions used in the projections by comparing it with the past trends, approved business plan, projections used for estimation of likely year of transition to the new tax regime and projections used for impairment assessment, where applicable. Assessed the deferred tax on temporary differences which are expected to reverse after the likely date of transition to the new tax regime and considered the impact thereof Assessed the disclosures in accordance with the requirements of 			
Ind AS 12 "Income Taxes". Assessing the carrying value of Real estate inventories (as described in Note 9 of the standalone financial statement)				
the inventory of ongoing real estate projects is ₹1,618.62 Crore. The inventories are held at the lower of the cost and net realisable value. The cost of the inventory is calculated using actual land acquisition costs, construction costs, development related costs and interest capitalised for eligible projects. We identified the assessment of whether carrying value of inventory were stated at the lower of cost and net realisable value ("NRV") as a key audit matter due	the NRV of ongoing real estate projects.			
to the significance of the balance to the standalone financial statements as a whole and the involvement of estimations in the assessment. The determination of the NRV involves estimates based on prevailing market conditions and taking into account the estimated future selling price, cost to complete projects and selling costs.	 estimating the future costs to completion for inventory of ongoing projects. Discussed with management the life cycle of the project, key project risks, changes to project strategy, current and future actimated calco prizes construction program and impairment. 			

OTHER INFORMATION

The Company's Board of Directors is responsible for the other information. The other information comprises the information included in the Annual report, but does not include the standalone financial statements and our auditor's report thereon.

Our opinion on the standalone financial statements does not cover the other information and we do not express any form of assurance conclusion thereon.

INDEPENDENT AUDITOR'S REPORT (Contd.)

In connection with our audit of the standalone financial statements, our responsibility is to read the other information and, in doing so, consider whether such other information is materially inconsistent with the financial statements or our knowledge obtained in the audit or otherwise appears to be materially misstated. If, based on the work we have performed, we conclude that there is a material misstatement of this other information, we are required to report that fact. We have nothing to report in this regard.

RESPONSIBILITIES OF MANAGEMENT FOR THE STANDALONE FINANCIAL STATEMENTS

The Company's Board of Directors is responsible for the matters stated in section 134(5) of the Act with respect to the preparation of these standalone financial statements that give a true and fair view of the financial position, financial performance including other comprehensive income, cash flows and changes in equity of the Company in accordance with the accounting principles generally accepted in India, including the Indian Accounting Standards (Ind AS) specified under section 133 of the Act read with the Companies (Indian Accounting Standards) Rules, 2015, as amended. This responsibility also includes maintenance of adequate accounting records in accordance with the provisions of the Act for safeguarding of the assets of the Company and for preventing and detecting frauds and other irregularities; selection and application of appropriate accounting policies; making judgments and estimates that are reasonable and prudent; and the design, implementation and maintenance of adequate internal financial controls. that were operating effectively for ensuring the accuracy and completeness of the accounting records, relevant to the preparation and presentation of the standalone financial statements that give a true and fair view and are free from material misstatement, whether due to fraud or error.

In preparing the standalone financial statements, management is responsible for assessing the Company's ability to continue as a going concern, disclosing, as applicable, matters related to going concern and using the going concern basis of accounting unless management either intends to liquidate the Company or to cease operations, or has no realistic alternative but to do so.

Those Board of Directors are also responsible for overseeing the Company's financial reporting process.

AUDITOR'S RESPONSIBILITIES FOR THE AUDIT OF THE STANDALONE FINANCIAL STATEMENTS

Our objectives are to obtain reasonable assurance about whether the standalone financial statements as a whole are free from material misstatement, whether due to fraud or error, and to issue an auditor's report that includes our opinion. Reasonable assurance is a high level of assurance, but is not a guarantee that an audit conducted in accordance with SAs will always detect a material misstatement when it exists. Misstatements can arise from fraud or error and are considered material if, individually or in the aggregate, they could reasonably be expected to influence the economic decisions of users taken on the basis of these standalone financial statements.

As part of an audit in accordance with SAs, we exercise professional judgment and maintain professional skepticism throughout the audit. We also:

- Identify and assess the risks of material misstatement of the standalone financial statements, whether due to fraud or error, design and perform audit procedures responsive to those risks, and obtain audit evidence that is sufficient and appropriate to provide a basis for our opinion. The risk of not detecting a material misstatement resulting from fraud is higher than for one resulting from error, as fraud may involve collusion, forgery, intentional omissions, misrepresentations, or the override of internal control.
- Obtain an understanding of internal control relevant to the audit in order to design audit procedures that are appropriate in the circumstances. Under section 143(3)
 (i) of the Act, we are also responsible for expressing our opinion on whether the Company has adequate internal financial controls with reference to financial statements in place and the operating effectiveness of such controls.
- Evaluate the appropriateness of accounting policies used and the reasonableness of accounting estimates and related disclosures made by management.
- Conclude on the appropriateness of management's use of the going concern basis of accounting and, based on the audit evidence obtained, whether a material uncertainty exists related to events or conditions that may cast significant doubt on the Company's ability to continue as a going concern. If we conclude

that a material uncertainty exists, we are required to draw attention in our auditor's report to the related disclosures in the financial statements or, if such disclosures are inadequate, to modify our opinion. Our conclusions are based on the audit evidence obtained up to the date of our auditor's report. However, future events or conditions may cause the Company to cease to continue as a going concern.

Evaluate the overall presentation, structure and content of the standalone financial statements, including the disclosures, and whether the standalone financial statements represent the underlying transactions and events in a manner that achieves fair presentation.

We communicate with those charged with governance regarding, among other matters, the planned scope and timing of the audit and significant audit findings, including any significant deficiencies in internal control that we identify during our audit.

We also provide those charged with governance with a statement that we have complied with relevant ethical requirements regarding independence, and to communicate with them all relationships and other matters that may reasonably be thought to bear on our independence, and where applicable, related safeguards.

From the matters communicated with those charged with governance, we determine those matters that were of most significance in the audit of the standalone financial statements for the financial year ended March 31, 2024 and are therefore the key audit matters. We describe these matters in our auditor's report unless law or regulation precludes public disclosure about the matter or when, in extremely rare circumstances, we determine that a matter should not be communicated in our report because the adverse consequences of doing so would reasonably be expected to outweigh the public interest benefits of such communication.

REPORT ON OTHER LEGAL AND REGULATORY REQUIREMENTS

 As required by the Companies (Auditor's Report) Order, 2020 ("the Order"), issued by the Central Government of India in terms of sub-section (11) of section 143 of the Act, we give in the "Annexure 1" a statement on the matters specified in paragraphs 3 and 4 of the Order.

- 2. As required by Section 143(3) of the Act, we report, to the extent applicable, that:
 - We have sought and obtained all the information and explanations which to the best of our knowledge and belief were necessary for the purposes of our audit;
 - (b) In our opinion, proper books of account as required by law have been kept by the Company so far as it appears from our examination of those books except for the matters stated in the paragraph (i)(vi) below on reporting under Rule 11(g);
 - (c) The Balance Sheet, the Statement of Profit and Loss including the Statement of Other Comprehensive Income, the Cash Flow Statement and Statement of Changes in Equity dealt with by this Report are in agreement with the books of account;
 - (d) In our opinion, the aforesaid standalone financial statements comply with the Accounting Standards specified under Section 133 of the Act, read with Companies (Indian Accounting Standards) Rules, 2015, as amended;
 - (e) On the basis of the written representations received from the directors as on March 31, 2024 taken on record by the Board of Directors, none of the directors is disqualified as on March 31, 2024 from being appointed as a director in terms of Section 164 (2) of the Act;
 - (f) The modification relating to the maintenance of accounts and other matters connected therewith are as stated in the paragraph (b) above on reporting under Section 143(3)(b) and paragraph (i)(vi) below on reporting under Rule 11(g).
 - (g) With respect to the adequacy of the internal financial controls with reference to these standalone financial statements and the operating effectiveness of such controls, refer to our separate Report in "Annexure 2" to this report;
 - (h) In our opinion, the managerial remuneration for the year ended March 31, 2024 has been paid / provided by the Company to its directors in accordance with the provisions of section 197 read with Schedule V to the Act;

- With respect to the other matters to be included in the Auditor's Report in accordance with Rule 11 of the Companies (Audit and Auditors) Rules, 2014, as amended in our opinion and to the best of our information and according to the explanations given to us:
 - The Company has disclosed the impact of pending litigations on its financial position in its standalone financial statements – Refer Note 38 to the standalone financial statements;
 - The Company has made provision, as required under the applicable law or accounting standards, for material foreseeable losses, if any, on long-term contracts including derivative contracts – Refer Note 43 to the standalone financial statements;
 - There has been no delay in transferring amounts, required to be transferred, to the Investor Education and Protection Fund by the Company
 - The management has represented iv. a) that, to the best of its knowledge and belief, no funds have been advanced or loaned or invested (either from borrowed funds or share premium or any other sources or kind of funds) by the Company to or in any other person(s) or entity(ies), including foreign entities ("Intermediaries"), with the understanding, whether recorded in writing or otherwise, that the Intermediary shall, whether, directly or indirectly lend or invest in other persons or entities identified in any manner whatsoever by or on behalf of the Company ("Ultimate Beneficiaries") or provide any guarantee, security or the like on behalf of the Ultimate Beneficiaries;
 - b) The management has represented that, to the best of its knowledge and belief, no funds have been received by the Company from any person(s)

or entity(ies), including foreign entities ("Funding Parties"), with the understanding, whether recorded in writing or otherwise, that the Company shall, whether, directly or indirectly, lend or invest in other persons or entities identified in any manner whatsoever by or on behalf of the Funding Party ("Ultimate Beneficiaries") or provide any guarantee, security or the like on behalf of the Ultimate Beneficiaries; and

- c) Based on such audit procedures performed that have been considered reasonable and appropriate in the circumstances, nothing has come to our notice that has caused us to believe that the representations under subclause (a) and (b) contain any material misstatement.
- v. The final dividend paid by the Company during the year in respect of the same declared for the previous year is in accordance with section 123 of the Act to the extent it applies to payment of dividend.

As stated in note 13 to the standalone financial statements, the Board of Directors of the Company have proposed final dividend for the year which is subject to the approval of the members at the ensuing Annual General Meeting. The dividend declared is in accordance with section 123 of the Act to the extent it applies to declaration of dividend.

vi. Based on our examination which included test checks, the Company has used accounting software for maintaining its books of account which has a feature of recording audit trail (edit log) facility and the same has operated throughout the year for all relevant transactions recorded in the software except that, audit trail feature is not enabled for direct changes to data when using certain access rights, as described in note 49 to the financial statements. Further,

Century Textiles and Industries Limited Integrated Annual Report 2023-24 303

during the course of our audit we did not come across any instance of audit trail feature being tampered with in respect of this accounting software.

For SRBC&COLLP

Chartered Accountants ICAI Firm Registration Number: 324982E/E300003

per Ravi Bansal

Partner

i i

Place of Signature: MumbaiMembership Number: 049365Date: 07 May, 2024UDIN: 24049365BKGVIQ4648

ANNEXURE 1 REFERRED TO IN PARAGRAPH UNDER THE HEADING "REPORT ON OTHER LEGAL AND REGULATORY REQUIREMENTS" OF OUR REPORT OF EVEN DATE OF CENTURY TEXTILES AND INDUSTRIES LIMITED

In terms of the information and explanations sought by us and given by the Company and the books of account and

records examined by us in the normal course of audit and to the best of our knowledge and belief, we state that:

- (a) (A) The Company has maintained proper records showing full particulars, including quantitative details and situation of property, plant and equipment.
 - (a) (B) The Company has maintained proper records showing full particulars of intangibles assets.
 - (b) All fixed assets have not been physically verified by the management during the year but there is a regular programme of verification which, in our opinion, is reasonable having regard to the size of the Company and the nature of its assets. No material discrepancies were noticed on such verification.
 - (c) The title deeds of all the immovable properties (other than properties where the Company is the lessee and the lease agreements are duly executed in favour of the lessee) are held in the name of the Company, except the immovable properties as indicated in the table below:

Description of the property	Gross carrying value (₹ crore)	Held in the name of	Whether promoter, director or their relative or employee	Period held – indicate range, where appropriate	Reason for not being held in the name of Company*
Land	0.01	Municipal Corporation of Greater Mumbai (MCGM)	No	50+ years	Ongoing litigation with MCGM in Bombay High Court

(d) The Company has not revalued its property, plant and equipment (including Right of use assets) or intangible assets during the year ended March 31, 2024.

(e) There are no proceedings initiated or are pending against the Company for holding any benami property under the Prohibition of Benami Property Transactions Act, 1988 and rules made thereunder.

- (a) The inventory has been physically verified by the management during the year except for inventories lying with third parties. In our opinion, the frequency of verification by the management is reasonable and the coverage and procedure for such verification is appropriate and no discrepancies of 10% or more in aggregate for each class of inventory were noticed. Inventories lying with third parties have been confirmed by them as at March 31, 2024 and discrepancies of 10% or more in aggregate for each class of inventors.
 - (b) The Company has been sanctioned working capital limits in excess of INR five crores in aggregate from banks during the year on the basis of security of current assets of the Company. The quarterly returns / statements filed by the Company with such banks are in agreement with the books of accounts of the Company.
- iii. (a) During the year the Company has provided loans, advances in the nature of loans, stood guarantee and provided security to companies, firms, limited liability partnerships or any other parties as follows:

Statutory Reports

INDEPENDENT AUDITOR'S REPORT (Contd.)

	(figures i	n ₹ crore)
Particulars	Guarantees	Loans
Aggregate amount granted / provided during the year		
- Subsidiaries	-	1,358.46
Balance outstanding as at balance sheet date in respect of above cases		
- Subsidiaries	900.00	743.84

- (b) During the year, the investments made, guarantees provided, security given and the terms and conditions of the grant of all loans and advances in the nature of loans and guarantees to companies, firms, limited liability partnerships or any other parties are not prejudicial to the Company's interest.
- (c) The Company has granted loans during the year to a company where the schedule of repayment of principal and payment of interest has been stipulated and the repayment or receipts are regular.
- (d) There are no amounts of loans and advances in the nature of loans granted to companies, firms, limited liability partnerships or any other parties which are overdue for more than ninety days.
- (e) There were no loans or advance in the nature of loan granted to companies, firms, limited liability partnerships or any other parties which was fallen due during the year, that have been renewed or extended or fresh loans granted to settle the overdues of existing loans given to the same parties.
- (f) The Company has not granted any loans or advances in the nature of loans, either repayable on demand or without specifying any terms or period of repayment to companies, firms, limited liability partnerships or any other parties. Accordingly, the requirement to report on clause 3(iii)(f) of the Order is not applicable to the Company.

- iv. Loans, investments, guarantees and security in respect of which provisions of sections 185 and 186 of the Companies Act, 2013 are applicable have been complied with by the Company.
- v. The Company has neither accepted any deposits from the public nor accepted any amounts which are deemed to be deposits within the meaning of sections 73 to 76 of the Companies Act and the rules made thereunder, to the extent applicable. Accordingly, the requirement to report on clause 3(v) of the Order is not applicable to the Company.
- vi. We have broadly reviewed the books of account maintained by the Company pursuant to the rules made by the Central Government for the maintenance of cost records under section 148(1) of the Companies Act, 2013, related to the manufacture of the Company's products, and are of the opinion that prima facie, the specified accounts and records have been made and maintained. We have not, however, made a detailed examination of the same.
- vii. (a) The Company has generally been regular in depositing with appropriate authorities undisputed statutory dues including goods and services tax, provident fund, employees' state insurance, income-tax, sales-tax, service tax, duty of customs, duty of excise, value added tax, cess and other statutory dues applicable to it. According to the information and explanations given to us and based on audit procedures performed by us, no undisputed amounts payable in respect of these statutory dues were outstanding, at the year end, for a period of more than six months from the date they became payable.
 - (b) The dues of goods and services tax, provident fund, employees' state insurance, income-tax, sales-tax, service tax, duty of custom, duty of excise, value added tax, cess, and other statutory dues have not been deposited on account of any dispute, are as follows:

Name of statue	Nature of dues	Amount∗ (₹ crore)	Period to which the amount relates	Forum where the dispute is pending
Customs Act, 1962	Custom duty	0.22	2000-2001	High Court
		5.09	2004-2017	CESTAT
		2.03	1987-2017	Departmental Authorities
Finance Act, 1994	Service tax	0.95	2005-2010	High Court
		0.04	2006-2016	CESTAT
		1.32	1994-2018	Departmental Authorities
The Central Excise Act, 1944	Excise duty	25.97	1994-2018	High Court
		0.23	1994-2018	CESTAT
		8.24	1994-2018	Departmental Authorities
MVAT Act, 2002	VAT	5.16	2017-2018	Appellate Authorities
CST Act, 1995	CST	0.64	2017-2018	Appellate Authorities
Sales tax and Entry tax	Sales tax and Entry tax	0.33	1999-2018	High Court
		4.67	1987-2017	Departmental Authorities
Goods and Service Tax	GST	4.12	2017-2022	Departmental Authorities
Zilla Parishad and Panchayat Samities Act 1961	Water charges cess	95.32	1991 onwards	Departmental Authorities
Bombay Provincial Municipal Corporation Act 1949	Octroi duty	38.54	1992-1993	High Court
		0.04	1996 to 2007	Departmental Authorities
Bombay Provincial Municipal Corporation Act, 1949	Property tax	0.75	1994 onwards	Bombay High Court and Civil Court of Kalyan
Maharashtra Land Revenue Code, 1966	Others	3.02	2001-2020	Departmental Authorities

* Net of deposits

- viii. The Company has not surrendered or disclosed any transaction, previously unrecorded in the books of account, in the tax assessments under the Income Tax Act, 1961 as income during the year. Accordingly, the requirement to report on clause 3(viii) of the Order is not applicable to the Company.
- ix. (a) The Company has not defaulted in repayment of loans or other borrowings or in the payment of interest thereon to any lender.
 - (b) The Company has not been declared wilful defaulter by any bank or financial institution or government or any government authority.
 - (c) Term loans were applied for the purpose for which the loans were obtained.

- (d) On an overall examination of the standalone financial statements of the Company, no funds raised on short-term basis have been used for long-term purposes by the Company.
- (e) On an overall examination of the standalone financial statements of the Company, the Company has not taken any funds from any entity or person on account of or to meet the obligations of its subsidiaries, associates or joint ventures.
- (f) The Company has not raised loans during the year on the pledge of securities held in its subsidiaries, joint ventures or associate companies. Hence, the requirement to report on clause (ix)(f) of the Order is not applicable to the Company.
- x. (a) The Company has not raised any money during the year by way of initial public offer / further public offer (including debt instruments) hence, the requirement to report on clause 3(x)(a) of the Order is not applicable to the Company.
 - (b) The Company has not made any preferential allotment or private placement of shares / fully or partially or optionally convertible debentures during the year under audit and hence, the requirement to report on clause 3(x)(b) of the Order is not applicable to the Company.
- xi. (a) No fraud by the Company or no fraud on the Company has been noticed or reported during the year.
 - (b) During the year, no report under sub-section (12) of section 143 of the Companies Act, 2013 has been filed by the cost auditor or secretarial auditor or by us in Form ADT – 4 as prescribed under Rule 13 of Companies (Audit and Auditors) Rules, 2014 with the Central Government.
 - (c) As represented to us by the management, there are no whistle blower complaints received by the Company during the year.
- xii. The Company is not a nidhi Company as per the provisions of the Companies Act, 2013. Therefore, the requirement to report on clause 3(xii) of the Order is not applicable to the Company.
- xiii. Transactions with the related parties are in compliance with sections 177 and 188 of Companies Act, 2013

where applicable and the details have been disclosed in the notes to the standalone financial statements, as required by the applicable accounting standards.

- xiv. (a) The Company has an internal audit system commensurate with the size and nature of its business.
 - (b) The internal audit reports of the Company issued till the date of the audit report, for the period under audit have been considered by us.
- xv. The Company has not entered into any non-cash transactions with its directors or persons connected with its directors and hence requirement to report on clause 3(xv) of the Order is not applicable to the Company.
- xvi. (a) The provisions of section 45-IA of the Reserve Bank of India Act, 1934 (2 of 1934) are not applicable to the Company. Accordingly, the requirement to report on clause (xvi)(a) of the Order is not applicable to the Company.
 - (b) The Company has not conducted any Non-Banking Financial or Housing Finance activities without obtained a valid Certificate of Registration (CoR) from the Reserve Bank of India as per the Reserve Bank of India Act, 1934.
 - (c) The Company is not a Core Investment Company as defined in the regulations made by Reserve Bank of India. Accordingly, the requirement to report on clause 3(xvi)(c) of the Order is not applicable to the Company.
 - (d) The Group has one Core Investment Company as part of the Group.
- xvii. The Company has not incurred cash losses in the current as well as the immediately preceding financial year.
- xviii. There has been no resignation of the statutory auditors during the year and accordingly requirement to report on Clause 3(xviii) of the Order is not applicable to the Company.
- xix. On the basis of the financial ratios disclosed in note 47 to the standalone financial statements, ageing and expected dates of realization of financial assets and payment of financial liabilities, other information accompanying the standalone Ind AS financial statements, our knowledge of the Board of Directors

Century Textiles and Industries Limited Integrated Annual Report 2023-24 307

and management plans and based on our examination of the evidence supporting the assumptions, nothing has come to our attention, which causes us to believe that any material uncertainty exists as on the date of the audit report that Company is not capable of meeting its liabilities existing at the date of balance sheet as and when they fall due within a period of one year from the balance sheet date. We, however, state that this is not an assurance as to the future viability of the Company. We further state that our reporting is based on the facts up to the date of the audit report and we neither give any guarantee nor any assurance that all liabilities falling due within a period of one year from the balance sheet date, will get discharged by the Company as and when they fall due.

- xx. (a) In respect of other than ongoing projects, there are no unspent amounts that are required to be transferred to a fund specified in Schedule VII of the Companies Act (the Act), in compliance with second proviso to sub section 5 of section 135 of the Act. This matter has been disclosed in note 29 to the standalone financial statements.
 - (b) There are no unspent amounts in respect of ongoing projects, that are required to be transferred to a special account in compliance of provision of sub section (6) of section 135 of Companies Act. This matter has been disclosed in note 29 to the financial statements.

For SRBC&COLLP

Chartered Accountants ICAI Firm Registration Number: 324982E/E300003

per Ravi Bansal

Mumbai 07 May, 2024 Partner Membership Number: 049365 UDIN: 24049365BKGVIQ4648

ANNEXURE 2 TO THE INDEPENDENT AUDITOR'S REPORT OF EVEN DATE ON THE STANDALONE FINANCIAL STATEMENTS OF CENTURY TEXTILES AND INDUSTRIES LIMITED

Report on the Internal Financial Controls under Clause (i) of Sub-section 3 of Section 143 of the Companies Act, 2013 ("the Act")

We have audited the internal financial controls with reference to standalone financial statements of Century Textiles and Industries Limited ("the Company") as of March 31, 2024 in conjunction with our audit of the standalone financial statements of the Company for the year ended on that date.

MANAGEMENT'S RESPONSIBILITY FOR INTERNAL FINANCIAL CONTROLS

The Company's Management is responsible for establishing and maintaining internal financial controls based on the internal control over financial reporting criteria established by the Company considering the essential components of internal control stated in the Guidance Note on Audit of Internal Financial Controls Over Financial Reporting (the "Guidance Note") issued by the Institute of Chartered Accountants of India (the "ICAI"). These responsibilities include the design, implementation and maintenance of adequate internal financial controls that were operating effectively for ensuring the orderly and efficient conduct of its business, including adherence to the Company's policies, the safeguarding of its assets, the prevention and detection of frauds and errors, the accuracy and completeness of the accounting records, and the timely preparation of reliable financial information, as required under the Companies Act, 2013

AUDITOR'S RESPONSIBILITY

Our responsibility is to express an opinion on the Company's internal financial controls with reference to these standalone financial statements based on our audit.

We conducted our audit in accordance with the Guidance Note and the Standards on Auditing, as specified under section 143(10) of the Act, to the extent applicable to an audit of internal financial controls, both issued by ICAI. Those Standards and the Guidance Note require that we comply with ethical requirements and plan and perform the audit to obtain reasonable assurance about whether adequate internal financial controls with reference to these standalone financial statements was established and maintained and if such controls operated effectively in all material respects.

Our audit involves performing procedures to obtain audit evidence about the adequacy of the internal financial controls with reference to these standalone financial statements and their operating effectiveness. Our audit of internal financial controls with reference to standalone financial statements included obtaining an understanding of internal financial controls with reference to these standalone financial statements, assessing the risk that a material weakness exists, and testing and evaluating the design and operating effectiveness of internal control based on the assessed risk. The procedures selected depend on the auditor's judgement, including the assessment of the risks of material misstatement of the financial statements, whether due to fraud or error.

We believe that the audit evidence we have obtained is sufficient and appropriate to provide a basis for our audit opinion on the Company's internal financial controls with reference to these standalone financial statements.

MEANING OF INTERNAL FINANCIAL CONTROLS WITH REFERENCE TO THESE STANDALONE FINANCIAL STATEMENTS

A company's internal financial controls with reference to standalone financial statements is a process designed to provide reasonable assurance regarding the reliability of financial reporting and the preparation of financial statements for external purposes in accordance with generally accepted accounting principles. A company's internal financial controls with reference to standalone financial statements includes those policies and procedures that (1) pertain to the maintenance of records that, in reasonable detail, accurately and fairly reflect the transactions and dispositions of the assets of the company; (2) provide reasonable assurance that transactions are recorded as necessary to permit preparation of financial statements in accordance with generally accepted accounting principles, and that receipts and expenditures of the Company are being made only in accordance with authorisations of management and directors of the company; and (3) provide reasonable assurance regarding prevention or timely detection of unauthorised acquisition, use, or disposition of the Company's assets that could have a material effect on the financial statements.

INHERENT LIMITATIONS OF INTERNAL FINANCIAL CONTROLS WITH REFERENCE TO STANDALONE IND AS FINANCIAL STATEMENTS

Because of the inherent limitations of internal financial controls with reference to standalone financial statements, including the possibility of collusion or improper management override of controls, material misstatements due to error or fraud may occur and not be detected. Also, projections of any evaluation of the internal financial controls with reference to standalone financial statements to future periods are subject to the risk that the internal financial control with reference to standalone financial statements may become inadequate because of changes in conditions, or that the degree of compliance with the policies or procedures may deteriorate.

OPINION

In our opinion, the Company has, in all material respects, adequate internal financial controls with reference to standalone financial statements and such internal financial controls with reference to standalone financial statements were operating effectively as at March 31, 2024, based on the internal control over financial reporting criteria established by the Company considering the essential components of internal control stated in the Guidance Note issued by the ICAI.

> For **S R B C & CO LLP** Chartered Accountants ICAI Firm Registration Number: 324982E/E300003


> > per Ravi Bansal

Mumbai 07 May, 2024 Partner Membership Number: 049365 UDIN: 24049365BKGVIQ4648

Century Textiles and Industries Limited Integrated Annual Report 2023-24

STANDALONE BALANCE SHEET AS AT 31 MARCH 2024

				(₹ in Crores)
Par	ticulars	Note No.	As at 31 March 2024	As at 31 March 2023
I	ASSETS			
NO	N-CURRENT ASSETS			
(a)	Property, plant and equipments	3	2,895.66	3,095.47
(b)	Capital work-in-progress	ЗА	55.07	187.07
(c)	Investment property	4	764.86	796.61
(d)	Investment property under development	4A	37.93	36.41
(e)	Intangible assets	5	6.26	6.26
(f)	Financial assets			
	(i) Investments	6	644.39	427.11
	(ii) Loans	6A	743.84	566.12
	(iii) Other financial assets	7	68.01	19.78
(g)	Advance tax (net of provisions)		53.28	54.74
(h)	Other non-current assets	8	35.31	21.31
SUE	3-TOTAL		5,304.61	5,210.88
CUF	RENT ASSETS			
(a)	Inventories	9	2,216.64	1,786.63
(b)	Financial assets			
	(i) Investments	6	282.66	3.00
	(ii) Trade receivables	10	142.43	159.06
	(iii) Cash and cash equivalents	11	190.72	23.38
	(iv) Other bank balances (other than (iii) above)	11	22.06	61.30
	(v) Other financial assets	7	53.75	20.25
(c)	Other current assets	8	232.02	204.55
SUE	3-TOTAL		3,140.28	2,258.17
Ass	ets classified as held for sale	35	50.60	-
TOT	AL		8,495.49	7,469.05



STANDALONE BALANCE SHEET (Contd.)

AS AT 31 MARCH 2024

			(₹ in Crores)
Particulars	Note No.	As at 31 March 2024	As at 31 March 2023
II EQUITY AND LIABILITIES			
EQUITY			
(a) Equity share capital	12	111.69	111.69
(b) Other equity	13	4,266.18	4,072.85
TOTAL EQUITY		4,377.87	4,184.54
LIABILITIES			
NON-CURRENT LIABILITIES			
(a) Financial liabilities			
(i) Borrowings	14	1,278.27	399.09
(ia) Lease liabilities	14A	17.85	19.34
(ii) Other financial liabilities	15	128.12	117.82
(b) Deferred tax liabilities (net)	16	70.29	63.65
(c) Other non-current liabilities	17	445.30	525.24
SUB-TOTAL		1,939.83	1,125.14
CURRENT LIABILITIES			
(a) Financial liabilities			
(i) Borrowings	18	65.85	504.78
(ia) Lease liabilities	14A	2.30	2.26
(ii) Trade payables	19		
 total outstanding dues of micro enterprises and small enterprises 		4.19	17.04
 total outstanding dues of trade payables other than micro enterprises and small enterprises 		679.68	688.74
(iii) Other financial liabilities	15	201.81	171.84
(b) Provisions	20	176.70	177.27
(c) Other current liabilities	17	1,047.26	597.44
SUB-TOTAL		2,177.79	2,159.37
TOTAL		8,495.49	7,469.05
Material accounting policies	2A		

The accompanying notes are an integral part of the standalone financial statements

As per our report of even date For S R B C & CO LLP Chartered Accountants Firm Registration Number 324982E / E300003

per Ravi Bansal Partner

Membership No: 049365

Atul K.Kedia Sr. Vice President (Legal) & Company Secretary

Snehal Shah Chief Financial Officer

Mumbai : 07 May 2024

R.K.Dalmia Managing Director DIN No: 00040951 For and on behalf of Board of Directors of **Century Textiles and Industries Limited** Directors

Kumar Mangalam Birla-DIN No: 00012813 Rajashree Birla-DIN No: 00022995 Yazdi P. Dandiwala-DIN No: 01055000 Rajan A. Dalal-DIN No: 00546264 Sohanlal K. Jain-DIN No: 02843676 Preeti Vyas-DIN No: 02352395

Century Textiles and Industries Limited Integrated Annual Report 2023-24

STANDALONE STATEMENT OF PROFIT AND LOSS

FOR THE YEAR ENDED 31 MARCH 2024

Dari	ticulars	Note	Year Ended	(₹ in Crores) Year Ended
		No.	31 March 2024	31 March 2023
CON	ITINUING OPERATIONS			
I	Revenue from operations	21	3,879.38	3,831.42
II	Other income	22	131.36	59.09
	Total Income (I + II)		4,010.74	3,890.51
IV	Expenses			
	(a) Cost of materials consumed	23	2,121.04	2,145.02
	(b) Purchases of traded goods	24	7.49	2.99
	(c) Changes in inventories of finished goods, work-in-progress and traded goods	25	(1.74)	(95.79)
	(d) Employee benefits expense	26	202.48	191.22
	(e) Finance costs	27	96.42	69.52
	(f) Depreciation and amortisation expense	28	201.34	191.65
	(g) Other expenses	29	798.76	901.78
	Total Expenses		3,425.79	3,406.39
V	Profit before exceptional items and tax (III - IV)		584.95	484.12
VI	Exceptional Items	35A	-	134.21
VII	Profit before tax from continuing operations (V + VI)		584.95	618.33
VIII	Tax expense of continuing operations	16		
	(a) Current tax		72.29	92.84
	(b) Deferred tax		115.11	98.99
	(c) Deferred tax relating to earlier period		0.19	0.55
	Total tax expense		187.59	192.38
IX	Profit after tax from continuing operations (VII - VIII)		397.36	425.95
Χ	Discontinued Operations	35		
	(a) Loss before tax from discontinued operations		(164.71)	(88.67)
	(b) Loss on measurement to net realisable value		(214.00)	-
	(c) Tax Expense Income of discontinued operations		132.51	31.03
	Loss after tax from discontinued operations		(246.20)	(57.64)
XI	Profit for the year (IX + X)		151.16	368.31



STANDALONE STATEMENT OF PROFIT AND LOSS (Contd.)

FOR THE YEAR ENDED 31 MARCH 2024

				(₹ in Crores)
Part	ticulars	Note No.	Year Ended 31 March 2024	Year Ended 31 March 2023
XII	Other comprehensive income			
	(i) Items that will not be re-classified to profit or loss - continuing operations			
	(a) Re-measurement gain / (loss) on defined benefit plans		(0.28)	1.35
	(b) Income Tax relating to items that will not be reclassified to Profit or Loss		0.10	(0.47)
	(C) Net gain / (loss) on Fair value through Other Comprehensive Income (OCI) - Equity Instruments		206.62	(59.37)
	(d) Income Tax relating to items that will be reclassified to Profit or Loss		(24.39)	-
	(ii) Items that will not be re-classified to profit or loss - discontinued operations			
	(a) Re-measurement gain / (loss) on defined benefit plans		(1.26)	0.48
	(b) Income tax on (a)		0.44	(0.17)
	Total other comprehensive income / (loss) for the year (net of tax)		181.23	(58.18)
XIII	Total comprehensive income for the year (XI + XII)		332.39	310.13
XIV	Earnings per equity share [face value ₹ 10 per share (31 March 2023 ₹ 10 per share)] :	31		
	(a) Basic earnings per share - Continuing operations		35.94	38.14
	(b) Diluted earnings per share - Continuing operations		35.83	38.14
	(c) Basic earnings per share - Discontinued operations		(22.27)	(5.16)
	(d) Diluted earnings per share - Discontinued operations		(22.20)	(5.16)
	(e) Basic earnings per share - Continuing and discontinued operations		13.67	32.98
	(f) Diluted earnings per share - Continuing and discontinued operations		13.63	32.98
Mat	erial accounting policies	2A	13.03	32.90

The accompanying notes are an integral part of the standalone financial statements

As per our report of even date For S R B C & CO LLP Chartered Accountants Firm Registration Number 324982E / E300003

per Ravi Bansal Partner Membership No: 049365

Atul K.Kedia Sr. Vice President (Legal) & Company Secretary

Snehal Shah Chief Financial Officer

Managing Director

DIN No: 00040951 Mumbai : 07 May 2024

R.K.Dalmia

For and on behalf of Board of Directors of **Century Textiles and Industries Limited**

Directors

Kumar Mangalam Birla-DIN No: 00012813 Rajashree Birla-DIN No: 00022995 Yazdi P. Dandiwala-DIN No: 01055000 Rajan A. Dalal-DIN No: 00546264 Sohanlal K. Jain-DIN No: 02843676 Preeti Vyas-DIN No: 02352395

Century Textiles and Industries Limited Integrated Annual Report 2023-24 13

STANDALONE STATEMENT OF CHANGES IN EQUITY FOR THE YEAR ENDED 31 MARCH 2024

	Equity Ca	Equity Share Capital			Reserves and Surplus	snld.			Other comprehensive income		
	No in Crores	No in Amount rores	Securities Premium (See Note 13(a))	General Reserves (See Note 13 (d))	Capital Redemption Reserve (See Note 13(b)(i))	Treasury Shares	Employee Retained Stock earnings Options Reserve	oloyee Retained Stock earnings otions serve	Equity Instruments through Other Comprehensive Income (See Note 13e(i))	Total Other Equity	Total Equity
As at 1 April 2023 Changes in accounting policy or prior period	11.17	111.69	643.22	1,273.54	100.00	1	•	1,958.65	97.44	97.44 4,072.85	4,184.54
errors As at 1 April 2023 Profit for the year	- 11.17	- - -	- 643.22 -	1,273.54 -	- 100.00	1 1	1 1 1	- 151.16	97.44	- 4,072.85 151.16	4,184.54
Uther comprehensive income / (loss)	1	1	1	1	1	I	I	(00.1)	182.23	181.23	181.23
I otal comprehensive income for the year	1	-	1	1	1	1	1	150.16	182.23	332.39	332.39
Purchase of Treasury Shares (Refer Note 46) Employee Stock Ontions	1	1	1	1	1	(94.99)	1	1	-	(64.99)	(66.99)
Granted (Refer Note 46)	1	1	-	1	1	I	11.16	1	1	11.16	11.16
shares (See Note 13 (c)) As at 31 March 2024	- 11.17	- 111.69		1,273.54	- 100.00	_ (94.99)	-11.16	- (55.23) .16 2,053.58	279.67		(55.23) 4,377.87
As at 1 April 2022 Changes in accounting policy or prior period	11.17	111.69	643.22	1,273.54	100.00	1	1	1,633.83	156.81	3,807.40	3,919.09
errors Balance as at 1 April 2022	- 11.17	- 111.69	- 643.22	- 1,273.54	- 100.00	1 1	1 1	- 1,633.83	- 156.81	3,807.40	3,919.09
Profit for the year Other comprehensive income / (loss)	1 1		1 1	1 1	1 1	1 1	1 1	368.31	- (59.37)	368.31 (58.18)	368.31 (58.18)
Total comprehensive income / (loss) for the year	1	1	1	1	I	1	1	369.50	(59.37)		
Dividend paid on equity shares (See Note 13 (c)) As at 31 March 2023	- 11.17	- 111.69	- 643.22	- 1,273.54	-	1 1	1	(44.68) 1,958.65	97.44	4	4,

Firm Registration Number 324982E / E300003 As per our report of even date For S R B C & CO LLP Chartered Accountants

Atul K.Kedia

Partner Membership No: 049365 per Ravi Bansal

Sr. Vice President (Legal) & Company Secretary

Yazdi P. Dandiwala-DIN No: 01055000 Rajan A. Dalal-DIN No: 00546264 Sohanlal K. Jain-DIN No: 02843676 Preeti Vyas-DIN No: 02352395

Managing Director DIN No: 00040951 R.K.Dalmia

Directors

For and on behalf of Board of Directors of Century Textiles and Industries Limited

Kumar Mangalam Birla-DIN No: 00012813 Rajashree Birla-DIN No: 00022995



STANDALONE CASH FLOWS STATEMENT

FOR THE YEAR ENDED 31 MARCH 2024

			(₹ in Crores)
Par	ticulars	Year Ended 31 March 2024	Year Ended 31 March 2023
Α.	CASH FLOWS FROM OPERATING ACTIVITIES		
	NET PROFIT / (LOSS) BEFORE TAX FROM CONTINUING OPERATIONS	584.95	618.33
	NET PROFIT / (LOSS) BEFORE TAX FROM DISCONTINUED OPERATIONS	(378.71)	(88.67)
	Add / (Less) :		
	Depreciation on property plant and equipments	198.42	188.27
	Depreciation on investment property	32.36	32.49
	Amortisation on intangible assets	2.24	2.04
	Impairment Provision on property plant and equipments	200.00	-
	Loss/(gain) on sale of property plant and equipments and investment properties	(0.14)	(0.81)
••••••	Allowance for credit loss	6.98	17.64
	Unrealized exchange (gain) / loss	0.80	(0.85)
••••••	Interest income on deposit and government bonds	(11.25)	(40.12)
	Profit on transfer of leasehold land	-	(134.21)
	Impairment Provision on Inventory	6.45	-
	Interest expense	119.06	89.19
•••••	Liabilities written back	(9.01)	(8.21)
•••••	Dividend on investments and mutual funds	(10.69)	(4.69)
		535.22	140.74
	Working capital adjustments		
••••••	Decrease / (increase) in inventory	(408.48)	(379.42)
	Decrease / (increase) in trade receivables	9.86	44.67
	Decrease / (increase) in other financial assets	(37.81)	35.76
•••••	Decrease / (increase) in other assets	(25.00)	(32.48)
	(Decrease) / increase in other financial liabilities	21.63	26.99
	(Decrease) / increase in trade payables	(13.91)	(102.20)
	(Decrease) / increase in provisions	(1.83)	0.55
	(Decrease) / increase in other liabilities	369.87	333.15
	Decrease / (increase) in other bank balance	4.24	(41.91)
.		(81.43)	(114.89)
	Cash flows generated from operations	660.03	555.51
	Add / (Less) :	000.00	000.01
	Direct tax paid (previous year : excluding tax on transfer of leasehold land amounting to ₹ 25.64 Crores)	(70.83)	(71.71)
•••••	NET CASH FLOWS GENERATED FROM OPERATING ACTIVITIES	589.20	483.80
В.	CASH FLOWS FROM INVESTING ACTIVITIES		
	Purchase of property plant and equipments, investment properties and intangible assets	(159.63)	(105.30)
•••••	Proceeds from sale of property plant and equipments and investment properties	6.00	3.25
	Interest received (finance income)	11.65	37.43
•••••	(Purchase) / sale of investments (net)	(288.76)	130.21
•••••	Investment in joint venture	-	(10.00)
	Proceeds from transfer of leasehold land (Previous year : net of expenses towards transfer and tax amounting to ₹ 25.64 Crores)	-	131.05
	Dividend on investments	10.69	4.69
.	Loans given to subsidiary (net)	(177.72)	(224.00)
	NET CASH FLOWS USED IN INVESTING ACTIVITIES	(597.77)	(32.67)

STANDALONE CASH FLOWS STATEMENT (Contd.)

FOR THE YEAR ENDED 31 MARCH 2024

		Year Ended	(₹ in Crores) Year Ended
Par	ticulars	31 March 2024	31 March 2023
C.	CASH FLOW FROM FINANCING ACTIVITIES		01 110101 2020
••••••	Proceeds from non current borrowings	900.00	400.00
••••••	Repayment of non current borrowings	(295.00)	(575.31)
	Net proceeds / (repayment) of short term borrowings	(31.50)	(248.27)
••••••	Treasury Shares acquired by ESOP trust	(95.00)	-
••••••	Dividend paid	(55.41)	(44.84)
	Lease liability paid	(3.21)	(4.06)
••••••	Interest paid	(110.72)	(106.34)
••••••	NET CASH FLOWS FROM / (USED IN) FINANCING ACTIVITIES	309.16	(578.82)
••••••	NET INCREASE / (DECREASE) IN CASH AND CASH EQUIVALENTS	300.59	(127.69)
••••••	Cash and cash equivalents at the beginning of the year	(110.31)	17.38
••••••	Cash and cash equivalents at the year end - (Refer note below)	190.28	(110.31)

Particulars	As at	As at
	31 March 2024	31 March 2023
Reconciliation of cash and cash equivalents as per the cash flow statement		
Cash and cash equivalents as per the above comprise of the following		
Cash and cash equivalents - (Refer note 11)	190.72	23.38
Cash credit and overdraft facilities from banks - (Refer note 18)	(0.44)	(133.69)
Balance as per cash flows statement	190.28	(110.31)

As per our report of even date **For S R B C & CO LLP** Chartered Accountants Firm Registration Number 324982E / E300003

per **Ravi Bansal** Partner Membership No: 049365 Atul K.Kedia Sr. Vice President (Legal) & Company Secretary **Snehal Shah** Chief Financial Officer

R.K.Dalmia

Managing Director

DIN No: 00040951

Mumbai : 07 May 2024

For and on behalf of Board of Directors of Century Textiles and Industries Limited Directors

Kumar Mangalam Birla-DIN No: 00012813 Rajashree Birla-DIN No: 00022995 Yazdi P. Dandiwala-DIN No: 01055000 Rajan A. Dalal-DIN No: 00546264 Sohanlal K. Jain-DIN No: 02843676 Preeti Vyas-DIN No: 02352395

NOTES TO STANDALONE FINANCIAL STATEMENTS

FOR THE YEAR ENDED 31 MARCH 2024

1. CORPORATE INFORMATION

Century Textiles & Industries Limited ("the company") (CIN. L17120MH1897PLC000163) is a limited company domiciled in India and is incorporated under the provisions of the Companies Act, applicable in India. The principal place of business of the company is located at Century Bhawan, Dr. A. B. Road, Worli, Mumbai. The Company is a public limited Company, and its shares are listed on the BSE Limited, India, and the National Stock Exchange of India Limited, India.

The Company is principally engaged in manufacturing of Textiles, Cement, Pulp and Paper and Real estate. The financial statement includes the financials statement of CTIL Employee Welfare Trust as the Company treats the same as its extension.

The financial statements were approved for issue in accordance with a resolution of the board of directors on 07 May 2024.

2A. MATERIAL ACCOUNTING POLICIES

2.1 Basis of preparation

The standalone financial statements of the company have been prepared in accordance with Indian Accounting Standards (Ind AS) notified under the Companies (Indian Accounting Standards) Rules, 2015 (as amended from time to time).

The separate financial statements have been prepared on a historical cost basis, except for the following assets and liabilities which have been measured at fair value amount:

- Derivative financial instruments,
- Certain financial assets and liabilities measured at fair value (refer accounting policy regarding financial instruments),
- Non-cash distribution liability

The financial statements are presented in INR and all values are rounded to the nearest crores (INR 00,00,000), except when otherwise indicated.

2.2 Current versus non-current classification

The Company presents assets and liabilities in the balance sheet based on current/ non-current classification. An asset is treated as current when it is:

- Expected to be realised or intended to be sold or consumed in normal operating cycle
- Held primarily for the purpose of trading
- Expected to be realised within twelve months after the reporting period, or
- Cash or cash equivalent unless restricted from being exchanged or used to settle a liability for at least twelve months after the reporting period

All other assets are classified as non-current.

A liability is current when:

- It is expected to be settled in normal operating cycle
- It is held primarily for the purpose of trading
- It is due to be settled within twelve months after the reporting period, or
- There is no unconditional right to defer the settlement of the liability for at least twelve months after the reporting period.

The Company classifies all other liabilities as noncurrent.

Deferred tax assets and liabilities are classified as noncurrent assets and liabilities. The operating cycle is the time between the acquisition of assets for processing and their realisation in cash and cash equivalents. The Company has identified twelve months as its operating cycle.

The normal operating cycle of the Company depends on signing of agreement, size of the project, phasing of the project, type of development, project complexities, approvals needed and realisation of project into cash and cash equivalents and range from 3 to 7 years. Accordingly, project related assets and liabilities have been classified into current and non-current based on operating cycle of respective projects. All other assets and liabilities have been classified into current and non-current based on a period of twelve months.

2.3 Fair value measurement

The company measures financial instruments, such as derivatives, investments etc, at fair value at each balance sheet date. Fair value is the price that would be received to sell an asset or paid to transfer a liability in an orderly transaction between market participants

Century Textiles and Industries Limited | 317



at the measurement date. The fair value measurement is based on the presumption that the transaction to sell the asset or transfer the liability takes place either:

- In the principal market for the asset or liability, or
- In the absence of a principal market, in the most advantageous market for the asset or liability

The principal or the most advantageous market must be accessible by the Company. The fair value of an asset or a liability is measured using the assumptions that market participants would use when pricing the asset or liability, assuming that market participants act in their economic best interest.

A fair value measurement of a non-financial asset takes into account a market participant's ability to generate economic benefits by using the asset in its highest and best use or by selling it to another market participant that would use the asset in its highest and best use.

The Company uses valuation techniques that are appropriate in the circumstances and for which sufficient data are available to measure fair value, maximising the use of relevant observable inputs and minimising the use of unobservable inputs.

All assets and liabilities for which fair value is measured or disclosed in the financial statements are categorised within the fair value hierarchy, described as follows, based on the lowest level input that is significant to the fair value measurement as a whole:

- Level 1 Quoted (unadjusted) market prices in active markets for identical assets or liabilities
- Level 2 Valuation techniques for which the lowest level input that is significant to the fair value measurement is directly or indirectly observable
- Level 3 Valuation techniques for which the lowest level input that is significant to the fair value measurement is unobservable.

For assets and liabilities that are recognised in the financial statements on a recurring basis, the Company determines whether transfers have occurred between levels in the hierarchy by re-assessing categorisation (based on the lowest level input that is significant to the fair value measurement as a whole) at the end of each reporting period. For the purpose of fair value disclosures, the Company has determined classes of assets and liabilities on the basis of the nature, characteristics and risks of the asset or liability and the level of the fair value hierarchy as explained above.

This note summarises accounting policy for fair value. Other fair value related disclosures are given in the relevant notes.

2.4 Revenue from contract with customer

Revenue from contracts with customers is recognised when control of the goods or services are transferred to the customer at an amount that reflects the consideration to which the Company expects to be entitled in exchange for those goods or services. The Company has generally concluded that it is the principal in its revenue arrangements, because it typically controls the goods or services before transferring them to the customer.

Sale of Goods

Revenue from sale of goods is recognised at the point in time when control of the asset is transferred to the customer, generally on delivery of the goods The Company considers whether there are other promises in the contract that are separate performance obligations to which a portion of the transaction price needs to be allocated in determining the transaction price for the sale of goods, the Company considers the effects of variable consideration, and consideration payable to the customer (if any).

Sale of real estate units

Revenue is recognized upon transfer of control of residential units or service to customers, in an amount that reflects the consideration the Company expects to receive in exchange for those residential units. The Company determines the performance obligations associated with the contract with customers at contract inception and also determine whether they satisfy the performance obligation over time or at a point in time. In case of residential units, the Company satisfies the performance obligation and recognises revenue at a point in time i.e., upon completion, receipt of occupancy certificate and transfer of control to the customers as per the agreement.

To estimate the transaction price in a contract, the Company adjusts the promised amount of consideration for the time value of money if that contract contains a significant financing component. The Company when adjusting the promised amount of consideration for a significant financing component is to recognise revenue at an amount that reflects the cash selling price of the transferred residential unit.

Variable Consideration

If the consideration in a contract includes a variable amount, the Company estimates the amount of consideration to which it will be entitled in exchange for transferring the goods to the customer. The variable consideration is estimated at contract inception and constrained until it is highly probable that a significant revenue reversal in the amount of cumulative revenue recognised will not occur when the associated uncertainty with the variable consideration is subsequently resolved. Some contracts for the sale provide customers with discounts. The discounts give rise to variable consideration.

Discounts

Discounts includes target and growth rebates, price reductions, incentives to customers or retailers. To estimate the amount of discount, the company applies accumulated experience using the most likely method. The Company determines that the estimates of discounts are not constrained based on its historical experience, business forecast and the current economic conditions. The Company then applies the requirements on constraining estimates of variable consideration and recognises a refund liability for the expected discount. No element of financing is deemed present as the sales are made with credit terms largely ranging between 7 days to 120 days.

Contract balances

Contract assets

A contract asset is the right to consideration in exchange for goods or services transferred to the customer. If the Company performs by transferring goods or services to a customer before the customer pays consideration or before payment is due, a contract asset is recognised for the earned consideration that is conditional.

Trade receivables

A receivable represents the Company's right to an amount of consideration that is unconditional (i.e., only the passage of time is required before payment of the consideration is due).

Contract liabilities

A contract liability is the obligation to transfer goods or services to a customer for which the Company has received consideration (or an amount of consideration is due) from the customer. If a customer pays consideration before the Company transfers goods or services to the customer, a contract liability is recognised when the payment is made or the payment is due (whichever is earlier). Contract liabilities are recognised as revenue when the Company performs under the contract

Refund liabilities

A refund liability is the obligation to refund some or all of the consideration received (or receivable) from the customer and is measured at the amount the Company ultimately expects it will have to return to the customer. The Company updates its estimates of refund liabilities (and the corresponding change in the transaction price) at the end of each reporting period.

2.5 Government grants

Government grants are recognised where there is reasonable assurance that the grant will be received and all attached conditions will be complied with. When the grant relates to an expense item, it is recognised as income on a systematic basis over the periods that the related costs, for which it is intended to compensate, are expensed. When the grant relates to an asset, it is recognised as income in equal amounts over the expected useful life of the related asset.

When the Company receives grants of non-monetary assets, the asset and the grant are recorded at fair value amounts and released to profit or loss over the expected useful life in a pattern of consumption of the benefit of the underlying asset i.e. by equal annual instalments.

Government grants such as sales tax incentive, export benefit schemes are recognized in the Statement of Profit and Loss as a part of other operating revenues whereas grants related to royalty, power incentives and interest subsidies are netted of from the related expense.

2.6 Taxes

Current tax

Current income tax assets and liabilities are measured at the amount expected to be recovered from or paid to the taxation authorities. The tax rates and tax laws used to compute the amount are those that are enacted or substantially enacted by the end of the reporting period.

Current income tax relating to items recognised outside profit or loss is recognised outside profit or loss (i.e in other comprehensive income). Current tax items are recognised in correlation to the underlying transaction either in OCI or directly in equity. Management periodically evaluates positions taken in the tax returns with respect to situations in which applicable tax regulations are subject to interpretation and establishes provisions where appropriate.

Deferred tax

Deferred tax is provided using the liability method on temporary differences between the tax bases of assets and liabilities and their carrying amounts for financial reporting purposes at the reporting date. Deferred tax is recognised on temporary differences between the carrying amounts of assets and liabilities in the financial statements and the corresponding tax bases used in the computation of taxable profit. Deferred tax liabilities are recognised for all taxable temporary differences. Deferred tax assets are generally recognised for all deductible temporary differences to the extent that it is probable that taxable profits will be available against which those deductible temporary differences can be utilised. Such deferred tax assets and liabilities are not recognised if the temporary difference arises from the initial recognition of assets and liabilities in a transaction that affects neither the taxable profit nor the accounting profit and does not give rise to equal taxable and deductible temporary differences.

The carrying amount of deferred tax assets is reviewed at the end of each reporting period and reduced to the extent that it is no longer probable that sufficient taxable profits will be available to allow all or part of the asset to be utilised.

Unrecognised deferred tax assets are re-assessed at each reporting date and are recognised to the extent that it has become probable that future taxable profits will allow the deferred tax asset to be recovered.

Deferred tax liabilities and assets are measured at the tax rates that are expected to apply in the period in which the liability is settled or the asset realised, based on tax rates (and tax laws) that have been enacted or substantively enacted by the end of the reporting period.

Deferred tax relating to items recognised outside profit or loss is recognised outside profit or loss (either in other comprehensive income or in equity). Deferred tax items are recognised in correlation to the underlying transaction in OCI.

The measurement of deferred tax liabilities and assets reflects the tax consequences that would follow from the manner in which the Company expects, at the end of the reporting period, to recover or settle the carrying amount of its assets and liabilities.

Current and deferred tax for the year

Current and deferred tax are recognised in profit or loss, except when they relate to items that are recognised in other comprehensive income or directly in equity, in which case, the current and deferred tax are also recognised in other comprehensive income or directly in equity respectively.

Minimum Alternate Tax (MAT)

Minimum alternate tax (MAT) paid in a year is charged to the statement of profit and loss as current tax for the year.

The deferred tax asset is recognised for MAT credit available only to the extent that it is probable that the concerned company will pay normal income tax during the specified period, i.e., the period for which MAT credit is allowed to be carried forward. In the year in which the company recognizes MAT credit as an asset, it is created by way of credit to the statement of profit

and loss as credit in current tax expense and shown as part of deferred tax asset. The company reviews the "MAT credit entitlement" asset at each reporting date and writes down the asset to the extent that it is no longer probable that it will pay normal tax during the specified period

GST paid on acquisition of assets or on incurring expenses

Expenses and assets are recognised net of the amount of GST paid, except:

- When the tax incurred on a purchase of assets or services is not recoverable from the taxation authority, in which case, the tax paid is recognized as part of the cost of acquisition of the asset or as part of the expense item, as applicable
- When receivables and payables are stated with the amount of tax included

The net amount of tax recoverable from, or payable to, the taxation authority is included as part of receivables or payables in the balance sheet.

2.7 Property, plant and equipments

Capital work in progress is stated at cost, net of accumulated impairment loss, if any. Plant and equipment is stated at cost, net of accumulated depreciation and accumulated impairment losses, if any. Such cost includes the cost of replacing part of the plant and equipment and borrowing costs for long-term construction projects if the recognition criteria are met. When significant parts of plant and equipment are required to be replaced at intervals, the Company depreciates them separately based on their specific useful lives. Likewise, when a major inspection is performed, its cost is recognised in the carrying amount of the plant and equipment as a replacement if the recognition criteria are satisfied. All other repair and maintenance costs are recognised in profit or loss as incurred.

Depreciation is recognised so as to depreciate the cost of assets (other than freehold land and properties under construction) less their residual values over their useful lives, using the straight-line method. The estimated useful lives, residual values and depreciation method are reviewed at the end of each reporting period, with the effect of any changes in estimate accounted for on a prospective basis.

Depreciation is calculated on a straight-line basis over the estimated useful lives of the assets as follows:

Asset class	Useful life
Buildings	30 years – 60 years
Plant and equipments	3 years – 25 years
Electric installations	3 years – 10 years
Furniture & fixtures	3-10 years
Office equipments	3-10 years
Vehicles	5 -10 years

The management has estimated the above useful life and the same is supported by technical expert. Which are different form useful life prescribed in Companies Act, 2013.

Refer Note 2.11 on Accounting of leases as per Ind As 116 applied from April 1, 2019 for right of use.

An item of property, plant and equipment is derecognised upon disposal or when no future economic benefits are expected to arise from the continued use of the asset. Any gain or loss arising on the disposal or retirement of an item of property, plant and equipment is determined as the difference between the sales proceeds and the carrying amount of the asset and is recognised in profit or loss.

2.8 Intangible Assets

Intangible assets with finite useful lives that are acquired separately are carried at cost less accumulated amortisation and accumulated impairment losses. Amortisation is recognised on a straight-line basis over their estimated useful lives. The estimated useful life and amortisation method are reviewed at the end of each reporting period, with the effect of any changes in estimate being accounted for on a prospective basis. Cost of software capitalised is amortised over its useful life which is estimated to be a period of five years.

2.9 Investment properties

Investment properties are properties held to earn rentals and/or for capital appreciation (including property under construction for such purposes). Investment properties are measured initially at cost,

Century Textiles and Industries Limited Integrated Annual Report 2023-24 321

including transaction costs. Subsequent to initial recognition, investment properties are stated at cost less accumulated depreciation and impairment losses, if any.

The cost includes the cost of replacing parts and borrowing costs for long-term construction projects if the recognition criteria are met. When significant parts of the investment property are required to be replaced at intervals, the company depreciates them separately based on their specific useful lives. All other repair and maintenance costs are recognised in profit or loss as incurred.

The company, based on technical assessment made by management, depreciates the building over estimated useful lives of 40 years. The management believes that these estimated useful lives are realistic and reflect fair approximation of the period over which the assets are likely to be used.

Though the Company measures investment property using cost based measurement, the fair value of investment property is disclosed in notes. Fair value are determined based on an annual evaluation performed by an accredited external independent valuer.

2.10 Non-current assets held for sale / distribution to owners and discontinued operations

The Company classifies non-current assets and disposal company as held for sale/distribution if their carrying amounts will be recovered principally through a sale/distribution rather than through continuing use. Actions required to complete the sale/distribution should indicate that it is unlikely that significant changes to the sale will be made or that the decision to sell will be withdrawn. Management must be committed to the sale/distribution expected within one year from the date of classification.

For these purposes, sale transactions include exchanges of non-current assets for other non-current assets when the exchange has commercial substance. The criteria for held for sale/distribution classification is regarded met only when the assets or disposal company is available for immediate sale/distribution in its present condition, subject only to terms that are usual and customary for sales/distribution of such assets (or disposal company), its sale/distribution is highly probable; and it will genuinely be sold, not abandoned. The Company treats sale/distribution of the asset or disposal company to be highly probable when:

- The appropriate level of management is committed to a plan to sell the asset (or disposal company),
- An active programme to locate a buyer and complete the plan has been initiated (if applicable),
- The asset (or disposal company) is being actively marketed for sale at a price that is reasonable in relation to its current fair value,
- The sale is expected to qualify for recognition as a completed sale within one year from the date of classification and
- Actions required to complete the plan indicate that it is unlikely that significant changes to the plan will be made or that the plan will be withdrawn.

Non-current assets held for sale/ for distribution to owners and disposal company are measured at the lower of their carrying amount and the fair value less costs to sell/ distribute. Assets and liabilities classified as held for sale/distribution are presented separately in the balance sheet.

Property, plant and equipment and intangible assets once classified as held for sale/distribution are not depreciated or amortised.

A disposal company qualifies as discontinued operation if it is a component of an entity that either has been disposed of, or is classified as held for sale, and:

- Represents a separate major line of business or geographical area of operations,
- Is part of a single co-ordinated plan to dispose of a separate major line of business or geographical area of operations.

Discontinued operations are excluded from the results of continuing operations and are presented as a single amount as profit or loss after tax from discontinued operations in the statement of profit and loss.

Additional disclosures are provided in Note 35. All other notes to the financial statements mainly include



amounts for continuing operations, unless otherwise mentioned.

2.11 Leases

At inception of contract, the Company assesses whether the Contract is, or contains, a lease. A contract is, or contains, a lease if the contract conveys the right to control the use of an identified asset for a period of time in exchange for consideration. At inception or on reassessment of a contract that contains a lease component, the Company allocates consideration in the contract to each lease component on the basis of their relative standalone price.

As a lessee

i) Right-of-use assets

The Company recognises right-of-use assets at the commencement date of the lease. Rightof-use assets are measured at cost, less any accumulated depreciation and impairment losses, and adjusted for any remeasurement of lease liabilities. The cost of right-of-use assets includes the amount of lease liabilities recognised, initial direct costs incurred, lease payments made at or before the commencement date less any lease incentives received and estimate of costs to dismantle. Right-of-use assets are depreciated on a straight-line basis over the shorter of the lease term and the estimated useful lives of the assets.

The Company presents right-to-use assets within the same line item as that within which the corresponding underlying assets would be presented if they were owned by the Company.

ii) Lease liabilities

At the commencement date of the lease, the Company recognises lease liabilities measured at the present value of lease payments to be made over the lease term. In calculating the present value of lease payments, the Company generally uses its incremental borrowing rate at the lease commencement date if the discount rate implicit in the lease is not readily determinable. After the commencement date, the amount of lease liabilities is increased to reflect the accretion of interest and reduced for the lease payments made. The carrying amount is remeasured when there is a change in future lease payments arising from a change in index or rate. In addition, the carrying amount of lease liabilities is remeasured if there is a modification, a change in the lease term, a change in the lease payments or a change in the assessment of an option to purchase the underlying asset.

The Company presents lease liabilities under financial liabilities in the Balance Sheet.

Short term leases and leases of low value of assets

The Company applies the short-term lease recognition exemption to its short-term leases. It also applies the lease of low-value assets recognition exemption that are considered to be low value. Lease payments on short-term leases and leases of low value assets are recognised as expense on a straight-line basis over the lease term.

As a lessor

Leases in which the Company does not transfer substantially all the risks and rewards of ownership of an asset are classified as operating leases. Rental income from operating lease is recognised on a straight-line basis over the term of the relevant lease. Initial direct costs incurred in negotiating and arranging an operating lease are added to the carrying amount of the leased asset and recognised over the lease term on the same basis as rental income. Contingent rents are recognised as revenue in the period in which they are earned.

Leases are classified as finance leases when substantially all of the risks and rewards of ownership transfer from the Company to the lessee. Amounts due from lessees under finance leases are recorded as receivables at the Company's net investment in the leases. Finance lease income is allocated to accounting periods so as to reflect a constant periodic rate of return on the net investment outstanding in respect of the lease.

Century Textiles and Industries Limited Integrated Annual Report 2023-24 323

2.12 Borrowing costs

Borrowing costs directly attributable to the acquisition, construction or production of an asset that necessarily takes a substantial period of time to get ready for its intended use or sale are capitalised as part of the cost of the asset. Borrowing cost also includes exchange differences to the extent regarded as an adjustment to the borrowing costs.

2.13 Inventories

Inventories are valued at the lower of cost and net realisable value.

Costs incurred in bringing each product to its present location and condition are accounted for as follows:

- Raw materials: cost includes cost of purchase and other costs incurred in bringing the inventories to their present location and condition. Cost is determined on weighted average cost basis.
- Finished goods and work in progress: cost includes cost of direct materials and labour and a proportion of manufacturing overheads based on the normal operating capacity, but excluding borrowing costs. Cost is determined on weighted average cost basis.
- Traded goods: cost includes cost of purchase and other costs incurred in bringing the inventories to their present location and condition. Cost is determined on weighted average basis.

Net realisable value is the estimated selling price in the ordinary course of business, less estimated costs of completion and the estimated costs necessary to make the sale.

2.14 Impairment of non-financial assets

The Company assesses, at each reporting date, whether there is an indication that an asset may be impaired. If any indication exists, or when annual impairment testing for an asset is required, the Company estimates the asset's recoverable amount. An asset's recoverable amount is the higher of an asset's or cash-generating units (CGU) fair value less costs of disposal and its value in use. Recoverable amount is determined for an individual asset, unless the asset does not generate cash inflows that are largely independent of those from other assets or company of assets. When the carrying amount of an asset or CGU exceeds its recoverable amount, the asset is considered impaired and is written down to its recoverable amount.

In assessing value in use, the estimated future cash flows are discounted to their present value using a pre-tax discount rate that reflects current market assessments of the time value of money and the risks specific to the asset. In determining fair value less costs of disposal, recent market transactions are taken into account. If no such transactions can be identified, an appropriate valuation model is used. These calculations are corroborated by valuation multiples, quoted share prices for publicly traded companies or other available fair value indicators.

The Company bases its impairment calculation on detailed budgets and forecast calculations, which are prepared separately for each of the Company's CGUs to which the individual assets are allocated. These budgets and forecast calculations generally cover a period of five years. For longer periods, a longterm growth rate is calculated and applied to project future cash flows after the fifth year. To estimate cash flow projections beyond periods covered by the most recent budgets/forecasts, the Company extrapolates cash flow projections in the budget using a steady or declining growth rate for subsequent years, unless an increasing rate can be justified. In any case, this growth rate does not exceed the long-term average growth rate for the products, industries, or country or countries in which the entity operates, or for the market in which the asset is used.

Impairment loss of continuing operations, including impairment on inventories is recognised in the statement of profit and loss.

2.15 Provisions

Provisions are recognised when the company has a present obligation (legal or constructive) as a result of a past event, it is probable that the company will be required to settle the obligation, and a reliable estimate can be made of the amount of the obligation.

The amount recognised as a provision is the best estimate of the consideration required to settle the

present obligation at the end of the reporting period, taking into account the risks and uncertainties surrounding the obligation. When a provision is measured using the cash flows estimated to settle the present obligation, its carrying amount is the present value of those cash flows (when the effect of the time value of money is material).

When some or all of the economic benefits required to settle a provision are expected to be recovered from a third party, a receivable is recognised as an asset if it is virtually certain that reimbursement will be received and the amount of the receivable can be measured reliably.

Onerous contracts

If the Company has a contract that is onerous, the present obligation under the contract is recognised and measured as a provision. However, before a separate provision for an onerous contract is established, the Company recognises any impairment loss that has occurred on assets dedicated to that contract.

An onerous contract is a contract under which the unavoidable costs (i.e., the costs that the Company cannot avoid because it has the contract) of meeting the obligations under the contract exceed the economic benefits expected to be received under it. The unavoidable costs under a contract reflect the least net cost of exiting from the contract, which is the lower of the cost of fulfilling it and any compensation or penalties arising from failure to fulfil it

2.16 Cash and cash equivalents

Cash and cash equivalent in the balance sheet comprise cash at banks and on hand and short-term deposits with an original maturity of three months or less, which are subject to an insignificant risk of changes in value.

For the purpose of the statement of cash flows, cash and cash equivalents consist of cash and short-term deposits, as defined above, net of outstanding bank overdrafts as they are considered an integral part of the Company's cash management.

2.17 Employee Benefits

Defined Contribution plans

For certain employees of the Company, employee benefit in the form of Provident fund, Employees State Insurance Contribution and Labour Welfare fund are defined contribution plans. The Company has no obligation, other than the contribution payable to the respective fund. The Company recognizes contribution payable to the provident fund scheme as an expense, when an employee renders the related service. If the contribution payable to the scheme for service received before the balance sheet date exceeds the contribution already paid, the deficit payable to the scheme is recognized as a liability after deducting the contribution already paid. If the contribution already paid exceeds the contribution due for services received before the balance sheet date, then excess is recognized as an asset to the extent that the prepayment will lead to, for example, a reduction in future payment or a cash refund.

Defined benefit plans

The Company provides for retirement benefit in the form of gratuity. The Company's liability towards this benefit is determined on the basis of actuarial valuation using Projected Unit Credit Method at the date of balance sheet.

In respect of certain employees, provident fund contributions are made to a trust administered by the Company. Periodic contributions to the Fund are charged to the Statement of profit and loss. The Company has an obligation to make good the shortfall, if any, between the return from the investment of the trust and interest rate notified by the Government of India. Such shortfall is recognized in the Statement of profit and loss. The Company's liability is determined on the basis of an actuarial valuation using the projected unit credit method.

Remeasurement, comprising of actuarial gains and losses, the effect of the asset ceiling, excluding amounts included in net interest on the net defined benefit liability and the return on plan assets (excluding

amounts included in net interest on the net defined benefit liability), are recognised immediately in the balance sheet with a corresponding debit or credit to retained earnings through OCI in the period in which they occur. Remeasurement is not reclassified to profit or loss in subsequent periods.

Past service costs are recognised in profit or loss on the earlier of:

- The date of the plan amendment or curtailment and
- The date that the Company recognises related restructuring costs

Net interest is calculated by applying the discount rate to the net defined benefit liability or asset. The Company recognises the following changes in the net defined benefit obligation as an expense in statement of profit and loss:

- Service costs comprising current service costs, past-service costs, gains and losses on curtailments and non-routine settlements; and
- Net interest expense or income

Compensated absences

Accumulated leave, which is expected to be utilized within the next 12 months, is treated as short-term employee benefit and this is shown under current provision in the Balance Sheet. The Company measures the expected cost of such absences as the additional amount that it expects to pay as a result of the unused entitlement that has accumulated at the reporting date.

The Company treats accumulated leave expected to be carried forward beyond twelve months, as long-term employee benefit for measurement purposes and this is shown under long term provisions in the Balance Sheet. Such long-term compensated absences are provided for based on the actuarial valuation using the projected unit credit method at the year-end. Actuarial gains/losses are immediately taken to the Statement of Profit and Loss and are not deferred. The Company presents the leave as a current liability in the balance sheet, to the extent it does not have an unconditional right to defer its settlement for 12 months after the reporting date. Where the Company has the unconditional legal and contractual right to defer the settlement for a period beyond 12 months, the same is presented as non-current liability.

2.18 Research and Development

Research expenditure, including overheads, on research and development, is charged as an expense in the year in which incurred.

2.19 Employee Share-Based Payments

Equity-settled Transactions Equity-settled sharebased payments to employees are measured by reference to the fair value of the equity instruments at the grant date using Black-Scholes Model and Binomial Model. The fair value, determined at the grant date of the equity settled share-based payments, is charged to Standalone Statement of Profit and Loss or recognised as investments in subsidiary, if ESOP granted to employees of subsidiary Company on a systematic basis over the vesting period of the option, based on the Company's estimate of equity instruments that will eventually vest, with a corresponding increase in other equity

In case of forfeiture/lapse stock option, which is not vested, amortised portion is reversed by credit to employee compensation expense. In a situation where the stock option expires unexercised, the related balance standing to the credit of the Employee Stock Options Outstanding Account is transferred within other equity. Cash-settled Transactions The cost of cash-settled transactions is measured initially at fair value at the grant date using a Black-Scholes Merton Formula. This fair value is expensed over the period until the vesting date with recognition of a corresponding liability. The liability is re-measured to fair value at each reporting date up to, and including the settlement date, with changes in fair value recognised in employee benefits expense.

2.20 Treasury Shares

The Company has created an Employee Benefit Trust (EBT) for providing share-based payment to its employees. The Company uses EBT as a vehicle for distributing shares to employees under the Employee Stock Option Scheme. The EBT purchase shares of

the Company from the market, for giving shares to employees. The Company treats EBT as its extension and shares held by EBT are treated as treasury shares. Own equity instruments that are re-acquired (treasury shares) are recognised at cost and deducted from other equity. No gain or loss is recognised in the Standalone statement of profit and loss on the purchase, sale, issue or cancellation of the Company's own equity instruments. Share options whenever exercised, would be settled from such treasury shares.

2.21 Foreign currencies

The Company's financial statements are presented in INR, which is also the Company's functional currency.

Transactions in foreign currencies are initially recorded by the Company at INR spot rate at the date, the transaction first qualifies for recognition. Monetary assets and liabilities denominated in foreign currencies are translated at the functional currency spot rates of exchange at the reporting date.

Exchange differences arising on settlement or translation of monetary items are recognised in profit or loss.

Non-monetary items that are measured in terms of historical cost in a foreign currency are translated using the exchange rates at the dates of the initial transactions.

2.20 Financial instruments

A financial instrument is any contract that gives rise to a financial asset of one entity and a financial liability or equity instrument of another entity.

Financial assets

Initial recognition and measurement

All financial assets are recognised initially at fair value plus, in the case of financial assets not recorded at fair value through profit or loss, transaction costs that are attributable to the acquisition of the financial asset.

Subsequent measurement

For purposes of subsequent measurement, financial assets are classified in four categories:

- Financial Assets at amortised cost
- Financial Assets at fair value through other comprehensive income (FVTOCI)
- Financial Assets including derivatives and equity instruments at fair value through profit or loss (FVTPL)
- Equity instruments measured at fair value through other comprehensive income (FVTOCI)

Debt instruments at amortised cost

A 'debt instrument' is measured at the amortised cost if both the following conditions are met:

- The asset is held within a business model whose objective is to hold assets for collecting contractual cash flows, and
- b) Contractual terms of the asset give rise on specified dates to cash flows that are solely payments of principal and interest (SPPI) on the principal amount outstanding.

After initial measurement, such financial assets are subsequently measured at amortised cost using the effective interest rate (EIR) method. Amortised cost is calculated by taking into account any discount or premium on acquisition and fees or costs that are an integral part of the EIR. The EIR amortisation is included in other income in the profit or loss. The losses arising from impairment are recognised in the profit or loss. This category generally applies to trade and other receivables, loans and other financial assets.

Equity investments

All equity investments in scope of Ind AS 109 are measured at fair value. For all equity instruments, the Company may make an irrevocable election to present in other comprehensive income subsequent changes in the fair value all fair value changes on the instrument, excluding dividends, are recognized in the OCI. There is no recycling of the amounts from OCI to P&L, even on sale of investment. However, the Company may transfer the cumulative gain or loss within equity. The Company has made such election on an instrumentby-instrument basis. The classification is made on initial recognition and is irrevocable.

Derecognition

A financial asset (or, where applicable, a part of a financial asset or part of a company of similar financial assets) is primarily derecognised when:

- The rights to receive cash flows from the asset have expired or
- The Company has transferred its rights to receive cash flows from the asset or has assumed an obligation to pay the received cash flows in full without material delay to a third party under a 'pass-through' arrangement; and either (a) the Company has transferred substantially all the risks and rewards of the asset, or (b) the Company has neither transferred nor retained substantially all the risks and rewards of the asset, but has transferred control of the asset.

When the Company has transferred its rights to receive cash flows from an asset or has entered into a pass-through arrangement, it evaluates if and to what extent it has retained the risks and rewards of ownership. When it has neither transferred nor retained substantially all of the risks and rewards of the asset, nor transferred control of the asset, the Company continues to recognise the transferred asset to the extent of the Company's continuing involvement. In that case, the Company also recognises an associated liability. The transferred asset and the associated liability are measured on a basis that reflects the rights and obligations that the Company has retained.

Continuing involvement that takes the form of a guarantee over the transferred asset is measured at the lower of the original carrying amount of the asset and the maximum amount of consideration that the Company could be required to repay.

Impairment of financial assets

In accordance with Ind AS 109, the Company applies expected credit loss (ECL) model for measurement and recognition of impairment loss on the following financial assets and credit risk exposure:

 Financial assets that are debt instruments, and are measured at amortised cost e.g., loans, debt securities, deposits, trade receivables and bank balance

- b) Financial assets that are equity instruments and are measured as at FVTOCI
- c) Lease receivables under Ind AS 116
- Trade receivables or any contractual right to receive cash or another financial asset that result from transactions that are within the scope of Ind AS 115

The Company follows 'simplified approach' for recognition of impairment loss allowance on:

- Trade receivables
- All lease receivables resulting from transactions within the scope of Ind AS 116

The application of simplified approach does not require the Company to track changes in credit risk. Rather, it recognises impairment loss allowance based on lifetime ECLs at each reporting date, right from its initial recognition.

For recognition of impairment loss on other financial assets and risk exposure, the company determines that whether there has been a significant increase in the credit risk since initial recognition. If credit risk has not increased significantly, 12-month ECL is used to provide for impairment loss. However, if credit risk has increased significantly, lifetime ECL is used. If, in a subsequent period, credit quality of the instrument improves such that there is no longer a significant increase in credit risk since initial recognition, then the entity reverts to recognising impairment loss allowance based on 12-month ECL.

Lifetime ECL are the expected credit losses resulting from all possible default events over the expected life of a financial instrument. The 12-month ECL is a portion of the lifetime ECL which results from default events that are possible within 12 months after the reporting date.

ECL is the difference between all contractual cash flows that are due to the company in accordance with the contract and all the cash flows that the entity expects to receive (i.e., all cash shortfalls), discounted at the original EIR. When estimating the cash flows, an entity is required to consider:

All contractual terms of the financial instrument (including prepayment, extension, call and similar options) over the expected life of the financial

instrument. However, in rare cases when the expected life of the financial instrument cannot be estimated reliably, then the entity is required to use the remaining contractual term of the financial instrument

• Cash flows from the sale of collateral held or other credit enhancements that are integral to the contractual terms

As a practical expedient, the Company uses a provision matrix to determine impairment loss allowance on portfolio of its trade receivables. The provision matrix is based on its historically observed default rates over the expected life of the trade receivables and is adjusted for forward-looking estimates. At every reporting date, the historical observed default rates are updated and changes in the forward-looking estimates are analysed.

ECL impairment loss allowance (or reversal) recognized during the period is recognized as income/ expense in the statement of profit and loss (P&L). This amount is reflected under the head 'other expenses' in the P&L. The balance sheet presentation for various financial instruments is described below:

- Financial assets measured as at amortised cost, contractual revenue receivables and lease receivables: ECL is presented as an allowance, i.e., as an integral part of the measurement of those assets in the balance sheet. The allowance reduces the net carrying amount. Until the asset meets write-off criteria, the Company does not reduce impairment allowance from the gross carrying amount.
- Loan commitments and financial guarantee contracts: ECL is presented as a provision in the balance sheet, i.e. as a liability.
- Equity instruments measured at FVTOCI: Since financial assets are already reflected at fair value, impairment allowance is not further reduced from its value. Rather, ECL amount is presented as 'accumulated impairment amount' in the OCI.

For assessing increase in credit risk and impairment loss, the Company combines financial instruments on the basis of shared credit risk characteristics with the objective of facilitating an analysis that is designed to enable significant increases in credit risk to be identified on a timely basis.

The Company does not have any purchased or originated credit-impaired (POCI) financial assets, i.e., financial assets which are credit impaired on purchase/ origination.

Financial liabilities

Initial recognition and measurement

Financial liabilities are classified, at initial recognition, as financial liabilities at fair value through profit or loss, loans and borrowings, payables, or as derivatives designated as hedging instruments in an effective hedge, as appropriate.

All financial liabilities are recognised initially at fair value and, in the case of loans and borrowings and payables, net of directly attributable transaction costs.

The Company's financial liabilities include trade and other payables, loans and borrowings including bank overdrafts, financial guarantee contracts and derivative financial instruments.

Subsequent measurement

The measurement of financial liabilities depends on their classification, as described below:

Financial liabilities at fair value through profit or loss

Gains or losses on liabilities held for trading are recognised in the profit or loss. The Company has not designated any financial liability as at fair value through profit and loss.

Loans and borrowings

This is the category most relevant to the Company. After initial recognition, interest-bearing loans and borrowings are subsequently measured at amortised cost using the EIR method. Gains and losses are recognised in profit or loss when the liabilities are derecognised as well as through the EIR amortisation process.

Amortised cost is calculated by taking into account any discount or premium on acquisition and fees or costs that are an integral part of the EIR. The EIR amortisation is included as finance costs in the statement of profit and loss.

Century Textiles and Industries Limited Integrated Annual Report 2023-24 329

Derecognition

A financial liability is derecognised when the obligation under the liability is discharged or cancelled or expires. When an existing financial liability is replaced by another from the same lender on substantially different terms, or the terms of an existing liability are substantially modified, such an exchange or modification is treated as the derecognition of the original liability and the recognition of a new liability. The difference in the respective carrying amounts is recognised in the statement of profit or loss.

Offsetting of financial instruments

Financial assets and financial liabilities are offset and the net amount is reported in the balance sheet if there is a currently enforceable legal right to offset the recognised amounts and there is an intention to settle on a net basis, to realise the assets and settle the liabilities simultaneously.

Derivative financial instruments:

The Company uses derivative financial instruments, such as forward currency contracts, interest rate swaps to manage its foreign currency risks and interest rate risks respectively.

These derivative instruments are designated as cash flow, fair value or net investment hedges and are entered into for period consistent with currency. Such derivative financial instruments are initially recognised at fair value on the date on which a derivative contract is entered into and are subsequently re-measured at fair value. Derivatives are carried as financial assets when the fair value is positive and as financial liabilities when the fair value is negative. Any gains or losses arising from changes in the fair value of derivatives are recognised in the Statement of profit and loss except for the effective portion of cash flow hedges, which is recognised in OCI and later reclassified to profit or loss when the hedge item affects profit or loss.

For the purpose of hedge accounting, hedges are classified as:

 Cash flow hedges when hedging the exposure to variability in cash flows that is either attributable to a particular risk associated with a recognised asset or liability or a highly probable forecast transaction or the foreign currency risk in an unrecognised firm commitment

At the inception of a hedge relationship, the Company formally designates and documents the hedge relationship to which the Company wishes to apply hedge accounting and the risk management objective and strategy for undertaking the hedge. The documentation includes the Company's risk management objective and strategy for undertaking hedge, the hedging/ economic relationship, the hedged item or transaction, the nature of the risk being hedged, hedge ratio and how the entity will assess the effectiveness of changes in the hedging instrument's fair value in offsetting the exposure to changes in the hedged item's fair value or cash flows attributable to the hedged risk. Such hedges are expected to be highly effective in achieving offsetting changes in fair value or cash flows and are assessed on an ongoing basis to determine that they actually have been highly effective throughout the financial reporting periods for which they were designated.

Cash flow hedges

The effective portion of the gain or loss on the hedging instrument is recognised in OCI in the cash flow hedge reserve, while any ineffective portion is recognised immediately in the statement of profit and loss.

The Company uses forward currency contracts as hedges of its exposure to foreign currency risk in forecast transactions and firm commitments. The ineffective portion relating to foreign currency contracts is recognised in finance costs.

Amounts recognised as OCI are transferred to profit or loss when the hedged transaction affects profit or loss, such as when the hedged financial income or financial expense is recognised or when a forecast sale occurs.

If the hedging instrument expires or is sold, terminated or exercised without replacement or rollover (as part of the hedging strategy), or if its designation as a hedge is revoked, or when the hedge no longer meets the criteria for hedge accounting, any cumulative gain or loss previously recognised in OCI remains separately in equity until the forecast transaction occurs or the foreign currency firm commitment is met.



2.21 Investment in Subsidiary

The Company's investment in its subsidiaries are carried at cost.

2.22 Earnings Per Share:

Basic Earnings per share (EPS) amounts are calculated by dividing the profit for the year attributable to equity holders by the weighted average number of equity shares outstanding during the year.

Diluted EPS amounts are calculated by dividing the profit attributable to equity holders adjusted for the effects of potential equity shares by the weighted average number of equity shares outstanding during the year plus the weighted average number of equity shares that would be issued on conversion of all the dilutive potential equity shares into equity shares.

2.23 Cash dividend and non-cash distribution to equity holders

The Company recognises a liability to make cash or non-cash distributions to equity holders when the distribution is authorised and the distribution is no longer at the discretion of the Company. As per the corporate laws, a distribution is authorised when it is approved by the shareholders. A corresponding amount is recognised directly in equity.

Non-cash distributions are measured at the fair value of the assets to be distributed with fair value remeasurement recognised directly in equity.

Upon distribution of non-cash assets, any difference between the carrying amount of the liability and the carrying amount of the assets distributed is recognised in the statement of profit and loss.

2.24 Contingent liabilities

A contingent liability is a possible obligation that arises from past events whose existence will be confirmed by the occurrence or non-occurrence of one or more uncertain future events beyond the control of the company or a present obligation that is not recognized because it is not probable that an outflow of resources will be required to settle the obligation. A contingent liability also arises in extremely rare cases where there is a liability that cannot be recognized because it cannot be measured reliably. The company does not recognize a contingent liability but discloses its existence in the financial statements.

2B. SIGNIFICANT ACCOUNTING JUDGEMENTS, ESTIMATES AND ASSUMPTIONS

The preparation of the Company's separate financial statements requires management to make judgements, estimates and assumptions that affect the reported amounts of revenues, expenses, assets and liabilities, and the accompanying disclosures, and the disclosure of contingent liabilities. Uncertainty about these assumptions and estimates could result in outcomes that require a material adjustment to the carrying amount of assets or liabilities affected in future periods. Difference between actual results and estimates are recognised in the periods in which the results are known / materialised.

Estimates and assumptions:

The key assumptions concerning the future and other key sources of estimation uncertainty at the reporting date, that have a significant risk of causing a material adjustment to the carrying amounts of assets and liabilities within the next financial year, are described below. The Company has based its assumptions and estimates on parameters available when the financial statements were prepared. Existing circumstances and assumptions about future developments, however, may change due to market changes or circumstances arising that are beyond the control of the Company. Such changes are reflected in the assumptions when they occur.

a) Employee benefit plans

The Company's obligation on account of gratuity and compensated absences is determined based on actuarial valuations. An actuarial valuation involves making various assumptions that may differ from actual developments in the future. These include the determination of the discount rate, future salary increases and mortality rates. Due to the complexities involved in the valuation and its long-term nature, these liabilities are highly sensitive to changes in these assumptions. All assumptions are reviewed at each reporting date.

The parameter most subject to change is the discount rate. In determining the appropriate discount rate, the management considers the interest rates of government bonds in currencies consistent with the currencies of the post-employment benefit obligation.

The mortality rate is based on publicly available mortality tables. Those mortality tables tend to change only at interval in response to demographic changes. Future salary increases and gratuity increases are based on expected future inflation rates.

Further details about gratuity obligations are given in Note 36.

b) Fair value measurement of financial instruments

When the fair values of financial assets and financial liabilities recorded in the balance sheet cannot be measured based on quoted prices in active markets, their fair value is measured using valuation techniques including the DCF model. The inputs to these models are taken from observable markets where possible, but where this is not feasible, a degree of judgement is required in establishing fair values. Judgements include considerations of inputs such as liquidity risk, credit risk and volatility. Changes in assumptions about these factors could affect the reported fair value of financial instruments. See Note 43 and 44 for further disclosures.

c) Useful Lives of Property, Plant & Equipment:

The Company uses its technical expertise along with historical and industry trends for determining the economic life of an asset/ component of an asset. The useful lives are reviewed by management periodically and revised, if appropriate. In case of a revision, the unamortised depreciable amount is charged over the remaining useful life of the assets

2C. NEW AND AMENDED STANDARDS

(i) Definition of Accounting Estimates Amendments to Ind AS 8

The amendments clarify the distinction between changes in accounting estimates, changes

in accounting policies and the correction of errors. It has also been clarified how entities use measurement techniques and inputs to develop accounting estimates.

The amendments had no impact on the Company's standalone financial statements.

(ii) Disclosure of Accounting Policies - Amendments to Ind AS 1

The amendments aim to help entities provide accounting policy disclosures that are more useful by replacing the requirement for entities to disclose their 'significant' accounting policies with a requirement to disclose their 'material' accounting policies and adding guidance on how entities apply the concept of materiality in making decisions about accounting policy disclosures.

The amendments have had an impact on the Company's disclosures of accounting policies, but not on the measurement, recognition or presentation of any items in the Company's financial statements.

(iii) Deferred Tax related to Assets and Liabilities arising from a Single Transaction - Amendments to Ind AS 12

The amendments narrow the scope of the initial recognition exception under Ind AS 12, so that it no longer applies to transactions that give rise to equal taxable and deductible temporary differences such as leases.

The Company previously recognised for deferred tax on leases on a net basis. As a result of these amendments, the Company has recognised a separate deferred tax asset in relation to its lease liabilities and a deferred tax liability in relation to its right-of-use assets. Since, these balances qualify for offset as per the requirements of paragraph 74 of Ind AS 12, there is no impact in the balance sheet. There was also no impact on the opening retained earnings as at 1 April 2022.

Apart from these, consequential amendments and editorials have been made to other Ind AS like Ind AS 101, Ind AS 102, Ind AS 103, Ind AS 107, Ind AS 109, Ind AS 115 and Ind AS 34.

L	က
L	ш
l	
L	0
L	Z
L	_

E
_
Ξ
5
~
<u> </u>
σ
ш
Δ
-
2
z
4
_
Δ.
Υ,
Ĥ
È
ш
Δ
0
Ē
Ξ
đ
-

	Land -	Buildings	Plant and	Office	Furniture	Vehicles	Electric	Later F
	Freehold		equipments	equipments	and fixtures		installations	10141
I. GROSS BLOCK								
Balance as at 1 April 2022	336.77	641.44	5,491.05	11.89	38.55	7.70	129.08	6,656.48
Additions	1	1.89	93.13	0.95	1.41	1.94	8.65	107.97
Disposals	(0.02)	(0.14)	(31.10)	(1.1.1)	(1.08)	(1.28)	(0.83)	(35.56)
Balance as at 31 March 2023	336.75	643.19	5,553.08	11.73	38.88	8.36	136.90	6,728.89
Additions	-	16.34	162.71	4.07	19.55	2.42	1.78	206.87
Additions - Discontinued Operations			-	-				
(Refer Note No 35)	I	I	43.48	I	I	0.20	70.07	44.65
Disposals	(0.04)	(3.33)	(12.61)	1	(5.43)	(1.16)	(0.62)	(23.19)
Disposals - Discontinued Operations						2		
(Refer Note No 35)	I	I	(3.93)	(60.0)	1	(0.20)	(0.04)	(4.26)
Transfer to Assets Classified Held for								
Sale	I	I	(267.11)	I	I	I	I	(267.11)
Balance as at 31 March 2024	336.71	656.20	5,475.62	15.71	53.00	9.62	138.99	6,685.85
II. ACCUMULATED DEPRECIATION AND								
IMPAIRMENT								
Balance as at 1 April 2022	0.80	301.38	3,042.39	10.25	31.07	5.86	117.99	3,509.74
Depreciation expense for the year	I	17.31	163.10	0.42	1.35	0.57	1.95	184.70
Disposal of assets	1	(0.13)	(21.98)	(0.91)	(70.0)	(96.0)	(0.49)	(25.44)
Balance as at 31 March 2023	0.80	318.56	3,183.51	9.76	31.45	5.47	119.45	3,669.00
Depreciation expense for the year	1	13.26	146.52	0.60	0.94	0.70	2.44	164.46
Depreciation - Discontinued Operations								
(Refer Note No 35)	I	4.23	26.49	0.12	0.21	0.12	0.22	31.39
Impairment (Refer Note No 35)	1	82.29	111.18	0.33	0.68	-	3.11	197.59
Transfer to Assets Classified Held for								
Sale	I	I	(216.51)	I	I	I	I	(216.51)
Disposal of assets	1	(2.53)	(96.6)	1	(4.92)	(0.88)	(0.57)	(18.86)
Disposal of assets - Discontinued								
Operations (Refer Note No 35)	I	I	(3.74)	(0.08)	I	(0.01)	(0.04)	(3.87)
Balance as at 31 March 2024	0.80	415.81	3,237.49	10.73	28.36	5.40	124.61	3,823.20
NET BLOCK								
Balance as at 31 March 2023	335.95	324.63	2,369.57	1.97	7.43	2.89	17.45	3,059.89
Balance as at 31 March 2024	335.91	240.39	2,238.13	4.98	24.64	4.22	14.38	2,862.65

NOTE 3 (Continued)

B. Right of use assets

		(₹ in Crores)	
Description	Land	Building	Total
COST			
Balance as on 1 April 2022	58.08	17.75	75.83
Additions	-	3.02	3.02
Disposals	(25.66)	(4.98)	(30.64)
Balance as at 31 March 2023	32.42	15.79	48.21
Additions	-	-	-
Disposals	-	(1.68)	(1.68)
Balance as at 31 March 2024	32.42	14.11	46.53
ACCUMULATED DEPRECIATION			
Balance as on 1 April 2022	10.49	6.72	17.21
Depreciation expense for the year	1.16	2.41	3.57
Disposal of assets	(3.18)	(4.98)	(8.16)
Balance as at 31 March 2023	8.47	4.15	12.62
Depreciation expense for the year	0.80	1.68	2.48
Depreciation - Discontinued Operations (Refer Note No 35)	0.09	-	0.09
Disposal of assets	-	(1.67)	(1.67)
Balance as at 31 March 2024	9.36	4.16	13.52
NET BLOCK			
Balance as at 31 March 2023	23.95	11.64	35.58
Balance as at 31 March 2024	23.06	9.95	33.01

C. Net book value

		(₹ in Crores)
Particulars	As at	As at
Particulars	31 March 2024	31 March 2023
Owned assets	2,862.65	3,059.89
Right-of-use assets	33.01	35.58
Total	2,895.66	3,095.47

Notes:

- (i) During the year ended 31 March 2024 and 31 March 2023, no impairment indicators existed for any of its Cash Generating Unit (CGU) relating to continuing operations and accordingly no provision for impairment has been recognised for continuing operations. The recoverable amount based on value in use was determined at each CGU level for continuing operations. However the Company has recognised the impairment provision on property, plant and equipments of discontinued operations (Refer Note No 35).
- (ii) Capitalised borrowing cost : No borrowing costs are capitalised on property, plant and equipments under construction (31 March, 2023-Nil).

(iii) Title deeds

- (a) All title deeds of immovable properties included in property, plant and equipments are held in the name of the Company as at 31st March 2024.
- (b) Refer note 14 and note 18 for details of pledge and securities.



(₹ in Crores)

NOTES TO STANDALONE FINANCIAL STATEMENTS FOR THE YEAR ENDED 31 MARCH 2024

NOTE 3A CAPITAL WORK IN PROGRESS (CWIP)

	(₹ in Croi			
Particulars	As at 31 March 2024	As at 31 March 2023		
Opening balances	187.07	173.75		
Add: Additions during the year	117.38	118.69		
Less: capitalisation / deduction during the year	(249.38)	(105.37)		
Closing balances	55.07	187.07		

(i) Ageing schedule

	Amount in CWIP for a period of					
Particulars	Less than 1 year	1-2 years	2-3 years	More than 3 years	Total	
As at 31 March 2024						
Projects in progress	39.18	14.43	0.97	0.49	55.07	
Projects temporarily suspended	-	-	-	-	-	
Total	39.18	14.43	0.97	0.49	55.07	
As at 31 March 2023						
Projects in progress	95.47	75.99	12.86	2.75	187.07	
Projects temporarily suspended	-	-	-	-	-	
Total	95.47	75.99	12.86	2.75	187.07	

(ii) CWIP completion schedule for projects overdue

	To be completed in						
Project	Less than 1 year	1-2 years		_			
As at 31 March 2024	-	-	-	-			
As at 31 March 2023							
Paper Machine 3 & 4	3.81	-	-	-			
275 TPH Evaporator Plant	114.22	-	-	-			

There are no projects whose completion is overdue or has exceeded its cost compared to its original plan during the financial year 2023-24

NOTE 4 INVESTMENT PROPERTIES

				(₹ in Crores)
Particulars		Land (Including TDRs)	Buildings	Total
I. GROSS BLOCK				
Balance as at 1 Ap	oril 2022	18.90	1,042.29	1,061.19
Additions		-	0.16	0.16
Disposals		-	(11.52)	(11.52)
Balance as at 31	March 2023	18.90	1,030.93	1,049.83
Additions		-	0.61	0.61
Disposals		-	-	-
Balance as at 31	March 2024	18.90	1,031.54	1,050.44
II. ACCUMULATED D	EPRECIATION			
Balance as at 1 Ap	oril 2022	-	222.46	222.46
Depreciation expe	nse for the year	-	32.49	32.49
Disposal of assets	3	-	(1.73)	(1.73)
Balance as at 31	March 2023	-	253.22	253.22
Depreciation expe	nse for the year	-	32.36	32.36
Disposal of assets	3	-	-	-
Balance as at 31	March 2024	-	285.58	285.58
NET BLOCK				
Balance as at 31 March	า 2023	18.90	777.71	796.61
Balance as at 31 Marc	h 2024	18.90	745.96	764.86

Notes :

(i) Information regarding Income and expenditure of Investment properties

		(₹ in Crores)
Particulars	Year Ended 31 March 2024	Year Ended 31 March 2023
Rental income derived from Investment properties (See Note 21)	145.70	124.73
Direct operating expenses (including repairs and maintenance) generating rental income	(26.30)	(26.19)
Profit arising from investment properties before depreciation and indirect expenses	119.40	98.54
Less: Depreciation	32.36	32.49
Profit arising from investment properties before indirect expenses	87.04	66.05

(ii) Investment properties consist of two commercial buildings and a land in India which are leased to third parties.



NOTE 4 INVESTMENT PROPERTIES (Continued)

(iii) Out of the total land under Investment Properties, 6.31 acres of land amounting to ₹ 0.01 crores, which was allotted to the Company on lease under the Poorer Class Accommodation Scheme 1898 as amended by 1913 Act and 1925 Act, which stated that in the event of no default being made in complying with the conditions of the lease, then on expiry of the lease all the right, title and interest shall vest with the Company. The lease expired in the year 1955 and the Company has filed a petition for execution of formal deed of conveyance, refer details below

Relevant line item in the Balance sheet	Description of item of property	Gross carrying value (₹ in Crores)	Title deeds held in the name of	Whether title deed holder is a promoter, director or relative of promoter / director or employee of promoter / director	Property held since which date	Reason for not being held in the name of the company
Investment properties	Land - Freehold	0.01	Municipal Corporation of Greater Mumbai (MCGM)	No	50+ years	Ongoing litigation with MCGM in Bombay High Court

- (iv) Refer note 14 and note 18 for details of pledge and securities.
- (v) Capitalised borrowing cost :

No borrowing costs is capitalised during the year (31 March 2023 - ₹ Nil) in Investment property under development.

(vi) Leasing arrangements

Certain investment properties are leased to tenants under long term operating leases with rentals payable monthly. (Refer note 45)

(vii) Fair value

Description of valuation techniques used and key inputs to valuation on investment properties:

				(₹ in Crores)
Deutieuleur	Valuation technique	Fair value hierarchy	Fair V	alue
Particulars	(See Note below)	(See Note below)	31 March 2024	31 March 2023
Land (Worli land excluding land classified as Real estate inventory)		Level 2	660.67	660.67
Commercial Property*	Stamp duty reckoner rate	Level 2	2,198.95	2,328.84

* Includes Investment property under development

Note:

The above valuation of the investment properties are in accordance with the Ready Reckoner rates prescribed by the Government of Maharashtra for the purpose of levying stamp duty. The Independent Valuer has referred to the publications and Government website for Ready Reckoner rates. Suitable adjustments if required have been made to account for availability of FSI in land parcels in Mumbai in accordance with the guidelines prescribed by the Department of Registrations and Stamps. The adjustments related to floors, lifts and other factors are not considered for valuation of commercial property. Since the valuation is based on the published Ready Reckoner rates, the Company has classified the same under Level 2.

NOTE 4A INVESTMENT PROPERTY UNDER DEVELOPMENT (IPUD)

		(₹ in Crores)
Particulars	As at 31 March 2024	As at 31 March 2023
Opening balances	36.41	36.22
Add: Additions during the year	1.84	0.29
Less: capitalisation / deduction during the year	(0.32)	(0.10)
Closing balances	37.93	36.41

(i) Ageing schedule

					(₹ in Crores)
Amount in IPUD for a period of					
Particulars	Less than 1 year	1-2 years	2-3 years	More than 3 years	Total
As at 31 March 2024					
Projects in progress	1.84	0.31	0.11	35.67	37.93
Projects temporarily suspended	-	-	-	-	-
Total	1.84	0.31	0.11	35.67	37.93
As at 31 March 2023					
Projects in progress	0.62	0.11	0.15	35.53	36.41
Projects temporarily suspended	-	-	-	-	-
Total	0.62	0.11	0.15	35.53	36.41

There are no projects whose completion is overdue or has exceeded its cost compared to its original plan during the financial year 2023-24 and 2022-23

NOTE 5 INTANGIBLE ASSETS

	(₹ in Crores)
Particulars	Computer softwares
I. GROSS BLOCK	
Balance as at 1 April 2022	24.25
Additions	2.54
Disposals	-
Balance as at 31 March 2023	26.79
Additions	3.70
Additions - Discontinued Operations (Refer note 35)	0.95
Disposals	-
Disposals - Discontinued Operations (Refer note 35)	(4.73)
Balance as at 31 March 2024	26.71



NOTE 5 INTANGIBLE ASSETS (Continued)

	(₹ in Crores)
Particulars	Computer softwares
II. ACCUMULATED AMORTISATION AND IMPAIRMENT	
Balance as at 1 April 2022	18.49
Amortisation expense for the year	2.04
Disposal of assets	-
Balance as at 31 March 2023	20.53
Amortisation expense for the year	2.04
Amortisation Discontinued Operations (Refer note 35)	0.20
Disposal of assets	-
Disposal of assets Discontinued Operations (Refer note 35)	(4.73)
Impairment (Refer note 35)	2.41
Balance as at 31 March 2024	20.45
NET BLOCK	
Balance as at 31 March 2023	6.26
Balance as at 31 March 2024	6.26

NOTE 6 FINANCIAL ASSETS - NON-CURRENT INVESTMENTS

I. NON CURRENT INVESTMENTS

A. Investment in Subsidiaries measured at cost less impairments, if any

(Fully paid up)

	Face Value	No. of Shares	As at	No. of Shares	As at
			31 March 2024		31 March 2023
Unquoted investments :					
Birla Estates Private Limited (refer note below)	10	20,00,00,000	211.16		200.00
Birla Century Exports Pvt. Ltd.	10	5,00,000	0.50	5,00,000	0.50
Less: Provision for Impairment in value of Investment			(0.50)		-
Total			211.16		200.50

Note : The Nomination and Remuneration Committee of the Board of Directors of the Company has approved on June 22, 2023 and December 01, 2023 grant of 12,27,535 stock options in aggregate to the eligible employees of Wholly Owned Subsidiary viz. Birla Estates Private Limited under CTIL Employee Stock Option Scheme 2023 ('the Scheme'). This Scheme has been approved by the Board of Directors vide its resolution dated January 16, 2023 and also by Shareholders through postal ballot via remote e-voting on March 09, 2023 in terms of SEBI (Share Based Employee Benefits and Sweat Equity) Regulations, 2021. Accordingly the Company has considered the related expenses amounting to ₹ 11.16 Crores (31 March 2023 - Nil) incurred till 31 March, 2024 as deemed capital contribution in the subsidiary Company in accordance with Ind AS 102 'Share Based Payments'.

Century Textiles and Industries Limited Integrated Annual Report 2023-24 339

NOTE 6 FINANCIAL ASSETS - NON-CURRENT INVESTMENTS (Continued)

B. Investment in Joint Venture measured at cost less impairments, if any

	Face Value	No. of Shares	As at	No. of Shares	As at
			31 March 2024		31 March 2023
Unquoted investments :					
Birla Advanced Kints Private Limited	10	2,50,00,000	25.00	2,50,00,000	25.00
Total			25.00		25.00

C. Investments carried at fair value through OCI

(i) Quoted Investment :

Fully paid :

	Face Value	No. of	As at	No. of	As at
		Shares	31 March 2024	Shares	31 March 2023
Tata Motors Ltd.	2	23,938	2.38	23,938	1.01
Jayshree Tea and Industries Ltd .	5	3,00,000	2.81	3,00,000	2.36
Mangalam Cement Ltd.	10	23,77,711	173.81	23,77,711	63.10
Century Enka Ltd.	10	12,66,887	50.95	12,66,887	43.61
Kesoram Industries Ltd.	10	76,00,502	130.08	76,00,502	44.54
Birla Tyres Ltd.	10	51,16,800	-	51,16,800	2.71
Quoted investments (Refer note (i) below)			360.03		157.33

(ii) Unquoted Investments :

Fully paid :

	Face Value	No. of Shares	As at 31 March 2024	No. of Shares	As at 31 March 2023
Birla Consultants Ltd.	10	12,000	5.36	12,000	4.17
Industry House Ltd.	100	5,625	28.41	5,625	26.79
Indo Phil Textile Mills Inc.,Philippines.	Peso 10	4,22,496	3.72	4,22,496	2.59
Birla International Ltd British Virgin Islands	USD 100	2,500	4.89	2,500	4.91
Maharashtra State Financial Corporation	100	85	-	85	_
Unquoted investments (Refer note (i) & (ii) below)			42.38		38.46
Total (Quoted & unquoted investments)			402.41		195.79



NOTE 6 FINANCIAL ASSETS - NON-CURRENT INVESTMENTS (Continued)

D. Investments carried at amortised Cost

Quoted :	No. of	As at	No. of	As at
	Securities	31 March 2024	Securities	31 March 2023
Government and Trust Securities :				
7.95 % (2032) Government of India Bonds	1,00,000	1.21	1,00,000	1.21
8.20% Government of India Bonds (Oil Special Bond 2024)	90,000	0.89	90,000	0.89
8.26% (2027) Government of India Bonds	3,80,000	3.72		3.72
Quoted Government and trust securities		5.82		5.82
Total [A] + [B] + [C]+ [D]		644.39		427.11

(₹ in Crores)

Annual and Deale Malue of		A
Aggregate Book Value of	As at	As at
	31 March 2024	31 March 2023
Quoted Investments	365.85	163.15
Unquoted Investments	278.54	263.96
Total	644.39	427.11
Aggregate Market Value of Quoted Investments	365.85	163.15

Note:

- (i) Investments at fair value through OCI (fully paid) reflect investment in quoted and unquoted equity securities. These equity shares are designated as FVTOCI as they are not held for trading purpose and are not in similar line of business as the Company. Thus disclosing their fair value fluctuation in profit and loss will not reflect the purpose of holding. Refer Note 44 for determination of their fair values
- (ii) Investments in unquoted investments includes investment in Industry House Limited (IHL) amounting to ₹ 28.41 Crore (31 March 2023 ₹ 26.79 Crore). The Company is holding 35.28% of equity shares in IHL. As the Company does not have significant influence over Industry House Limited, the Company has not considered it as an associate as per Ind AS 28 " Investments in Associates and Joint Ventures" and hence not consolidated. The Company's share of profit of Industry House Limited is insignificant.

II. CURRENT INVESTMENTS

		(₹ in Crores)
Particulars	As at 31 March 2024	As at 31 March 2023
Investments carried at fair value through profit and loss		
Unquoted :		
Investment in various mutual funds units	282.66	3.00
	282.66	3.00

NOTE 6A LOANS

(At amortised cost)

				(₹ in Crores)
	Non-C	urrent	Current	
Particulars	As at	As at	As at	As at
	31 March 2024	31 March 2023	31 March 2024	31 March 2023
At amortised cost				
a) Loan to Subsidiary (Refer note below)	743.84	566.12	-	-
Total	743.84	566.12	-	-

Note:

Disclosure as per section 186(4) of the Act. (i)

Name of the Company	Rate of Interest	Due date	Opening	Loan Given	Loan Repaid	Closing
Birla Estates Private Ltd						
For the year ended 31 March 2024	8.00%	Mar-2026	566.12	1,358.46	1,180.74	743.84
For the year ended 31 March 2023	8.00%	Mar-2025	342.12	250.07	26.07	566.12

The loan has been utilised for meeting their working capital requirement.

(ii) Disclosure as per regulation 53(f) and 34(3) read together with para A Schedule V of (SEBI (LODR) Regulations, 2015.

Name of the Company	Relationship	Amount outstanding at the year end		Maximum Principal amount outstanding during the year (excluding interest accrued)			
		31 March 2024	31 March 2023	31 March 2024	31 March 2023		
Birla Estates Private Ltd	Subsidiary	743.84	566.12	1,598.32	566.12		

NOTE 7 OTHER FINANCIAL ASSETS

(At amortised cost)

					(₹ in Crores)	
		Non-C	urrent	Current		
Par	ticulars	As at	As at	As at	As at	
		31 March 2024	31 March 2023	31 March 2024	31 March 2023	
(i)	Financial assets at amortised cost					
•••••	(Unsecured, considered good, unless otherwise			-		
	specified)					
a)	Interest receivable	-	-	10.05	10.45	
b)	Security deposits	9.96	6.52	0.07	1.14	
c)	Unbilled lease rental	1.80	1.87	1.51	1.50	
d)	Others	-	-	41.43	7.16	
	- Doubtful	-	-	0.14	0.14	
	Less: Allowance for credit loss	-	-	(0.14)	(0.14)	
		11.76	8.39	53.06	20.25	
e)	Finance lease receivables (Refer Note 45)	2.02	1.48	0.69	-	
f)	Bank Deposits with more than 12 months					
	remaining maturity	54.23	9.91	-	-	
Tot	al	68.01	19.78	53.75	20.25	



NOTE 8 OTHER ASSETS

(Unsecured, considered good, unless otherwise specified)

					(₹ in Crores)	
		Non-C	urrent	Current		
Par	ticulars	As at	As at	As at	As at	
		31 March 2024	31 March 2023	31 March 2024	31 March 2023	
(a)	Capital advances					
	(i) For property, plant and equipments	24.17	7.70	-	-	
		24.17	7.70	-	-	
(b)	Advances other than capital advances					
	(i) Export incentives receivable	0.53	0.05	7.06	3.76	
••••••	(ii) Balances with Government authorities	3				
	(other than income taxes)	3.28	7.01	29.23	30.64	
	(iii) Amount paid against disputed demands	5.50	4.55	-	-	
	(iv) Advances to vendors / suppliers	-	-	66.45	77.29	
	(v) Prepaid expenses	0.66	0.83	10.58	31.99	
••••••	(vi) Gratuity - plan asset (Refer Note 36)	-	-	1.64	0.83	
	(vii) Contract assets (brokerage on sale of rea					
	estates inventories)	-	-	111.49	56.12	
	(viii) Others	1.17	1.17	5.57	3.92	
		11.14	13.61	232.02	204.55	
Tota	al	35.31	21.31	232.02	204.55	

NOTE 9 INVENTORIES

(At cost or net realisable value, whichever is lower)

			(₹ in Crores)
Par	ticulars	As at 31 March 2024	As at 31 March 2023
(a)	Raw materials	190.75	252.91
	Goods in transit	44.08	50.61
(b)	Work-in-progress	132.41	241.62
(c)	Finished and semi-finished goods	146.78	128.92
	Goods in transit	1.70	17.73
(d)	Stock-in-trade of goods acquired for trading	-	0.68
(e)	Fuels, stores and spares	80.42	72.65
	Goods in transit	1.17	0.85
(f)	Other materials	0.71	2.66
(g)	Real Estates inventory - Construction Work in Progress [Refer below note (i)]	1,618.62	1,018.00
Tota	al	2,216.64	1,786.63

Century Textiles and Industries Limited Integrated Annual Report 2023-24 343

NOTE 9 INVENTORIES (Continued)

Note :

(i) Movement in Real Estates Inventory - Construction Work in Progress

		(₹ in Crores)
rticulars	As at 31 March 2024	As at 31 March 2023
Opening Construction work in Progress	1018.00	789.40
Add: Cost Incurred during the year		
Finance Cost	27.98	29.45
Other Construction and Development Cost	572.64	199.15
Closing Construction Work in Progress	1618.62	1018.00

(ii) Cost of inventories recognised as an expense includes ₹ 6.47 Crores (31 March 2023 ₹ 3.13 Crores) in respect of writedowns of inventory to net realisable value.

(₹ in Crores)

- (iii) For charge created on inventories refer Note 14 and 18
- (iv) Real estate inventory includes borrowing costs during the year of ₹ 27.98 crores (31 March 2023 ₹ 29.45)

NOTE 10 TRADE RECEIVABLES

(At amortised cost)

		(In Crores)		
	Current			
Particulars	As at 31 March 2024	As at 31 March 2023		
Secured, considered good	25.83	10.32		
Unsecured, considered good	116.60	148.74		
Unsecured, considered doubtful	4.90	0.59		
Less: Allowance for credit losses	(4.90)	(0.59)		
Receivables - credit impaired	24.85	23.59		
Less: Allowance for credit losses	(24.85)	(23.59)		
Total	142.43	159.06		
Of the above, trade receivables from:				
- Related Parties (Refer Note 40)	22.78	4.60		
- Others	119.65	154.46		
Total	142.43	159.06		



NOTE 10 TRADE RECEIVABLES (Continued)

Notes :

- (i) No trade receivable are due from directors or other officers of the Company either severally or jointly with any other person. Nor any trade receivable are due from firms or private companies respectively in which any director is a partner or a director or a member. Trade receivables are non interest bearing and are generally on terms of 7 to 120 days of credit period.
- (ii) Trade receivables ageing schedule

	Outstar	Outstanding for following periods from invoice date				
Particulars	Less than 6 months	6 months – 1 year	1-2 years	2-3 years	More than 3 years	Total
As at 31 March 2024						
Undisputed trade receivables – considered good	127.86	0.70	8.24	4.85	0.13	141.78
Undisputed trade receivables – credit impaired	1.08	0.41	0.12	14.71	2.84	19.16
Disputed trade receivables – considered good	-	-	-	-	0.65	0.65
Undisputed trade receivables – considered doubtful	1.00	2.06	1.07	0.73	0.04	4.90
Disputed trade receivables – credit impaired	-	-	-	-	5.69	5.69
Total	129.94	3.17	9.43	20.29	9.35	172.18
As at 31 March 2023						
Undisputed trade receivables – considered good	134.40	19.14	5.26	0.02	0.15	158.97
Undisputed trade receivables – credit impaired	-	-	14.53	0.18	2.66	17.37
Disputed trade receivables – considered good	-	-	-	-	0.09	0.09
Undisputed trade receivables – considered doubtful	0.59	-	-	-	_	0.59
Disputed trade receivables – credit impaired	-	-	-	0.14	6.08	6.22
Total	134.99	19.14	19.79	0.34	8.98	183.24

NOTE 11 CASH AND BANK BALANCES

(At amortised cost)

			(₹ in Crores)
Par	ticulars	As at 31 March 2024	As at 31 March 2023
Cas	h and cash equivalents		
(a)	Balances with banks		
	- Current accounts [refer below note (ii)]	55.71	5.40
	- Debit balance in cash credit / overdraft accounts	20.09	15.54
(b)	Cheques and drafts on hand	24.85	2.39
(c)	Cash on hand	0.07	0.05
(d)	Fixed deposits with original maturity less than 3 months (including interest accrued)	90.00	-
Tota	al	190.72	23.38
Oth	er bank balances		
(a)	Earmarked balances with banks		
	- Unclaimed dividend accounts	1.47	1.67
(b)	Balances with banks:		
	- Fixed deposits with maturity more than 3 months (including interest accrued)	7.85	7.41
•••••	- On margin accounts	12.74	52.22
Tota	al	22.06	61.30

Notes :

 Short term fixed deposits are varying between three months and twelve months, depending on the immediate cash requirements and earn interest at the respective short term deposit rate. Interest rate is between 3.10% to 8.00% (31 March 2023 - 4.40% to 8.00%)

(ii) Current accounts includes ₹ 12.30 Crores (31 March 2023 : ₹ 1.07 Crores) held in escrow account for a project under Real Estate (Regulation and Development) Act, 2016 ("RERA"). The money can be utilised for payments of the specified projects only.



NOTE 12 EQUITY SHARE CAPITAL

			(₹ in Crores)
Par	ticulars	As at 31 March 2024	As at 31 March 2023
(a)	Authorised :		
	14,80,00,000 (31 March 2023 - 14,80,00,000) Equity Shares of ₹ 10 each.	148.00	148.00
	1,00,00,000 (31 March 2023 - 1,00,00,000) Redeemable Cumulative Non-convertible Preference Shares of ₹ 100 each.	100.00	100.00
		248.00	248.00
(b)	Issued :		
	11,17,11,090 (31 March 2023 - 11,17,11,090) Equity Shares of ₹ 10 each	111.71	111.71
		111.71	111.71
(c)	Subscribed and paid up:		
	11,16,95,680 (31 March 2023 - 11,16,95,680) Equity Shares of ₹ 10 each, fully paid up (The Company has only one class of equity share. Each shareholder is eligible for one vote per share. The dividend proposed by the Board is subject to the approval of shareholders except in case of interim dividend. In the event of liquidation, the equity shareholders are eligible to receive the remaining assets of the Company after distribution of all preferential amounts in proportion to their shareholding.)	111.69	111.69
Tot	al	111.69	111.69

(d) Reconciliation of the number of shares outstanding at the beginning and at the end of the year.

	Opening Balance	Fresh Issue	Closing Balance
Equity shares with voting rights			
Year ended 31 March 2024			
No. of shares	11,16,95,680	-	11,16,95,680
Amount (₹ in Crores)	111.69	-	111.69
Year ended 31 March 2023			
No. of shares	11,16,95,680	-	11,16,95,680
Amount (₹ in Crores)	111.69	-	111.69

NOTE 12 EQUITY SHARE CAPITAL (Continued)

(e) Shareholders holding more than 5% shares of the Company

Class of shares / Name of shareholders Equity shares with voting rights		As at 31 Ma	arch 2024	As at 31 March 2023		
		Number of shares held	Percentage	Number of shares held	Percentage	
(a)	Pilani Investment and Industries Corporation Limited	3,69,78,570	33.11 %	3,69,78,570	33.11 %	
(b)	IGH Holding Private Limited	1,11,50,000	9.98 %	1,11,50,000	9.98 %	
(c)	Umang Commercial Company Private Limited	75,60,900	6.77 %	75,60,900	6.77 %	

(f) The Company has not issued any equity shares as bonus or for consideration other than cash and has not bought back any shares during the period of five years immediately preceding 31 March 2024.

(g) Details of shares held by promoters and promoters group

Equity share of ₹ 10 each fully paid up	No. of shares at the beginning of the year	Change during the year	No. of shares at the end of the year	% in total shares	% change during the year
As at 31 March 2024		-			
Pilani Investment And Industries Corporation Limited	3,69,78,570	-	3,69,78,570	33.11%	-
IGH Holdings Private Limited	1,11,50,000	-	1,11,50,000	9.98%	-
Umang Commercial Company Private Limited	75,60,900	-	75,60,900	6.77%	-
Estate of deceased Basant Kumar Birla	1,99,800	-	1,99,800	0.18%	-
Prakash Educational Society	1,28,000	-	1,28,000	0.11%	-
Birla Educational Institution	44,000	-	44,000	0.04%	-
Padmavati Investment Private Limited	16,700	-	16,700	0.01%	-
Total	5,60,77,970	-	5,60,77,970	50.21%	-
As at 31 March 2023					
Pilani Investment And Industries Corporation Limited	3,69,78,570	-	3,69,78,570	33.11%	-
IGH Holdings Private Limited	1,11,50,000	-	1,11,50,000	9.98%	-
Umang Commercial Company Private Limited	75,60,900	-	75,60,900	6.77%	-
Estate of deceased Basant Kumar Birla	1,99,800	-	1,99,800	0.18%	-
Prakash Educational Society	1,28,000	-	1,28,000	0.11%	-
Birla Educational Institution	44,000	-	44,000	0.04%	-
Padmavati Investment Private Limited	16,700	-	16,700	0.01%	-
Total	5,60,77,970	-	5,60,77,970	50.21%	-



NOTE 13 OTHER EQUITY

		(₹ in Crores)
Particulars	As at 31 March 2024	As at 31 March 2023
(a) Securities Premium	643.22	643.22
	643.22	643.22

Note :

(i) Securities premium is used to record the excess of the amount received over the face value of the shares. This reserve will be utilised in accordance with the provisions of the Companies Act, 2013.

(b) Other reserves

(i)	Capital Redemption Reserve	100.00	100.00

Note :

Capital redemption reserves was created during the year ended 31 March 2001, on redemption of 10.25% Redeemable Cumulative Non-convertible Preference Shares privately placed with financial institutions and banks. This reserve will be utilised in accordance with the provisions of the Companies Act, 2013.

(c) Dividend distribution made and proposed

		(₹ in Crores)
Particulars	As at 31 March 2024	As at 31 March 2023
Cash dividends on equity shares paid during the year		
Dividend for the year ended on 31 March 2023: ₹ 5.00 per share (31 March 2022 ₹ 4.00 per share)	55.85	44.68
	55.85	44.68
Proposed dividend on equity shares		
Proposed dividend for the year ended on 31 March 2024 ₹ 5 per share (31 March 2023 ₹ 5.00 per share)	55.85	55.85
	55.85	55.85

Notes :

- (i) Proposed dividends on equity shares are subject to approval at the annual general meeting and are not recognised as a liability as at 31 March 2024.
- (ii) Dividend disclosed above includes dividend on treasury shares held by CTIL Employee Welfare Trust amounting to ₹ 0.62 Crores (31 March 2023 - Nil)

NOTE 13 OTHER EQUITY (Continued)

(d) General Reserves

General Reserves is used from time to time to transfer profits from Retained earnings for appropriation purpose. This reserve will be utilised in accordance with the provisions of the Companies Act, 2013.

(e) Other Comprehensive Income

FVOCI equity investments:

The Company has elected to recognise changes in the fair value of certain investments in equity securities in OCI. These changes are accumulated within the FVOCI equity investment reserve within equity. The Company transfers amounts from this reserve to retained earnings when the relevant equity securities are derecognised.

(f) Treasury Shares :

		(₹ in Crores)
Particulars	As at 31 March 2024	As at 31 March 2023
Balance at the beginning of the year	-	-
Add: Purchase of Treasury Shares	(94.99)	-
Balance at the end of the year	(94.99)	-

The said reserve shall be utilised by the Company for issue of equity shares of the Company against rights exercisable by the eligible employees under the CTIL Option Scheme 2023.

(g) Employee Stock Options Reserve:

		(₹ in Crores)
Particulars	As at 31 March 2024	As at 31 March 2023
Balance at the beginning of the year	-	_
Add: Employee Stock Options Granted	11.16	-
Balance at the end of the year	11.16	-

The Company has CTIL Option Scheme 2023 (The Scheme) under which options to subscribe for the Company's shares have been granted to the eligible employees of its wholly owned Subsidiary viz. Birla Estates Private Limited. The Employee stock options reserve is used to recognise the value of equity settled share-based payments provided to its eligible employees. The said reserve shall be utilised by the Company for issue of its equity shares against the right exercisable by the eligible employees under the scheme.



NOTE 14 BORROWINGS

(₹ in Crores) Non-Current **Current Maturities** Particulars As at As at As at As at 31 March 2024 31 March 2023 31 March 2024 31 March 2023 Measured at amortised cost (A) Secured non convertible debentures 120 (31 March 2023 - 2,500) Redeemable Non 1 Convertible debentures (Redeemable in bullet payment on Feb' 2025, Interest rate as at 31 March 2024 - 6.32 % p.a) 11.91 249.86 (B) Unsecured non convertible debentures 2 40,000 (31 March 2023 - 40,000) Unsecured Non Convertible debentures (Redeemable in bullet payment on Jan' 2026 Interest rate as at 31 March 2024 - 7.97 % p.a) 399.41 399.09 3 40,000 (31 March 2023 - Nil) Unsecured Non Convertible debentures (Redeemable in bullet payment on Apr' 2026 Interest rate as at 31 March 2024 - 8.10 % p.a) 399.43 25,000 (31 March 2023 - Nil) Unsecured Non 4 Convertible debentures (Redeemable in bullet payment on Mar' 2027 Interest rate as at 31 March 2024 - 8.05 % p.a) 249.78 (C) Term Loan from Bank - Secured 5 Term loan from Axis Bank (Repayable in 16 instalments, last instalment repaid on Sep' 2023) 56.23 6 Term loan from State Bank of India (Repayable in 15 Quarterly Installments, last instalment falling due on Oct' 2027. Interest rate as at 31.03.2024 - 8.50 % p.a) 129.70 20.00 Term loan from Kotak Bank (Repavable in 12 Quarterly Installments, last instalment falling due on Mar' 2028. Interest rate as at 31.03.2024 - 8.50 % p.a) 99.95 Amount disclosed under the head Borrowings -Current (Refer Note 18) (31.91)(306.09)Total 1,278.27 399.09

Effective rate of Interest for term loan from bank is 6.32% to 8.90% (31 March 2023 - 6.32% to 8.95%)

Note :-

Details of Security:

1. Loans covered in Sr. No. 1, 6 & 7 :

First pari passu charge on present and future plant and machineries of Birla Century, Pulp and Paper divisions and excluding furniture and fixture and vehicle of the said divisions.

NOTE 14 BORROWINGS (Continued)

2. Loans covered in Sr. No. 5 :

First pari passu charge on the present and future movable fixed assets of the Company's Birla Century unit at Bharuch Gujarat and Pulp & Paper unit at Lalkuan, Uttarakhand. Negative lien on the present and future immovable fixed assets of the Company's Birla Century unit at Bharuch Gujarat and Pulp & Paper unit at Lalkuan, Uttarakhand.

3. Loan covenants

Bank loan and NCDs contain certain debt covenants relating to total term loan to tangible net worth, fixed asset coverage ratio, net debt to equity ratio, debt service coverage ratio, total debt to EBITDA and interest coverage ratio. The Company is compliant with the said covenants during the year ended 31 March 2024. The Company has also satisfied all other debt covenants prescribed in the terms of bank loan and NCDs.

The Company has not defaulted in repayment of borrowing and interest thereon.

NOTE 14A LEASE LIABILITIES

				(₹ in Crores)
	Non-Current Cu			ent
Particulars	As at 31 March 2024	As at 31 March 2023		As at 31 March 2023
Lease liability (Refer Note 45)	17.85	19.34	2.30	2.26
	17.85	19.34	2.30	2.26

NOTE 15 OTHER FINANCIAL LIABILITIES

				(₹ in Crores)
	Non-C	Non-Current		ent
Particulars	As at	As at	As at	As at
	31 March 2024	31 March 2023	31 March 2024	31 March 2023
Other Financial Liabilities measured at amortised				
cost				
(a) Deposits from dealers and agents	-	-	59.46	73.69
(b) Deposits against rental arrangements	127.63	117.33	81.69	58.90
(c) Interest accrued on borrowings	-	-	36.89	9.74
(d) Unclaimed / Unpaid dividends (Refer Note				
below (i))	-	-	1.47	1.67
(e) Creditors for capital supplies / services	-	-	10.29	20.82
(f) Earnest money on booking of residential				
inventory	-	-	0.09	-
(g) Other liabilities	0.49	0.49	11.92	7.02
Total	128.12	117.82	201.81	171.84



NOTE 15 OTHER FINANCIAL LIABILITIES (Continued)

Note :-

- (i) Unclaimed dividend amounting to ₹ 0.05 crore (31 March 2023 ₹ 0.05 crore) is pending on account of litigation among claimants / notices from the tax recovery officer.
- (ii) Derivative financial instruments:

The Company entered into foreign exchange forward contracts with the intention of hedging foreign exchange risk of expected sales and purchases, these contracts are not designated as hedge and are measured at fair value through profit or loss.

Derivative instruments at fair value through profit or loss reflect the negative change in fair value of those foreign exchange forward contracts that are not designated in hedge relationships, but are, nevertheless, intended to reduce the level of foreign currency risk for expected sales and purchases.

(iii) Changes in liabilities arising from financing activities (excluding lease liabilities)

Particulars	As at 1 April 2023	Cash flow	As at 31 March 2024
Non- current borrowings			
Long term borrowings (including current maturities and interest accrued)	705.18	605.00	1,310.18
Current borrowings			
Working capital demand loan	-	8.50	8.50
Line of Credit	35.00	(10.00)	25.00
Pre-shipment, Post-shipment and Export Bills Discounting facilities	30.00	(30.00)	-
Total	770.18	573.50	1 ,343.68
Particulars	As at 1 April 2022	Cash flow	As at 31 March 2023
Non- current borrowings			
Long term borrowings (including current maturities and interest accrued)	880.49	(175.31)	705.18
Current borrowings			
Line of Credit	-	35.00	35.00
Pre-shipment, Post-shipment and Export Bills Discounting facilities	-	30.00	30.00
Commercial Papers	313.27	(313.27)	-
	1,193.76	(423.58)	770.18

NOTE 16 INCOME TAX

			(₹ in Crores)
Par	ticulars	Year Ended	Year Ended
		31 March 2024	31 March 2023
(a)	Tax expense recognised in the Statement of Profit and Loss on continuing operations		
	Current tax	-	
	In respect of current year	72.29	92.84
	Adjustment of tax relating to earlier periods	-	-
-		72.29	92.84
	Minimum Alternate Tax (MAT) Credit entitlement	-	-
		72.29	92.84
	Deferred tax	-	
•••••	In respect of current year	115.11	98.99
•••••	In respect of earlier years	0.19	0.55
••••••		115.30	99.54
	Total income tax expense on continuing operations	187.59	192.38
	Tax expense recognised in the Statement of Profit and Loss on discontinuing operations		
	Current tax		
	In respect of current year	-	-
	Deferred tax		
•••••	In respect of current year	(132.51)	(31.03)
••••••	Total income tax expense on discontinuing operations	(132.51)	(31.03)
	Net tax expense reconginsed in the Statement Profit and Loss	55.08	161.35
(b)	Income tax recognised in other comprehensive income		
	Deferred tax related to items recognised in other comprehensive income		
	during the year:		
•••••	Remeasurement of defined benefit obligations - continuing operations	(0.10)	0.47
	Remeasurement of defined benefit obligations - discounting operations	(0.44)	0.17
	Fair value through Other Comprehensive Income (OCI) - Equity Instruments	24.39	-
		23.85	0.64
	Classification of income tax recognised in other comprehensive income		
•••••	Income taxes related to items that will not be reclassified to profit or loss	24.39	-
	Income taxes related to items that will be reclassified to profit or loss	(0.54)	0.64
		23.85	0.64
(c)	Amounts Recognised directly in Equity - Nil (31 March 2023 - Nil)		
(d)	Reconciliation of effective tax rate:		
	Profit/(loss) before tax from continuing operations	584.95	618.33
	Income tax expense calculated at 34.944% (31 March 2023 - 34.944%)	204.40	216.06
•••••	Income taxable at different tax rates	(15.82)	(21.99)
•••••	Effect of income that is exempt from taxation	(0.57)	(0.62)
	Effect of expenses that is non-deductible in determining taxable profit	1.70	1.59



NOTE 16 INCOME TAX (Continued)

		(₹ in Crores)
	Year Ended	Year Ended
Inticulars	31 March 2024	31 March 2023
Others	(2.31)	(3.21)
	187.40	191.83
Adjustments recognised in the current year in relation to the deferred tax of		
prior years	0.19	0.55
Income tax expense recognised In profit or loss from continuing operations	187.59	192.38
Profit/(loss) before tax from discontinuing operations	(378.71)	(88.67)
Income tax expense calculated at 34.944% (31 March 2023 - 34.944%)	(132.51)	(31.03)
Income tax expense recognised In profit or loss from discontinuing operations	(132.51)	(31.03)

Note :

The tax rate used for above deferred tax reconciliation for 31 March 2024 and 31 March 2023 is 34.944% respectively. (i)

The movement in deferred tax assets and liabilities during the year ended 31 March 2024 and 31 March 2023 : (e)

				(₹ in Crores)
Movement during the year ended 31 March 2024	As at 31 March 2023	Recognised in profit and Loss	Recognised in Other comprehensive income	As at 31 March 2024
Tax effect of items constituting deferred tax liabilities				
 Property, plant and equipments, investment property and real estate Inventory 	598.99	(61.51)	-	537.48
(ii) Fair value of investments	-	-	24.39	24.39
(iii) Others	40.95	-	-	40.95
	639.94	(61.51)	24.39	602.82
Tax effect of items constituting deferred tax assets				
(i) Employee benefits	7.42	(0.76)	0.54	7.20
(ii) Expenses allowable for tax purpose when paid	4.54	-	-	4.54
(iii) Interest Income on unwinding of financial assets	23.14	_	_	23.14
(iv) Other temporary differences	33.72	4.74	-	38.46
(v) Upfront royalty	110.25	(14.99)	-	95.26
	179.07	(11.01)	0.54	168.60
Deferred Tax liability / (asset)	460.87	(50.50)	23.85	434.22
MAT credit	(397.22)	33.29	-	(363.93)
Net Deferred Tax liability / (asset)	63.65	(17.21)	23.85	70.29

Century Textiles and Industries Limited Integrated Annual Report 2023-24

NOTE 16 INCOME TAX (Continued)

				(₹ in Crores)
Maxament during the year and ad	As at	Recognised in	Recognised in Other	As at
Movement during the year ended	31 March 2022	profit and Loss	comprehensive	31 March 2023
31 March 2023			income	
Tax effect of items constituting deferred				
tax liabilities				
(i) Property, plant and equipments,				
investment property and real estate				
Inventory	603.91	(4.92)	-	598.99
(ii) Others	40.95	-	-	40.95
	644.86	(4.92)	-	639.94
Tax effect of items constituting deferred tax				
assets				
(i) Employee benefits	8.32	(0.26)	(0.64)	7.42
(ii) Expenses allowable for tax purpose				
when paid	4.54	-	-	4.54
(iii) Tax losses	49.46	(49.46)	-	-
(iv) Interest Income on unwinding of				
financial assets	23.14	-	-	23.14
(v) Other temporary differences	23.25	10.47	-	33.72
(vi) Upfront royalty	125.11	(14.86)	-	110.25
	233.82	(54.11)	(0.64)	179.07
Deferred Tax liability / (asset)	411.04	49.19	0.64	460.87
MAT credit	(416.54)	19.32	-	(397.22)
Net Deferred Tax liability / (asset)	(5.50)	68.51	0.64	63.65

NOTE 17 OTHER LIABILITIES

					(₹ in Crores)
		Non-C	urrent	Curr	ent
Par	ticulars	As at	As at	As at	As at
		31 March 2024	31 March 2023	31 March 2024	31 March 2023
(a)	Advances received from customers (includes				
	amount received on sale of Real Estates				
	Projects)	-	-	965.51	497.51
(b)	Deferred revenue - Government grant (Refer				
	Note below)	0.48	11.63	-	-
(c)	Deferred revenue (Refer Note 33)	444.82	513.61	51.90	52.78
(d)	Statutory dues				
	- Taxes Payable (other than income taxes)	-	-	27.45	44.82
	- Employee recoveries and employer				
	contributions	-	-	2.20	2.08
(e)	Other liabilities	-	-	0.20	0.25
Tota	al	445.30	525.24	1,047.26	597.44



NOTE 17 OTHER LIABILITIES (Continued)

Note : Government grants

		(₹ in Crores)
Particulars	As at	As at
	31 March 2024	31 March 2023
Opening	11.63	27.63
Received during the year	0.48	-
Released to the statement of profit and loss	(11.63)	(16.00)
Closing	0.48	11.63

Under the Export Promotion Capital Goods (EPCG) Scheme, the Company received Government grant for the purchase of certain items of property, plant and equipments. As per the EPCG scheme the Company has an obligation to export up to 6 times of grant amount. As and when the Company fulfils the export obligation, proportionate grant is released to the Statement of profit and loss (Refer Note 39).

NOTE 18 BORROWINGS - CURRENT

		(₹ in Crores)
Particulars	As at	As at
	31 March 2024	31 March 2023
Secured borrowings measured at amortised cost		
(a) Loans repayable on demand from banks		
Cash credit / Overdraft facility form Banks	0.44	133.69
Working capital demand loan	8 .50	-
Pre-shipment, post-shipment and export bills discounting facilities	-	30.00
Line of Credit	25.00	35.00
Unsecured borrowings measured at amortised cost.		
(b) Current maturity of long-term loans:		
Current maturity of long-term loans (refer note 14)	31.91	306.09
Total	65.85	504.78

Note:

Nature of security

- (i) Cash credit / Overdraft facility form Banks of ₹ 8.50 Crores (31 March 2023 ₹ 19.82 crores) are secured against a first and pari passu charge over the current assets (including documents of title to goods/related receivables) and collateral security on a pari-passu basis over the present and future property plant and equipments (plant and machinery) of Birla Century (Gujarat), Century Pulp and paper.
- (ii) Cash credit / Overdraft facility of ₹ 0.44 crores (31 March 2023 ₹ 113.87 crores) & Line of credit from banks are secured against a first and pari passu charge with other facility by way of registered mortgage on the property, project, future scheduled receivable of the project and all insurance proceed, both present and future, on security of all rights, title, interest, claims, benefits, demands under the project documents of both present and future, on the escrow and DSR account of the project including all monies credited / deposited therein and all investment in respect thereof. All such sold units of secured project, booking of which are subsequently cancelled by customer shall continue to stand mortgaged to the lender.

NOTE 19 TRADE PAYABLES

		(₹ in Crores)
Particulars	As at 31 March 2024	As at 31 March 2023
Total outstanding dues of micro enterprises and small enterprises (Refer Note 34)	4.19	17.04
Total outstanding dues of trade payables other than micro enterprises and small enterprises	679.68	688.74
Total	683.87	705.78

Note :

(a) The above information has been provided as available with the company to the extent such parties could be identified on the basis of the information available with the Company regarding the status of suppliers under the MSMED Act.

- (b) Trade payables are non interest bearing and are normally settled on 60-90 days terms. Acceptances are interest bearing and have an average term of six months. There are no other amounts paid / payable towards interest / principal under the MSMED.
- (c) Trade payables Ageing Schedule

	Outstanding for following periods from invoice date				te
Particulars	Less than 1 year	1-2 years	2-3 years	More than 3 years	Total
As at 31 March 2024					
Undisputed total outstanding dues of micro enterprises and small enterprises	4.19	-	-	-	4.19
Undisputed total outstanding dues of creditors other than micro enterprises and small enterprises	628.83	5.99	32.53	12.33	679.68
Disputed dues of creditors other than micro enterprises and small enterprises	-	-	-	-	-
Total	633.02	5.99	32.53	12.33	683.87
As at 31 March 2023					
Undisputed total outstanding dues of micro enterprises and small enterprises	17.04	-	-	-	17.04
Undisputed total outstanding dues of creditors other than micro enterprises and small enterprises	636.25	37.40	3.60	11.49	688.74
Disputed dues of creditors other than micro enterprises and small enterprises	-	-	-	-	-
Total	653.29	37.40	3.60	11.49	705.78



NOTE 20 PROVISIONS

			(₹ in Crores)
		Currer	nt
Par	ticulars	As at 31 March 2024	As at 31 March 2023
(a)	Provision for employee benefits		
	(i) Leave entitlement	20.70	22.05
		20.70	22.05
(b)	Other Provisions		
	(i) Disputed matters (Refer Note 37)	155.75	155.22
	(ii) Other Provisions	0.25	-
		156.00	155.22
Tot	al	176.70	177.27

NOTE 21 REVENUE FROM OPERATIONS

					(₹ in Crores)
Par	ticulars	Year Ended 31 March 2024	Year Ended 31 March 2023		
(a)	Sale of products		3,382.40		3,581.11
(b)	Revenue share from Joint development agreement of real estate project		46.20		-
(c)	Rent from leased properties:				
	Rent from Investment properties (Refer Note 4)	145.70			124.73
	Rent from other assets (Refer Note 33)	49.98			49.98
			195.68		
(d)	Service income		14.50		12.73
				3,638.78	3,768.55
(e)	Other operating revenues :				
	Export benefits		3.40		4.71
	Sale of scrap		11.87		11.87
	Insurance and other claims		0.45		0.05
	Liabilities no longer required written back		0.70		7.21
	Government grants		11.63		16.00
	Gain on sale of Transferable Development Right (TDR)		201.68		-
	Others		10.87		23.03
				240.60	62.87
	Total			3,879.38	3,831.42

Century Textiles and Industries Limited | 359 Integrated Annual Report 2023-24

NOTE 21A DISAGGREGATED REVENUE INFORMATION:

		(₹ in Crores)
Particulars	Year Ended 31 March 2024	Year Ended 31 March 2023
Segment		
Paper and Pulp products	3,375.32	3,571.71
Real Estates (including sale of TDR)	262.38	12.74
Others (Salt and Chemicals)	7.08	9.39
Total revenue from contracts with customers	3,644.78	3,593.84
India	3,375.84	3,287.22
Outside India	268.94	306.62
Total revenue from contracts with customers	3,644.78	3,593.84
Timing of revenue recognition		
Goods transferred at a point in time	3,630.28	3,581.11
Services transferred over time	14.50	12.73
Total revenue from contracts with customers	3,644.78	3,593.84

NOTE 21B

Reconciliation with segment revenue	Textile	Pulp and Paper	Real Estates	Others	Total
Year ended 31 March 2024					
Revenue as per segment	49.98	3,375.32	206.40	7.08	3,638.78
Add : Gain on sale of TDR	-	-	201.68	-	201.68
Less:					
Rent from Investment properties	-	-	(145.70)	-	(145.70)
Rent from other assets	(49.98)	-	-	-	(49.98)
Total revenue from contracts with customers	-	3,375.32	262.38	7.08	3,644.78
Year ended 31 March 2023					
Revenue as per segment	49.98	3,571.71	137.47	9.39	3,768.55
Less:					
Rent from Investment properties	-	-	(124.73)	-	(124.73)
Rent from other assets	(49.98)	-	-	-	(49.98)
Total revenue from contracts with customers	-	3,571.71	12.74	9.39	3,593.84



NOTE 21C CONTRACT BALANCES

		(₹ in Crores)
Particulars	As at 31 March 2024	As at 31 March 2023
Trade receivables	142.43	159.06
Contract liabilities (advance received from residential real estate customers)	948.68	461.08
Contract assets (brokerage on sale of real estates inventories)	111.49	56.12

Significant changes in the contract assets and the contract liabilities during the year are as follows

		(₹ in Crores
Particulars	Year Ended 31 March 2024	Year Ended 31 March 2023
Contract assets		
Opening balance	56.12	17.77
Brokerage paid during the year and not recognized as expenses	55.37	38.35
Closing balance	111.49	56.12
Contract liabilities		
Opening balance	461.08	110.05
Advance received during the year and not recognized as revenue	487.60	351.03
Closing balance	948.68	461.08

NOTE 21D RECONCILING THE AMOUNT OF REVENUE RECOGNISED IN THE STATEMENT OF PROFIT AND LOSS WITH THE CONTRACTED PRICES

Revenue as per contract price	3,770.01	3,736.08
Adjustments		
Discount	(125.23)	(142.24)
Revenue from contract with customers	3,644.78	3,593.84

NOTE 21E REMAINING PERFORMANCE OBLIGATION

In case of residential units, the Company satisfies the performance obligation and recognises revenue at a point in time i.e., upon handover of the residential units. Since the said performance obligation is not satisfied as at March 31, 2024, no revenue has been recognised by the Company on sale of residential units. The Company expects to recognise revenue on sale of residential units in the following time band:

		(₹ in Crores)
Time band	Year Ended 31 March 2024	
More than 3 years	5,299.98	2,359.56
Less than 3 years	-	_

NOTE 22 OTHER INCOME

			(₹ in Crores)
Particulars		Year Ended 31 March 2024	Year Ended 31 March 2023
Dividend on FVTPL Investments	8.94		2.93
Dividend on FVTOCI Investments	1.75		1.76
		10.69	4.69
Interest Income :			
Non current investments at amortised cost	0.47		0.57
On Income tax refund	16.02		-
Other interest income	89.55		39.55
		106.04	40.12
Gain on foreign currency fluctuations and translations (net)		3.62	-
Surplus on sale of property plant and equipments (net)		0.41	0.77
Management consultancy fees		6.95	5.13
Miscellaneous Income		3.65	8.38
Total		131.36	59.09

Provision towards interest on expected unfulfillment of export obligation has been written back.



NOTE 23 COST OF MATERIALS CONSUMED

			(₹ in Crores)
Particulars		Year Ended 31 March 2024	Year Ended 31 March 2023
Raw material consumed			
Opening stock	252.91		160.36
Add: Purchases	2,133.22		2,377.32
	2,386.13		2,537.68
Less: Closing stock	(190.75)		(252.91)
		2,195.38	2,284.77
Less: Discontinued operations (See Note 35)		(431.66)	(530.92)
		1,763.72	1,753.85
Dyes, colour and chemicals consumed			
Opening stock	9.10		17.43
Add: Purchases	299.46		330.83
	308.56		348.26
Less: Closing stock	(6.76)		(9.10)
		301.80	339.16
Less: Discontinued operations (See Note 35)		(28.15)	(40.92)
		273.65	298.24
Packing materials consumed			
Opening stock	4.22		8.79
Add: Purchases	95.76		102.87
	99.98		111.66
Less: Closing stock	(3.65)		(4.22)
		96.33	107.44
Less: Discontinued operations (See Note 35)		(12.66)	(14.51)
		83.67	92.93
Total		2,121.04	2,145.02

NOTE 24 PURCHASE OF TRADED GOODS

(′₹	in	Crores)

Particulars	Year Ended 31 March 2024	
Purchase of traded goods	7.49	2.99

Century Textiles and Industries Limited | 363 Integrated Annual Report 2023-24

NOTE 25 CHANGES IN INVENTORIES OF FINISHED GOODS, WORK-IN-PROGRESS AND STOCK-IN-TRADE

			(₹ in Crores)
Particulars		Year Ended	Year Ended
Falticulais		31 March 2024	31 March 2023
Opening stock :-			
Finished goods	146.65		91.88
Work-in-progress	241.62		235.40
Stock-in-trade	0.68		0.73
		388.95	328.01
Less: Closing stock :-			
Finished goods	148.48		146.65
Work-in-progress	132.41		241.62
Stock-in-trade		-	0.68
		280.89	388.95
		108.06	(60.94)
Less: Proportionate cost of Joint development agreement of			
real estate project		(8.40)	-
Less: Discontinued operations (See note 35)		(118.20)	(34.85)
Total		(1.74)	(95.79)

NOTE 26 EMPLOYEE BENEFITS EXPENSE

		(₹ in Crores)
	Year Ended	Year Ended
Particulars	31 March 2024	31 March 2023
Salaries, wages, bonus, etc.	179.42	168.84
Contributions to provident and other funds (Refer Note 36)	9.66	9.45
Gratuity expenses (Refer Note 36)	2.64	2.82
Staff welfare expenses	10.76	10.11
Total	202.48	191.22

NOTE 27 FINANCE COST

		(₹ in Crores)
Particulars	Year Ended	Year Ended
Particulars	31 March 2024	31 March 2023
Interest on debts and borrowings	112.72	87.39
Unwinding of discount and effect of change in discount rate on provisions	9.92	9.70
Interest on lease liabilities (Refer Note 45)	1.76	1.88
	124.40	98.97
Less: Borrowing costs inventorized (Refer Note below)	(27.98)	(29.45)
Total	96.42	69.52

Note :

The interest rate used to determine the amount of borrowing cost capitalised and inventorized is the weighted average interest rate applicable to the entity's general borrowings during the year i.e. 8.00% (31 March 2023 8.00%)

NOTE 28 DEPRECIATION AND AMORTIZATION EXPENSE

		(₹ in Crores)
Particulars	Year Ended 31 March 2024	Year Ended 31 March 2023
Depreciation of property plant and equipments (Refer Note 3)	164.46	153.70
Depreciation on Investment properties (Refer Note 4)	32.36	32.49
Amortization of Intangible assets (Refer Note 5)	2.04	1.98
Depreciation on Right-of-Use Assets (Note note 3B)	2.48	3.48
Total	201.34	191.65

NOTE 29 OTHER EXPENSES

		(₹ in Crores)
Particulars	Year Ended 31 March 2024	Year Ended 31 March 2023
Consumption of stores and spares	57.34	63.69
Job work charges	18.22	10.50
Power, fuel and water	446.42	560.46
Repairs to buildings	37.61	29.46
Repairs to Machinery	18.28	24.99
Repairs to Other Assets	9.86	4.08
Rent	1.67	1.91
Rates and taxes	13.76	14.27
Insurance	19.35	18.13
Freight, forwarding, octroi, etc.	73.07	84.19
Material Handling Charges	10.61	10.65
Advertisement and publicity	16.21	10.60
Commission	2.28	3.09
Brokerage, discounts, incentives etc.	1.94	0.51
Commission to non executive directors	2.00	2.00
Director's fees and travelling expenses	0.28	0.20
Miscellaneous expenses (Refer Note A & B below)	69.86	63.05
Total	798.76	901.78

NOTE 29 OTHER EXPENSES (Continued)

NOTE A AUDITORS' REMUNERATION:

		(₹ in Crores)
Particulars	Year Ended 31 March 2024	Year Ended 31 March 2023
Statutory Auditors		
As auditors:		
Audit fees	1.30	1.20
Tax audit fees	0.12	0.12
Limited review	0.18	0.18
In other capacity:		
Certificates and other services	0.04	0.03
Reimbursement of expenses	0.04	0.04
	1.68	1.57

NOTE B DETAILS OF CORPORATE SOCIAL RESPONSIBILITY AS PER SECTION 135 (5) OF ACT AND RULES MADE THEREUNDER:

		(₹ in Crores)
Particulars	Year Ended 31 March 2024	Year Ended 31 March 2023
Amount required to be spent by the Company during the year	4.87	4.45
Less: amount of expenditure incurred	4.88	5.18
Shortfall / (excess spend) at the end of the year	(0.01)	(0.73)
Total of previous years shortfall	-	0.73
Cumulative shortfall / (excess) as at year end	(0.01)	-
Nature of CSR activities - Projects on health, education, livelihood and skill development, sanitation, community & rural infrastructure development & promotion of sports		
The movement in the provision during the year is as under:		
Opening liability	-	0.73
Provision recognised for the year	4.87	4.45
Amount spent during the year	(4.88)	(5.18)
Closing liability / (Asset)	(0.01)	-



30 HEDGING ACTIVITIES AND DERIVATIVES

Derivatives not designated as hedging instruments

The Company holds derivative financial instruments such as foreign currency forward to mitigate the risk of changes in exchange rate on foreign currency exposure. The counterparty for these contracts is generally a Bank or a Financial Institution. These derivative financial instrument are valued based on quoted prices for similar asset and liabilities in active markets or inputs that is directly or indirectly observable in the marketplace.

31 EARNINGS PER SHARE (EPS):

		(₹ in Crores)
Particulars	Year Ended 31 March 2024	Year Ended 31 March 2023
Profit for the year attributable to equity shareholders continuing operations	397.36	425.95
Profit for the year attributable to equity shareholders discontinued operations	(246.20)	(57.64)
Profit for the year attributable to equity shareholders	151.16	368.31
a) Basic EPS		
Weighted average number of equity shares outstanding	11,16,95,680	11,16,95,680
Weighted average number of equity shares held by ESOP trust	(11,18,245)	-
Weighted average number of equity shares outstanding for calculation basic EPS	on of 11,05,77,435	11,16,95,680
Basic EPS - Continuing operations (₹ Per Share)	35.94	38.14
Basic EPS - Discontinued operations (₹ Per Share)	(22.27)	(5.16)
Basic EPS - Continuing and discontinued operations (₹ Per Share)	13.67	32.98
b) Diluted EPS		
Weighted average number of equity shares outstanding	11,16,95,680	11,16,95,680
Weighted average number of equity shares held by ESOP trust	(11,18,245)	-
Weighted average number of potential equity shares on exercise of optic	ons 3,31,831	-
Weighted average number of equity shares outstanding for calculation diluted EPS	on of 11,09,09,266	11,16,95,680
Diluted EPS - Continuing operations (₹ Per Share)	35.83	38.14
Diluted EPS - Discontinued operations (₹ Per Share)	(22.20)	(5.16)
Diluted EPS - Continuing and discontinued operations (₹ Per Share)	13.63	32.98

- 32 Revenue expenditure on research and development activities relating to Government recognised in-house research and development laboratories incurred and charged out during the year through the natural heads of account, aggregate ₹ 2.88 crores (31 March 2023: ₹ 4.35 crores).
- 33 During the financial year 2017-18, the Company had entered into an agreement with Grasim Industries Limited ('GIL') granting right to manage and operate the Company's Viscose Filament Yarn ('VFY') business, which is part of Textile segment, for a duration of 15 years commencing from February 1, 2018. As a part of consideration, GIL has paid an upfront Royalty of ₹ 605.00 crores. In addition GIL has also paid the carrying value of net working capital and the interest free security deposit of ₹ 200.00 crores which is repayable after 15 years. With effect from February 1, 2018, GIL have right to use the VFY business assets including its intangible assets for a period of 15 years from the above date. The Company is recognizing royalty income over the period of 15 years.

Pursuant to the agreement, GL shall incur all capital expenditure and commitments involving capital expenditure as may be necessary for the proper, optimum and profitable operation of the VFY Business. In this regard, Company has agreed that all improvement/ capital expenditure done by GL during the tenure of agreement will be transferred to the Company, at such fair value as may be agreed between the Company and GL.

34 TRADE PAYABLES

- (i) ₹ 4.19 Crore (31 March 2023 ₹ 17.04 Crore) due to micro and small enterprises registered under the Micro, Small and Medium Enterprises Development Act, 2006 (MSMED Act). There are no other amounts paid / payable towards interest / principal under the MSMED; and
- (ii) The above information has been determined to the extent such parties have been identified on the basis of the information available with the Company regarding the status of suppliers under the MSMED Act.

35 DISCONTINUED OPERATIONS

Textile Division

During the quarter ended June 30, 2023, the Company had initiated the process to restructure its operations at its Bharuch Textile Division business ('Division') which includes outsourcing Greige Fabric from the third party instead of manufacturing it in the plant. Subsequently, during the year, Board of Directors have approved the proposal for discontinuation of complete operations of the said Division. Accordingly, results of the said Division is disclosed as discontinued operations in the financial results. Further the Company is evaluating all the available option including the sale of plant and machineries and hence the non current assets of the said division is not classified as asset held for sale. As the operations are discontinued, during the year, the Company has assessed the recoverability of Property, plant and equipment and other assets of the said Division and recognized a provision aggregating to ₹ 214.00 Crores as Loss on measurement to net realizable value.

The Company has obtained the valuation report from registered valuer to assess the net realizable value of assets, Plant and Machinery has been valued at realisable value of existing machinery based on market prices. In case of building the entire remaining written down value is provided for impairment on conservative basis since the building are specifically designed for textile business and may not be of any significant use for the potential purchaser.



35 DISCONTINUED OPERATIONS (Continued)

The results of Textile Division unit for the year are presented below : a)

		(₹ in Crores)
Particulars	Year Ended 31 March 2024	Year Ended 31 March 2023
Sales	785.80	946.77
Other operating income	21.32	17.02
Other Income	3.59	2.46
Total Income (A)	810.71	966.25
Cost of materials consumed	472.49	586.35
Purchases of traded goods	60.93	41.65
Changes in inventories of finished goods, work-in-progress and traded goods	123.63	34.85
Employee benefits expense	83.23	75.39
Finance costs	25.72	19.67
Depreciation and amortisation expense	31.67	31.15
Other expenses	177.75	265.86
Total Expenses (B)	975.42	1,054.92
Loss on measurement to net realisable value (C)	214.00	-
Profit before Tax (A-B-C)	(378.71)	(88.67)
Income tax (expense) / credit	132.51	31.03
Profit / (Loss) after income tax	(246.20)	(57.64)

b) The major class of assets and liabilities of Textile Division are as follows.

		(₹ in Crores)
Particulars	Year Ended 31 March 2024	Year Ended 31 March 2023
Assets		
Non Current Assets		
Property, plant and equipments (including CWIP)	118.60	389.84
Financial Assets	1.27	1.73
Other Assets	1.11	1.25
	120.98	392.82
Current Assets		
Inventories	31.71	182.79
Financial Assets	55.63	120.85
Other Assets	19.88	28.48
-	107.22	332.12
Assets classified as held for sale	50.60	-
Total Assets	278.80	724.94

Century Textiles and Industries Limited | 369 Integrated Annual Report 2023-24

35 DISCONTINUED OPERATIONS (Continued)

		(₹ in Crores)
Particulars	Year Ended 31 March 2024	Year Ended 31 March 2023
Liabilities		
Non Current Liabilities		
Financial Liabilities	16.80	-
	16.80	-
Current Liabilities		
Financial Liabilities	151.27	319.09
Provisions	1.03	2.72
Other current liabilities	4.58	3.58
Total Liabilities	156.88	325.39
Total Liabilities	173.68	325.39
Net Asset / (liabilities) directly associated with Textile Division	105.12	399.55

c) The net cash flows of Textile Division are as follows.

		(₹ in Crores)
Particulars	Year Ended 31 March 2024	Year Ended 31 March 2023
Net Cash flow from Operating activities	68.69	27.97
Net Cash flow from Investing activities	(14.12)	(41.71)
Net Cash flow from Financing activities	(52.67)	13.97
Net Cash generated from discontinued operation	1.90	0.23

35A EXCEPTIONAL ITEMS

During the previous year ended 31 March 2023, the Company had transferred its leasehold land in Gujarat to Grasim Industries Limited for a consideration of ₹ 215.85 Crores resulting in a net gain of ₹ 134.21 Crores as an exceptional item after adjusting non-usage charges amounting to ₹ 21.64 Crores and transfer fees amounting to ₹ 37.52 Crores paid to Gujarat Industrial Development Corporation. Further, tax on such gain amounting to ₹ 25.64 Crores was included in the current tax for the previous year.



36 DISCLOSURES PURSUANT TO - "EMPLOYEE BENEFITS"

(a) Defined Contribution Plans:

The Company's contribution to Provident Fund and Superannuation Fund aggregating ₹ 4.26 Crores (31 March 2023: ₹ 5.92 Crores) has been recognised in the Statement of Profit and Loss under the head Employee benefits expense.

(b) Defined Benefit Plans:

(i) Gratuity

The Company has a defined benefit gratuity plan (funded). The Company's defined benefit gratuity plan is a final salary plan for employees, which requires contributions to be made to a separately administered fund. The gratuity plan is governed by the Payment of Gratuity Act, 1972. Under the Act, employee who has completed five years of service is entitled to specific benefit. The level of benefits provided depends on the member's length of service and salary at retirement age. The fund has the form of a trust and it is governed by the Board of Trustees, which consists of an equal number of employee rand employee representatives. The Board of Trustees is responsible for the administration of the plan assets and for the definition of the investment strategy.

Each year, the Board of Trustees reviews the level of funding in the gratuity plan. Such a review includes the assetliability matching strategy and investment risk management policy. This includes employing the use of annuities and longevity swaps to manage the risks. The Board of Trustees decides its contribution based on the results of this annual review. Generally, it aims to have a portfolio mix of equity instruments, property and debt instruments. The Board of Trustees aim to keep annual contributions relatively stable at a level such that no plan deficits (based on valuation performed) will arise.

The significant actuarial assumptions used for the purposes of the actuarial valuations were as follows:

Destinularo	Valuation as at		
Particulars	31 March 2024	31 March 2023	
Employee Attrition rate	2% to 3%	2% to 3%	
Discount rate	7.10%	7.40%	
Expected rate of salary increase	3% to 6%	3% to 6%	

Defined benefit plans – as on 31st March, 2024

			(₹ in Crores)
		Funded F	Plan
Particulars		Gratui	ty
Farticul	liculais	Year Ended Year I	
		31 March 2024	31 March 2023
I. 1	Expense recognised in the Statement of profit and loss		
	Service cost		
	Current service cost	3.00	4.08
	Net interest expense	(0.16)	(0.07)
	Current service cost of discontinued operation	(0.20)	(1.19)
	Components of defined benefit costs recognised in profit or	2.64	2.82
	loss		

36 DISCLOSURES PURSUANT TO - "EMPLOYEE BENEFITS" (Continued)

			Funded F	Plan
_	Gratuity			ty
Part	articulars		Year Ended 31 March 2024	Year Endeo 31 March 2023
	2	Included in Other Comprehensive Income		
		Remeasurement (gain) / Loss	2.70	(1.23
		Return on plan assets	(1.16)	(0.60
		Remeasurement (gain)/loss of Discontinued operation	(1.26)	0.48
		Remeasurement (gain) / Loss	0.28	(1.35
Ι.	Net	asset / (liability) recognised in the Balance Sheet		
	1.	Present value of defined benefit obligation	46.15	52.2
	2.	Fair value of plan assets	47.79	53.03
		Net asset / (liability)	1.64	0.8
II.	Cha	ange in the obligation during the year		
	1.	Present value of defined benefit obligation at the beginning of	52.21	54.04
		the year		
	2.	Expenses recognised in profit and loss account:		
		- Current service cost	3.00	4.0
		- Interest expense / (income)	3.31	3.4
	З.	Recognised in Other Comprehensive Income		
		Remeasurement gains / (losses):		
		i. Financial assumptions	0.64	(1.77
		ii. Experience adjustments	2.06	0.53
	4.	Benefit payments	(15.07)	(8.07
	5.	Transfer in / (out)	-	
		Less : Transferred to Discontinued Operations	-	
		Present value of defined benefit obligation at the end of the	46.15	52.2
		year		
V.	Cha	ange in fair value of assets during the year		
	1.	Fair value of plan assets at the beginning of the year	53.03	53.64
	2.	Expenses recognised in profit and loss account		
		- Expected return on plan assets	4.29	3.4
	З.	Recognised in Other Comprehensive Income		
		Remeasurement gains / (losses)	-	
		- Actual return on plan assets in excess of the expected return	1.16	0.60
	4.	Contributions by employer (including benefit payments recoverable)	4.38	3.39
	5.	Benefit payments	(15.07)	(8.07
_ess	s : Tr	ansferred to Discontined Operations	-	
		e of plan assets at the end of the year	47.79	53.03

Expected contribution during next annual reporting period ₹ 3.08 crores (31 March 2023 ₹ 3.28 Crores)



36 DISCLOSURES PURSUANT TO - "EMPLOYEE BENEFITS" (Continued)

The sensitivity of the defined benefit obligation to changes in the weighted principal assumptions is:

(₹ In Crores)

Principal assumption		Changes in assumption	Impact on defined benefit obligation	
			Increase in assumption	Decrease in assumption
Discount rate	31-Mar-24	1%	(2.07)	2.30
	31-Mar-23	1%	(2.68)	3.03
Salary growth rate	31-Mar-24	1%	2.29	(2.10)
	31-Mar-23	1%	3.01	(2.70)
Withdrawal rate	31-Mar-24	1%	0.27	(0.31)
	31-Mar-23	1%	0.43	(0.49)

Maturity profile of defined benefit obligation for the next 10 years (Undiscounted amount) :

		(₹ in Crores)
Particulars	As at 31 March 2024	As at 31 March 2023
Within 1 year	7.22	8.36
1 - 2 year	7.13	5.85
2 - 3 year	6.01	6.84
3 - 4 year	5.91	5.70
4 - 5 year	5.19	5.96
6 - 10 year	19.22	21.73
Total	50.68	54.44

The fair value of Company's plan asset by category are as follows:

		(₹ in Crores)
Asset category	As at 31 March 2024	As at 31 March 2023
Cash and cash equivalents	0.10	0.10
Debt instruments (quoted)	46.41	51.32
Equity instruments (quoted)	0.22	0.22
Deposits with Insurance companies	1.06	1.39
Total	47.79	53.03

The weighted average duration of the defined benefit obligation as at 31 March 2024 is 5.56 years (31 March 2023 8.30 years)

36 DISCLOSURES PURSUANT TO - "EMPLOYEE BENEFITS" (Continued)

(ii) Provident Fund

In case of certain employees, the Provident fund contribution is made to trusts administered by the Company. In terms of guidance note issued by the Institute of Actuaries of India, the Actuary has provided a valuation of Provident fund liability based on the assumptions listed and determined that there is no shortfall as at 31 March 2024.

The assumptions used in determining the present value of obligation of the interest rate guarantee under deterministic approach are:

		(₹ in Crores)
Particulars	As at 31 March 2024	As at 31 March 2023
Guaranteed interest rate	8.25%	8.15%
Discount rate for the remaining term to maturity of interest portfolio	8.15%	8.50%
Contribution during the year	7.15	7.12

37 PROVISION FOR DISPUTED MATTERS

Provision for disputed matters in respect of known contractual risks, litigation cases and pending assessments in respect of taxes, duties and other levies / claims, the actual outflow of which will depend on the outcome of the respective proceedings. The movements in the above account are summarized below:-

S No.	Nature of liability		-	Amounts utilised / written back during the year	As at 31 March 2024
1	Water Charges	95.33	1.78	(1.78)	95.33
2	Octroi Duty	38.54	-	-	38.54
3	Others	21.35	0.55	(0.02)	21.88
	Total	155.22	2.33	(1.80)	155.75

(₹ in Crores)

(= · _ _

S No.	Nature of liability	1 April 2022		Amounts utilised / written back during the year	As at 31 March 2023
1	Water Charges	95.32	1.80	(1.79)	95.33
2	Octroi Duty	38.54	-	-	38.54
3	Others	20.88	0.55	(0.08)	21.35
	Total	154.74	2.35	(1.87)	155.22



38 CONTINGENT LIABILITIES

(i) Contingent liabilities (to the extent not provided for)

				(₹ in Crores)
Par	ticula	ars	As at 31 March 2024	As at 31 March 2023
Con	nting	ent liabilities - Continuing Operations		
(a)	(i)	Claims against the Company not acknowledged as debts in respect of :		
		- Custom Duty, Goods & Service Tax and Excise Duty	11.77	11.22
		- Sales Tax and Entry Tax	16.17	11.00
		- Others	5.93	6.29
	(ii)	Claims not acknowledged as debts jointly with other members of "Business Consortium of Companies" in which the Company had an interest (proportionate)	27.34	26.51
(b)	Dis	puted income tax matters under appeal	133.34	133.34
(c)	Ind	irect exposure upon the Company		
	- G	uarantee given to Subsidiary Company (Refer Note 40)	900.00	200.00
(d)	ber Pre the effe yet it co Coo	e Code on Social Security, 2020 ('Code') relating to employee hefits during employment and post-employment benefits received sidential assent in September 2020. The Code has been published in Gazette of India. However, the date on which the Code will come into ect has not been notified and the final rules/interpretation have not been issued. The Company will assess the impact of the Code when omes into effect and will record any related impact in the period the de becomes effective. Based on a preliminary assessment, the entity ieves the impact of the change will not be significant.	Amount not determinable	Amount not determinable

The amounts shown above represents the best possible estimates arrived at on the basis of available information. The uncertainties are dependent on the outcome of the different legal processes. The timing of future cash flows will be determinable only on receipt of judgments / decisions pending with various forums/authorities. The Company does not expect any reimbursements against the above.

39 COMMITMENTS

		(₹ in Crores)
Particulars	As at 31 March 2024	As at 31 March 2023
Capital commitments		
Estimated amount of contracts remaining to be executed on capital account and not provided for (Net of advances)	176.35	50.56
(a) Other commitments		
The Company has imported capital goods under the Export promotion capital goods scheme, of the Government of India, at concessional rates of duty on an		
undertaking to fulfill quantified exports in the future years	2.83	74.70

40 RELATED PARTY DISCLOSURE

Relationships:

(a) Where significant influence exists :

(i) M/s Pilani Investment and Industries Corporation Limited (As a Shareholder of the Company directly & indirectly)

(b) Where control / joint control exists :

- (i) Birla Estates Private Limited
- (ii) Avarna Projects LLP
- (iii) Birla Tisya LLP
- (iv) Birla Arnaa LLP
- (v) Birla Century Exports Private Limited
- (vi) Birla Century International LLC
- (vii) Birla Advanced Knits Private Limited
- (viii) CTIL Community Welfare Foundation

(c) Key Management Personnel / Directors :

Executive Directors :

Shri Rajendra Kumar Dalmia - (w.e.f 12.08.2022) Shri J. C. Laddha (upto 11.08.2022)

Non Executive Directors

Shri Kumar Mangalam Birla Smt. Rajashree Birla Shri Rajan A Dalal Shri Yazdi P Dandiwala Shri Sohanlal Kundanmal Jain



40 RELATED PARTY DISCLOSURE (Continued)

Smt. Preeti Vyas Shri J. C. Laddha (from 11.08.2022 to 28.09.2022)

Others

Shri. Snehal Shah (Chief Financial Officer) Shri. Atul Kedia (Company Secretary)

(d) Other Related Parties

(i) Pension & Provident Fund of Century Textiles & Industries Limited

- Pension And Provident Fund Of Century Textiles And Industries Limited

(ii) Gratuity Fund of Century Textiles & Industries Limited

- Century Textiles And Industries Limited Employees Gratuity Fund

(iii) Superannuation Fund of Century Textiles & Industries Limited

- Century Textiles And Industries Limited (Textiles Division) Superannuation Scheme

(iv) Industry House Ltd.

The following table provides the total amount of transactions that have been entered into with related parties for the relevant financial period are disclosed below:

Year Ended 31 March 2024	Year Ended 31 March 2023
1,358.46	250.07
20.12	-
0.02	-
0.01	-
1,180.73	26.07
33.22	-
0.03	-
0.02	-
111.02	37.79
27.91	-
12.80	-
8.23	-
	31 March 2024 31 March 2024 1,358.46 20.12 0.02 0.01 1,180.73 33.22 0.03 0.02 111.02 27.91 12.80

40 RELATED PARTY DISCLOSURE (Continued)

		(₹ in Crores)
Nature of Transaction	Year Ended 31 March 2024	Year Ended 31 March 2023
Interest on (Loan Given)		
Birla Estates Private Limited	75.83	34.93
Avarna Projects LLP	30.84	-
Birla Arnaa LLP	9.62	-
Birla Tisya LLP	5.53	-
Receipt against Interest on Loan Given		
Avarna Projects LLP	44.00	-
Birla Tisya LLP	19.24	-
Birla Arnaa LLP	9.11	-
Revenue share Received		
Birla Estates Private Limited	28.36	30.28
Sales		
Birla Advanced Knits Private Limited	21.15	1.02
Dividend Paid		
M/s Pilani Investment and Industries Corporation Limited	18.49	14.79
Security Deposit		
Birla Advanced Knits Private Limited	13.00	10.00
Provident Fund Contribution		
Pension & Provident fund of Century Textiles & Industries Ltd.	7.15	7.12
Rental Income		
Birla Estates Private Limited	5.98	-
Birla Advanced Knits Private Limited	0.52	-
Gratuity Fund Contribution		
Century Textiles & Industries Ltd. Employee Gratuity Fund	6.35	3.40
Utility Services - Income		
Birla Advanced Knits Private Limited	6.06	-
Remuneration		
Shri R. K. Dalmia (Managing Director)	5.73	5.32
Shri J. C. Laddha	0.26	1.66
Shri. Snehal Shah (Chief Financial Officer)	2.04	1.73
Shri. Atul Kedia (Company Secretary)	0.94	0.90
Facility Management Fees		
Birla Estates Private Limited	4.16	3.85



40 RELATED PARTY DISCLOSURE (Continued)

Nature of Transaction	Year Ended	Year Ended
	31 March 2024	31 March 2023
Amount Written off		
Birla Century Export Private Limited	2.80	-
Amount Written back		
Birla Century International LLC	2.40	-
Job Work Charges		
Birla Advanced Knits Private Limited	2.38	0.36
Overhead recovery fees		
Birla Tisya LLP	1.28	-
Birla Arnaa LLP	0.96	-
Interest on Security Deposit		
Birla Advanced Knits Private Limited	2.14	0.23
Commission to Non Executive Directors		
Shri Yazdi P Dandiwala	0.33	0.33
Smt. Rajashree Birla	0.33	0.33
Smt. Preeti Vyas	0.33	0.33
Shri Kumar Mangalam Birla	0.33	0.33
Shri Rajan A Dalal	0.33	0.33
Shri Sohanlal Kundanmal Jain	0.33	0.33
Shri J. C. Laddha	0.04	-
Loan repaid		
Birla Tisya LLP	1.60	-
Management Fees		
Birla Advanced Knits Private Limited	1.59	1.69
Commission on Guarantee		
Birla Estates Private Limited	0.61	-
Superannuation Contribution		
Century Textiles & Industries Ltd. Superannuation Scheme	0.51	0.37
Rental Expenses		
M/s Industry House Limited	0.29	0.29
Director Sitting Fees		
Shri Yazdi P Dandiwala	0.07	0.05
Shri Rajan A Dalal	0.07	0.05
Shri Sohanlal Kundanmal Jain	0.05	0.04
Smt. Preeti Vyas	0.05	0.03

Century Textiles and Industries Limited Integrated Annual Report 2023-24 379

40 RELATED PARTY DISCLOSURE (Continued)

		(₹ in Crores)
Nature of Transaction	Year Ended 31 March 2024	Year Ended 31 March 2023
Smt. Rajashree Birla	0.04	0.02
Shri Kumar Mangalam Birla	0.01	0.01
Utility Charges		
M/s Industry House Limited	0.13	0.13
Misc. Expenses		
Vyas Giannetti Creative	0.04	-
M/s Industry House Limited	0.00	0.00
Municipal Tax		
M/s Industry House Limited	0.02	-
Investment in Equity		
CTIL Community Welfare Foundation	0.01	-
Donation		
CTIL Community Welfare Foundation	0.01	-
Corpus Fund Contribution		
CTIL Employee Welfare Trust	-	-
Security Deposit Refund		
Birla Advanced Knits Private Limited	5.60	-
Deemed Capital contribution in the subsidiary company		
(ESOP granted to employees of subsidiary company) Birla Estates Private Limited	11.16	-

(₹ in Crores)

Outstanding Balances	As at 31 March 2024	As at 31 March 2023
Guarantees outstanding		
Birla Estates Private Limited	900.00	200.00
Interest on Loan Given		
Avarna Projects LLP	62.38	-
Birla Arnaa LLP	8.37	-
Birla Tisya LLP	2.10	-



40 RELATED PARTY DISCLOSURE (Continued)

		(₹ in Crores)
Outstanding Balances	As at 31 March 2024	As at 31 March 2023
Loan Given		
Birla Estates Private Limited	743.84	566.12
Avarna Projects LLP	189.02	-
CTIL Employee Welfare Trust	94.50	0.00
Birla Arnaa LLP	65.00	-
Birla Tisya LLP	50.00	-
Investment		
Birla Estates Private Limited (Refer Note 6A)	211.16	200.00
M/s Industry House Limited	28.41	26.79
Birla Advanced Knits Private Limited	25.00	25.00
Birla Century Export Private Limited	0.50	0.50
CTIL Community Welfare Foundation	0.01	-
CTIL Employee Welfare Trust	-	-
Payables		
M/s Industry House Limited	0.05	-
Pension & Provident fund of Century Textiles & Industries Ltd.	0.62	0.57
Birla Advanced Knits Private Limited	20.40	15.23
Receivables		
Birla Estates Private Limited	34.80	4.93
Birla Advanced Knits Private Limited	29.77	2.59
Avarna Projects LLP	18.07	-
Birla Tisya LLP	0.66	-
Birla Arnaa LLP	0.48	-
Vyas Giannetti Creative	0.03	-

* Key Managerial Personnel are entitled to post-employment benefits and other long term employee benefits recognised as per Ind AS 19 - 'Employee Benefits' in the financial statements. As these employee benefits are lump sum amounts provided on the basis of actuarial valuation, the same is included above on payment basis.

41 SEGMENT INFORMATION 382

Information about Business Segment - Primary Ä.

Particulars	Textiles	les	Pulp and Paper	d Paper	Real Estate	state	Others	ers	Total	al
	2023-24	2022-23	2023-24 2022-23 2023-24 2022-23	2022-23	2023-24	2022-23	2023-24	2022-23	2023-24 2022-23 2023-24 2022-23 2023-24 2022-23	2022-23
Segment Revenue										
Sales of products	49.98	49.98	3,375.32	3,571.71	207.02	138.07	7.08	9.39	3,639.40	3,769.15
Less: Inter Segment Revenue	1	1	1	1	0.62	09.0	1	1	0.62	0.60
Net Sales from Continuing Operations	49.98	49.98	49.98 3,375.32 3,571.71	3,571.71	206.40	137.47	7.08	9.39	9.39 3,638.78	3,768.55
Sales from Discontinued Operations:										
Textiles	785.80	946.77	1	1	1	I	1	1	785.80	946.77
									4,424.58	4,715.32
Result										
Segment Result of Continuing Operations	34.50	34.67	279.77	464.25	295.06	48.87	1.24	1.89	610.57	549.68
Profit/(Loss) from Discontinued Operations:										
Textiles	(378.71)	(88.67)	1	T	T	T	T	T	(378.71)	(88.67)
									231.86	461.01
Other Information										
Segment Assets	198.83	212.91	2,995.90	3,040.05	2,951.92	2,270.74	25.61	23.61	6,172.26	5,547.31
Segment Assets Discontinued Operations:										
Textiles	275.03	722.75	1	1	1	I	1	1	275.03	722.75
Add: Unallocated common Assets									2,048.20	1,198.99
Total Assets	I								8,495.49	7,469.05
Segment Liabilities	689.14	729.73	469.73	525.46	1,250.63	827.06	12.92	12.13	2,422.42	2,094.38
Segment Liabilities Discontinued										
Operations:										
Textiles	172.51	323.27	I	1	1	I	1	1	172.51	323.27
Add: Unallocated Common Liabilities									1,522.69	866.86
Total Liabilities									4,117.62	3,284.51
Capital Expenditure during the year	11.54	45.48	81.53	78.00	26.29	1.63	I	1	119.36	125.11
(excluding advances) (including										
Discontinued Operations)										
Add: Unallocated Capital Expenditure									1	
									119.36	125.11
Depreciation and amortisation	15.45	15.30	150.86	140.98	33.51	34.33	0.17	0.15	199.99	190.76
Add: Unallocated Depreciation									1.35	0.89

NOTES TO STANDALONE FINANCIAL STATEMENTS FOR THE YEAR ENDED 31 MARCH 2024



41 SEGMENT INFORMATION (Continued)

Adjustments & Eliminations:

Finance income and costs, and fair value gains and losses on financial assets are not allocated to individual segments as the underlying instruments are managed on a group basis.

Current taxes, deferred taxes and certain financial assets and liabilities are not allocated to those segments as they are also managed on a group basis.

Capital expenditure consists of additions of property, plant and equipment, intangible assets and investment properties.

B. Reconciliation of profit

		(₹ in Crores)	
Particulars	Year Ended	Year Ended	
Particulars	31 March 2024	31 March 2023	
Segment profit [A]	610.57	549.68	
Unallocable income / (expense) [B]:			
Employee benefits expense	(20.10)	(18.04)	
Depreciation & amortisation expense	(1.37)	(0.89)	
Other expense	(34.77)	(32.19)	
Other income	127.04	189.29	
Total	70.80	138.17	
Finance cost [C]	(96.42)	(69.52)	
Profit before tax from continuing operations [A+B+C]	584.95	618.33	
Add/(Less): Taxes			
Income Tax (charge) / credit	(187.59)	(192.38)	
Profit after tax from continuing operations	397.36	425.95	
Profit / (Loss) from Discontinued Operations	(378.71)	(88.67)	
Add/(Less): Taxes			
Income Tax (charge) / credit	132.51	31.03	
Profit after tax from discontinuing operations	(246.20)	(57.64)	
Profit for the year	151.16	368.31	

C. Reconciliation of assets & liabilities

				(₹ in Crores)
De	مانيمناه		As at	As at
Pa	Particulars		31 March 2024	31 March 2023
I	(A)	Segment operating assets	6,447.29	6,270.06
		Unallocated assets		
	(B)	Non-current assets		
		Property, plant and equipments	39.00	38.25
		Financial assets		
		Non-current investments	644.39	427.11
		Loans	743.84	566.12

/_ · _ ~

41 SEGMENT INFORMATION (Continued)

			(₹ in Crores)
rticula	ırs	As at 31 March 2024	As at 31 March 2023
	Other financial assets	0.34	8.08
	Non current tax	53.09	54.74
	Other non current assets	0.98	1.03
	Total non-current assets (B)	1,481.64	1,095.33
(C)	Current assets		
	Financial assets		
	Cash and cash equivalents	190.72	23.38
	Bank balances other than above cash & cash equivalents	74.34	61.30
	Investments	282.66	3.00
	Others	10.42	10.12
	Other current assets	8.42	5.86
	Total current assets (C)	566.56	103.66
	Total unallocated assets (B+C)	2,048.20	1,198.99
	TOTAL ASSETS (A + B + C)	8,495.49	7,469.05
(A)	Segment Operating Liabilities	2,594.93	2,417.65
	Unallocated liabilities		
(B)	Non-current liabilities	-	
	Financial liabilities		
	Borrowings	1,278.18	399.09
	Lease liabilities	17.85	19.34
		1,296.03	418.43
	Deferred tax liability (Net)	70.29	63.65
	Total non-current liabilities (B)	1,366.32	482.08
(C)	Current liabilities		
	Financial liabilities		
	Current borrowings	65.94	325.83
	Lease liabilities	2.30	2.26
		68.24	328.09
	Trade payables	36.07	36.76
	Other financial liabilities	35.62	8.81
	Other current liabilities	14.32	8.79
	Provisions	2.12	2.33
	Total current liabilities (C)	156.37	384.78
	Total unallocated liabilities (B+C)	1,522.69	866.86
Tota	al LIABILITIES (A+B+C)	4,117.62	3,284.51



41 SEGMENT INFORMATION (Continued)

D. Secondary segment

I Geographic information

		(₹ in Crores)
Particulars	Year Ended 31 March 2024	Year Ended 31 March 2023
Revenue from external customers		
India	3,369.84	3,461.93
Outside India	268.94	306.62
Total revenue from continuing operations	3,638.78	3,768.55

II Non-current operating assets:

		(₹ in Crores)
Particulars	As at 31 March 2024	As at 31 March 2023
India	3,759.78	4,121.82
Outside India	-	-
Total	3,759.78	4,121.82

Non-current assets for this purpose consist of property, plant and equipment, investment properties and intangible assets.

E. Revenue from major products and services

The following is an analysis of the Company revenue from continuing operations from its major products and services:

		(₹ in Crores)
Sale of Products	Year Ended 31 March 2024	Year Ended 31 March 2023
Pulp & Paper (including paper board / straw board)	3,375.32	3,571.71
Others	7.08	9.39
Rental income including common area maintenance charges	256.38	187.45
Total	3,638.78	3,768.55

Composition of the business segment

Name of the Segment Types of products / services Comprises of :		Types of products / services Comprises of :
a.	Textiles	Textiles" include Yarn & Fabric (Discontinued operations) and Viscose Filament Yarn & Tyre Yarn (Rayon)
b.	Pulp and Paper	Pulp, writing & printing paper , tissue paper and multilayer packaging board
C.	Real Estate	Leased Properties & real estate development
d.	Others	Salt works and Chemicals

41 SEGMENT INFORMATION (Continued)

- **F.** The Board of Directors monitors the operating results of its business units separately for the purpose of making decisions about resource allocation and performance assessment.
- **G.** No single customer contributed 10% or more to the Company's revenue for the year ended 31 March 2024 and 31 March 2023
- **H.** The accounting policies of the reportable segments are the same as the Company's accounting policies described in note 2A.

Segment profit represents the profit before finance cost and tax earned by each segment without allocation of central administration costs and directors' salaries, investment income and finance costs. This is the measure reported to the chief operating decision maker for the purposes of allocation and assessment of segment performance.

42 CAPITAL MANAGEMENT

For the purpose of the Company's capital management, equity includes issued equity capital, convertible preference shares, share premium and all other equity reserves attributable to the equity holders of the Company. The primary objective of the Company's capital management is to maximize the shareholder value. The Company's Capital Management objectives are to maintain equity including all reserves to protect economic viability and to finance any growth opportunities that may be available in future so as to maximize shareholders' value. The Company is monitoring capital using debt equity ratio as its base which is debt to equity. The Company's policy is to keep debt equity ratio below two and infuse capital if and when required through issue of new shares and/or better operational results and efficient working capital management.

Debt-to-equity ratio are as follows:

		(₹ in Crores)
Particulars	31 March 2024	31 March 2023
Debt (including lease liability) (A)	1,364.27	925.47
Equity (B)	4,377.87	4,184.54
Debt to Equity Ratio (A / B)	0.31	0.22

43 FINANCIAL RISK MANAGEMENT FRAMEWORK

The Company's principal financial liabilities, other than derivatives, comprise loans and borrowings, trade and other payables. The Company's principal financial assets include loans, trade and other receivables and cash and cash equivalents that derive directly from its operations. The Company also holds FVTOCI investments and enters into derivative transactions.

The Company is exposed to market risk, credit risk and liquidity risk. The Company's senior management oversees these risks management. The Company's senior management provides assurance that the Company's financial risk activities are governed by appropriate policies and procedures and that financial risks are identified, measured and managed in accordance with the company's policies and risk objectives. All derivative activities for risk management purposes are carried out by teams that have the appropriate skills, experience and supervision. The Board of Directors reviews and agrees policies for managing each of these risks, which are summarised below.

A. Credit Risk

Credit risk is the risk that counter party will not meet its obligation under a financial instrument or customer contract leading to a financial loss. The Company is exposed to credit risk mainly from trade receivables and other financial assets. The Company only deals with parties which has good credit ratings / worthiness based on company's internal assessment.

43 FINANCIAL RISK MANAGEMENT FRAMEWORK (Continued)

The Company has divided parties in two grades based on their performance.

Good: parties with a positive external rating (if available) and stable financial position with no past default is considered in this category.

Doubtful: parties where the company doesn't have information on their financial position or has past trend of default are considered under this category.

The Company has not acquired any credit impaired asset. There was no modification in any financial assets.

(i) Trade receivables

Customer credit is managed by each business division subject to the Company's established policy procedures and control related to customer credit risk management.

Export customers are mainly against Letter of Credit and/or insurance cover on export outstanding is also taken. Generally deposits are taken from domestic debtors. Apart from deposit there is a commission agent area wise. In case any customer defaults the amount is first recovered from deposits, then from the agent's commission. Each outstanding customer receivables are regularly monitored and if outstanding is above due date the further shipments are controlled and can only be released if there is a proper justification. The carrying amount and fair value of security deposit amounts to ₹ 59.46 crores (31 March 2023: ₹ 73.69 crores) as it is payable on demand.

The Company evaluates the concentration of risk with respect to trade receivables as low, as its customers are located in several jurisdictions and industries and operate in largely independent markets and their credit worthiness are monitored at periodical intervals. The maximum exposure to credit risk at the reporting date is the carrying value of each class of financial assets.

The Company has recognised loss allowance provision on trade receivables amounting to ₹ 9.27 Crs during the year (31 March 2023 ₹ 14.49 Crs) as there was no reasonable expectations of recovery and were outstanding for more than 360 days from becoming due.

As at 31 March 2024	Less Then 180 Days	More Then 180 Days
Expected loss rate	1.60%	65.51%
Gross carrying amount	129.94	42.24
Loss allowance provision	2.08	27.67

(₹ in Crores)

(₹ in Crores)

As at 31 March 2023	Less Then 180 Days	More Then 180 Days
Expected loss rate	0.00%	49.51%
Gross carrying amount	134.40	48.84
Loss allowance provision	-	24.18

Reconciliation of loss allowance provision for trade receivables

43 FINANCIAL RISK MANAGEMENT FRAMEWORK (Continued)

		(₹ in Crores)
Particulars	31 March 2024	31 March 2023
Balance as at beginning of the year	24.18	13.31
On receivables originated in the year	9.27	14.49
Amounts recovered / written back during the year	(3.70)	(3.62)
Balance at end of the year (continuing operations)	29.75	24.18

(ii) Other Financial Assets

Credit risk from balances with banks is managed by Company's treasury department in accordance with the Company policy. Investment of surplus funds are made only in approved Mutual Funds and that too in liquid funds. As soon as the fund reaches to a reasonable level the Company repays its working capital borrowing by redeeming the liquid fund. The other financial assets are from various forum of Government authorities and are released by Government authorities on completion of relevant terms and conditions for the release of outstanding.

B. MARKET RISK

Market risk is the risk that the fair value of future cash flows of a financial instrument will fluctuate because of changes in market prices. Market risk comprises of three types of risks – interest rate risk, currency risk and other price risk in a fluctuating market environment. Financial instrument affected by market risks includes loans and borrowings, deposits, FVTOCI Investments, derivatives and other financials assets.

The Company has designed risk management frame work to control various risks effectively to achieve the business objectives. This includes identification of risk, its assessment, control and monitoring at timely intervals.

The sensitivity analyses in the following sections relates to the outstanding balance as at 31 March 2024 and 31 March 2023

The sensitivity analyses have been prepared on the basis that the amount of net debt, the ratio of fixed to floating interest rates of the debt and derivatives and the proportion of financial instruments in foreign currencies are all constant in place at 31 March 2024.

The sensitivity of the relevant profit or loss before tax item is the effect of the assumed changes in respective market risks. This is based on the financial assets and financial liabilities held at 31 March 2024 and 31 March 2023

(i) Currency Risk

This is the risk that the Company may suffer losses as a result of adverse exchange rate movement during the relevant period. As a policy, Company is covering all foreign exchange risk on account of import and loans so that Company may not be put to any loss situation due to adverse fluctuations in currency rates. There is periodical review of foreign exchange transactions and hedging by the Company's executives.

Foreign Currency Sensitivity

The following tables demonstrate the sensitivity to a reasonably possible change in USD, EUR and GBP exchange rates, with all other variables held constant. The impact on the Company's profit before tax is due to changes in the fair value of monetary assets and liabilities including non-designated foreign currency derivatives. The Company evaluates exchange rate exposure arising from foreign currency transactions. The company follows established risk management policies and standard operating procedures. The company's exposure to foreign

43 FINANCIAL RISK MANAGEMENT FRAMEWORK (Continued)

currency changes for all other currencies is not material.

			(₹ In crores)
	Currency	Change in rate	Effect on profit before tax
31 March 2024	USD	+5%	3.33
	USD	-5%	(3.33)
	EUR	+5%	(0.06)
	EUR	-5%	0.06
	GBP	+5%	0.01
	GBP	-5%	(0.01)
31 March 2023	USD	+5%	2.63
	USD	-5%	(2.63)
	EUR	+5%	(0.03)
	EUR	-5%	0.03

	As at 31 Ma	arch 2024	As at 31 March 2023		
Outstanding foreign currency exposures	Foreign Currency (in millions)	₹ in crore	Foreign Currency (in millions)	₹ in crore	
Trade Receivables					
USD	3.57	29.73	2.30	18.87	
GBP	0.02	0.19	-	-	
Trade Payables					
USD	6.54	54.76	7.16	58.83	
Euro	0.12	1.11	0.07	0.61	
Others	0.02	0.23	0.03	0.23	

The following table gives details in respect of outstanding foreign exchange forward contracts

			31 March 2024		
Forward Contracts	Buy / Sell	Foreign Currency (in millions)	Nominal value (₹ in Crores)	Fair value (₹ in Crores)	
In USD	Buy	11.02	91.65	0.37	
		31 March 2023			
			31 March 2023		
Forward Contracts	Buy / Sell	Foreign Currency (in millions)	31 March 2023 Nominal value (₹ in Crores)	Fair value (₹ in Crores)	

43 FINANCIAL RISK MANAGEMENT FRAMEWORK (Continued)

(ii) Interest rate risk

The Company manages interest rate risk by having a balanced portfolio of fixed and variable rate of interest on loans and borrowings. To manage this, Company has issued fixed rate bonds and loans taken from banks are linked to MCLR rate of the bank, which are variable.

Interest rate sensitivity

The following table demonstrates the sensitivity to a reasonably possible change in interest rates on that portion of loans and borrowings affected. With all other variables held constant, the Company's profit before tax is affected through the impact on floating rate borrowings, as follows:

	Currency	Increase /	Effect on profit
		decrease in	before tax
		basis points	
31 March 2024	INR	+50	(1.42)
	INR	-50	1.42
31 March 2023	INR	+50	(1.27)
	INR	-50	1.27

			(₹ in Crores)
Particulars	Total	Floating rate	Fixed rate
	Borrowings	Borrowings	Borrowings
As at 31 March 2024	1,344.12	283.50	1,060.62
As at 31 March 2023	903.87	254.92	648.95

The assumed movement in basis points for the interest rate sensitivity analysis is based on the currently observable market environment, showing a significantly higher volatility than in prior years.

(iii). Equity Price Risk

The Company is exposed to equity price risks arising from equity investments. Equity investments are held for strategic rather than trading purposes. The Company does not actively trade these investments.

C. LIQUIDITY RISK

(i) Liquidity risk management

The Company manages liquidity risk by continuously monitoring forecast and actual cash flows on daily, monthly and yearly basis. The Company ensures that there is a free credit limit available at the start of the year which is sufficient for repayments getting due in the ensuing year. Loan arrangements, credit limits with various banks including working capital and monitoring of operational and working capital issues are always kept in mind for better liquidity management

(ii) Maturities of financial liabilities

The following tables detail the Company's remaining contractual maturity for its non-derivative financial liabilities with agreed repayment periods. The amount disclosed in the tables have been drawn up based on the



43 FINANCIAL RISK MANAGEMENT FRAMEWORK (Continued)

undiscounted cash flows of financial liabilities based on the earliest date on which the Company can be required to pay.

To the extent that interest flows are floating rate, the undiscounted amount is derived from interest rate curves at the end of the reporting period. The contractual maturity is based on the earliest date on which the Company may be required to pay.

(₹ in Crore						t in Crores)
As at 31 March 2024	On Demand	Less than 1 Year	1-3 Years	3 Years to 5 Years	5 years and above	Total
(a) Non Derivative financial instruments						
Long term borrowings (including current maturities of long-term debt)	-	137.63	1,333.72	76.01	-	1,547.36
Short term borrowings						
Cash credit facilities/ working capital demand loan	8.94	-	-	-	-	8.94
Line of Credit	-	25.00	-	-	-	25.00
Trade payables						
Trade payables - micro and small enterprises	-	4.19	-	-	_	4.19
Trade payables - other than micro and small enterprises	-	679.68	-	-	-	679.68
Other financial liabilities						
Deposits from dealers and agents	59.46	-	-	-	-	59.46
Deposits against rental arrangements	-	82.04	26.74	8.28	94.76	211.82
Other Interest accrued	-	36.89	-	-	-	36.89
Unclaimed / unpaid dividends	-	1.47	-	-	-	1.47
Creditors for capital supplies / services	-	10.29	-	-	-	10.29
Other current liabilities	-	12.01	0.49	-	-	12.50
Total	68.40	989.20	1,360.95	84.29	94.76	2,597.60

Century Textiles and Industries Limited Integrated Annual Report 2023-24 391

43 FINANCIAL RISK MANAGEMENT FRAMEWORK (Continued)

					(₹	t in Crores)
As at 31 March 2023	On Demand	Less than 1 Year	1-3 Years	3 Years to 5 Years	5 years and above	Total
(a) Non Derivative financial instruments						
Long term borrowings (including current maturities of long-term debt)	-	319.25	486.56	-	_	805.81
Short term borrowings						
Cash credit facilities/ working capital loan	133.69	-	-	-	-	133.69
Pre-shipment, Post-shipment facilities	-	30.00	-	-	-	30.00
Commercial paper	-	35.00	-	-	-	35.00
Trade payables						
Trade payables - micro and small enterprises	-	17.04	-	-	-	17.04
Trade payables - other than micro and small enterprises	-	688.74	-	-	-	688.74
Other financial liabilities						
Deposits from dealers and agents	73.69	-	-	-	-	73.69
Deposits against rental arrangements	-	66.83	23.99	2.65	200.00	293.47
Other Interest accrued	-	9.74	-	-	-	9.74
Unclaimed / unpaid dividends	-	1.67	-	-	-	1.67
Creditors for capital supplies / services	-	20.82	-	-	-	20.82
Other current liabilities	-	7.02	0.49	-	-	7.51
Total	207.38	1,196.11	511.04	2.65	200.00	2,117.18

(iii) Maturities of financial assets

The following table details the Company's expected maturity for its non-derivative financial assets. The table has been drawn up based on the undiscounted contractual maturities of the financial assets including interest that will be earned on those assets. The inclusion of information on non-derivative financial assets is necessary in order to understand the Company's liquidity risk management as the liquidity is managed on a net asset and liability basis.



43 FINANCIAL RISK MANAGEMENT FRAMEWORK (Continued)

(₹ in Crore						
As at 31 March 2024	On Demand	Less than 1 Year	1-3 Years	3 Years to 5 Years	-	Total
(a) Non derivative financial instruments						
Trade receivables	-	142.43	-	-	-	142.43
Other bank balances	1.47	20.59	-	-	-	22.06
Loans	-	59.51	803.35	-	-	862.86
Other financial assets						
Security deposits	0.07	-	-	9.96	-	10.03
Interest subsidy	-	10.05	-	-	-	10.05
Unbilled revenue	-	1.51	1.80	-	-	3.31
Bank deposits more than 12 months	-	-	54.23	-	-	54.23
Others	-	41.43	-	-	-	41.43
Finance lease receivables	-	0.69	2.02	-	-	2.71
Total	1.54	276.21	861.40	9.96	-	1,149.11

					(₹	t in Crores)
As at 31 March 2023	On Demand	Less than 1 Year	1-3 Years	3 Years to 5 Years	5 years and above	Total
(a) Non derivative financial instruments						
Trade receivables	-	159.06	-	-	-	159.06
Other bank balances	1.67	59.63	-	-	-	61.30
Loans	-	45.29	611.41	-	-	656.70
Other financial assets						
Security deposits	1.14	-	-	6.52	-	7.66
Interest subsidy	-	10.45	-	-	-	10.45
Unbilled revenue	-	1.50	1.87	-	-	3.37
Bank deposits more than 12 months	-	-	9.91	-	-	9.91
Others	-	7.16	-	-	-	7.16
Finance lease receivables	-	-	1.48	-	-	1.48
Total	2.81	283.09	624.67	6.52	-	917.09

44 FAIR VALUE MEASUREMENT

Fair value of financial assets and financial liabilities

(₹ in Crores)

	31 March	2024	31 March 2023		
Particulars	Carrying value	Fair value	Carrying value	Fair value	
Financial assets					
Financial assets measured at fair value through OCI:				·······	
Investments					
Quoted equity shares	360.03	360.03	157.33	157.33	
Unquoted equity shares	42.38	42.38	38.46	38.46	
Financial assets measured at Fair value through profit and loss:					
Investment in mutual funds	282.66	282.66	3.00	3.00	
Financial assets at amortised cost for which fair value are disclosed					
Government and trust securities	5.82	5.82	5.82	5.82	
Loans	743.84	743.84	566.12	566.12	
Other financial assets					
Security deposit	10.03	10.03	7.66	7.66	
Interest subsidy and Interest receivable	10.05	10.05	10.45	10.45	
Unbilled revenue	3.31	3.31	3.37	3.37	
Finance lease	2.71	2.71	1.48	1.48	
Bank deposits more than 12 months	54.23	54.23	9.91	9.91	
Others	41.43	41.43	7.16	7.16	
Trade receivables	142.43	142.43	159.06	159.06	
Cash and cash equivalents	190.72	190.72	23.38	23.38	
Other bank balances	22.06	22.06	61.30	61.30	
Total	1,911.70	1,911.70	1,054.50	1,054.50	



44 FAIR VALUE MEASUREMENT (Continued)

				(₹ in Crores)	
Particulars	31 March	2024	31 March 2023		
Particulars	Carrying value	Fair value	Carrying value	Fair value	
Financial liabilities					
Financial liabilities at amortised cost for which fair					
value are disclosed					
Floating rate borrowings (including current maturities					
and Interest accrued)	284.82	284.82	254.92	254.92	
Fixed rate borrowings (including current maturities					
and Interest accrued)	1,093.61	1,093.49	655.91	633.32	
Lease liabilities (current and non current)	20.15	20.15	21.60	21.60	
Trade payables	683.87	683.87	705.78	705.78	
Other financial liabilities					
Deposits from dealers and agents	59.46	59.46	73.69	73.69	
Deposits against rental arrangements	209.32	209.45	176.23	168.58	
Other interest accrued	2.58	2.58	2.78	2.78	
Unclaimed / unpaid dividends	1.47	1.47	1.67	1.67	
Creditors for capital supplies/services	10.29	10.29	20.82	20.82	
Other liabilities	12.50	12.50	7.51	7.51	
Total	2,378.07	2,378.08	1,920.91	1,890.67	

The management assessed that cash and cash equivalents, trade receivables, trade payables, cash credit and all other current financial assets and liabilities approximates their carrying amounts largely due to the short-term maturities of these instruments.

The fair value of the financial assets and liabilities are included at the amount at which the instrument could be exchanged in a current transaction between willing parties, other than in a forced or liquidation sale. The following methods and assumptions were used to estimate the fair values:

- (i) Receivables are evaluated by the company based on parameters such as interest rates and individual credit worthiness of the customer. Based on this evaluation, allowances are taken into account for the expected credit losses of these receivables.
- (ii) The fair value of loans from banks and other financial liabilities, security deposit, as well as other financial liabilities is estimated by discounting future cash flows using rates currently available for debt on similar terms, credit risk and remaining maturities.
- (iii) The fair values of the unquoted equity instruments have been estimated using a net adjusted fair value method. The valuation requires management to make certain assumptions about the assets, liabilities, investments of Investee Company. The probabilities of the various assumptions can be reasonably assessed and are used in management's estimate of fair value for these unquoted equity investments based on the best information available to the Company.
- (iv) The fair values of quoted equity instruments are derived from quoted market prices in active markets.
- (v) The Company enters into foreign exchange forward contracts which are valued using valuation techniques, which employs the use of market observable inputs.

44 FAIR VALUE MEASUREMENT (Continued)

(vi) The fair value of floating rate borrowings are determined by using discounted cash flow method using discount rate that reflects the issuer's borrowing rate at the end of the reporting period. As the Company's interest rates changes with the change in market interest rate, there is no material difference in carrying value and fair value. The own non performance risk as at 31 March 2024 was assessed to be insignificant.

(₹ in Crores)

Fair value measurement hierarchy of financial assets and financial liabilities

	Fair value hierarchy as at 31 March 2024						
Particulars	Level 1	Level 2	Level 3	Total			
Financial assets							
Financial assets measured at fair value through OCI:							
Investments							
Quoted equity shares	360.03	-	-	360.03			
Unquoted equity shares	-	-	42.38	42.38			
Financial assets measured at Fair value through profit and loss:							
Investment in mutual funds	282.66	-	-	282.66			
Financial assets at amortised cost for which fair value are disclosed							
Government and trust securities	-	5.82	-	5.82			
Loans	-	743.84	-	743.84			
Other financial assets							
Security deposit	-	10.03	-	10.03			
Interest subsidy and Interest receivable	-	10.05	-	10.05			
Unbilled revenue	-	3.31	-	3.31			
Finance lease	-	2.71	-	2.71			
Bank Deposits with more than 12 months maturity	-	54.23	-	54.23			
Others	-	41.43	-	41.43			
Trade receivables	-	142.43	-	142.43			
Cash and cash equivalents	-	190.72	-	190.72			
Other bank balances	-	22.06	-	22.06			
Total	642.69	1,226.63	42.38	1,911.70			



44 FAIR VALUE MEASUREMENT (Continued)

				(₹ in Crores)		
Destinden	Fair value hierarchy as at 31 March 2024					
Particulars	Level 1	Level 2	Level 3	Total		
Financial liabilities						
Financial liabilities at amortised cost for which Fair value are disclosed						
Floating rate borrowings (including current maturities and Interest accrued)	-	284.82	-	284.82		
Fixed rate borrowings (including current maturities and Interest accrued)	-	1,093.49	-	1,093.49		
Lease liabilities (current and non current)	-	20.15	-	20.15		
Trade payables	-	683.87	-	683.87		
Other financial liabilities						
Deposits from dealers and agents	-	59.46	-	59.46		
Deposits against rental arrangements	-	209.45	-	209.45		
Other interest accrued	-	2.58	-	2.58		
Unclaimed / unpaid dividends	-	1.47	-	1.47		
Creditors for capital supplies/services	-	10.29	-	10.29		
Other liabilities	-	12.50	-	12.50		
Total	-	2,378.08	-	2,378.08		

Century Textiles and Industries Limited Integrated Annual Report 2023-24 397

44 FAIR VALUE MEASUREMENT (Continued)

Fair value measurement hierarchy of financial assets and financial liabilities

(₹ in Crores)

	Fair value hierarchy as at 31 March 2023			
Particulars	Level 1	Level 2	Level 3	Total
Financial assets				
Financial assets measured at fair value through OCI:				
Investments				
Quoted equity shares	157.33	-	-	157.33
Unquoted equity shares	-	-	38.46	38.46
Financial assets measured at Fair value through profit and loss:				
Investment in mutual funds	3.00	-	-	3.00
Financial assets at amortised cost for which fair value are disclosed				
Government and trust securities	-	5.82	-	5.82
Loans	-	566.12	-	566.12
Other financial assets				
Security deposit	-	7.66	-	7.66
Interest subsidy and Interest receivable	-	10.45	-	10.45
Unbilled revenue	-	3.37	-	3.37
Finance lease	-	1.48	-	1.48
Bank Deposits with more than 12 months maturity	-	9.91	-	9.91
Others	-	7.16	-	7.16
Trade receivables	-	159.06	-	159.06
Cash and cash equivalents	-	23.38	-	23.38
Other bank balances	-	61.30	-	61.30
Total	160.33	855.71	38.46	1,054.50



44 FAIR VALUE MEASUREMENT (Continued)

				(₹ in Crores)
Dertieulere	Fair value hierarchy as at 31 March 2023			
Particulars	Level 1	Level 2	Level 3	Total
Financial liabilities				
Financial liabilities at amortised cost for which fair				
value are disclosed				
Floating rate borrowings (including current				
maturities and Interest accrued)	-	254.92	-	254.92
Fixed rate borrowings (including current maturities				
and Interest accrued)	-	633.32	-	633.32
Lease liabilities (current and non current)	-	21.60	-	21.60
Trade payables	-	705.78	-	705.78
Other financial liabilities				
Deposits from dealers and agents	-	73.69	-	73.69
Deposits against rental arrangements	-	168.58	-	168.58
Other interest accrued	-	2.78	-	2.78
Unclaimed / unpaid dividends	-	1.67	-	1.67
Creditors for capital supplies/services	-	20.82	-	20.82
Other liabilities	-	7.51	-	7.51
Total	-	1,890.67	-	1,890.67

Fair Valuation Techniques and Inputs used - recurring Items

Financial assets/	Fair valu	e as at	Fair value	Valuation	Significant	Relationship of unobservable
financial liabilities measured at Fair value	31 March 2024	31 March 2023	hierarchy	technique(s) and key input(s)	unobservable input(s)	inputs to fair value and sensitivity
Financial assets Investments Unquoted equity	42.38	38.46	Level 3	Replacement Cost Method	Investment property held by investee	5% (31 March 2023: 5%) increase (decrease) in the fair value of investment property would
investments Total financial assets	42.38	38.46			companies	result in increase (decrease) in fair value of unquoted equity investment by ₹ 1.42 Crore (31 March 2023 ₹ 1.34 Crore)

There were no transfers between level 1 and level 2 for recurring fair value measurements during the year. For transfers in and out of level 3 measurements, refer example below.

There were no significant inter-relationships between unobservable inputs that materially affects fair values.

Reconciliation of fair value measurement of unquoted equity shares classified as FVTOCI assets:

		(₹ in Crores)
Particulars	31 March 2024	31 March 2023
Opening	38.46	38.50
Re-measurement recognised in OCI	3.92	(0.04)
Closing	42.38	38.46

45 DISCLOSURE UNDER IND AS 116 " LEASES ":

Lessee:

The Company has lease contracts for lands & buildings used in its operations. Leases of land and building generally have lease terms between 3 and 99 years. Generally, the Company is restricted from assigning and subleasing the leased assets.

		(₹ in Crores)
Amount recognized in statement of profit or loss	For the year ended 31 March 2024	•
Depreciation of right-of-use assets	2.57	3.57
Interest on lease liabilities (including interest on reclassified prepayments)	1.76	1.88
Expenses related to short term leases	1.79	2.03
Total	6.12	7.48

The following table sets out the maturity analysis of lease liability to be paid after the reporting date:

		(₹ in Crores)
Particulars	31 March 2024	31 March 2023
Less than 1 year	3.10	3.22
1-3 years	4.06	4.01
3-5 years	3.75	3.79
5 years and above	48.99	52.10
Total as at 31 March	59.90	63.12

Set out below are the carrying amounts of lease liabilities (included under interest-bearing loans and borrowings) and the movements during the period:

		(₹ in Crores)
Particulars	31 March 2024	31 March 2023
As at 1 April	21.60	20.76
Additions	-	2.99
Accretion of interest	1.76	1.88
Payments	(3.21)	(4.03)
As at 31 March	20.15	21.60
Current	2.30	2.26
Non-current	17.85	19.34

		(₹ in Crores)
Amount recognized in statement of cash flows	For the year ended	For the year ended
	31 March 2024	31 March 2023
Total cash outflow of leases	3.21	4.06

Lessor - Operating Lease:

The Company has significant leasing arrangements in respect of operating leases for premises. These are non cancellable leases with a lock in period of minimum three years. Most of the leases are renewable for a further period on mutually agreeable



45 DISCLOSURE UNDER IND AS 116 " LEASES ": (Continued)

terms and also include escalation clauses on renewal. The Company has entered into operating leases for its Investment property. These typically have lease terms of between 1 to 4 years. The Company has recognized an amount of ₹ 145.7 Crore (31 March 2023 ₹ 124.73 Crore) as rental income for operating lease during the year ended March 31, 2024.

Future minimum rentals receivable under non-cancellable operating leases are, as follows:

		(₹ in Crores)
Particulars	31 March 2024	31 March 2023
Less than a year	18.17	39.88
One to two years	12.41	11.92
Two to three years	4.20	6.16
Three to four years	2.37	3.69
Four to five years	0.52	2.37
Total (A)	37.67	64.02
More than five years (B)	3.89	4.41
Total (A +B)	41.56	68.43

Lessor - Finance Lease:

The Company has entered into Finance leases arrangement for leasehold improvement in investment property. These leases have terms of between three and five years

Amount receivable under Finance Lease:

		(₹ in Crores)
Particulars	31 March 2024	31 March 2023
Less than a year	0.69	-
One to two years	1.02	0.55
Two to three years	0.96	1.36
Three to four years	0.28	-
Four to five years	0.04	-
More than five years	0.27	-
Total	3.26	1.91
Unearned Finance Income	(0.55)	(0.43)
Present value of minimum lease payment receivable	2.71	1.48

46 SHARE BASED PAYMENTS (ESOP)

During the year, the Nomination and Remuneration Committee ("Committee") of the Board of Directors of the Company has approved on 22nd June, 2023, and 01st December 2023, grant of 12,27,535 Stock Options in aggregate to the eligible employee(s) of Wholly Owned Subsidiary of the Company viz. Birla Estates Private Limited under the CTIL Employee Stock Option Scheme 2023 ('the Scheme').

The Scheme is implemented through the CTIL Employee Welfare Trust. The Trust has purchased 12,52,480 equity shares of the Company from market as per the Scheme. The Company considered Trust as its extension and shares held by the said Trust are treated as treasury shares which has been adjusted with the other equity. The details of the Scheme are given hereunder.

46 SHARE BASED PAYMENTS (ESOP) (Continued)

Particulars	Option 1	Option 2
No. of Options Granted	2,82,839	9,44,696
Grant Date	22-06-2023 &	22-06-2023 &
	01-12-2023	01-12-2023
Exercise Price (Rupee Per Share)	758.55	758.55
Market Price on the Date of Grant (₹)	827.45	827.45
Fair Value on the Date of Grant of Option (₹ Per Share)	400.25	178.8
Method of Settlement	Equity	Equity
Method of Accounting	Fair Value	Fair Value
Graded Vesting Plan	1/3 each, over 3 years	Achievement of
		performance milestone
		and 2 Years
Normal Exercise Period	5 years from the date	6 years from the date of
	of grant	grant

Movement of Options Granted along with Weighted-Average Exercise Price (WAEP)

Particulars	Current Year	Current Year		
	Nos	WAEP (Rs)		
Outstanding at the beginning of the year	-	-		
Granted during the year	12,27,535	758.55		
Exercised during the year	-	-		
Lapsed/Cancelled during the year	-	-		
Outstanding at the end of the year	12,27,535	758.55		
Options: Unvested at the end of the year	-	-		
Exercisable at the end of the year	-	-		

Fair Valuation

The fair value of options used to compute proforma net income and earnings per equity share has been done by an independent Valuer on the date of grant using Black-Scholes Model and Monte Carlo simulation approach.

The Key Assumptions in Black-Scholes Model and Monte Carlo simulation approach for calculating fair value as on the date of grant are:

ESOS-2023	Options	Options
	Tranche I	Tranche II
Method Used	Black-Scholes Model	Monte Carlo simulation
		approach
Risk-Free Rate	6.92%	6.92%
Option Life (Years)	1/3 each, over 3 years	Achievement of
		performance milestone
		and 2 Years
Expected Volatility	46.27%	32.06%
Dividend Yield	0.75%	0.75%

Employee Stock Options expenses of ₹ 11.16 Crores (31 March 2023 - Nil) has been recognised as deemed capital contribution in the Subsidiary Company (Refer Note 6A).



47 RATIO ANALYSIS AND ITS ELEMENTS

Ratio	Numerator	Denominator	31-Mar-24	31-Mar-23	% change	Reason for variance
Current ratio	Current Assets	Current Liabilities	1.44	1.05	37.14%	Due to increase in real estates inventory on account of Real Estates project development and increase in liquid fund investments
Debt- Equity Ratio	Total Debt	Shareholder's Equity	0.31	0.22	40.91%	Due to increase in debt on account of issue of Non Convertible debentures and term Ioan for Real Estates projects
Debt Service Coverage ratio	Earnings for debt service = Net profit after taxes + Non- cash operating expenses	Debt service = Interest & Lease Payments + Principal Repayments	1.58	0.96	64.58%	Due to decrease in scheduled repayment of long term debt as compare to previous year
Return on Equity ratio	Net Profits after taxes	Average Shareholder's Equity	0.04	0.09	-60.77%	Refer Note (a)
Inventory Turnover ratio	Cost of goods sold	Average Inventory	4.07	4.00	1.75%	
Trade Receivable Turnover Ratio	Net sales = Gross sales - sales return	Average Trade Receivable	29.35	24.80	18.35%	
Trade Payable Turnover Ratio	Net purchases = Gross purchases + other expenses - purchase return	Average Trade Payables	5.77	5.66	1.94%	
Net Capital Turnover Ratio	Net sales = Total sales - sales return	Working capital = Current assets – Current liabilities (Excluding current borrowings)	4.45	11.65	-61.79%	Due to increase in real estates inventory on account of Real Estates projects developments
Net Profit ratio	Net Profit	Net sales = Total sales - sales return	3.23%	7.68%	-57.94%	Refer Note (a)
Net Profit ratio before exceptional items	Net Profit before exceptional items (net of tax expense)	Net sales = Total sales - sales return	6.20%	5.42%	14.46%	Refer Note (a)
Return on Capital Employed	Earnings before interest and taxes	Capital employed = Net worth + Total Debt - Deferred tax asset	0.10	0.10	-3.41%	
Return on Investment	Interest (Finance Income)	Investment	7.55%	4.60%	64.15%	Due to increase in Investment in liquid fund investments and Loan given to Subsidiaries

47 RATIO ANALYSIS AND ITS ELEMENTS (Continued)

NOTES :

(a) Due to discontinuation of textile business during the year, the Company has assessed the recoverability of Property, plant and equipment and other assets of the said Division and recognized a provision aggregating to ₹ 214.00 Crores as Loss on measurement to net realizable value and in previous year, the Company has recorded exceptional gain on account of transfer of leasehold land of ₹134.21 crores. Accordingly, all ratios related to cash flows, revenue and profitability of the Company has been impacted as compared to previous year.

48 OTHER STATUTORY INFORMATION

- The Company does not have any Benami property, where any proceeding has been initiated or pending against the (i) Company for holding any Benami property.
- The Company does not have any transactions with companies struck off. (ii)
- The Company does not have any charges or satisfaction which is yet to be registered with ROC beyond the statutory (iii) period.
- (iv) The Company has not traded or invested in Crypto currency or Virtual Currency during the financial year.
- The Company has not advanced or loaned or invested funds to any other person(s) or entity(ies), including foreign entities (v)(Intermediaries) with the understanding the Intermediary shall:
 - (a) directly or indirectly lend or invest in other persons or entities identified in any manner whatsoever by or on behalf of the company (Ultimate Beneficiaries) or
 - provide any guarantee, security or the like to or on behalf of the Ultimate Beneficiaries (b)
- (vi) The Company has not received any fund from any person(s) or entity(ies), including foreign entities (Funding Party) with the understanding (whether recorded in or otherwise) that the Company shall:
 - (a) directly or indirectly lend or invest in other persons or entities identified in any manner whatsoever by or on behalf of the Funding Party (Ultimate Beneficiaries) or
 - (b) provide any guarantee, security or the like on behalf of the Ultimate Beneficiaries
- (vii) The Company does not have any such transaction which is not recorded in the books of accounts that has been surrendered or disclosed as income during the year in the tax assessments under the Income Tax Act, 1961 (such as, search or survey or any other relevant provisions of the Income Tax Act, 1961).
- 49. The Company has used accounting software for maintaining its books of account which has a feature of recording audit trail (edit log) facility and the same has operated throughout the year for all relevant transactions recorded in the software, except that audit trail feature is not enabled for direct changes to data for users with certain privileged access rights to the SAP HANA application and/or the underlying HANA database. Further no instance of audit trail feature being tampered with was noted in respect of the software.
- 50. Figures less than ₹ 50,000 have been shown at actuals in brackets, since the figures are rounded off to the nearest lakh.

As per our report of even date For S B B C & CO LLP Chartered Accountants Firm Registration Number 324982E / E300003

For and on behalf of Board of Directors of **Century Textiles and Industries Limited**

Directors

per Ravi Bansal Partner

Atul K Kedia Sr. Vice President (Legal) & Membership No: 049365 Company Secretary

Snehal Shah Chief Financial Officer

Mumbai : 07 May 2024

R K Dalmia Managing Director DIN No: 00040951 Kumar Mangalam Birla-DIN No: 00012813 Rajashree Birla-DIN No: 00022995 Yazdi P. Dandiwala-DIN No: 01055000 Rajan A. Dalal-DIN No: 00546264 Sohanlal K. Jain-DIN No: 02843676 Preeti Vyas-DIN No: 02352395



INDEPENDENT AUDITOR'S REPORT

To the Members of Century Textiles and Industries Limited

Report on the Audit of the Consolidated Financial Statements

OPINION

We have audited the accompanying consolidated financial statements of Century Textiles and Industries Limited (hereinafter referred to as "the Holding Company"), its subsidiaries and CTIL Employees Welfare Trust (the "Trust") (the Holding Company, its subsidiaries and the Trust together referred to as "the Group") and its joint venture comprising of the consolidated Balance sheet as at March 31 2024, the consolidated Statement of Profit and Loss, including other comprehensive income, the consolidated Cash Flow Statement and the consolidated Statement of Changes in Equity for the year then ended, and notes to the consolidated financial statements, including a summary of material accounting policies and other explanatory information (hereinafter referred to as "the consolidated financial statements").

In our opinion and to the best of our information and according to the explanations given to us and based on the consideration of reports of other auditor on separate financial statements and on the other financial information of the subsidiary, the aforesaid consolidated financial statements give the information required by the Companies Act, 2013, as amended ("the Act") in the manner so required and give a true and fair view in conformity with the accounting principles generally accepted in India, of the consolidated state of affairs of the Group and its joint venture as at March 31, 2024, their consolidated cash flows and the consolidated statement of changes in equity for the year ended on that date.

BASIS FOR OPINION

We conducted our audit of the consolidated financial statements in accordance with the Standards on Auditing

(SAs), as specified under section 143(10) of the Act. Our responsibilities under those Standards are further described in the 'Auditor's Responsibilities for the Audit of the Consolidated Financial Statements' section of our report. We are independent of the Group and its joint venture in accordance with the 'Code of Ethics' issued by the Institute of Chartered Accountants of India together with the ethical requirements that are relevant to our audit of the financial statements under the provisions of the Act and the Rules thereunder, and we have fulfilled our other ethical responsibilities in accordance with these requirements and the Code of Ethics. We believe that the audit evidence we have obtained is sufficient and appropriate to provide a basis for our audit opinion on the consolidated financial statements.

KEY AUDIT MATTERS

Key audit matters are those matters that, in our professional judgment, were of most significance in our audit of the consolidated financial statements for the financial year ended March 31, 2024. These matters were addressed in the context of our audit of the consolidated financial statements as a whole, and in forming our opinion thereon, and we do not provide a separate opinion on these matters. For each matter below, our description of how our audit addressed the matter is provided in that context.

We have determined the matters described below to be the key audit matters to be communicated in our report. We have fulfilled the responsibilities described in the Auditor's responsibilities for the audit of the consolidated financial statements section of our report, including in relation to these matters. Accordingly, our audit included the performance of procedures designed to respond to our assessment of the risks of material misstatement of the consolidated financial statements. The results of audit procedures performed by us, including those procedures performed to address the matters below, provide the basis for our audit opinion on the accompanying consolidated financial statements.

INDEPENDENT AUDITOR'S REPORT (Contd.)

Key audit matters	How our audit addressed the key audit matter
Recognition and Measurement of Deferred Tax (as de	scribed in Note 16 of the consolidated financial statements)
Recognition and Measurement of Deferred Tax (as de The Group has recognized Minimum Alternate Tax (MAT) credit receivable of ₹ 363.93 crore as at March 31, 2024. The Group also has recognized deferred tax assets of ₹ 124.52 crore on unabsorbed loss and indexation benefit on land as at March 31, 2024. Further, pursuant to the Taxation Laws (Amendment) Act, 2019 (new tax regime), the Holding Company has measured its deferred tax balances expected to reverse after the likely transition to new tax regime, at the rate specified in the new tax regime. The recognition and measurement of MAT credit receivable and deferred tax balances is a key audit matter as the recoverability of such credits within the allowed time frame in the manner prescribed under tax regulations and estimation of year of transition to the new tax regime involves significant estimate of the financial projections, availability of sufficient taxable income in the future and admissibility of tax positions adopted by the Group.	 Our procedures included, amongst others, the following: Considered Group's accounting policies with respect to recognition and measurement of tax balances in accordance with Ind AS 12 "Income Taxes". Performed and understanding of the process and tested the internal controls over recognition and measurement of tax balances through inspection of evidence of performance of these controls. Performed the tests of details including the following key procedures: Involved tax specialists to evaluate the Group's tax positions basis the tax law and also by comparing it with prior years and past precedents. Discussed the future business plans and financial projections as approved by the management. Assessed the management's long-term financial projections and the key assumptions used in the projections by comparing it with the past trends, approved business plan, projections used for
Assessing the carrying value of Real estate inventorie: As at March 31, 2024, the carrying value of the inventory of ongoing real estate projects is ₹ 4,127.75 Crore. The inventories are held at the lower of the cost and net realisable value. The cost of the inventory is calculated using actual land acquisition costs, construction costs, development related costs and interest capitalised for eligible projects. We identified the assessment of whether carrying value of inventory were stated at the lower of cost and net realisable value ("NRV") as a key audit matter due to the significance of the balance to the consolidated financial statements as a whole and the involvement of estimations in the assessment. The determination of the NRV involves estimates based on prevailing market conditions and taking into account the estimated future selling price, cost to complete projects and selling costs.	 policies with respect to valuation of inventories in accordance with Ind AS 2 "Inventories". We assessed the Company's methodology based on current economic and market conditions, applied in assessing the carrying value of Inventory balance. We performed test of controls over process of valuation of inventory and authorization for inventory write down. We performed the following test of details: Assessed the methods used by the management, in determining the NRV of ongoing real estate projects. Obtained, read and assessed the management's process in estimating the future costs to completion for inventory of ongoing projects.

INDEPENDENT AUDITOR'S REPORT (Contd.)

Key audit matters	How our audit addressed the key audit matter			
Recognition of Revenue from Sale of Real Estate Inventory (as described in Note 21 of the consolidated financial statements,				
The Group applies Ind AS 115 "Revenue from contracts with customers" for recognition of revenue from real estate projects, which is being recognised at a point in time upon the Group satisfying its performance obligation and the customer obtaining control of the underlying asset. Considering application of Ind AS 115 involves significant judgement in identifying performance obligations and determining when 'control' of the asset underlying the performance obligation is transferred to the customer, the same has been considered as key audit matter.	 Read the Company's revenue recognition accounting policies and assessed compliance of the policies with Ind AS 115; Obtained and understood revenue recognition process including identification of performance obligations and determination of transfer of control of the asset underlying the performance obligation to the customer; Obtained management assessment to determine the point in time at which the central is transferred in assertdance with the underlying 			

OTHER INFORMATION

The Holding Company's Board of Directors is responsible for the other information. The other information comprises the information included in the Annual report, but does not include the consolidated financial statements and our auditor's report thereon.

Our opinion on the consolidated financial statements does not cover the other information and we do not express any form of assurance conclusion thereon.

In connection with our audit of the consolidated financial statements, our responsibility is to read the other information and, in doing so, consider whether such other information is materially inconsistent with the consolidated financial statements or our knowledge obtained in the audit or otherwise appears to be materially misstated. If, based on the work we have performed, we conclude that there is a material misstatement of this other information, we are required to report that fact. We have nothing to report in this regard.

RESPONSIBILITIES OF MANAGEMENT FOR THE CONSOLIDATED FINANCIAL STATEMENTS

The Holding Company's Board of Directors is responsible

for the preparation and presentation of these consolidated financial statements in terms of the requirements of the Act that give a true and fair view of the consolidated financial position, consolidated financial performance including other comprehensive income, consolidated cash flows and consolidated statement of changes in equity of the Group including joint venture in accordance with the accounting principles generally accepted in India, including the Indian Accounting Standards (Ind AS) specified under section 133 of the Act read with the Companies (Indian Accounting Standards) Rules, 2015, as amended. The respective Board of Directors of the companies included in the Group and of its joint venture are responsible for maintenance of adequate accounting records in accordance with the provisions of the Act for safeguarding of the assets of their respective company(ies) and for preventing and detecting frauds and other irregularities; selection and application of appropriate accounting policies; making judgments and estimates that are reasonable and prudent; and the design, implementation and maintenance of adequate internal financial controls, that were operating effectively for ensuring the accuracy and completeness of the accounting records, relevant to the preparation and presentation of the consolidated financial statements that give a true and fair

> Century Textiles and Industries Limited Integrated Annual Report 2023-24

INDEPENDENT AUDITOR'S REPORT (Contd.)

view and are free from material misstatement, whether due to fraud or error, which have been used for the purpose of preparation of the consolidated financial statements by the Directors of the Holding Company, as aforesaid.

In preparing the consolidated financial statements, the respective Board of Directors of the companies included in the Group and of its joint venture are responsible for assessing the ability of their respective company to continue as a going concern, disclosing, as applicable, matters related to going concern and using the going concern basis of accounting unless management either intends to liquidate the Group or to cease operations, or has no realistic alternative but to do so.

Those respective Board of Directors of the companies included in the Group and of its joint venture are also responsible for overseeing the financial reporting process of their respective company.

AUDITOR'S RESPONSIBILITIES FOR THE AUDIT OF THE CONSOLIDATED FINANCIAL STATEMENTS

Our objectives are to obtain reasonable assurance about whether the consolidated financial statements as a whole are free from material misstatement, whether due to fraud or error, and to issue an auditor's report that includes our opinion. Reasonable assurance is a high level of assurance, but is not a guarantee that an audit conducted in accordance with SAs will always detect a material misstatement when it exists. Misstatements can arise from fraud or error and are considered material if, individually or in the aggregate, they could reasonably be expected to influence the economic decisions of users taken on the basis of these consolidated financial statements.

As part of an audit in accordance with SAs, we exercise professional judgment and maintain professional skepticism throughout the audit. We also:

 Identify and assess the risks of material misstatement of the consolidated financial statements, whether due to fraud or error, design and perform audit procedures responsive to those risks, and obtain audit evidence that is sufficient and appropriate to provide a basis for our opinion. The risk of not detecting a material misstatement resulting from fraud is higher than for one resulting from error, as fraud may involve collusion, forgery, intentional omissions, misrepresentations, or the override of internal control.

- Obtain an understanding of internal control relevant to the audit in order to design audit procedures that are appropriate in the circumstances. Under section 143(3) (i) of the Act, we are also responsible for expressing our opinion on whether the Holding Company has adequate internal financial controls with reference to financial statements in place and the operating effectiveness of such controls.
- Evaluate the appropriateness of accounting policies used and the reasonableness of accounting estimates and related disclosures made by management.
- Conclude on the appropriateness of management's use
 of the going concern basis of accounting and, based
 on the audit evidence obtained, whether a material
 uncertainty exists related to events or conditions that
 may cast significant doubt on the ability of the Group
 and its joint venture to continue as a going concern.
 If we conclude that a material uncertainty exists, we
 are required to draw attention in our auditor's report
 to the related disclosures in the consolidated financial
 statements or, if such disclosures are inadequate, to
 modify our opinion. Our conclusions are based on the
 audit evidence obtained up to the date of our auditor's
 report. However, future events or conditions may cause
 the Group and its joint venture to cease to continue as
- Evaluate the overall presentation, structure and content of the consolidated financial statements, including the disclosures, and whether the consolidated financial statements represent the underlying transactions and events in a manner that achieves fair presentation.
- Obtain sufficient appropriate audit evidence regarding the financial information of the entities or business activities within the Group and its joint venture of which we are the independent auditors and whose financial information we have audited, to express an opinion on the consolidated financial statements. We are responsible for the direction, supervision and performance of the audit of the financial statements of such entities included in the consolidated financial statements of which we are the independent auditors. For the other entities included in the consolidated financial statements, which have been audited by other auditors, such other auditors remain responsible for the direction, supervision and performance of

Statutory Reports

INDEPENDENT AUDITOR'S REPORT (Contd.)

the audits carried out by them. We remain solely responsible for our audit opinion.

We communicate with those charged with governance of the Holding Company and such other entities included in the consolidated financial statements of which we are the independent auditors regarding, among other matters, the planned scope and timing of the audit and significant audit findings, including any significant deficiencies in internal control that we identify during our audit.

We also provide those charged with governance with a statement that we have complied with relevant ethical requirements regarding independence, and to communicate with them all relationships and other matters that may reasonably be thought to bear on our independence, and where applicable, related safeguards.

From the matters communicated with those charged with governance, we determine those matters that were of most significance in the audit of the consolidated financial statements for the financial year ended March 31, 2024 and are therefore the key audit matters. We describe these matters in our auditor's report unless law or regulation precludes public disclosure about the matter or when, in extremely rare circumstances, we determine that a matter should not be communicated in our report because the adverse consequences of doing so would reasonably be expected to outweigh the public interest benefits of such communication.

OTHER MATTER

(a) We did not audit the financial statements and other financial information, in respect of one subsidiary,

whose financial statements include total assets of \mathbf{E} 0.01 crore as at March 31, 2024, and total revenues of \mathbf{E} 0.01 crore and net cash inflows of \mathbf{E} 0.01 crore for the year ended on that date. These financial statement and other financial information have been audited by other auditor, which financial statements, other financial information and auditor's reports have been furnished to us by the management.

(b) Our opinion above on the consolidated financial statements, and our report on Other Legal and Regulatory Requirements below, is not modified in respect of the above matter with respect to our reliance on the work done and the report of the other auditor and the financial statements.

REPORT ON OTHER LEGAL AND REGULATORY REQUIREMENTS

 With respect to the matters specified in paragraphs 3(xxi) and 4 of the Companies (Auditor's Report) Order, 2020 (the "Order"/ "CARO") issued by the Central Government in terms of Section 143(11) of the Act, to be included in the Auditor's report, according to the information and explanations given to us, and based on the CARO reports issued by us for the Company, its subsidiaries and joint venture included in the consolidated financial statements of the Company, to which reporting under CARO is applicable, we report as under: Qualifications or adverse remarks by us in the Companies (Auditors Report) Order (CARO) reports of the companies included in the consolidated financial statements are:

Sr No	Name	CIN	Holding company / subsidiary / joint venture	Clause number of the CARO report which is qualified or is adverse
1	Century Textiles and Industries Limited	L17120MH1897PLC000163	Holding Company	3(i)(c)
2	Birla Estates Private Limited	U70100MH2017PTC303291	Subsidiary	3(xvii)
3	Birla Century Exports Private Limited	U51909MH2018PTC317024	Subsidiary	3(xvii)
4	Birla Advanced Knits Private Limited	U17299GJ2021PTC124095	Joint Venture	3(xvii)

INDEPENDENT AUDITOR'S REPORT (Contd.)

- As required by Section 143(3) of the Act, based on our audit and on the consideration of report of the other auditor on separate financial statements and the other financial information of subsidiaries and joint venture, as noted in the 'other matter' paragraph we report, to the extent applicable, that:
 - (a) We/the other auditors whose report we have relied upon have sought and obtained all the information and explanations which to the best of our knowledge and belief were necessary for the purposes of our audit of the aforesaid consolidated financial statements;
 - (b) In our opinion, proper books of account as required by law relating to preparation of the aforesaid consolidated financial statements have been kept so far as it appears from our examination of those books except for the matters stated in the paragraph (i)(vi) below on reporting under Rule 11(g);
 - (c) The Consolidated Balance Sheet, the Consolidated Statement of Profit and Loss including the Statement of Other Comprehensive Income, the Consolidated Cash Flow Statement and Consolidated Statement of Changes in Equity dealt with by this Report are in agreement with the books of account maintained for the purpose of preparation of the consolidated financial statements;
 - (d) In our opinion, the aforesaid consolidated financial statements comply with the Accounting Standards specified under Section 133 of the Act, read with Companies (Indian Accounting Standards) Rules, 2015, as amended;
 - (e) On the basis of the written representations received from the directors of the Holding Company as on March 31, 2024 taken on record by the Board of Directors of the Holding Company and the reports of the statutory auditors who are appointed under Section 139 of the Act, of its subsidiary companies and its joint venture, none of the directors of the Group's companies and its joint venture, incorporated in India, is disqualified as on March 31, 2024 from being appointed as a director in terms of Section 164 (2) of the Act;

- (f) The modification relating to the maintenance of accounts and other matters connected therewith are as stated in the paragraph (b) above on reporting under Section 143(3)(b) and paragraph (i)(vi) below on reporting under Rule 11(g).
- (g) With respect to the adequacy of the internal financial controls with reference to consolidated financial statements of the Holding Company, its subsidiary companies and joint venture, incorporated in India, and the operating effectiveness of such controls, refer to our separate Report in "Annexure 1" to this report;
- (h) In our opinion and based on the consideration of reports of other statutory auditor of the joint venture incorporated in India, the managerial remuneration for the year ended March 31, 2024 has been paid / provided by the Holding Company, its subsidiaries, and joint venture incorporated in India to their directors in accordance with the provisions of section 197 read with Schedule V to the Act;
- (i) With respect to the other matters to be included in the Auditor's Report in accordance with Rule 11 of the Companies (Audit and Auditors) Rules, 2014, as amended, in our opinion and to the best of our information and according to the explanations given to us and based on the consideration of the report of the other auditor on separate financial statements as also the other financial information of the joint venture, as noted in the 'Other matter' paragraph:
 - The consolidated financial statements disclose the impact of pending litigations on its consolidated financial position of the Group and joint venture in its consolidated financial statements – Refer Note 38 to the consolidated financial statements;
 - Provision has been made in the consolidated financial statements, as required under the applicable law or accounting standards, for material foreseeable losses, if any, on longterm contracts including derivative contracts
 Refer Note 43 to the consolidated financial statements in respect of such items as it relates to the Group and joint venture and

Statutory Reports

INDEPENDENT AUDITOR'S REPORT (Contd.)

(b) the Group's share of net loss in respect of its joint venture;

- iii. There has been no delay in transferring amounts, required to be transferred, to the Investor Education and Protection Fund by the Holding Company, its subsidiaries and joint venture, incorporated in India during the year ended March 31, 2024.
- The respective managements of the iv. a) Holding Company and its subsidiaries, and joint venture which are companies incorporated in India whose financial statements have been audited under the Act have represented to us and the other auditor of such joint venture respectively that, to the best of its knowledge and belief, no funds have been advanced or loaned or invested (either from borrowed funds or share premium or any other sources or kind of funds) by the Holding Company or any of such subsidiaries and joint venture to or in any other person(s) entity(ies), including foreign or entities ("Intermediaries"), with the understanding, whether recorded in writing or otherwise, that the Intermediary shall, whether, directly or indirectly lend or invest in other persons or entities identified in any manner whatsoever by or on behalf of the respective Holding Company or any of such subsidiaries and joint venture ("Ultimate Beneficiaries") or provide any guarantee, security or the like on behalf of the Ultimate Beneficiaries;
- b) The respective managements of the Holding Company and its subsidiaries and joint venture which are companies incorporated in India whose financial statements have been audited under the Act have represented to us and the other auditor of such joint venture respectively that, to the best of its knowledge and belief, no funds have been received by the respective Holding Company

or any of such subsidiaries and joint venture from any person(s) or entity(ies), including foreign entities ("Funding Parties"), with the understanding, whether recorded in writing or otherwise, that the Holding Company or any of such subsidiaries and joint venture shall, whether, directly or indirectly, lend or invest in other persons or entities identified in any manner whatsoever by or on behalf of the Funding Party ("Ultimate Beneficiaries") or provide any guarantee, security or the like on behalf of the Ultimate Beneficiaries; and

- c) Based on the audit procedures that have been considered reasonable and appropriate in the circumstances performed by us and that performed by the auditors of the subsidiaries and joint venture which are companies incorporated in India whose financial statements have been audited under the Act, nothing has come to our or other auditor's notice that has caused us or the other auditors to believe that the representations under sub-clause (a) and (b) contain any material mis-statement.
- v) The final dividend paid by the Holding Company during the year in respect of the same declared for the previous year is in accordance with section 123 of the Act to the extent it applies to payment of dividend. There was no dividend declared by its subsidiaries or joint venture incorporated in India.

As stated in note 13 to the consolidated financial statements, the respective Board of Directors of the Holding Company have proposed final dividend for the year which is subject to the approval of the members of the respective companies at the respective ensuing Annual General Meeting. The dividend declared is in accordance with section 123 of the Act to the extent it applies to declaration of dividend

vi) Based on our examination which included test checks the Holding Company, its subsidiaries and joint venture, which are companies incorporated in India whose financial statements have been audited under the Act, have used accounting software for maintaining its books of account

INDEPENDENT AUDITOR'S REPORT (Contd.)

which has a feature of recording audit trail (edit log) facility and the same has operated throughout the year for all relevant transactions recorded in the software except that, audit trail feature is not enabled for direct changes to data when using certain access rights as described in note 49 to the consolidated financial statements. Further, during the course of our audit, we did not come across any instance of audit trail feature being tampered in respect of the accounting software.

For SRBC&COLLP

Chartered Accountants ICAI Firm Registration Number: 324982E/E300003

per Ravi Bansal

	Partner
Place of Signature: Mumbai	Membership Number: 049365
Date: 07 May 2024	UDIN: 24049365BKGVIS2545

ANNEXURE 1 TO THE INDEPENDENT AUDITOR'S REPORT OF EVEN DATE ON THE CONSOLIDATED FINANCIAL STATEMENTS OF CENTURY TEXTILES AND INDUSTRIES LIMITED

Report on the Internal Financial Controls under Clause (i) of Sub-section 3 of Section 143 of the Companies Act, 2013 ("the Act")

In conjunction with our audit of the consolidated financial statements of Century Textiles and Industries Limited (hereinafter referred to as the "Holding Company") as of and for the year ended March 31, 2024, we have audited the internal financial controls with reference to consolidated financial statements of the Holding Company and its subsidiaries (the Holding Company and its subsidiaries together referred to as "the Group") and its joint venture, which are companies incorporated in India, as of that date.

MANAGEMENT'S RESPONSIBILITY FOR INTERNAL FINANCIAL CONTROLS

The respective Board of Directors of the companies included in the Group and joint venture, which are companies incorporated in India, are responsible for establishing and maintaining internal financial controls based on the internal control over financial reporting criteria established by the Holding Company considering the essential components of internal control stated in the Guidance Note on Audit of Internal Financial Controls Over Financial Reporting (the "Guidance Note") issued by the Institute of Chartered Accountants of India (the "ICAI"). These responsibilities include the design, implementation and maintenance of adequate internal financial controls that were operating effectively for ensuring the orderly and efficient conduct of its business, including adherence to the respective company's policies, the safeguarding of its assets, the prevention and detection of frauds and errors, the accuracy and completeness of the accounting records, and the timely preparation of reliable financial information, as required under the Companies Act, 2013.

AUDITOR'S RESPONSIBILITY

Our responsibility is to express an opinion on the Holding Company's internal financial controls with reference to consolidated financial statements based on our audit. We conducted our audit in accordance with the Guidance Note and the Standards on Auditing, specified under section 143(10) of the Act, to the extent applicable to an audit of internal financial controls, both, issued by the ICAI. Those Standards and the Guidance Note require that we comply with ethical requirements and plan and perform the audit to obtain reasonable assurance about whether adequate internal financial controls with reference to consolidated financial statements was established and maintained and if such controls operated effectively in all material respects. Our audit involves performing procedures to obtain audit evidence about the adequacy of the internal financial controls with reference to consolidated financial statements and their operating effectiveness. Our audit of internal financial controls with reference to consolidated financial statements included obtaining an understanding of internal financial controls with reference to consolidated financial statements, assessing the risk that a material weakness exists, and testing and evaluating the design and operating effectiveness of internal control based on the assessed risk. The procedures selected depend on the auditor's judgement, including the assessment of the risks of material misstatement of the consolidated financial statements, whether due to fraud or error. We believe that the audit evidence we have obtained, is sufficient and

Statutory Reports

INDEPENDENT AUDITOR'S REPORT (Contd.)

appropriate to provide a basis for our audit opinion on the internal financial controls with reference to consolidated financial statements.

MEANING OF INTERNAL FINANCIAL CONTROLS WITH REFERENCE TO THESE CONSOLIDATED FINANCIAL STATEMENTS

A company's internal financial control with reference to consolidated financial statements is a process designed to provide reasonable assurance regarding the reliability of financial reporting and the preparation of consolidated financial statements for external purposes in accordance with generally accepted accounting principles. A company's internal financial control with reference to consolidated financial statements includes those policies and procedures that (1) pertain to the maintenance of records that, in reasonable detail, accurately and fairly reflect the transactions and dispositions of the assets of the company; (2) provide reasonable assurance that transactions are recorded as necessary to permit preparation of consolidated financial statements in accordance with generally accepted accounting principles, and that receipts and expenditures of the company are being made only in accordance with authorisations of management and directors of the company; and (3) provide reasonable assurance regarding prevention or timely detection of unauthorised acquisition, use, or disposition of the company's assets that could have a material effect on the consolidated financial statements

INHERENT LIMITATIONS OF INTERNAL FINANCIAL CONTROLS WITH REFERENCE TO CONSOLIDATED IND AS FINANCIAL STATEMENTS

Because of the inherent limitations of internal financial

controls with reference to consolidated financial statements, including the possibility of collusion or improper management override of controls, material misstatements due to error or fraud may occur and not be detected. Also, projections of any evaluation of the internal financial controls with reference to consolidated financial statements to future periods are subject to the risk that the internal financial controls with reference to consolidated financial statements may become inadequate because of changes in conditions, or that the degree of compliance with the policies or procedures may deteriorate.

OPINION

In our opinion, the Group and joint venture, which is a company incorporated in India, have, maintained in all material respects, adequate internal financial controls with reference to consolidated financial statements and such internal financial controls with reference to consolidated financial statements were operating effectively as at March 31, 2024, based on the internal control over financial reporting criteria established by the Holding Company considering the essential components of internal control stated in the Guidance Note issued by the ICAI

> For **S R B C & CO LLP** Chartered Accountants ICAI Firm Registration Number: 324982E/E300003

> > per **Ravi Bansal** Partner Membership Number: 049365 UDIN: 24049365BKGVIS2545

Mumbai May 07 2024

CONSOLIDATED BALANCE SHEET

AS AT 31 MARCH 2024

			(₹ in Crores)
Particulars	Note No.	As at 31 March 2024	As at 31 March 2023
I ASSETS			
NON-CURRENT ASSETS			
(a) Property, plant and equipments	3	2,921.53	3,111.65
(b) Capital work-in-progress	ЗА	57.22	189.63
(c) Investment property	4	764.86	796.61
(d) Investment property under development	4A	37.93	36.41
(e) Intangible assets	5	9.53	7.66
(f) Intangible assets under development	5A	0.88	0.06
(g) Investment accounted for using equity method	6	0.76	23.16
(h) Financial assets			
(i) Investments	6	408.23	201.61
(ii) Other financial assets	7	70.35	19.97
(i) Deferred tax assets (net)	16	94.96	48.08
(j) Advance tax (net of provisions)		87.45	68.74
(k) Other non-current assets	8	35.60	21.58
SUB-TOTAL		4,489.30	4,525.16
CURRENT ASSETS			
(a) Inventories	9	4,725.77	3,256.10
(b) Financial assets			
(i) Investments	6	282.66	3.00
(ii) Trade receivables	10	165.63	156.44
(iii) Cash and cash equivalents	11	372.72	48.51
(iv) Other bank balances (other than (iii) above)	11	28.78	102.62
(v) Other financial assets	7	23.53	16.09
(c) Other current assets	8	371.17	343.72
SUB-TOTAL		5,970.26	3,926.48
Assets classified as held for sale	35	50.60	-
TOTAL		10,510.16	8,451.64



CONSOLIDATED BALANCE SHEET (Contd.)

AS AT 31 MARCH 2024

		Note	As at	(₹ in Crores) As at
Par	ticulars	No.	31 March 2024	31 March 2023
П	EQUITY AND LIABILITIES			
EQI	JITY			
(a)	Equity share capital	12	111.69	111.69
(b)	Other equity	13	3,867.44	3,775.14
	Equity attributable to equity holders of the parent		3,979.13	3,886.83
(c)	Non controlling interest		115.57	152.12
TO			4,094.70	4,038.95
LIA	BILITIES			
NO	N-CURRENT LIABILITIES			
(a)	Financial liabilities			
	(i) Borrowings	14	2,355.74	399.09
	(ia) Lease liabilities	14A	17.85	19.34
	(ii) Other financial liabilities	15	128.12	117.82
(b)	Provisions	20	7.95	2.48
(c)	Deferred tax liabilities (net)	16	11.64	40.64
(d)	Other non-current liabilities	17	392.41	454.50
SUI	B-TOTAL		2,913.71	1,033.87
CUI	RRENT LIABILITIES			
(a)	Financial liabilities			
	(i) Borrowings	18	125.80	638.62
	(ia) Lease liabilities	14A	2.30	2.26
	(ii) Trade payables	19		
	1) total outstanding dues of micro enterprises and small enterprises		8.56	19.11
	2) total outstanding dues of trade payables other than micro			
	enterprises and small enterprises		739.71	766.40
	(iii) Other financial liabilities	15	209.91	175.31
(b)	Provisions	20	179.94	182.46
(c)	Other current liabilities	17	2,235.53	1,594.66
	SUB-TOTAL		3,501.75	3,378.82
	TOTAL		10,510.16	8,451.64

The accompanying notes are an integral part of the consolidated financial statements

As per our report of even date For S R B C & CO LLP Chartered Accountants Firm Registration Number 324982E / E300003

For and on behalf of Board of Directors of **Century Textiles and Industries Limited**

Directors

15

per Ravi Bansal Partner

Atul K.Kedia Sr. Vice President (Legal) & Membership No: 049365 Company Secretary

Snehal Shah Chief Financial Officer

Mumbai : 07 May 2024

R.K.Dalmia Managing Director DIN No: 00040951 Kumar Mangalam Birla-DIN No: 00012813 Rajashree Birla-DIN No: 00022995 Yazdi P. Dandiwala-DIN No: 01055000 Rajan A. Dalal-DIN No: 00546264 Sohanlal K. Jain-DIN No: 02843676 Preeti Vyas-DIN No: 02352395

CONSOLIDATED STATEMENT OF PROFIT AND LOSS

FOR THE YEAR ENDED 31 MARCH 2024

Part	iculars	Note No.	Year Ended 31 March 2024	Year Ended 31 March 2023
CON	TINUING OPERATIONS			
I	Revenue from operations	21	4,513.54	3,831.82
II	Other income	22	56.47	24.58
	Total Income (I + II)		4,570.01	3,856.40
IV	Expenses			
	(a) Cost of materials consumed	23	2,121.04	2,145.02
	(b) Cost of land, construction and other related real estate development cost	23A	508.91	-
	(c) Purchases of traded goods	24	7.49	2.99
	(d) Changes in inventories of finished goods, work-in-progress and traded goods	25	(10.14)	(95.80)
	(e) Employee benefits expense	26	320.80	269.43
	(f) Finance costs	27	35.51	34.22
	(g) Depreciation and amortisation expense	28	209.87	195.93
	(h) Other expenses	29	904.24	941.46
	Total Expenses		4,097.72	3,493.25
V	Profit before exceptional items, tax and share of profit of joint venture (III - $\ensuremath{IV}\xspace)$		472.29	363.15
VI	Share of profit / (loss) of Joint Venture		(22.40)	(1.84)
VII	Profit before exceptional items and tax (V- VI)		449.89	361.31
VIII	Exceptional Items	35A	-	134.21
IX	Profit before tax from continuing operations (VII + VIII)		449.89	495.52
X	Tax expense of continuing operations	16		
	(a) Current tax		117.45	92.84
	(b) Deferred tax		27.39	79.54
	(c) Deferred tax relating to earlier period		0.19	0.55
	Total tax expense		145.03	172.93
XI	Profit after tax from continuing operations (IX - X)		304.86	322.59
XII	Discontinued Operations	35		
	(a) Loss before tax from discontinued operations		(162.07)	(89.27)
_	(b) Loss on measurement to net realisable value		(214.00)	-
_	(c) Tax (Expense) / Income of discontinued operations		131.59	31.23
	Profit after tax from discontinued operations		(244.48)	(58.04)
XIII	Profit for the year (XI + XII)		60.38	264.55
ΧΙΥ	Other comprehensive income			
	(i) Items that will not be re-classified to profit or loss - continuing operations			
	(a) Re-measurement gain on defined benefit plans		(0.68)	0.34



CONSOLIDATED STATEMENT OF PROFIT AND LOSS (Contd.)

FOR THE YEAR ENDED 31 MARCH 2024

Part	Particulars		Year Ended 31 March 2024	Year Ended 31 March 2023
	(b) Income Tax relating to items that will not be reclassified to Profit or Loss		0.10	(0.47)
	(c) Net gain / (loss) on Fair value through Other Comprehensive Income (OCI) - Equity Instruments		206.62	(59.37)
	(d) Income Tax relating to items that will be reclassified to Profit or Loss		(24.39)	-
	(ii) Items that will not be re-classified to profit or loss - discontinued operations			
	(a) Re-measurement gain on defined benefit plans		(1.26)	0.48
	(b) Income tax on (a)		0.44	(0.17)
	Total other comprehensive income / (loss) for the year (net of tax)		180.83	(59.19)
XV	Total comprehensive income for the year (XIII + XIV)		241.21	205.36
	Profit / (Loss) for the year attributable to:			
	Owners of the Company		50.53	271.88
	Non-controlling Interest		9.85	(7.33)
	Other comprehensive income / (loss) attributable to:			
	Owners of the Company		180.83	(59.19)
	Non-controlling Interest		-	-
	Total comprehensive income / (loss) attributable to:			
	Owners of the Company		231.36	212.69
	Non-controlling Interest		9.85	(7.33)
XVI	Earnings per equity share [face value ₹ 10 per share (31 March 2023 ₹10 per share)] :	31		
	(a) Basic earnings per share - Continuing operations		26.68	29.54
	(b) Diluted earnings per share - Continuing operations		26.60	29.54
	(c) Basic earnings per share - Discontinued operations		(22.11)	(5.20)
	(d) Diluted earnings per share - Discontinued operations		(22.04)	(5.20)
	(e) Basic earnings per share - Continuing and discontinued operations		4.57	24.34
	(f) Diluted earnings per share - Continuing and discontinued operations		4.56	24.34

The accompanying notes are an integral part of the consolidated financial statements

As per our report of even date For S R B C & CO LLP Chartered Accountants Firm Registration Number 324982E / E300003

For and on behalf of Board of Directors of **Century Textiles and Industries Limited**

Directors

Kumar Mangalam Birla-DIN No: 00012813 Rajashree Birla-DIN No: 00022995 Yazdi P. Dandiwala-DIN No: 01055000 Rajan A. Dalal-DIN No: 00546264 Sohanlal K. Jain-DIN No: 02843676 Preeti Vyas-DIN No: 02352395

per Ravi Bansal Partner

Membership No: 049365

Atul K.Kedia Sr. Vice President (Legal) & Company Secretary

Snehal Shah Chief Financial Officer

Mumbai : 07 May 2024

R.K.Dalmia

Managing Director

DIN No: 00040951

	Equity	Equity Share			Attributabl	e to the ec	Attributable to the equity holders of the parent	s of the p	arent			
	Ca	Capital		_	Reserves and Surplus	urplus		•	Other comprehensive income	e Total Other	Attı	ŀ
	No in Crores	Amount	Securities Premium (See Note 13(a))	General Reserves (See Note 13 (d))	Capital Redemption Reserve (See Note 13(b)(i))	Treasury Shares	Employee Stock Options Reserve	Retained earnings	Equity Instruments through Other Comprehensive Income (See Note 13e(i))	Equity	to Non - Controlling Interest	Equity
As at 1 April 2023	11.17	111.69	643.22	1,273.54	100.00	1	1	1,660.95	97.44	1 3,775.14	152.12	4,038.95
Changes in accounting policy or prior period errors	1	1	I	I	1	1	1	1	I		I	1
As at 1 April 2023	71.11	111.69	643.22	1,273.54	100.00	•	•	1,660.95	97.44	97.44 3,775.14	152.12	4,038.95
Profit / (Loss) for the year	1	1	1	1	1	1	1	50.53		- 50.53	9.85	60.38
Other comprehensive income / (loss)	1	1	1	I	I	I	I	(1.40)	182.23	180.83	I	180.83
Total comprehensive income for the year	I	1	1	1	I	I	I	49.13	182.23	3 231.36	9.85	241.21
Purchase of Treasury Shares (Refer Note 46)	1	-	I	1	I	(94.99)		-	-	- (94.99)	I	(94.99)
Employee Stock Options Granted (Refer Note 46)	I	1	1	I	I	1	11.16	1	1		I	11.16
Dividend paid on equity shares (See Note 13 (c))	I	1	1	I	I	1	1	(55.23)	1	- (55.23)	I	(55.23)
Distribution to minorities	1	-	-	1	1	1	-	-	-	-	(46.40)	(46.40)
As at 31 March 2024	11.17	111.69	643.22	1,273.54	100.00	(64.99)	11.16	1,654.85	279.67	7 3,867.44	115.57	4,094.70
As at 1 April 2022	71.17	111.69	643.22	1,273.54	100.00	•	•	1,433.57	156.81	3,607.14	158.03	3,876.86
Changes in accounting policy or prior period errors	I	I	1	I	I	I	I	1			I	1
Balance as at 1 April 2022	11.17	111.69	643.22	1,273.54	100.00	1	1	1,433.57	156.81	3,607.14	158.03	3,876.86
Profit / (Loss) for the year	1	1	1	1	1	1	-	271.88	-	- 271.88	(7.33)	264.55
Other comprehensive income / (loss)	1	1	I	I	I	I	I	0.18	(59.37)	(59.19)	I	(59.19)
Total comprehensive income / (loss) for the year	I	I	1	I	I	1	1	272.06	(59.37)) 212.69	(7.33)	205.36
Dividend paid on equity shares (See Note 13 (c))	I	1	1	I	I	I	I	(44.68)	1	- (44.68)	I	(44.68)
Contribution from Minorities	1	1	1	1	1	1	1	1		-	1.42	1.42
As at 31 March 2023	71.17	111.69	643.22	1,273.54	100.00	•	•	1,660.95	97.44	1 3,775.14	152.12	4,038.95

CONSOLIDATED STATEMENT OF CHANGES IN EQUITY

As per our report of even date For S R B C & CO LLP Chartered Accountants Firm Registration Number 324982E / E300003

per **Ravi Bansal** Partner Membership No: 049365

Atul K.Kedia Sr. Vice President (Legal) & Company Secretary

Chief Financial Officer

Snehal Shah

Mumbai : 07 May 2024

R.K.Dalmia Managing Director DIN No: 00040951

Kumar Mangalam Birla-DIN No: 00012813 Rajashree Birla-DIN No: 00022995 Yazdi P. Dandiwala-DIN No: 01055000 Rajan A. Dalal-DIN No: 00546264 Sohanlal K. Jain-DIN No: 02843676 Preeti Vyas-DIN No: 02352395

For and on behalf of Board of Directors of Century Textiles and Industries Limited Directors Kumar Mangalam Birla-DIN No: 00012813

FOR THE YEAR ENDED 31 MARCH 2024



CONSOLIDATED CASH FLOWS STATEMENT

FOR THE YEAR ENDED 31 MARCH 2024

	(₹ in Year Ended Yea		
Part	ticulars	31 March 2024	Year Ended 31 March 2023
Α.	CASH FLOWS FROM OPERATING ACTIVITIES		
•••••	NET PROFIT BEFORE TAX FROM CONTINUING OPERATIONS	449.89	495.52
••••••	NET PROFIT BEFORE TAX FROM DISCONTINUED OPERATIONS	(376.07)	(89.27)
	Add / (Less) :	······	
••••••	Depreciation on property plant and equipments	206.47	192.19
•••••	Depreciation on investment property	32.56	32.49
••••••	Amortisation on intangible assets	2.53	2.40
•••••	Loss/(gain) on sale of property plant and equipments and investment properties	0.75	(0.14)
••••••	Employee stock option expenses	11.16	-
	Allowance for credit loss	6.98	17.64
•••••	Unrealized exchange (gain) / loss	(1.22)	(0.85)
	Interest income on deposits and government bonds	(14.09)	(5.67)
	Impairment Provision on property plant and equipments	200.00	(0.01)
••••••	Impairment Provision for Inventory	6.45	-
••••••	Share of loss of Joint Venture	22.40	1.84
•••••	Profit on transfer of leasehold land	-	(134.21)
••••••	Interest expense	58.15	53.89
	Liabilities written back	(9.01)	(8.21)
	Dividend on investments and mutual funds	(10.69)	(4.69)
••••••		512.44	146.68
•••••	Working capital adjustments	512.44	140.00
•••••	Decrease / (increase) in inventory	(1,316.91)	(895.79)
	Decrease / (increase) in trade receivables	(1,510.91)	(093.19) 42.87
•••••	Decrease / (increase) in that receivables	(11.74)	40.31
•••••	Decrease / (increase) in other assets	(25.00)	(103.09)
••••••	(Decrease) / increase in other financial liabilities	20.15	(103.09) 29.15
	(Decrease) / increase in trade payables	(27.22)	(63.55)
••••••	(Decrease) / increase in provisions	4.89	2.39
	(Decrease) / increase in other liabilities	578.98	812.09
••••••		27.36	
	Decrease / (increase) in other bank balance		(71.63)
••••••	Cash flaws concerted from onerations	(765.45)	(207.25)
	Cash flows generated from operations	(179.19)	345.68
	Add / (Less) :		
	Direct tax paid (previous year : excluding tax on transfer of leasehold land amounting to ₹ 25.64 Crores)	(136.14)	(74.72)
•••••	NET CASH FLOWS GENERATED FROM OPERATING ACTIVITIES	(315.33)	(14.12) 270.96
В.	CASH FLOWS FROM INVESTING ACTIVITIES	(313.33)	210.50
D .	Purchase of property plant and equipments, Investment properties and		
	intangible assets	(180.89)	(121.28)
•••••	Proceeds from sale of property plant and equipments and investment properties	6.25	3.31
••••••	Interest received (finance income)	14.49	0.64
••••••	(Purchase) / sale of investments (net)	(279.66)	131.05
•••••	Treasury Shares acquired by ESOP trust	(95.00)	-
•••••	Investment in joint venture	(50.00)	(10.00)
•••••	Proceeds from transfer of leasehold land (Previous year : net of expenses		(10.00)
	towards transfer and tax amounting to ₹ 25.64 Crores)	_	130.08
	Dividend on investments	10.69	4.69
	NET CASH FLOWS USED IN INVESTING ACTIVITIES	(524.12)	138.49

CONSOLIDATED CASH FLOWS STATEMENT (Contd.)

FOR THE YEAR ENDED 31 MARCH 2024

			(₹ in Crores)
Parl	iculars	Year Ended	Year Ended
		31 March 2024	31 March 2023
C.	CASH FLOWS FROM FINANCING ACTIVITIES		
	Contribution / (distribution) from / to Non-Controlling Interest	(46.40)	1.41
	Proceeds from non current borrowings	1,980.00	493.78
	Repayment of borrowings	(431.18)	(586.09)
	Net proceeds / (repayment) of short term borrowings	3.50	(343.27)
	Dividend paid	(55.41)	(44.68)
	Lease liability paid	(3.21)	(4.05)
	Interest paid	(175.14)	(70.58)
	NET CASH FLOWS FROM / (USED IN) FINANCING ACTIVITIES	1,272.16	(553.48)
	NET INCREASE / (DECREASE) IN CASH AND CASH EQUIVALENTS	432.71	(144.03)
	Cash and cash equivalents at the beginning of the year	(120.37)	23.66
	Cash and cash equivalents at the year end - (Refer note below)	312.33	(120.37)

Particulars	As at 31 March 2024	As at 31 March 2023
Reconciliation of cash and cash equivalents as per the cash flow statement		
Cash and cash equivalents as per the above comprise of the following		
Cash and cash equivalents - (Refer note 11)	372.72	48.51
Cash credit and overdraft facilities from banks - (Refer note 18)	(60.39)	(168.88)
Balance as per cash flows statement	312.33	(120.37)

As per our report of even date **For S R B C & CO LLP** Chartered Accountants Firm Registration Number 324982E / E300003

per **Ravi Bansal** Partner Membership No: 049365 Atul K.Kedia Sr. Vice President (Legal) & Company Secretary Snehal Shah Chief Financial Officer

Mumbai : 07 May 2024

R.K.Dalmia Managing Director DIN No: 00040951 For and on behalf of Board of Directors of Century Textiles and Industries Limited

Directors

Kumar Mangalam Birla-DIN No: 00012813 Rajashree Birla-DIN No: 00022995 Yazdi P. Dandiwala-DIN No: 01055000 Rajan A. Dalal-DIN No: 00546264 Sohanlal K. Jain-DIN No: 02843676 Preeti Vyas-DIN No: 02352395

NOTES TO CONSOLIDATED FINANCIAL STATEMENTS

FOR THE YEAR ENDED 31 MARCH 2024

1. CORPORATE INFORMATION

Century Textiles & Industries Limited ('Company' or 'Parent Company') (CIN. L17120MH1897PLC000163) is a public company domiciled in India and is incorporated under the provisions of the Companies Act, applicable in India. The principal place of business of the Company is located at Century Bhawan, Dr. A. B. Road, Worli, Mumbai. The Company is a public limited Company, and its shares are listed on the BSE Limited, India, and the National Stock Exchange of India Limited, India.

The Company and its subsidiaries ('Group') is principally engaged in the business of Textiles, Pulp and Paper and Real estate. The financial statement includes the financials statement of CTIL Employee Welfare Trust as the Group treats the same as its extension.

The financial statements were approved for issue in accordance with a resolution of the board of directors on 07 May 2024.

2A. MATERIAL ACCOUNTING POLICIES

2.1 Basis of preparation

The Consolidated financial statements of the Group have been prepared in accordance with Indian Accounting Standards (Ind AS) notified under the Companies (Indian Accounting Standards) Rules, 2015 (as amended from time to time) and presentation requirements of Division II of Schedule III to the Companies Act, 2013, (Ind AS compliant Schedule III), as applicable to the CFS.

The Consolidated financial statements have been prepared on a historical cost basis, except for the following assets and liabilities which have been measured at fair value amount:

- Derivative financial instruments,
- Certain financial assets and liabilities measured at fair value (refer accounting policy regarding financial instruments),

Non-cash distribution liability

The financial statements are presented in INR and all values are rounded to the nearest crores (INR 00,00,000), except when otherwise indicated.

Basis of consolidation

The Group consolidates all entities which are controlled by it. The consolidated Ind AS financial statements comprise the financial statements of the Company and its subsidiaries. Control exists when the parent has power over the entity, is exposed, or has rights, to variable returns from its involvement with the entity and has the ability to affect those returns by using its power over the entity. Power is demonstrated through existing rights that give the ability to direct relevant activities, those which significantly affect the entity's returns. The entities are consolidated from the date control commences until the date control ceases.

Consolidation procedure:

The consolidated Ind AS financial statements of the Group companies are consolidated on a line-by-line basis and intra-group balances and transactions including unrealised gain/loss from such transactions are eliminated upon consolidation. These consolidated Ind AS financial statements are prepared by applying uniform accounting policies in use at the Group. Profit or loss and each component of other comprehensive income (OCI) are attributed to the equity holders of the parent of the Group and to the non-controlling interests, even if this results in the non-controlling interest having a deficit balance.

Changes in the Group's holding that do not result in a loss of control are accounted for as equity transactions. The carrying amount of the Group's holding and the non-controlling interests are adjusted to reflect the changes in their relative holding. Any difference between the amount by which the noncontrolling interests are adjusted and the fair value of the consideration paid or received is recognised directly in equity and attributed to owners of the Group.

Group Information:

The consolidated financial statements of the Group include subsidiaries listed in the table below:

Name	Principal activities	Country of	% equity interest	
		incorporation	31-Mar-24	31-Mar-23
Birla Estates Pvt. Ltd.	Real Estate	India	100	100
Avarna Projects LLP	Real Estate	India	50	50
Birla Tisya LLP	Real Estate	India	40	40
Birla Arnaa LLP	Real Estate	India	47	47
Birla Century Exports Pvt. Ltd.	Trading in textiles	India	100	100
Birla Century LLC	Trading in textiles	United States	100	100
CTIL Community Welfare Foundation	Non-Profit Organisation	India	100	NA

Consolidation of entities in which the Group holds less than a majority of voting rights (de facto control):

The Group controls the decision related to the all relevant activities in respect of the operation of the enitity and hence has consolidated the LLP's as subsidiaries as per Ind AS-110 even though group holds 50% or less voting rights in the LLPs.

2.2 Current versus non-current classification

The Group presents assets and liabilities in the balance sheet based on current / non-current classification. An asset is treated as current when it is:

- Expected to be realised or intended to be sold or consumed in normal operating cycle
- Held primarily for the purpose of trading
- Expected to be realised within twelve months after the reporting period, or
- Cash or cash equivalent unless restricted from being exchanged or used to settle a liability for at least twelve months after the reporting period

All other assets are classified as non-current.

A liability is current when:

- It is expected to be settled in normal operating cycle
- It is held primarily for the purpose of trading
- It is due to be settled within twelve months after the reporting period, or
- There is no unconditional right to defer the

settlement of the liability for at least twelve months after the reporting period.

The Group classifies all other liabilities as non-current.

Deferred tax assets and liabilities are classified as noncurrent assets and liabilities. The operating cycle is the time between the acquisition of assets for processing and their realisation in cash and cash equivalents. Except for the under construction real estate business, the Group has identified twelve months as its operating cycle.

The normal operating cycle in respect of operation relating to under construction real estate project depends on signing of agreement, size of the project, phasing of the project, type of development, project complexities, approvals needed and realisation of project into cash and cash equivalents and range from 3 to 7 years. Accordingly, project related assets and liabilities have been classified into current and non-current based on operating cycle of respective projects. All other assets and liabilities have been classified into current and non-current based on a period of twelve months.

2.3 Fair value measurement

The Group measures financial instruments, such as derivatives, investments etc, at fair value at each balance sheet date. Fair value is the price that would be received to sell an asset or paid to transfer a liability in an orderly transaction between market participants at the measurement date. The fair value measurement

is based on the presumption that the transaction to sell the asset or transfer the liability takes place either:

- In the principal market for the asset or liability, or
- In the absence of a principal market, in the most advantageous market for the asset or liability

The principal or the most advantageous market must be accessible by the Group. The fair value of an asset or a liability is measured using the assumptions that market participants would use when pricing the asset or liability, assuming that market participants act in their economic best interest.

A fair value measurement of a non-financial asset takes into account a market participant's ability to generate economic benefits by using the asset in its highest and best use or by selling it to another market participant that would use the asset in its highest and best use.

The Group uses valuation techniques that are appropriate in the circumstances and for which sufficient data are available to measure fair value, maximising the use of relevant observable inputs and minimising the use of unobservable inputs.

All assets and liabilities for which fair value is measured or disclosed in the financial statements are categorised within the fair value hierarchy, described as follows, based on the lowest level input that is significant to the fair value measurement as a whole:

- Level 1 Quoted (unadjusted) market prices in active markets for identical assets or liabilities
- Level 2 Valuation techniques for which the lowest level input that is significant to the fair value measurement is directly or indirectly observable
- Level 3 Valuation techniques for which the lowest level input that is significant to the fair value measurement is unobservable.

For assets and liabilities that are recognised in the financial statements on a recurring basis, the Group determines whether transfers have occurred between levels in the hierarchy by re-assessing categorisation (based on the lowest level input that is significant to the fair value measurement as a whole) at the end of each reporting period. For the purpose of fair value disclosures, the Group has determined classes of assets and liabilities on the basis of the nature, characteristics and risks of the asset or liability and the level of the fair value hierarchy as explained above.

This note summarises accounting policy for fair value. Other fair value related disclosures are given in the relevant notes.

2.4 Revenue from contract with customer

Revenue from contracts with customers is recognised when control of the goods or services are transferred to the customer at an amount that reflects the consideration to which the Group expects to be entitled in exchange for those goods or services. The Group has generally concluded that it is the principal in its revenue arrangements, because it typically controls the goods or services before transferring them to the customer.

Goods and Service tax (GST) is not received by the Group on its own account. Rather, it is tax collected on value added to the commodity by the seller on behalf of the government. Accordingly, it is excluded from revenue.

Sale of Goods

Revenue from sale of goods is recognised at the point in time when control of the asset is transferred to the customer, generally on delivery of the goods The Group considers whether there are other promises in the contract that are separate performance obligations to which a portion of the transaction price needs to be allocated in determining the transaction price for the sale of goods, the Group considers the effects of variable consideration, and consideration payable to the customer (if any).

Sale of real estate units

Revenue is recognized upon transfer of control of residential units or service to customers, in an amount that reflects the consideration the Company expects to receive in exchange for those residential units. The Company determines the performance obligations associated with the contract with customers at contract inception and also determine whether they

satisfy the performance obligation over time or at a point in time. In case of residential units, the Company satisfies the performance obligation and recognises revenue at a point in time i.e., upon completion, receipt of occupancy certificate and transfer of control to the customers as per the agreement.

To estimate the transaction price in a contract, the Group adjusts the promised amount of consideration for the time value of money if that contract contains a significant financing component. The Group when adjusting the promised amount of consideration for a significant financing component is to recognise revenue at an amount that reflects the cash selling price of the transferred residential unit.

Sale of services

The Group recognises revenue from facility management services over time, using an input method to measure progress towards complete satisfaction of the service, because the customer simultaneously receives and consumes the benefits provided by the Group.

Variable Consideration

If the consideration in a contract includes a variable amount, the Group estimates the amount of consideration to which it will be entitled in exchange for transferring the goods to the customer. The variable consideration is estimated at contract inception and constrained until it is highly probable that a significant revenue reversal in the amount of cumulative revenue recognised will not occur when the associated uncertainty with the variable consideration is subsequently resolved. Some contracts for the sale provide customers with discounts. The discounts give rise to variable consideration.

Discounts

Discounts includes target and growth rebates, price reductions, incentives to customers or retailers. To estimate the amount of discount, the Group applies accumulated experience using the most likely method. The Group determines that the estimates of discounts are not constrained based on its historical experience, business forecast and the current economic conditions. The Group then applies the requirements on constraining estimates of variable consideration and recognises a refund liability for the expected discount. No element of financing is deemed present as the sales are made with credit terms largely ranging between 7 days to 120 days.

Contract balances

Contract assets

A contract asset is the right to consideration in exchange for goods or services transferred to the customer. If the Group performs by transferring goods or services to a customer before the customer pays consideration or before payment is due, a contract asset is recognised for the earned consideration that is conditional.

Trade receivables

A receivable represents the Group's right to an amount of consideration that is unconditional (i.e., only the passage of time is required before payment of the consideration is due).

Contract liabilities

A contract liability is the obligation to transfer goods or services to a customer for which the Group has received consideration (or an amount of consideration is due) from the customer. If a customer pays consideration before the Group transfers goods or services to the customer, a contract liability is recognised when the payment is made or the payment is due (whichever is earlier). Contract liabilities are recognised as revenue when the Group performs under the contract

Refund liabilities

A refund liability is the obligation to refund some or all of the consideration received (or receivable) from the customer and is measured at the amount the Group ultimately expects it will have to return to the customer. The Group updates its estimates of refund liabilities (and the corresponding change in the transaction price) at the end of each reporting period.

2.5 Government grants

Government grants are recognised where there is reasonable assurance that the grant will be received

and all attached conditions will be complied with. When the grant relates to an expense item, it is recognised as income on a systematic basis over the periods that the related costs, for which it is intended to compensate, are expensed. When the grant relates to an asset, it is recognised as income in equal amounts over the expected useful life of the related asset.

When the Group receives grants of non-monetary assets, the asset and the grant are recorded at fair value amounts and released to profit or loss over the expected useful life in a pattern of consumption of the benefit of the underlying asset i.e. by equal annual instalments.

Government grants such as sales tax incentive, export benefit schemes are recognized in the Statement of Profit and Loss as a part of other operating revenues whereas grants related to royalty, power incentives and interest subsidies are netted of from the related expenses.

2.6 Taxes

Current tax

Current income tax assets and liabilities are measured at the amount expected to be recovered from or paid to the taxation authorities. The tax rates and tax laws used to compute the amount are those that are enacted substantially enacted by the end of the reporting period.

Current income tax relating to items recognised outside profit or loss is recognised outside profit or loss. Current tax items are recognised in correlation to the underlying transaction either in OCI or directly in equity. Management periodically evaluates positions taken in the tax returns with respect to situations in which applicable tax regulations are subject to interpretation and establishes provisions where appropriate.

Deferred tax

Deferred tax is provided using the liability method on temporary differences between the tax bases of assets and liabilities and their carrying amounts for financial reporting purposes at the reporting date. Deferred tax is recognised on temporary differences between the carrying amounts of assets and liabilities in the financial statements and the corresponding tax bases used in the computation of taxable profit. Deferred tax liabilities are recognised for all taxable temporary differences. Deferred tax assets are generally recognised for all deductible temporary differences to the extent that it is probable that taxable profits will be available against which those deductible temporary differences can be utilised. Such deferred tax assets and liabilities are not recognised if the temporary difference arises from the initial recognition of assets and liabilities in a transaction that affects neither the taxable profit nor the accounting profit and does not give rise to equal taxable and deductible temporary differences.

The carrying amount of deferred tax assets is reviewed at the end of each reporting period and reduced to the extent that it is no longer probable that sufficient taxable profits will be available to allow all or part of the asset to be utilised.

Unrecognised deferred tax assets are re-assessed at each reporting date and are recognised to the extent that it has become probable that future taxable profits will allow the deferred tax asset to be recovered.

Deferred tax liabilities and assets are measured at the tax rates that are expected to apply in the period in which the liability is settled or the asset realised, based on tax rates (and tax laws) that have been enacted or substantively enacted by the end of the reporting period.

Deferred tax relating to items recognised outside profit or loss is recognised outside profit or loss. Deferred tax items are recognised in correlation to the underlying transaction in OCI or equity.

The measurement of deferred tax liabilities and assets reflects the tax consequences that would follow from the manner in which the Group expects, at the end of the reporting period, to recover or settle the carrying amount of its assets and liabilities.

Current and deferred tax for the year

Current and deferred tax are recognised in profit or loss, except when they relate to items that are recognised in other comprehensive income or directly in equity, in which case, the current and deferred tax are also recognised in other comprehensive income or directly in equity respectively.

Minimum Alternate Tax (MAT)

Minimum alternate tax (MAT) paid in a year is charged to the statement of profit and loss as current tax for the year.

The deferred tax asset is recognised for MAT credit available only to the extent that it is probable that the concerned Group will pay normal income tax during the specified period, i.e., the period for which MAT credit is allowed to be carried forward. In the year in which the Group recognizes MAT credit as an asset, it is created by way of credit to the statement of profit and loss as credit in current tax expense and shown as part of deferred tax asset. The Group reviews the "MAT credit entitlement" asset at each reporting date and writes down the asset to the extent that it is no longer probable that it will pay normal tax during the specified period

GST paid on acquisition of assets or on incurring expenses

Expenses and assets are recognised net of the amount of GST paid, except:

- When the tax incurred on a purchase of assets or services is not recoverable from the taxation authority, in which case, the tax paid is recognized as part of the cost of acquisition of the asset or as part of the expense item, as applicable
- When receivables and payables are stated with the amount of tax included

The net amount of tax recoverable from, or payable to, the taxation authority is included as part of receivables or payables in the balance sheet.

2.7 Property, plant and equipments

Capital work in progress is stated at cost, net of accumulated impairment loss, if any. Plant and equipment is stated at cost, net of accumulated depreciation and accumulated impairment losses, if any. Such cost includes the cost of replacing part of the plant and equipment and borrowing costs for long-term construction projects if the recognition criteria are met. When significant parts of plant and equipment are required to be replaced at intervals, the Group depreciates them separately based on their specific useful lives. Likewise, when a major inspection is performed, its cost is recognised in the carrying amount of the plant and equipment as a replacement if the recognition criteria are satisfied. All other repair and maintenance costs are recognised in profit or loss as incurred.

Depreciation is recognised so as to depreciate the cost of assets (other than freehold land and properties under construction) less their residual values over their useful lives, using the straight-line method. The estimated useful lives, residual values and depreciation method are reviewed at the end of each reporting period, with the effect of any changes in estimate accounted for on a prospective basis.

Depreciation is calculated on a straight-line basis over the estimated useful lives of the assets as follows:

Asset Class	Useful life
Buildings	30 years – 60 years
Plant & equipments	3 years – 25 years
Electric installations	3 years – 10 years
Furniture & fixtures	3- 10 years
Office equipments	3-10 years
Vehicles	5 -10 years

The management has estimated the above useful life and the same is supported by technical experts, Which are different form useful life prescribed in Companies Act, 2013.

Refer Note 2.11 on Accounting of leases as per Ind As 116 applied from April 1, 2019 for right of use.

An item of property, plant and equipment is derecognised upon disposal or when no future economic benefits are expected to arise from the continued use of the asset. Any gain or loss arising on the disposal or retirement of an item of property, plant and equipment is determined as the difference between the sales proceeds and the carrying amount of the asset and is recognised in profit or loss.

2.8 Intangible Assets

Intangible assets with finite useful lives that are acquired separately are carried at cost less

accumulated amortisation and accumulated impairment losses. Amortisation is recognised on a straight-line basis over their estimated useful lives. The estimated useful life and amortisation method are reviewed at the end of each reporting period, with the effect of any changes in estimate being accounted for on a prospective basis. Cost of software capitalised is amortised over its useful life which is estimated to be a period of five years. Mining rights are amortised over the period of the respective mining agreement.

2.9 Investment properties

Investment properties are properties held to earn rentals and/or for capital appreciation (including property under construction for such purposes). Investment properties are measured initially at cost, including transaction costs. Subsequent to initial recognition, investment properties are stated at cost less accumulated depreciation and impairment losses, if any.

The cost includes the cost of replacing parts and borrowing costs for long-term construction projects if the recognition criteria are met. When significant parts of the investment properties are required to be replaced at intervals, the Group depreciates them separately based on their specific useful lives. All other repair and maintenance costs are recognised in profit or loss as incurred.

The Group, based on technical assessment made by management, depreciates the building over estimated useful lives of 40 years. The management believes that these estimated useful lives are realistic and reflect fair approximation of the period over which the assets are likely to be used.

Though the Group measures investment property using cost based measurement, the fair value of investment properties are disclosed in notes. Fair value are determined based on an annual evaluation performed by an accredited external independent valuer.

2.10 Non-current assets held for sale / distribution to owners and discontinued operations

The Group classifies non-current assets and disposal groups as held for sale / distribution if their carrying

amounts will be recovered principally through a sale / distribution rather than through continuing use. Actions required to complete the sale / distribution should indicate that it is unlikely that significant changes to the sale will be made or that the decision to sell will be withdrawn. Management must be committed to the sale/distribution expected within one year from the date of classification.

For these purposes, sale transactions include exchanges of non-current assets for other non-current assets when the exchange has commercial substance. The criteria for held for sale / distribution classification is regarded met only when the assets or disposal group is available for immediate sale / distribution in its present condition, subject only to terms that are usual and customary for sales / distribution of such assets (or disposal groups), its sale / distribution is highly probable; and it will genuinely be sold, not abandoned. The Group treats sale/distribution of the asset or disposal group to be highly probable when:

- The appropriate level of management is committed to a plan to sell the asset (or disposal group),
- An active programme to locate a buyer and complete the plan has been initiated (if applicable),
- The asset (or disposal group) is being actively marketed for sale at a price that is reasonable in relation to its current fair value,
- The sale is expected to qualify for recognition as a completed sale within one year from the date of classification and
- Actions required to complete the plan indicate that it is unlikely that significant changes to the plan will be made or that the plan will be withdrawn.

Non-current assets held for sale / for distribution to owners and disposal groups are measured at the lower of their carrying amount and the fair value less costs to sell / distribute. Assets and liabilities classified as held for sale / distribution are presented separately in the balance sheet.

Property, plant and equipment and intangible assets once classified as held for sale / distribution are not depreciated or amortised.

A disposal group qualifies as discontinued operation if it is a component of an entity that either has been disposed of, or is classified as held for sale, and:

- Represents a separate major line of business or geographical area of operations,
- Is part of a single co-ordinated plan to dispose of a separate major line of business or geographical area of operations.

Discontinued operations are excluded from the results of continuing operations and are presented as a single amount as profit or loss after tax from discontinued operations in the statement of profit and loss.

Additional disclosures are provided in Note 35. All other notes to the financial statements mainly include amounts for continuing operations, unless otherwise mentioned.

2.11 Leases

At inception of contract, the Group assesses whether the Contract is, or contains, a lease. A contract is, or contains, a lease if the contract conveys the right to control the use of an identified asset for a period of time in exchange for consideration. At inception or on reassessment of a contract that contains a lease component, the Group allocates consideration in the contract to each lease component on the basis of their relative standalone price.

As a lessee

i) Right-of-use assets

The Group recognises right-of-use assets at the commencement date of the lease. Rightof-use assets are measured at cost, less any accumulated depreciation and impairment losses, and adjusted for any remeasurement of lease liabilities. The cost of right-of-use assets includes the amount of lease liabilities recognised, initial direct costs incurred, lease payments made at or before the commencement date less any lease incentives received and estimate of costs to dismantle. Right-of-use assets are depreciated on a straight-line basis over the shorter of the lease term and the estimated useful lives of the assets. The Group presents right-to-use assets within the same line item as that within which the corresponding underlying assets would be presented if they were owned by the Group.

ii) Lease liabilities

At the commencement date of the lease, the Group recognises lease liabilities measured at the present value of lease payments to be made over the lease term. In calculating the present value of lease payments, the Group generally uses its incremental borrowing rate at the lease commencement date if the discount rate implicit in the lease is not readily determinable.

After the commencement date, the amount of lease liabilities is increased to reflect the accretion of interest and reduced for the lease payments made. The carrying amount is remeasured when there is a change in future lease payments arising from a change in index or rate. In addition, the carrying amount of lease liabilities is remeasured if there is a modification, a change in the lease term, a change in the lease payments or a change in the assessment of an option to purchase the underlying asset.

The Group presents lease liabilities under financial liabilities in the Balance Sheet.

Short term leases and leases of low value of assets

The Group applies the short-term lease recognition exemption to its short-term leases. It also applies the lease of low-value assets recognition exemption that are considered to be low value. Lease payments on short-term leases and leases of low value assets are recognised as expense on a straight-line basis over the lease term.

As a lessor

Leases in which the Group does not transfer substantially all the risks and rewards of ownership of an asset are classified as operating leases. Rental income from operating lease is recognised on a straight-line basis over the term of the relevant lease.

Initial direct costs incurred in negotiating and arranging an operating lease are added to the carrying amount of the leased asset and recognised over the lease term on the same basis as rental income. Contingent rents are recognised as revenue in the period in which they are earned.

Leases are classified as finance leases when substantially all of the risks and rewards of ownership transfer from the Group to the lessee. Amounts due from lessees under finance leases are recorded as receivables at the Group's net investment in the leases. Finance lease income is allocated to accounting periods so as to reflect a constant periodic rate of return on the net investment outstanding in respect of the lease.

2.12 Borrowing costs

Borrowing costs directly attributable to the acquisition, construction or production of an asset that necessarily takes a substantial period of time to get ready for its intended use or sale are capitalised as part of the cost of the asset. Borrowing cost also includes exchange differences to the extent regarded as an adjustment to the borrowing costs.

2.13 Inventories

Inventories are valued at the lower of cost and net realisable value.

Costs incurred in bringing each product to its present location and condition are accounted for as follows:

- Raw materials: cost includes cost of purchase and other costs incurred in bringing the inventories to their present location and condition. Cost is determined on weighted average cost basis.
- Finished goods and work in progress: cost includes cost of direct materials and labour and a proportion of manufacturing overheads based on the normal operating capacity but excluding borrowing costs. Cost is determined on weighted average cost basis.
- Traded goods: cost includes cost of purchase and other costs incurred in bringing the inventories to their present location and condition. Cost is determined on weighted average basis.

Net realisable value is the estimated selling price in the ordinary course of business, less estimated costs of completion and the estimated costs necessary to make the sale.

2.14 Impairment of non-financial assets

The Group assesses, at each reporting date, whether there is an indication that an asset may be impaired. If any indication exists, or when annual impairment testing for an asset is required, the Group estimates the asset's recoverable amount. An asset's recoverable amount is the higher of an asset's or cash-generating units (CGU) fair value less costs of disposal and its value in use. Recoverable amount is determined for an individual asset, unless the asset does not generate cash inflows that are largely independent of those from other assets or group of assets. When the carrying amount of an asset or CGU exceeds its recoverable amount, the asset is considered impaired and is written down to its recoverable amount.

In assessing value in use, the estimated future cash flows are discounted to their present value using a pre-tax discount rate that reflects current market assessments of the time value of money and the risks specific to the asset. In determining fair value less costs of disposal, recent market transactions are taken into account. If no such transactions can be identified, an appropriate valuation model is used. These calculations are corroborated by valuation multiples, quoted share prices for publicly traded companies or other available fair value indicators.

The Group bases its impairment calculation on detailed budgets and forecast calculations, which are prepared separately for each of the Group's CGUs to which the individual assets are allocated. These budgets and forecast calculations generally cover a period of five years. For longer periods, a long-term growth rate is calculated and applied to project future cash flows after the fifth year. To estimate cash flow projections beyond periods covered by the most recent budgets/ forecasts, the Group extrapolates cash flow projections in the budget using a steady or declining growth rate for subsequent years, unless an increasing rate can be justified. In any case, this growth rate does not exceed the long-term average growth rate for the products,

industries, or country or countries in which the entity operates, or for the market in which the asset is used.

Impairment loss of continuing operations, including impairment on inventories is recognised in the statement of profit and loss.

2.15 Provisions

Provisions are recognised when the Group has a present obligation (legal or constructive) as a result of a past event, it is probable that the Group will be required to settle the obligation, and a reliable estimate can be made of the amount of the obligation.

The amount recognised as a provision is the best estimate of the consideration required to settle the present obligation at the end of the reporting period, taking into account the risks and uncertainties surrounding the obligation. When a provision is measured using the cash flows estimated to settle the present obligation, its carrying amount is the present value of those cash flows (when the effect of the time value of money is material).

When some or all of the economic benefits required to settle a provision are expected to be recovered from a third party, a receivable is recognised as an asset if it is virtually certain that reimbursement will be received and the amount of the receivable can be measured reliably.

Onerous contracts

If the Group has a contract that is onerous, the present obligation under the contract is recognised and measured as a provision. However, before a separate provision for an onerous contract is established, the Group recognises any impairment loss that has occurred on assets dedicated to that contract.

An onerous contract is a contract under which the unavoidable costs (i.e., the costs that the Group cannot avoid because it has the contract) of meeting the obligations under the contract exceed the economic benefits expected to be received under it. The unavoidable costs under a contract reflect the least net cost of exiting from the contract, which is the lower of the cost of fulfilling it and any compensation or penalties arising from failure to fulfil it.

2.16 Cash and cash equivalents

Cash and cash equivalents in the balance sheet comprise cash at banks and on hand and short-term deposits with an original maturity of three months or less, which are subject to an insignificant risk of changes in value.

For the purpose of the statement of cash flows, cash and cash equivalents consist of cash and short-term deposits, as defined above, net of outstanding bank overdrafts as they are considered an integral part of the Group's cash management.

2.17 Employee Benefits

Defined Contribution plans

For certain employees of the Group, employee benefit in the form of Provident fund, Employees State Insurance Contribution and Labour Welfare fund are defined contribution plans. The Group has no obligation, other than the contribution payable to the respective fund. The Group recognizes contribution payable to the provident fund scheme as an expense, when an employee renders the related service. If the contribution payable to the scheme for service received before the balance sheet date exceeds the contribution already paid, the deficit payable to the scheme is recognized as a liability after deducting the contribution already paid. If the contribution already paid exceeds the contribution due for services received before the balance sheet date, then excess is recognized as an asset to the extent that the prepayment will lead to, for example, a reduction in future payment or a cash refund.

Defined benefit plans

The Group provides for retirement benefit in the form of gratuity. The Group's liability towards this benefit is determined on the basis of actuarial valuation using Projected Unit Credit Method at the date of balance sheet.

In respect of certain employees, provident fund contributions are made to a trust administered by the Group. Periodic contributions to the Fund are charged to the Statement of profit and loss. The Group has an obligation to make good the shortfall, if any, between

the return from the investment of the trust and interest rate notified by the Government of India. Such shortfall is recognized in the Statement of profit and loss. The Group's liability is determined on the basis of an actuarial valuation using the projected unit credit method.

Remeasurement, comprising of actuarial gains and losses, the effect of the asset ceiling, excluding amounts included in net interest on the net defined benefit liability and the return on plan assets (excluding amounts included in net interest on the net defined benefit liability), are recognised immediately in the balance sheet with a corresponding debit or credit to retained earnings through OCI in the period in which they occur. Remeasurement is not reclassified to profit or loss in subsequent periods.

Past service costs are recognised in profit or loss on the earlier of:

- The date of the plan amendment or curtailment and
- The date that the Group recognises related restructuring costs

Net interest is calculated by applying the discount rate to the net defined benefit liability or asset. The Group recognises the following changes in the net defined benefit obligation as an expense in statement of profit and loss:

- Service costs comprising current service costs, past-service costs, gains and losses on curtailments and non-routine settlements; and
- Net interest expense or income

Compensated absences

Accumulated leave, which is expected to be utilized within the next 12 months, is treated as short-term employee benefit and this is shown under current provision in the Balance Sheet. The Group measures the expected cost of such absences as the additional amount that it expects to pay as a result of the unused entitlement that has accumulated at the reporting date.

The Group treats accumulated leave expected to be carried forward beyond twelve months, as long-term employee benefit for measurement purposes and this is shown under long term provisions in the Balance Sheet. Such long-term compensated absences are provided for based on the actuarial valuation using the projected unit credit method at the year-end. Actuarial gains / losses are immediately taken to the Statement of Profit and Loss and are not deferred. The Group presents the leave as a current liability in the balance sheet, to the extent it does not have an unconditional right to defer its settlement for 12 months after the reporting date. Where the Group has the unconditional legal and contractual right to defer the settlement for a period beyond 12 months, the same is presented as non-current liability.

2.18 Research and Development

Research expenditure, including overheads, on research and development, is charged as an expense in the year in which incurred.

2.19 Employee Share-Based Payments

Equity-settled Transactions Equity-settled sharebased payments to employees are measured by reference to the fair value of the equity instruments at the grant date using Black-Scholes Model and Binomial Model. The fair value, determined at the grant date of the equitysettled share-based payments, is charged to Standalone Statement of Profit and Loss on a systematic basis over the vesting period of the option, based on the Company's estimate of equity instruments that will eventually vest, with a corresponding increase in other equity

In case of forfeiture/lapse stock option, which is not vested, amortised portion is reversed by credit to employee compensation expense. In a situation where the stock option expires unexercised, the related balance standing to the credit of the Employee Stock Options Outstanding Account is transferred within other equity. Cash-settled Transactions The cost of cash-settled transactions is measured initially at fair value at the grant date using a Black-Scholes Merton Formula. This fair value is expensed over the period until the vesting date with recognition of a corresponding liability. The liability is re-measured to fair value at each reporting date up to, and including the settlement date, with changes in fair value recognised in employee benefits expense.

2.20 Treasury Shares

The Company has created an Employee Benefit Trust (EBT) for providing share-based payment to its employees. The Company uses EBT as a vehicle for distributing shares to employees under the Employee Stock Option Scheme. The EBT purchase shares of the Company from the market, for giving shares to employees. The Company treats EBT as its extension and shares held by EBT are treated as treasury shares.

Own equity instruments that are re-acquired (treasury shares) are recognised at cost and deducted from other equity. No gain or loss is recognised in the Standalone statement of profit and loss on the purchase, sale, issue or cancellation of the Company's own equity instruments. Share options whenever exercised, would be settled from such treasury shares.

2.21 Foreign currencies

The Group's financial statements are presented in INR, which is also the Group's functional currency.

Transactions in foreign currencies are initially recorded by the Group at INR spot rate at the date, the transaction first qualifies for recognition. Monetary assets and liabilities denominated in foreign currencies are translated at the functional currency spot rates of exchange at the reporting date.

Exchange differences arising on settlement or translation of monetary items are recognised in profit or loss.

Non-monetary items that are measured in terms of historical cost in a foreign currency are translated using the exchange rates at the dates of the initial transactions.

2.22 Financial instruments

A financial instrument is any contract that gives rise to a financial asset of one entity and a financial liability or equity instrument of another entity.

Financial assets

Initial recognition and measurement

All financial assets are recognised initially at fair value plus, in the case of financial assets not recorded at fair value through profit or loss, transaction costs that are attributable to the acquisition of the financial asset.

Subsequent measurement

For purposes of subsequent measurement, financial assets are classified in four categories:

- Financial Assets at amortised cost
- Financial Assets at fair value through other comprehensive income (FVTOCI)
- Financial Assets including derivatives and equity instruments at fair value through profit or loss (FVTPL)
- Equity instruments measured at fair value through other comprehensive income (FVTOCI)

Debt instruments at amortised cost

A 'debt instrument' is measured at the amortised cost if both the following conditions are met:

- a) The asset is held within a business model whose objective is to hold assets for collecting contractual cash flows, and
- b) Contractual terms of the asset give rise on specified dates to cash flows that are solely payments of principal and interest (SPPI) on the principal amount outstanding.

After initial measurement, such financial assets are subsequently measured at amortised cost using the effective interest rate (EIR) method. Amortised cost is calculated by taking into account any discount or premium on acquisition and fees or costs that are an integral part of the EIR. The EIR amortisation is included in other income in the profit or loss. The losses arising from impairment are recognised in the profit or loss. This category generally applies to trade and other receivables, loans and other financial assets.

Equity investments

All equity investments in scope of Ind AS 109 are measured at fair value. For all equity instruments, the Group may make an irrevocable election to present in other comprehensive income subsequent changes in the fair value. All fair value changes on the instrument, excluding dividends, are recognized in the OCI. There is no recycling of the amounts from OCI to P&L, even on sale of investment. However, the Group may transfer the cumulative gain or loss within equity. The Group has made such election on an instrument-by-

instrument basis. The classification is made on initial recognition and is irrevocable.

Derecognition

A financial asset (or, where applicable, a part of a financial asset or part of a group of similar financial assets) is primarily derecognised when:

- The rights to receive cash flows from the asset have expired or
- The Group has transferred its rights to receive cash flows from the asset or has assumed an obligation to pay the received cash flows in full without material delay to a third party under a 'pass-through' arrangement; and either (a) the Group has transferred substantially all the risks and rewards of the asset, or (b) the Group has neither transferred nor retained substantially all the risks and rewards of the asset, but has transferred control of the asset.

When the Group has transferred its rights to receive cash flows from an asset or has entered into a passthrough arrangement, it evaluates if and to what extent it has retained the risks and rewards of ownership. When it has neither transferred nor retained substantially all of the risks and rewards of the asset, nor transferred control of the asset, the Group continues to recognise the transferred asset to the extent of the Group's continuing involvement. In that case, the Group also recognises an associated liability. The transferred asset and the associated liability are measured on a basis that reflects the rights and obligations that the Group has retained.

Continuing involvement that takes the form of a guarantee over the transferred asset is measured at the lower of the original carrying amount of the asset and the maximum amount of consideration that the Group could be required to repay.

Impairment of financial assets

In accordance with Ind AS 109, the Group applies expected credit loss (ECL) model for measurement and recognition of impairment loss on the following financial assets and credit risk exposure:

a) Financial assets that are debt instruments, and are measured at amortised cost e.g., loans, debt

securities, deposits, trade receivables and bank balance

- b) Financial assets that are equity instruments and are measured as at FVTOCI
- c) Lease receivables under Ind AS 17
- Trade receivables or any contractual right to receive cash or another financial asset that result from transactions that are within the scope of Ind AS 115

The Group follows 'simplified approach' for recognition of impairment loss allowance on:

- Trade receivables
- All lease receivables resulting from transactions within the scope of Ind AS 17

The application of simplified approach does not require the Group to track changes in credit risk. Rather, it recognises impairment loss allowance based on lifetime ECLs at each reporting date, right from its initial recognition.

For recognition of impairment loss on other financial assets and risk exposure, the Group determines that whether there has been a significant increase in the credit risk since initial recognition. If credit risk has not increased significantly, 12-month ECL is used to provide for impairment loss. However, if credit risk has increased significantly, lifetime ECL is used. If, in a subsequent period, credit quality of the instrument improves such that there is no longer a significant increase in credit risk since initial recognition, then the entity reverts to recognising impairment loss allowance based on 12-month ECL.

Lifetime ECL are the expected credit losses resulting from all possible default events over the expected life of a financial instrument. The 12-month ECL is a portion of the lifetime ECL which results from default events that are possible within 12 months after the reporting date.

ECL is the difference between all contractual cash flows that are due to the Group in accordance with the contract and all the cash flows that the entity expects to receive (i.e., all cash shortfalls), discounted at the original EIR. When estimating the cash flows, an entity is required to consider:

- All contractual terms of the financial instrument (including prepayment, extension, call and similar options) over the expected life of the financial instrument. However, in rare cases when the expected life of the financial instrument cannot be estimated reliably, then the entity is required to use the remaining contractual term of the financial instrument
- Cash flows from the sale of collateral held or other credit enhancements that are integral to the contractual terms

As a practical expedient, the Group uses a provision matrix to determine impairment loss allowance on portfolio of its trade receivables. The provision matrix is based on its historically observed default rates over the expected life of the trade receivables and is adjusted for forward-looking estimates. At every reporting date, the historical observed default rates are updated and changes in the forward-looking estimates are analysed.

ECL impairment loss allowance (or reversal) recognized during the period is recognized as income / expense in the statement of profit and loss (P&L). This amount is reflected under the head 'other expenses' in the P&L. The balance sheet presentation for various financial instruments is described below:

- Financial assets measured as at amortised cost, contractual revenue receivables and lease receivables: ECL is presented as an allowance, i.e., as an integral part of the measurement of those assets in the balance sheet. The allowance reduces the net carrying amount. Until the asset meets write-off criteria, the Group does not reduce impairment allowance from the gross carrying amount.
- Loan commitments and financial guarantee contracts: ECL is presented as a provision in the balance sheet, i.e. as a liability.
- Equity instruments measured at FVTOCI: Since financial assets are already reflected at fair value, impairment allowance is not further reduced from its value. Rather, ECL amount is presented as 'accumulated impairment amount' in the OCI.

For assessing increase in credit risk and impairment loss, the Group combines financial instruments on

the basis of shared credit risk characteristics with the objective of facilitating an analysis that is designed to enable significant increases in credit risk to be identified on a timely basis.

The Group does not have any purchased of originated credit impaired (POCI) financial assets, i.e., financial assets which are credit impaired on purchase/ origination.

Financial liabilities

Initial recognition and measurement

Financial liabilities are classified, at initial recognition, as financial liabilities at fair value through profit or loss, loans and borrowings, payables, or as derivatives designated as hedging instruments in an effective hedge, as appropriate.

All financial liabilities are recognised initially at fair value and, in the case of loans and borrowings and payables, net of directly attributable transaction costs.

The Group's financial liabilities include trade and other payables, loans and borrowings including bank overdrafts, financial guarantee contracts and derivative financial instruments.

Subsequent measurement

The measurement of financial liabilities depends on their classification, as described below:

Financial liabilities at fair value through profit or loss

Gains or losses on liabilities held for trading are recognised in the profit or loss. The Group has not designated any financial liability as at fair value through profit and loss.

Loans and borrowings

This is the category most relevant to the Group. After initial recognition, interest-bearing loans and borrowings are subsequently measured at amortised cost using the EIR method. Gains and losses are recognised in profit or loss when the liabilities are derecognised as well as through the EIR amortisation process.

Amortised cost is calculated by taking into account any discount or premium on acquisition and fees

or costs that are an integral part of the EIR. The EIR amortisation is included as finance costs in the statement of profit and loss.

Derecognition

A financial liability is derecognised when the obligation under the liability is discharged or cancelled or expires. When an existing financial liability is replaced by another from the same lender on substantially different terms, or the terms of an existing liability are substantially modified, such an exchange or modification is treated as the derecognition of the original liability and the recognition of a new liability. The difference in the respective carrying amounts is recognised in the statement of profit or loss.

Offsetting of financial instruments

Financial assets and financial liabilities are offset and the net amount is reported in the balance sheet if there is a currently enforceable legal right to offset the recognised amounts and there is an intention to settle on a net basis, to realise the assets and settle the liabilities simultaneously.

Derivative financial instruments:

The Group uses derivative financial instruments, such as forward currency contracts, interest rate swaps to manage its foreign currency risks and interest rate risks respectively.

These derivative instruments are designated as cash flow, fair value or net investment hedges and are entered into for period consistent with currency. Such derivative financial instruments are initially recognised at fair value on the date on which a derivative contract is entered into and are subsequently re-measured at fair value. Derivatives are carried as financial assets when the fair value is positive and as financial liabilities when the fair value is negative. Any gains or losses arising from changes in the fair value of derivatives are recognised in the Statement of profit and loss except for the effective portion of cash flow hedges, which is recognised in OCI and later reclassified to profit or loss when the hedge item affects profit or loss.

For the purpose of hedge accounting, hedges are classified as:

 Cash flow hedges when hedging the exposure to variability in cash flows that is either attributable to a particular risk associated with a recognised asset or liability or a highly probable forecast transaction or the foreign currency risk in an unrecognised firm commitment

At the inception of a hedge relationship, the Group formally designates and documents the hedge relationship to which the Group wishes to apply hedge accounting and the risk management objective and strategy for undertaking the hedge. The documentation includes the Group's risk management objective and strategy for undertaking hedge, the hedging / economic relationship, the hedged item or transaction, the nature of the risk being hedged, hedge ratio and how the entity will assess the effectiveness of changes in the hedging instrument's fair value in offsetting the exposure to changes in the hedged item's fair value or cash flows attributable to the hedged risk. Such hedges are expected to be highly effective in achieving offsetting changes in fair value or cash flows and are assessed on an ongoing basis to determine that they actually have been highly effective throughout the financial reporting periods for which they were designated.

Cash flow hedges

The effective portion of the gain or loss on the hedging instrument is recognised in OCI in the cash flow hedge reserve, while any ineffective portion is recognised immediately in the statement of profit and loss.

The Group uses forward currency contracts as hedges of its exposure to foreign currency risk in forecast transactions and firm commitments. The ineffective portion relating to foreign currency contracts is recognised in finance costs.

Amounts recognised as OCI are transferred to profit or loss when the hedged transaction affects profit or loss, such as when the hedged financial income or financial expense is recognised or when a forecast sale occurs.

If the hedging instrument expires or is sold, terminated or exercised without replacement or rollover (as part of the hedging strategy), or if its designation as a hedge is revoked, or when the hedge no longer meets the criteria for hedge accounting, any cumulative gain or

loss previously recognised in OCI remains separately in equity until the forecast transaction occurs or the foreign currency firm commitment is met.

2.23 Earnings Per Share:

Basic Earnings per share (EPS) amounts are calculated by dividing the profit for the year attributable to equity holders by the weighted average number of equity shares outstanding during the year.

Diluted EPS amounts are calculated by dividing the profit attributable to equity holders adjusted for the effects of potential equity shares by the weighted average number of equity shares outstanding during the year plus the weighted average number of equity shares that would be issued on conversion of all the dilutive potential equity shares into equity shares.

2.24 Cash dividend and non-cash distribution to equity holders

The Group recognises a liability to make cash or non-cash distributions to equity holders when the distribution is authorised, and the distribution is no longer at the discretion of the Group. As per the corporate laws, a distribution is authorised when it is approved by the shareholders. A corresponding amount is recognised directly in equity.

Non-cash distributions are measured at the fair value of the assets to be distributed with fair value remeasurement recognised directly in equity.

Upon distribution of non-cash assets, any difference between the carrying amount of the liability and the carrying amount of the assets distributed is recognised in the statement of profit and loss.

2.25 Contingent liabilities

A contingent liability is a possible obligation that arises from past events whose existence will be confirmed by the occurrence or non-occurrence of one or more uncertain future events beyond the control of the Group or a present obligation that is not recognized because it is not probable that an outflow of resources will be required to settle the obligation. A contingent liability also arises in extremely rare cases where there is a liability that cannot be recognized because it cannot be measured reliably. The Group does not recognize a contingent liability but discloses its existence in the financial statements.

2B. SIGNIFICANT ACCOUNTING JUDGEMENTS, ESTIMATES AND ASSUMPTIONS

The preparation of the Group's consolidated financial statements requires management to make judgements, estimates and assumptions that affect the reported amounts of revenues, expenses, assets and liabilities, and the Grouping disclosures, and the disclosure of contingent liabilities. Uncertainty about these assumptions and estimates could result in outcomes that require a material adjustment to the carrying amount of assets or liabilities affected in future periods. Difference between actual results and estimates are recognised in the periods in which the results are known / materialised.

Estimates and assumptions:

The key assumptions concerning the future and other key sources of estimation uncertainty at the reporting date, that have a significant risk of causing a material adjustment to the carrying amounts of assets and liabilities within the next financial year, are described below. The Group has based its assumptions and estimates on parameters available when the financial statements were prepared. Existing circumstances and assumptions about future developments, however, may change due to market changes or circumstances arising that are beyond the control of the Group. Such changes are reflected in the assumptions when they occur.

a) Employee benefit plans

The Group's obligation on account of gratuity and compensated absences is determined based on actuarial valuations. An actuarial valuation involves making various assumptions that may differ from actual developments in the future. These include the determination of the discount rate, future salary increases and mortality rates. Due to the complexities involved in the valuation and its long-term nature, these liabilities are highly sensitive to changes in these assumptions. All assumptions are reviewed at each reporting date.

The parameter most subject to change is the discount rate. In determining the appropriate discount rate, the management considers the interest rates of government bonds in currencies consistent with the currencies of the post-employment benefit obligation.

The mortality rate is based on publicly available mortality tables. Those mortality tables tend to change only at interval in response to demographic changes. Future salary increases and gratuity increases are based on expected future inflation rates.

Further details about gratuity obligations are given in Note 36.

b) Fair value measurement of financial instruments

When the fair values of financial assets and financial liabilities recorded in the balance sheet cannot be measured based on quoted prices in active markets, their fair value is measured using valuation techniques including the DCF model. The inputs to these models are taken from observable markets where possible, but where this is not feasible, a degree of judgement is required in establishing fair values. Judgements include considerations of inputs such as liquidity risk, credit risk and volatility. Changes in assumptions about these factors could affect the reported fair value of financial instruments. See Note 43 and 44 for further disclosures.

c) Useful Lives of Property, Plant & Equipment:

The Group uses its technical expertise along with historical and industry trends for determining the economic life of an asset / component of an asset. The useful lives are reviewed by management periodically and revised, if appropriate. In case of a revision, the unamortised depreciable amount is charged over the remaining useful life of the assets.

2C. NEW AND AMENDED STANDARDS

(i) Definition of Accounting Estimates -Amendments to Ind AS 8

The amendments clarify the distinction between

changes in accounting estimates, changes in accounting policies and the correction of errors. It has also been clarified how entities use measurement techniques and inputs to develop accounting estimates.

The amendments had no impact on the Group's consolidated financial statements.

(ii) Disclosure of Accounting Policies - Amendments to Ind AS 1

The amendments aim to help entities provide accounting policy disclosures that are more useful by replacing the requirement for entities to disclose their 'significant' accounting policies with a requirement to disclose their 'material' accounting policies and adding guidance on how entities apply the concept of materiality in making decisions about accounting policy disclosures.

The amendments have had an impact on the Group's disclosures of accounting policies, but not on the measurement, recognition or presentation of any items in the Group's financial statements.

(iii) Deferred Tax related to Assets and Liabilities arising from a Single Transaction - Amendments to Ind AS 12

The amendments narrow the scope of the initial recognition exception under Ind AS 12, so that it no longer applies to transactions that give rise to equal taxable and deductible temporary differences such as leases.

The Group previously recognised for deferred tax on leases on a net basis. As a result of these amendments, the Group has recognised a separate deferred tax asset in relation to its lease liabilities and a deferred tax liability in relation to its right-of-use assets. Since, these balances qualify for offset as per the requirements of paragraph 74 of Ind AS 12,there is no impact in the balance sheet. There was also no impact on the opening retained earnings as at 1 April 2022.

Apart from these, consequential amendments and editorials have been made to other Ind AS like Ind AS 101, Ind AS 102, Ind AS 103, Ind AS 107, Ind AS 109, Ind AS 115 and Ind AS 34.

A. PROI

L,
Ш
Σ
₽
Ш
A
Ē
ANT
5
Δ.
7
ERT
Щ.
Ö
Ř
_
4

	- 202	Duildingo	Dant and	Office	Euroituro	Wahiolog	Elootuio	
	Freehold		Equipments	Equipments	and Fixtures		Installations	Total
I. GROSS BLOCK			•					
Balance as at 1 April 2022	336.77	647.35	5,492.32	12.93	40.28	10.10	129.17	6,668.92
Additions	-	11.50	93.11	2.87	2.34	2.95	9.08	121.85
Disposals	(0.02)	(2.27)	(31.10)	(1.13)	(1.32)	(1.77)	(0.88)	(38.49)
Transfer to investment properties	-	(60.0)	, I			, I	60.0	(I
Balance as at 31 March 2023	336.75	656.49	5,554.33	14.67	41.30	11.28	137.46	6,752.28
Additions	-	27.55	162.86	5.83	21.34	5.66	2.50	225.74
Additions - Discontinued Operations		-		-				*
(Refer Note No 35)	I	I	43.48	I	I	0.20	70.0	44.65
Disposals	(0.04)	(6.77)	(12.62)	(0.02)	(5.73)	(1.91)	(0.65)	(27.74)
Disposals - Discontinued Operations								
(Refer Note No 35)	I	I	(3.93)	(60.0)	I	(0.20)	(0.04)	(4.26)
Transfer to Assets Classified Held for								
Sale	I	I	(267.11)	I	I	1	I	(267.11)
Balance as at 31 March 2024	336.71	677.27	5,477.01	20.39	56.91	15.03	140.24	6,723.56
II. ACCUMULATED DEPRECIATION								P
AND IMPAIRMENT								
Balance as at 1 April 2022	0.80	304.55	3,043.03	10.53	31.51	6.33	118.03	3,514.78
Depreciation expense for the year	1	19.51	163.17	1.21	1.60	1.12	2.00	188.61
Disposal of assets	1	(1.54)	(21.98)	(0.92)	(1.12)	(1.10)	(0.51)	(27.17)
Transfer	1	(0.02)	1	1	1	1	0.02	1
Balance as at 31 March 2023	0.80	322.50	3,184.22	10.82	31.99	6.35	119.54	3,676.22
Depreciation expense for the year	1	18.77	146.62	1.73	1.26	1.51	2.62	172.51
Depreciation - Discontinued Operations								*
(Refer Note No 35)	I	4.23	26.49	0.12	0.21	0.12	0.22	31.39
Impairment (Refer Note No 35)	1	82.29	111.18	0.33	0.68	-	3.11	197.59
Transfer to Assets Classified Held for		-						#
Sale	I	I	(216.51)	I	I	I	I	(216.51)
Disposal of assets	-	(5.61)	(26.6)	(0.01)	(4.98)	(1.11)	(09.0)	(22.28)
Disposal of assets - Discontinued								F
Operations (Refer Note No 35)	I	I	(3.74)	(0.08)	1	(0.01)	(0.04)	(3.87)
Balance as at 31 March 2024	0.80	422.18	3,238.29	12.91	29.16	6.86	124.85	3,835.05
NET BLOCK								
Balance as at 31 March 2023	335.95	333.99	2,370.11	3.85	9.31	4.93	17.92	3,076.06
Balance as at 31 March 2024	335.91	255.09	2,238.72	7.48	27.75	8.17	15.39	2,888.51

NOTES TO CONSOLIDATED FINANCIAL STATEMENTS FOR THE YEAR ENDED 31 MARCH 2024



(Fin Crarae)

NOTES TO CONSOLIDATED FINANCIAL STATEMENTS FOR THE YEAR ENDED 31 MARCH 2024

NOTE 3 (Continued)

B. Right of use assets

		(₹ in Crores)	
Description	Land	Building	Total
COST			
Balance as on 1 April 2022	58.08	17.75	75.83
Additions	-	3.02	3.02
Disposals	(25.66)	(4.98)	(30.64)
Balance as at 31 March 2023	32.42	15.79	48.21
Additions	-	-	-
Disposals	-	(1.68)	(1.68)
Balance as at 31 March 2024	32.42	14.11	46.53
ACCUMULATED DEPRECIATION			
Balance as on 1 April 2022	10.49	6.72	17.21
Depreciation expense for the year	1.16	2.41	3.57
Disposal of assets	(3.18)	(4.98)	(8.16)
Balance as at 31 March 2023	8.47	4.15	12.62
Depreciation expense for the year	0.80	1.68	2.48
Depreciation Discontinued Operations (Refer Note No 35)	0.09		0.09
Disposal of assets	-	(1.68)	(1.68)
Balance as at 31 March 2024	9.36	4.15	13.51
NET BLOCK			
Balance as at 31 March 2023	23.95	11.64	35.59
Balance as at 31 March 2024	23.06	9.96	33.02

C: Net book value

		(< in crores)
Deutieuleue	As at	As at
Particulars	31 March 2024	31 March 2023
Owned assets	2,888.51	3,076.06
Right-of-use assets	33.02	35.59
Total	2,921.53	3,111.65

Notes:

- i. During the year ended 31 March 2024 and 31 March 2023, no impairment indicators existed for any of its Cash Generating Unit (CGU) relating to continuing operations and accordingly no provision for impairment has been recognised for continuing operations. The recoverable amount based on value in use was determined at each CGU level for continuing operations. However the Company has recognised the impairment provision on property, plant and equipments of discontinued operations (Refer Note No 35).
- ii. Capitalised borrowing cost : No borrowing costs are capitalised on property, plant and equipment under construction (31 March 2023 Nil)
- iii. Title deeds
 - (a) All title deeds of immovable properties included in property, plant and equipments are held in the name of the Company as at 31st March 2024.
 - (b) Refer note 14 and note 18 for details of pledge and securities.

NOTE 3A CAPITAL WORK IN PROGRESS (CWIP)

		(₹ in Crores)
Particulars	As at 31 March 2024	As at 31 March 2023
Opening balances	189.63	173.90
Add: Additions during the year	128.73	123.04
Less: capitalisation / deduction during the year	(261.14)	(107.31)
Closing balances	57.22	189.63

(i) Ageing schedule

	Am	ount in CWIP	for a period o	f	
Particulars	Less than 1 year	1-2 years	2-3 years	More than 3 years	Total
As at 31 March 2024					
Projects in progress	41.33	14.43	0.97	0.49	57.22
Projects temporarily suspended	-	-	-	-	-
Total	41.33	14.43	0.97	0.49	57.22
As at 31 March 2023					
Projects in progress	98.03	75.99	12.86	2.75	189.63
Projects temporarily suspended	-	-	-	-	-
Total	98.03	75.99	12.86	2.75	189.63

(ii) CWIP completion schedule for projects overdue

		To be com	pleted in	
Project	Less than 1 year	1-2 years	2-3 years	More than 3 years
As at 31 March 2024				
As at 31 March 2023				
Paper Machine 3 & 4	3.81	-	-	-
275 TPH Evaporator Plant	114.22	-	-	-

There are no projects whose completion is overdue or has exceeded its cost compared to its original plan during the financial year 2023-24.

(₹ in Crores)



NOTE 4 INVESTMENT PROPERTIES

			(₹ in Crores)
Particulars	Land (Including TDRs)	Buildings	Total
I. GROSS BLOCK			
Balance as at 1 April 2022	18.90	1,042.29	1,061.19
Additions	-	0.16	0.16
Disposals	-	(11.52)	(11.52)
Balance as at 31 March 2023	18.90	1,030.93	1,049.83
Additions	-	0.61	0.61
Disposals	-	-	-
Balance as at 31 March 2024	18.90	1,031.54	1,050.44
II. ACCUMULATED DEPRECIATIO	N		
Balance as at 1 April 2022	-	222.46	222.46
Depreciation expense for the y	/ear -	32.49	32.49
Disposal of assets	-	(1.73)	(1.73)
Balance as at 31 March 2023	-	253.22	253.22
Depreciation expense for the	/ear -	32.36	32.36
Disposal of assets	-	-	-
Balance as at 31 March 2024	-	285.58	285.58
NET BLOCK			
Balance as at 31 March 2023	18.90	777.71	796.61
Balance as at 31 March 2024	18.90	745.96	764.86

Notes :

(i) Information regarding Income and expenditure of Investment properties

		(₹ in Crores)
Particulars	Year Ended 31 March 2024	Year Ended 31 March 2023
Rental income derived from Investment properties (See Note 21)	138.96	124.73
Direct operating expenses (including repairs and maintenance)		
generating rental income	(26.30)	(26.19)
Profit arising from investment properties before depreciation		
and indirect expenses	112.66	98.54
Less: Depreciation	32.36	32.49
Profit arising from investment properties before indirect expenses	80.30	66.05

(ii) Investment properties consist of two commercial buildings and a land in India which are leased to third parties.

NOTE 4 INVESTMENT PROPERTIES (Continued)

(iii) Out of the total land under Investment Properties, 6.31 acres of land amounting to ₹ 0.01 crores, which was allotted to the Company on lease under the Poorer Class Accommodation Scheme 1898 as amended by 1913 Act and 1925 Act, which stated that in the event of no default being made in complying with the conditions of the lease, then on expiry of the lease all the right, title and interest shall vest with the Company. The lease expired in the year 1955 and the Company has filed a petition for execution of formal deed of conveyance, refer below details.

Relevant line item in the Balance sheet	Description of item of property	Gross carrying value (₹ in Crores)	Title deeds held in the name of	Whether title deed holder is a promoter, director or relative of promoter / director or employee of promoter / director	Property held since which date	Reason for not being held in the name of the company
Investment properties	Land - Freehold	0.01	Municipal Corporation of Greater Mumbai (MCGM)	NO	50+ years	Ongoing litigation with MCGM in Bombay High Court

- (iv) Refer note 14 and note 18 for details of pledge and securities.
- (v) Capitalised borrowing cost :

No borrowing costs is capitalised during the year (31 March 2023 ₹ Nil) in Investment property under development.

(vi) Leasing arrangements

Certain investment properties are leased to tenants under long term operating leases with rentals payable monthly. (Refer Note 45)

(vii) Fair value

Description of valuation techniques used and key inputs to valuation on investment properties:

				(₹ in Crores)
Particulars	Valuation technique	Fair Value Hierarchy	Fair V	alue
Particulars	(See Note below)	(See Note below)	31 March 2024	31 March 2023
Land (Worli land excluding land classified as Real estate inventory)		Level 2	660.67	660.67
Commercial Property *	Stamp Duty Reckoner rate	Level 2	2,198.95	2,328.84

* Includes Investment property under development

viii. The above valuation of the investment properties are in accordance with the Ready Reckoner rates prescribed by the Government of Maharashtra for the purpose of levying stamp duty. The Independent Valuer has referred to the publications and Government website for Ready Reckoner rates. Suitable adjustments if required have been made to account for availability of FSI in land parcels in Mumbai in accordance with the guidelines prescribed by the Department of Registrations and Stamps. The adjustments related to floors, lifts and other factors are not considered for valuation of commercial property. Since the valuation is based on the published Ready Reckoner rates , the Company has classified the same under Level 2.



NOTE 4A INVESTMENT PROPERTY UNDER DEVELOPMENT (IPUD)

		(₹ in Crores)
Particulars	As at 31 March 2024	As at 31 March 2023
Opening balances	36.41	36.22
Add: Additions during the year	1.84	0.29
Less: capitalisation / deduction during the year	(0.32)	(0.10)
Closing balances	37.93	36.41

Ageing schedule (i)

					(₹ in Crores)
		Amount in IPUD fo	or a period of		Total
Particulars	Less than 1 year	1-2 years	2-3 years	More than 3 years	
As at 31 March 2024					
Projects in progress	1.84	0.31	0.11	35.67	37.93
Projects temporarily suspended	-	-	-	-	-
Total	1.84	0.31	0.11	35.67	37.93
As at 31 March 2023					
Projects in progress	0.62	0.11	0.15	35.53	36.41
Projects temporarily suspended	-	-	-	-	-
Total	0.62	0.11	0.15	35.53	36.41

There are no projects whose completion is overdue or has exceeded its cost compared to its original plan during the financial year 2023-24 and 2022-23.

NOTE 5 INTANGIBLE ASSETS

(₹ in Crore			
Particulars	Computer softwares		
I. GROSS BLOCK			
Balance as at 1 April 2022	26.00		
Additions	2.95		
Disposals	-		
Balance as at 31 March 2023	28.95		
Additions	6.04		
Additions - Discontinued Operations (Refer note 35)	0.95		
Disposals	-		
Disposals - Discontinued Operations (Refer note 35)	(4.73)		
Balance as at 31 March 2024	31.21		

NOTE 5 INTANGIBLE ASSETS (Continued)

	(₹ in Crores)
Particulars	Computer softwares
II. ACCUMULATED AMORTISATION AND IMPAIRMENT	
Balance as at 1 April 2022	18.89
Amortisation expense for the year	2.40
Disposal of assets	-
Balance as at 31 March 2023	21.29
Amortisation expense for the year	2.52
Amortisation Discontinued Operations (Refer note 35)	0.20
Disposal of assets	-
Disposal of assets Discontinued Operations (Refer note 35)	(4.73)
Impairment (Refer note 35)	2.41
Balance as at 31 March 2024	21.69
NET BLOCK	
Balance as at 31 March 2023	7.66
Balance as at 31 March 2024	9.53

NOTE 5A INTANGIBLE ASSET UNDER DEVELOPMENT (IAUD)

	(₹ in Crores)		
Particulars	As at 31 March 2024	As at 31 March 2023	
Opening balances	0.06	0.69	
Add: Additions during the year	0.88	-	
Less: capitalisation / deduction during the year	(0.06)	(0.63)	
Closing balances	0.88	0.06	

(i) Ageing schedule

(₹ in Crores)

Particulars	Amount in IAUD for a period of				
	Less than 1 year	1-2 years		More than 3 years	Total
As at 31 March 2024					
Projects in progress	0.82	-	-	0.06	0.88
Projects temporarily suspended	-	-	-	-	-
Total	0.82	-	-	0.06	0.88
As at 31 March 2023					
Projects in progress	-	-	0.06	-	0.06
Projects temporarily suspended	-	-	-	-	-
Total	-	-	0.06	-	0.06



NOTE 5A INTANGIBLE ASSET UNDER DEVELOPMENT (IAUD) (Continued)

There are no projects whose completion is overdue or has exceeded its cost compared to its original plan during the financial year 2023-24

Disclosures for projects overdue

Particulars	Amount in IAUD for a period of			
	Less than 1 year			More than 3 years
As at March 31, 2024				
Software Development	-	-	-	-
As at March 31, 2023				
Software Development	0.36	-	-	-

NOTE 6 FINANCIAL ASSETS - NON-CURRENT INVESTMENTS

I. NON CURRENT INVESTMENTS

A. Investments carried at fair value through OCI

(i) Quoted Investment :

Fully paid :

	Face Value	No. of Shares	As at 31 March 2024	No. of Shares	As at 31 March 2023
Tata Motors Ltd.	2	23,938	2.38	23,938	1.01
Jayshree Tea and Industries Ltd .		3,00,000	2.81		2.36
Mangalam Cement Ltd.	10	23,77,711	173.81	23,77,711	63.10
Century Enka Ltd.	10	12,66,887	50.95	12,66,887	43.61
Kesoram Industries Ltd.	10	76,00,502	130.08	76,00,502	44.54
Birla Tyres Ltd.	10	51,16,800	-	51,16,800	2.71
			360.03		157.33

NOTE 6 FINANCIAL ASSETS - NON-CURRENT INVESTMENTS (Continued)

- (ii) Unquoted Investments :
 - Fully paid :

	Face Value	No. of	As at 31 March 2024	No. of Shares	As at 31 March 2023
		Shares			
Birla Consultants Ltd.	10	12,000	5.36	12,000	4.17
Industry House Ltd.	100	5,625	28.41	5,625	26.79
Indo Phil Textile Mills Inc.,Philippines.	Peso 10	4,22,496	3.72	4,22,496	2.59
Birla International Ltd British Virgin Islands	USD 100	2,500	4.89	2,500	4.91
Maharashtra State Financial Corporation	100	85	-	85	-
Unquoted investments (Refer note (i) & (ii) below)			42.38		38.46
Total (Quoted & unquoted investments)			402.41		195.79

B. Investments carried at amortised cost

Quoted :	No. of Securities	As at 31 March 2024	No. of Securities	As at 31 March 2023
Government and Trust Securities :				
7.95 % (2032) Government of India Bonds	1,00,000	1.21	1,00,000	1.21
8.20% Government of India Bonds (Oil Special Bond 2024)	90,000	0.89	90,000	0.89
8.26% (2027) Government of India Bonds	3,80,000	3.72	3,80,000	3.72
Quoted Government and trust securities		5.82		5.82
Total [A] + [B]		408.23		201.61

C. Investment accounted for using equity method

Unquoted investments :

Investment in joint	Face Value	No. of Shares	As at	No. of Shares	As at
venture (Refer Note 50)			31 March 2024		31 March 2023
Birla Advanced Knits Private Limited	10	2,50,00,000	0.76	2,50,00,000	23.16
Total			0.76		23.16
Total [A] + [B] + [C]			408.99		224.77



NOTE 6 FINANCIAL ASSETS - NON-CURRENT INVESTMENTS (Continued)

Aggregate Book Value of

		(₹ in Crores)
Particulars	As at 31 March 2024	As at 31 March 2023
Quoted Investments	365.85	163.15
Unquoted Investments	43.14	61.62
	408.99	224.77
Aggregate Market Value of Quoted Investments	365.85	163.15

Note:

- (i) Investments at fair value through OCI (fully paid) reflect investment in quoted and unquoted equity securities. These equity shares are designated as FVTOCI as they are not held for trading purpose and are not in similar line of business as the Company. Thus disclosing their fair value fluctuation in profit and loss will not reflect the purpose of holding. Refer Note 44 for determination of their fair values
- (ii) Investments in unquoted investments includes investment in Industry House Limited (IHL) amounting to ₹ 28.41 Crore (31 March 2023 ₹ 26.79 Crore). The Company is holding 35.28% of equity shares in IHL. As the Company does not have significant influence over Industry House Limited, the Company has not considered it as an associate as per Ind AS 28 "Investments in Associates and Joint Ventures" and hence not consolidated. The Company's share of profit from Industry House Limited is not significant.

II. CURRENT INVESTMENTS

Investments carried at fair value through profit and loss

		(₹ in Crores)
Particulars	As at 31 March 2024	As at 31 March 2023
Unquoted :		
Investment in various mutual funds units	282.66	3.00
	282.66	3.00

NOTE 7 OTHER FINANCIAL ASSETS

(At amortised cost)

					(₹ in Crores)
		Non-C	urrent	Curr	ent
Par	rticulars	As at	As at	As at	As at
		31 March 2024	31 March 2023	31 March 2024	31 March 2023
(i)	Financial assets at amortised cost				
	(Unsecured, considered good, unless				
	otherwise specified)				
a)	Interest receivable	-	-	10.05	10.45
b)	Security deposits	9.96	6.53	2.10	1.55
c)	Unbilled lease rentals	1.80	1.87	1.51	1.50
d)	Others	-	-	9.18	2.59
	- Doubtful	-	-	0.14	0.14
	Less: Allowance for credit loss	-	-	(0.14)	(0.14)
		11.76	8.40	22.84	16.09
e)	Finance lease receivables (Refer Note 45)	2.02	1.48	0.69	-
•••••	Less: Allowance for credit loss	-	-	-	-
•••••		2.02	1.48	0.69	-
f)	Bank Deposits with more than 12 months				
	remaining maturity	56.57	10.09	-	-
Tot	al	70.35	19.97	23.53	16.09

NOTE 8 OTHER ASSETS

(Unsecured, considered good, unless otherwise specified)

					(₹ in Crores)	
		Non-C	urrent	Current		
Part	iculars	As at	As at	As at	As at	
		31 March 2024	31 March 2023	31 March 2024	31 March 2023	
(a)	Capital advances					
	(i) For property, plant and equipment	24.17	7.70	-	-	
		24.17	7.70	-	-	
(b)	Advances other than capital advances					
	(i) Export incentives receivable	0.53	0.05	7.06	3.95	
	(ii) Balances with Government authorities					
	(other than income taxes)	3.57	7.29	29.84	31.63	
	(iii) Amount paid against disputed demands	5.50	4.55	-	-	
	(iv) Advances to vendors / suppliers	-	-	106.66	135.47	
	(v) Prepaid expenses	0.66	0.83	12.56	32.89	
•••••	(vi) Gratuity - plan asset (Refer Note 36)	-	-	1.64	0.83	
••••••	(vii) Contract assets (brokerage on sale of real					
	estates inventories and stamp duty paid					
	on behalf of customers)	-	-	207.86	135.02	
	(viii) Others	1.17	1.16	5.55	3.93	
		11.43	13.88	371.17	343.72	
••••••	Total	35.60	21.58	371.17	343.72	



NOTE 9 INVENTORIES

(At cost or net realisable value, whichever is lower)

			(₹ in Crores)
Par	iculars	As at 31 March 2024	As at 31 March 2023
(a)	Raw materials	190.75	252.91
	Goods in transit	44.08	50.61
(b)	Work-in-progress	132.41	241.62
(c)	Finished and semi-finished goods	146.78	128.79
	Goods in transit	1.70	17.73
(d)	Stock-in-trade of goods acquired for trading	-	1.41
(e)	Fuels, stores and spares	80.42	72.65
	Goods in transit	1.17	0.85
(f)	Other materials	0.71	2.66
(g)	Real estate inventory		
	Construction Work-in-progress including land [Refer below note (i)]	3,987.36	2,486.87
	Completed residential units	140.39	-
Tota	ıl	4,725.77	3,256.10

Note :

(i) Movement in Inventory Construction Work in Progress

		(₹ in Crores)
Particulars	As at 31 March 2024	As at 31 March 2023
Opening Construction work in Progress	2,486.87	1,739.71
Add: Cost Incurred during the year		
Land Cost	887.12	145.19
Finance Cost	151.62	47.43
Other Construction and Development Cost	1,111.05	554.54
Total Cost	4,636.66	2,486.87
Less: Cost Transferred to Finished Goods	140.39	-
Less: Cost related to sales of real estate inventory sold	508.91	-
Closing Construction Work in Progress	3,987.36	2,486.87

(ii) Cost of inventories recognised as an expense includes ₹ 6.47 Crores (31 March 2023 ₹ 3.13 Crores) in respect of writedowns of inventory to net realisable value.

(iii) For charge created on inventories refer note 14 and 18

(iv) Real estate inventory includes borrowing costs of ₹ 151.62 crores (31 March 2023 ₹ 47.43 crores)

NOTE 10 TRADE RECEIVABLES

(At amortised cost) Current

		(₹ in Crores)
Particulars	As at	As at
Particulars	31 March 2024	31 March 2023
Secured, considered good	25.83	10.32
Unsecured, considered good	139.80	146.12
Unsecured, considered doubtful	4.90	0.59
Less: Allowance for credit losses	(4.90)	(0.59)
Receivables - credit impaired	24.85	23.59
Less: Allowance for credit losses	(24.85)	(23.59)
Total	165.63	156.44
Of the above, trade receivables from:		
- Related Parties (Refer Note 40)	22.78	1.51
- Others	142.85	154.93
Total	165.63	156.44

Notes :

- (i) No trade receivable are due from directors or other officers of the Company either severally or jointly with any other person. Nor any trade receivable are due from firms or private companies respectively in which any director is a partner or a director or a member. Trade receivables are non interest bearing and are generally on terms of 7 to 120 days of credit period.
- (ii) Trade receivables ageing schedule

	Outstanding for following periods from invoice date					
Particulars	Less than	6 months	1-2 years	2-3 years	More than	Total
	6 months	– 1 year			3 years	
As at 31 March 2024						
Undisputed trade receivables – considered						
good	148.93	2.83	10.04	3.05	0.13	164.98
Undisputed trade receivables – credit impaired	1.07	0.41	0.12	14.71	2.84	19.15
Disputed trade receivables – considered good	-	-	-	-	0.65	0.65
Undisputed trade receivables – considered						
doubtful	1.00	2.06	1.07	0.73	0.04	4.90
Disputed trade receivables – credit impaired	-	-	-	-	5.70	5.70
	151.01	5.30	11.23	18.49	9.36	195.38
As at 31 March 2023						
Undisputed trade receivables – considered						
good	132.25	20.85	3.08	0.02	0.15	156.35
Undisputed trade receivables – credit impaired	-	-	14.53	0.18	2.66	17.37
Disputed trade receivables – considered good	-	-	-	-	0.09	0.09
Undisputed trade receivables – considered						
doubtful	0.59	-	-	-	-	0.59
Disputed trade receivables – credit impaired	-	-	-	0.14	6.08	6.22
Total	132.84	20.85	17.61	0.34	8.98	180.62



NOTE 11 CASH AND BANK BALANCES

(At amortised cost)

			(₹ in Crores)
Par	ticulars	As at 31 March 2024	As at 31 March 2023
Cas	h and cash equivalents		
(a)	Balances with banks		
	- Current Accounts [Refer below Note (ii)]	110.98	20.45
	- Debit balance in cash credit / overdraft accounts	20.09	15.54
(b)	Cheques and drafts on hand	27.41	2.39
(c)	Cash on hand	0.08	0.05
(d)	Fixed deposits with original maturity less than 3 months (including interest accrued)	214.16	10.08
Tot	al	372.72	48.51
Oth	er Bank Balances		
(a)	Earmarked balances with banks		
	- Unclaimed dividend accounts	1.47	1.67
(b)	Balances with banks:		
	- Fixed deposits with maturity more than 3 months (including interest		
	accrued)	14.57	48.73
	- On margin accounts	12.74	52.22
Tot	al	28.78	102.62

Notes :

- Short term fixed deposits are varying between three months and twelve months, depending on the immediate cash requirements and earn interest at the respective short term deposit rate. Interest rate is between 3.10% to 8.00% (31 March 2023 - 4.40% to 8.00%)
- (ii) Current accounts includes ₹ 36.00 Crores (31 March 2023 : ₹ 5.02 Crores) held in escrow account for a project under Real Estate (Regulation and Development) Act, 2016 ("RERA"). The money can be utilised for payments of the specified projects only.

NOTE 12 EQUITY SHARE CAPITAL

			(₹ in Crores)
Par	ticulars	As at 31 March 2024	As at 31 March 2023
(a)	Authorised :		
	14,80,00,000 (31 March 2023 - 14,80,00,000) Equity Shares of ₹ 10 each.	148.00	148.00
	1,00,00,000 (31 March 2023 - 1,00,00,000) Redeemable Cumulative		
	Non-convertible Preference Shares of ₹ 100 each.	100.00	100.00
		248.00	248.00

NOTE 12 EQUITY SHARE CAPITAL (Continued)

			(₹ in Crores)
Par	ticulars	As at 31 March 2024	As at 31 March 2023
(b)	Issued :		
	11,17,11,090 (31 March 2023 - 11,17,11,090) Equity Shares of ₹ 10 each.	111.71	111.71
		111.71	111.71
(c)	Subscribed and paid up:		
	11,16,95,680 (31 March 2023 - 11,16,95,680) Equity Shares of ₹ 10 each, fully paid up (The Company has only one class of equity share. Each shareholder is eligible for one vote per share. The dividend proposed by the Board is subject to the approval of shareholders except in case of interim dividend. In the event of liquidation, the equity shareholders are eligible to receive the remaining assets of the Company after distribution of all preferential amounts in proportion to their shareholding.)	111.69	111.69
	Total	111.69	111.69

(d) Reconciliation of the number of shares outstanding at the beginning and at the end of the year.

	Opening Balance	Fresh Issue	Closing Balance
Equity shares with voting rights			
Year ended 31 March 2024			
No. of shares	11,16,95,680	-	11,16,95,680
Amount (₹ in Crores)	111.69	-	111.69
Year ended 31 March 2023			
No. of shares	11,16,95,680	-	11,16,95,680
Amount (₹ in Crores)	111.69	-	111.69

(e) Shareholders holding more than 5% shares of the Company:

		As at 31 March 2024		As at 31 March 2023	
Clas	ss of shares / Name of shareholders	Number of shares held	Percentage	Number of shares held	Percentage
Equ	ity shares with voting rights	Í			
(a)	Pilani Investment and Industries				
	Corporation Limited	3,69,78,570	33.11%	3,69,78,570	33.11%
(b)	IGH Holding Private Limited	1,11,50,000	9.98%	1,11,50,000	9.98%
(c)	Umang Commercial Company Private				
	Limited	75,60,900	6.77%	75,60,900	6.77%

(f) The Company has not issued any equity shares as bonus or for consideration other than cash and has not bought back any shares during the period of five years immediately preceding 31 March 2024.



NOTE 12 EQUITY SHARE CAPITAL (Continued)

(g) Details of shares held by promoters and promoters group

Equity share of ₹ 10 each fully paid up	No. of shares at the beginning of the year	Change during the year	No. of shares at the end of the year	% in total shares	% change during the year
As at 31 March 2024					
Pilani Investment And Industries Corporation Limited	3,69,78,570	-	3,69,78,570	33.11%	-
IGH Holdings Private Limited	1,11,50,000	-	1,11,50,000	9.98%	-
Umang Commercial Company Private Limited	75,60,900	-	75,60,900	6.77%	-
Estate of deceased Basant Kumar Birla	1,99,800	-	1,99,800	0.18%	-
Prakash Educational Society	1,28,000	-	1,28,000	0.11%	-
Birla Educational Institution	44,000	-	44,000	0.04%	-
Padmavati Investment Private Limited	16,700	-	16,700	0.01%	-
Total	5,60,77,970	-	5,60,77,970	50.21%	-
As at 31 March 2023					
Pilani Investment And Industries Corporation Limited	3,69,78,570	-	3,69,78,570	33.11%	-
IGH Holdings Private Limited	1,11,50,000	-	1,11,50,000	9.98%	-
Umang Commercial Company Private Limited	75,60,900	-	75,60,900	6.77%	-
Estate of deceased Basant Kumar Birla	1,99,800	-	1,99,800	0.18%	-
Prakash Educational Society	1,28,000	-	1,28,000	0.11%	-
Birla Educational Institution	44,000	-	44,000	0.04%	-
Padmavati Investment Private Limited	16,700	-	16,700	0.01%	-
Total	5,60,77,970	-	5,60,77,970	50.21%	-

NOTE 13 OTHER EQUITY

		(₹ in Crores)
Particulars	As at	As at
Particulars	31 March 2024	31 March 2023
(a) Securities Premium	643.22	643.22
	643.22	643.22

Note :

(i) Securities premium is used to record the excess of the amount received over the face value of the shares. This reserve will be utilised in accordance with the provisions of the Companies Act, 2013.

NOTE 13 OTHER EQUITY (Continued)

(b)	Other reserves		
(i)	Capital Redemption Reserve	100.00	100.00

Note :

Capital redemption reserves was created during the year ended 31 March 2001, on redemption of 10.25% Redeemable Cumulative Non-convertible Preference Shares privately placed with financial institutions and banks. This reserve will be utilised in accordance with the provisions of the Companies Act, 2013.

(c) Dividend distribution made and proposed

		(₹ in Crores)
Particulars	As at 31 March 2024	As at 31 March 2023
Cash dividends on equity shares paid during the year		
Dividend for the year ended on 31 March 2023: ₹ 5.00 per share (31 March 2022 ₹ 4.00 per share)	55.85	44.68
	55.85	44.68
Proposed dividend on equity shares		
Proposed dividend for the year ended on 31 March 2024 ₹ 5 per share (31 March 2023 ₹ 5.00 per share)	55.85	55.85
	55.85	55.85

Notes :

- (i) Proposed dividends on equity shares are subject to approval at the annual general meeting and are not recognised as a liability as at 31 March 2024.
- (ii) Dividend disclosed above includes dividend on treasury shares held by CTIL Employee Welfare Trust amounting to ₹ 0.62 Crores (31 March 2023 - Nil)

(d) General Reserves

General Reserves is used from time to time to transfer profits from Retained earnings for appropriation purpose. This reserve will be utilised in accordance with the provisions of the Companies Act, 2013.

(e) Other Comprehensive Income

FVOCI equity investments:

The Company has elected to recognise changes in the fair value of certain investments in equity securities in OCI. These changes are accumulated within the FVOCI equity investment reserve within equity. The Company transfers amounts from this reserve to retained earnings when the relevant equity securities are derecognised.



NOTE 13 OTHER EQUITY (Continued)

(f) Treasury Shares :

		(₹ in Crores)
Particulars	As at 31 March 2024	As at 31 March 2023
Balance at the beginning of the year	-	_
Add: Purchase of Treasury Shares	(94.99)	-
Balance at the end of the year	(94.99)	-

The said reserve shall be utilised by the Company for issue of equity shares of the Company against rights exercisable by the eligible employees under the CTIL Option Scheme 2023.

(g) Employee Stock Options Reserve:

		(₹ in Crores)
Particulars	As at 31 March 2024	As at 31 March 2023
Balance at the beginning of the year	-	
Add: Employee Stock Options Granted	11.16	-
Balance at the end of the year	11.16	-

The Company has CTIL Option Scheme 2023 (The Scheme) under which options to subscribe for the Company's shares have been granted to the eligible employees of its wholly owned Subsidiary viz. Birla Estates Private Limited. The Employee stock options reserve is used to recognise the value of equity settled share-based payments provided to its eligible employees. The said reserve shall be utilised by the Company for issue of its equity shares against the right exercisable by the eligible employees under the scheme.

NOTE 14 BORROWINGS

					(₹ in Crores)
		Non-C	urrent	Current M	laturities
Par	ticulars	As at	As at	As at	As at
		31 March 2024	31 March 2023	31 March 2024	31 March 2023
Mea	asured at Amortised Cost				
(A)	Secured Non Convertible Debentures				
1.	120 (31 March 2023 - 2,500) Redeemable Non Convertible debentures (Redeemable in bullet payment on Feb' 2025, Interest rate as at 31 March 2024 - 6.32 % p.a)	_	_	11.91	249.86
(B)	Unsecured non convertible debentures				
2.	40,000 (31 March 2023 - 40,000) Unsecured Non Convertible debentures (Redeemable in bullet payment on Jan' 2026 Interest rate as at 31 March 2024 - 7.97 % p.a)	399.41	399.09	_	_

NOTE 14 BORROWINGS (Continued)

			(₹ in Crores)
Non-C	urrent	Current M	laturities
As at 31 March 2024	As at 31 March 2023	As at 31 March 2024	As at 31 March 2023
	_		-
	_	-	-
	-	-	56.23
	-	20.00	_
	-	-	-
	-	-	133.65
	_	-	-
	-	_	_
-	-	(31.91)	(439.74)
	As at 31 March 2024 399.43 249.78 129.70 99.95 - 180.00	31 March 2024 31 March 2023 399.43 - 249.78 - 249.78 - 129.70 - 99.95 - 99.95 - 129.70 - 129.70 - 129.70 - 129.70 - 129.70 - 129.70 - 129.70 - 129.70 - 129.70 - 129.70 - 129.70 - 129.70 - 129.70 - 129.70 - 129.70 - 129.70 - 129.70 - 129.70 - 130.00 - 180.00 - 180.74 - 180.74 - 180.74 - 180.74 -	As at 31 March 20224 As at 31 March 2023 As at 31 March 2024 399.43 - - 249.78 - - 129.70 - 20.00 99.95 - - 180.00 - - 897.47 - - 897.47 - (31.91)

Effective rate of Interest : All the term loans are carried at the Interest rate from 6.32% to 8.90% (31 March 2023 - 6.32% to 8.95%)



NOTE 14 BORROWINGS (Continued)

Note :-

Details of Security:

1. Loans covered in Sr. No. 1, 6 & 7 :

First pari passu charge on present and future plant and machineries of Birla Century, Pulp and Paper divisions and excluding Furniture and Fixtures and vehicles of the said divisions.

2. Loans covered in Sr. No. 5:

First pari passu charge on the present and future movable fixed assets of the Company's Birla Century unit at Bharuch Gujarat and Pulp & Paper unit at Lalkuan, Uttarakhand. Negative lien on the present and future immovable fixed assets of the Company's Birla Century unit at Bharuch Gujarat and Pulp & Paper unit at Lalkuan, Uttarakhand.

3 Loan covered in Sr. No. 8:

Primary security : First and exclusive charge on land and building and current assets of Birla Vanya Real Estates Project situated at Shahad, Kalyan.

4. Loan covered in Sr. No. 9 :

Exclusive charge by way registered mortgage on property, development rights of the property, unsold inventory including any cancellation, present and future receivables and all insurance proceeds, Escrow and DSR account and all investment in respect thereof of the Birla Vanya Real Estates project situated at Shahad, Kalyan.

5. Loans covered in Sr. No. 10:

Primary Security :

- first and exclusive charge by way of registered mortgage of land and commercial tower of Birla Centurion Building а Birla Aurora Building situated at worli, Mumbai.
- b. charge on escrow account of commercial lease rental

Loan covenants 6.

Bank loan and NCDs contain certain debt covenants relating to total term loan to tangible net worth, fixed asset coverage ratio, net debt to equity ratio, debt service coverage ratio, total debt to EBITDA and interest coverage ratio. The Company is compliant with the said covenants during the year ended 31 March 2024. The Company has also satisfied all other debt covenants prescribed in the terms of bank loan and NCDs.

The Company has not defaulted in repayment of borrowing and interest thereon.

NOTE 14A LEASE LIABILITIES

				(In Crores)
	Non-C	Current	Curi	rent
Particulars	As at	As at	As at	As at
	31 March 2024	31 March 2023	31 March 2024	31 March 2023
Lease liability (Refer Note 45)	17.85	19.34	2.30	2.26
	17.85	19.34	2.30	2.26

Century Textiles and Industries Limited Integrated Annual Report 2023-24

(Fin Orara)

NOTE 15 OTHER FINANCIAL LIABILITIES

				(₹ in Crores)
	Non-C	Non-Current		ent
Particulars	As at	As at	As at	As at
	31 March 2024	31 March 2023	31 March 2024	31 March 2023
Other Financial Liabilities measured at amortised				
cost				
(a) Deposits from dealers and agents	-	-	59.46	73.69
(b) Deposits against rental arrangements	127.63	117.33	80.17	58.90
(c) Interest accrued on borrowings	-	-	41.36	10.81
(d) Unclaimed / unpaid dividends (Refer Note				
below (i))	-	-	1.47	1.67
(e) Creditors for capital supplies / services	-	-	10.29	20.82
(f) Earnest money on booking of residential				
inventory	-	-	1.61	0.55
(g) Sinking fund deposit from customer	-	-	2.61	-
(h) Other liabilities	0.49	0.49	12.94	8.87
	128.12	117.82	209.91	175.31
Total	128.12	117.82	209.91	175.31

Note :-

- (i) Unclaimed dividend amounting to ₹ 0.05 crore (31 March 2023 ₹ 0.05 crore) is pending on account of litigation among claimants / notices from the tax recovery officer.
- (ii) Derivative financial instruments:

The Company entered into foreign exchange forward contracts with the intention of hedging foreign exchange risk of expected sales and purchases, these contracts are not designated as hedge and are measured at fair value through profit or loss.

Derivative instruments at fair value through profit or loss reflect the negative change in fair value of those foreign exchange forward contracts that are not designated in hedge relationships, but are, nevertheless, intended to reduce the level of foreign currency risk for expected sales and purchases.

(iii) Changes in liabilities arising from financing activities (excluding lease liabilities)

Deutioulaure	As at	Cash flow	As at
Particulars	1 April 2023		31 March 2024
Non- current borrowings			
Long term borrowings (including current maturities and excluding interest accrued)	838.83	1,548.82	2,387.65
Current borrowings			
Working capital demand loan	-	8.50	8.50
Line of Credit	-	25.00	25.00
Pre-shipment, Post-shipment and Export Bills Discounting			
facilities	30.00	(30.00)	-
Total	868.83	1,552.32	2,421.15



NOTE 15 OTHER FINANCIAL LIABILITIES (Continued)

Particulars	As at 1 April 2022	Cash flow	As at 31 March 2023
Non- current borrowings			
Long term borrowings (including current maturities and excluding interest accrued)	931.14	(92.31)	838.83
Current borrowings			
Pre-shipment, Post-shipment and Export Bills Discounting facilities	60.00	(30.00)	30.00
Commercial Papers	313.27	(313.27)	-
Total	1,304.41	(435.58)	868.83

NOTE 16 INCOME TAX

			(₹ in Crores)
Particu	Ilars	Year Ended 31 March 2024	Year Ended 31 March 2023
	ax expense recognised in the Statement of Profit nd Loss on continuing operations		
Cı	urrent tax		
In	respect of current year	117.45	92.84
		117.45	92.84
М	inimum Alternate Tax (MAT) Credit entitlement	-	-
		117.45	92.84
D	eferred tax		
In	respect of current year	27.39	79.54
In	respect of earlier years	0.19	0.55
		27.58	80.09
Тс	otal income tax expense on continuing operations	145.03	172.93
	ax expense recognised in the Statement of Profit and Loss on scontinuing operations		
Cı	urrent tax		
In	respect of current year	-	-
De	eferred tax		
In	respect of current year	(131.59)	(31.23)
Тс	otal income tax expense on discontinuing operations	(131.59)	(31.23)
N	et tax expense recognised in the Statement Profit and Loss	13.44	141.70

Century Textiles and Industries Limited Integrated Annual Report 2023-24 459

NOTE 16 INCOME TAX (Continued)

			(₹ in Crores)
Par	ticulars	Year Ended 31 March 2024	Year Ended 31 March 2023
(b)	Income tax recognised in other comprehensive income		
	Deferred tax related to items recognised in other comprehensive income during the year:		
	Remeasurement of defined benefit obligations - continuing operations	(0.10)	0.47
••••••	Remeasurement of defined benefit obligations - discounting operations	(0.44)	0.17
	Fair value through Other Comprehensive Income (OCI) - Equity Instruments	24.39	-
		23.85	0.64
••••••	Classification of income tax recognised in other comprehensive income		
	Income taxes related to items that will not be reclassified to profit or loss	24.39	-
	Income taxes related to items that will be reclassified to profit or loss	(0.54)	0.64
••••••		23.85	0.64
(c)	Amounts Recognised directly in Equity - Nil (31 March 2023 - Nil)		
(d)	Reconciliation of effective tax rate:		
	Profit/(loss) before tax from continuing operations	449.89	495.52
	Income tax expense calculated at 34.944% (31 March 2023 - 34.944%)	157.21	173.15
	Income taxable at different tax rates	(15.82)	(21.99)
	Effect of income that is exempt from taxation	(0.57)	(0.62)
••••••	Effect of expenses that is non-deductible in determining taxable profit	1.70	1.59
	Profit taxable at different tax rates for subsidiaries and measurement of deferred tax @ 25.17% for deferred tax expected to be reversed in new tax regime	4.27	4.47
	Others	(2.31)	15.78
.	Unicis	144.48	172.38
	Adjustments recognised in the current year in relation to the deferred tax of prior years (Refer Note ii)	0.55	0.55
	Income tax expense recognised in profit or loss from continuing operations	145.03	172.93
	Profit / (loss) before tax from discontinuing operations	(376.07)	(89.27)
	Income tax expense calculated at 34.944% (31 March 2023 - 34.944%)	(131.59)	(31.23)
	Income tax expense recognised In profit or loss from discontinuing operations	(131.59)	(31.23)

Note :

(i) The tax rate used for above deferred tax reconciliation for 31 March 2024 and 31 March 2023 is 34.944% respectively.



NOTE 16 INCOME TAX (Continued)

(e) The movement in deferred tax assets and liabilities during the year ended 31 March 2024 and 31 March 2023 :

		(₹ in Crores)
Deferred Tax	As at 31 March 2024	As at 31 March 2023
Deferred tax assets	94.96	48.08
Deferred tax liabilities	11.64	40.64
Net Deferred Tax liability / (asset)	(83.32)	(7.44)

(₹ in Crores)

Movement during the year ended 31 March 2024	As at 31 March 2023	Recognised in profit and Loss	Recognised in Other comprehensive income	As at 31 March 2024
Tax effect of items constituting deferred tax liabilities				
 Property, plant and equipments, investment property and real estate Inventory 	598.62	(61.51)	_	537.11
(ii) Fair value of investments	-	-	24.39	24.39
(iii) Others	40.95	-	-	40.95
	639.57	(61.51)	24.39	602.45
Tax effect of items constituting deferred tax assets				
(i) Employee benefits	9.28	(0.76)	0.54	9.06
(ii) Expenses allowable for tax purpose when paid	4.67	-	-	4.67
(iii) Tax losses	68.72	82.53	-	151.25
(iv) Interest Income on unwinding of financial assets	23.14	-	-	23.14
(v) Other temporary differences	33.72	4.74	-	38.46
(vi) Upfront royalty	110.25	(14.99)	-	95.26
	249.78	71.52	0.54	321.84
Deferred Tax liability / (asset)	389.79	(133.03)	23.85	280.61
MAT credit	(397.22)	33.29	-	(363.93)
Net Deferred Tax liability / (asset)	(7.43)	(99.74)	23.85	(83.32)

NOTE 16 INCOME TAX (Continued)

				(₹ in Crores)
Merceneent during the week and ad	As at	Recognised in	Recognised in Other	As at
Movement during the year ended 31 March 2023	31 March 2022	profit and Loss	comprehensive	31 March 2023
			income	
Tax effect of items constituting deferred tax liabilities				
(i) Property, plant and equipments,				
investment property and real estate	600 70	(5.1.6)		500.00
Inventory	603.78	(5.16)	-	598.62
(ii) Others	40.95	-	-	40.95
	644.73	(5.16)	-	639.57
Tax effect of items constituting deferred				
tax assets				
(i) Employee benefits	9.49	0.43	(0.64)	9.28
(ii) Expenses allowable for tax purpose				
when paid	4.66	0.01	-	4.67
(iii) Tax losses	99.47	(30.75)	-	68.72
(iv) Interest Income on unwinding of				
financial assets	23.14	-	-	23.14
(v) Other temporary differences	23.25	10.47	-	33.72
(vi) Upfront royalty	125.11	(14.86)	-	110.25
	285.12	(34.70)	(0.64)	249.78
Deferred Tax liability / (asset)	359.60	29.54	0.64	389.78
MAT credit	(416.54)	19.32	-	(397.22)
Net Deferred Tax liability / (asset)	(56.94)	48.86	0.64	(7.44)

NOTE 17 OTHER LIABILITIES

					(₹ in Crores)
		Non-C	urrent	Current	
Par	ticulars	As at	As at	As at	As at
		31 March 2024	31 March 2023	31 March 2024	31 March 2023
(a)	Advances received from customers (includes amount received on sale of Real Estates Projects)	_	-	2,117.04	1,484.49
(b)	Deferred revenue - Government grant (Refer Note below)	0.48	11.63	-	-
(c)	Deferred revenue (Refer Note 33)	391.93	442.87	51.90	52.78
(d)	Statutory dues				
	- Taxes payable (other than income taxes)	-	-	64.18	55.04
	- Employee recoveries and employer contributions	-	-	2.21	2.10
(e)	Other liabilities	-	-	0.20	0.25
Tot	al	392.41	454.50	2,235.53	1,594.66



NOTE 17 OTHER LIABILITIES (Continued)

Note : Government grants

		(₹ in Crores)
Particulars	As at 31 March 2024	As at 31 March 2023
Opening	11.63	27.63
Received during the year	0.48	-
Released to the statement of profit and loss	(11.63)	(16.00)
Closing	0.48	11.63

Under the Export Promotion Capital Goods (EPCG) Scheme, the Company received Government grant for the purchase of certain items of property, plant and equipments. As per the EPCG scheme the Company has an obligation to export up to 6 times of grant amount. As and when the Company fulfils the export obligation, proportionate grant is released to the Statement of profit and loss (Refer Note 39).

NOTE 18 BORROWINGS - CURRENT

			(₹ in Crores)
Part	iculars	As at 31 March 2024	As at 31 March 2023
Sec	ured borrowings measured at amortised cost.		
(a)	Loans repayable on demand from banks		
	Cash credit from banks / Overdraft facility form Banks	60.39	133.88
	Working capital demand loan	8.50	-
	Pre-shipment, post-shipment and export bills discounting facilities	-	30.00
	Line of Credit	25.00	35.00
	Unsecured borrowings measured at amortised cost.		
(b)	Current maturity of long-term loans:		
	Current maturity of long-term loans	31.91	439.74
	Total	125.80	638.62

Note:

Nature of security

(i) Cash credit / Overdraft facility form Banks of ₹ 8.50 Crores (31 March 2023 ₹ 19.82 crores) are secured against a first and pari passu charge over the current assets (including documents of title to goods/related receivables) and collateral security on a pari-passu basis over the present and future property plant and equipments (plant and machinery) of Birla Century (Gujarat), Century Pulp and paper.

NOTE 18 BORROWINGS - CURRENT (Continued)

- (ii) Cash credit / Overdraft facility form Banks of ₹ Nil crores (31 March 2023 ₹ 0.19 crores) from banks are secured against first pari passu charge on current assets of the Birla Estates Private Limited, both present and future, exclusive mortgage of land and building situated at Sahad, opposite chemical land, Kalyan and first & exclusive charge on current assets of the company's Birla Vanya project at Kalyan.
- (iii) Cash credit / Overdraft facility of ₹ 0.44 crores (31 March 2023 ₹ 113.87 crores) & Line of credit from banks are secured against a first and pari passu charge with other facility by way of registered mortgage on the property, project, future scheduled receivable of the project and all insurance proceed, both present and future, on security of all rights, title, interest, claims, benefits, demands under the project documents of both present and future, on the escrow and DSR account of the project including all monies credited / deposited therein and all investment in respect thereof.

All such sold units of secured project, booking of which are subsequently cancelled by customer shall continue to stand mortgaged to the lender.

(iv) Cash credit / Overdraft facility form Banks of ₹ 59.95 crores (31 March 2023 ₹ Nil crores) from banks are secured against Exclusive charge by way registered mortgage on property, development rights of the property, unsold inventory including any cancellation, present and future receivables and all insurance proceeds, Escrow and DSR account and all investment in respect thereof of the Birla Vanya project situated at Shahad, Kalyan.

		(₹ in Crores)
Particulars	As at 31 March 2024	As at 31 March 2023
Total outstanding dues of micro enterprises and small enterprises (Refer Note 34)	8.56	19.11
Total outstanding dues of trade payables other than micro enterprises and small enterprises	739.71	766.40
Total	748.27	785.51

NOTE 19 TRADE PAYABLES

Note :

- (a) The above information has been provided as available with the Company to the extent such parties could be identified on the basis of the information available with the Company regarding the status of suppliers under the MSMED Act.
- (b) Trade payables are non interest bearing and are normally settled on 60-90 days terms. Acceptances are interest bearing and have an average term of six months. There are no other amounts paid / payable towards interest / principal under the MSMED.



NOTE 19 TRADE PAYABLES (Continued)

(c) Trade payables ageing schedule

Outstanding for following periods from invoice date				te	
Particulars	Less than 1 year	1-2 years	2-3 years	More than 3 years	Total
As at 31 March 2024					
Undisputed total outstanding dues of micro enterprises and small enterprises	8.56	_	-	-	8.56
Undisputed total outstanding dues of creditors other than micro enterprises and small enterprises	667.07	24.46	34.63	13.55	739.71
Disputed dues of creditors other than micro enterprises and small enterprises	-	-	-	-	-
Total	675.63	24.46	34.63	13.55	748.27
As at 31 March 2023					
Undisputed total outstanding dues of micro enterprises and small enterprises	19.11	-	-	_	19.11
Undisputed total outstanding dues of creditors other than micro enterprises and small enterprises	702.43	44.32	7.38	12.27	766.40
Disputed dues of creditors other than micro enterprises and small enterprises	-	-	-	-	-
Total	721.54	44.32	7.38	12.27	785.51

NOTE 20 PROVISIONS

					(₹ in Crores)	
		Non-C	urrent	Current		
Par	ticulars	As at	As at	As at	As at	
		31 March 2024	31 March 2023	31 March 2024	31 March 2023	
(a)	Provision for employee benefits					
••••••	(i) Leave entitlement	3.42	2.41	23.35	23.59	
	(ii) Gratuity (Refer Note 36)	4.53	0.07	0.59	3.65	
		7.95	2.48	23.94	27.24	
(b)	Other Provisions					
	(i) Disputed matters (Refer Note 37)	-	-	155.75	155.22	
	(ii) Other Provisions	-	-	0.25	-	
		-	-	156.00	155.22	
Tota	al	7.95	2.48	179.94	182.46	

NOTE 21 REVENUE FROM OPERATIONS

					(₹ in Crores)
Par	ticulars			Year Ended 31 March 2024	Year Ended 31 March 2023
(a)	Sale of products		3,382.40		3,581.10
(b)	Revenue from sale land, construction and other related real estate development		678.12		-
(c)	Rent from leased properties:				
	Rent from Investment properties (Refer Note 4)	138.96			124.73
	Rent from other assets (Refer Note 33)	49.98			49.98
			188.94		
(d)	Service income		14.50		12.74
				4,263.96	3,768.55
(e)	Other operating revenues :				
	Export benefits		3.40		4.74
	Sale of scrap		11.87		11.87
	Insurance and other claims		0.45		0.05
	Liabilities no longer required		0.70		7.21
	Government grants		11.63		16.00
	Gain on sale of Transferable Development Rights (TDR)		201.68		-
•••••	Others		19.85		23.40
•••••				249.58	63.27
Tot	al			4,513.54	3,831.82

NOTE 21A DISAGGREGATED REVENUE INFORMATION:

		(₹ in Crores)
	Year Ended	Year Ended
Particulars	31 March 2024	31 March 2023
Segment		
Paper and Pulp products	3,375.32	3,571.71
Real Estates (including sale of TDR)	894.31	12.74
Others (Salt and Chemicals)	7.07	9.39
Total revenue from contracts with customers	4,276.70	3,593.84
India	4,007.76	3,287.22
Outside India	268.94	306.62
Total revenue from contracts with customers	4,276.70	3,593.84
Timing of revenue recognition		
Goods transferred at a point in time	4,262.20	3,581.10
Services transferred over time	14.50	12.74
Total revenue from contracts with customers	4,276.70	3,593.84



NOTE 21B

		Year ended 31 March 2024				
Reconciliation with segment revenue	Textile	Pulp and Paper	Real Estates	Others	Total	
Revenue as per Segment	49.98	3,375.32	831.59	7.07	4,263.96	
Add : Gain on sale of TDR			201.68		201.68	
Less:						
Rent from Investment properties	-	-	(138.96)	-	(138.96)	
Rent from Other assets	(49.98)	-	-	-	(49.98)	
Total Revenue from contracts with customers	-	3,375.32	894.31	7.07	4,276.70	

		Year e	nded 31 March 2	1 31 March 2023				
Reconciliation with segment revenue	Textile	Pulp and	Real Estates	Others	Total			
		Paper						
Revenue as per Segment	49.98	3,571.71	137.47	9.39	3,768.55			
Less:								
Rent from Investment properties	-	-	(124.73)	-	(124.73)			
Rent from Other assets	(49.98)	-	-	-	(49.98)			
Total Revenue from contracts with customers	-	3,571.71	12.74	9.39	3,593.84			

NOTE 21C CONTRACT BALANCES

		(₹ in Crores)
Particulars	As at 31 March 2024	As at 31 March 2023
Trade Receivables	165.63	156.44
Contract Liabilities (advance received from customers)	2,100.23	1,448.05
Contract assets (brokerage on sale of real estates inventories)	207.86	135.02

Significant changes in the contract assets and the contract liabilities during the year are as follows

		(₹ in Crores)
Particulars	Year Ended 31 March 2024	Year Ended 31 March 2023
Contract assets		
Opening balance	135.02	72.89
Brokerage paid during the year and not recognized as expenses	94.47	62.13
Brokerage recognized in expenses during the year	(21.63)	-
Closing balance	207.86	135.02
Contract liabilities		
Opening balance	1448.05	591.05
Advance received during the year and not recognized as revenue	1330.29	857.00
Revenue recognised during the year	(678.12)	-
Closing balance	2,100.23	1,448.05

Century Textiles and Industries Limited Integrated Annual Report 2023-24 467

NOTE 21D RECONCILING THE AMOUNT OF REVENUE RECOGNISED IN THE STATEMENT OF PROFIT AND LOSS WITH THE CONTRACTED PRICES

Revenue as per contract price	4,151.47	3,451.60
Adjustments		
Discount	(125.23)	(142.24)
Revenue from contract with customers	4,276.70	3,593.84

NOTE 21E REMAINING PERFORMANCE OBLIGATION

There are no remaining performance obligations outstanding as at 31 March, 2024 and 31 March, 2023 with respect to providing development services to real estate developers. In case of residential units, the Company satisfies the performance obligation and recognise the revenue at a point in time i.e. transfer of control of residential units. For the projects where company has not satisfied the performance obligation as at March 31, 2024, it expects to recognise the revenue in the following time band :

		(₹ in Crores)
Particulars	Year Ended 31 March 2024	Year Ended 31 March 2023
Time band		
More than 3 years	5,299.98	2,359.56
Less than 3 years	3,187.53	2,821.13

NOTE 22 OTHER INCOME

			(₹ in Crores)
Particulars		Year Ended 31 March 2024	Year Ended 31 March 2023
Dividend on FVTPL Investments	8.94		2.93
Dividend on FVTOCI Investments	1.75		1.76
		10.69	4.69
Interest Income :			
Non current investments at amortised cost	0.47		0.57
On Income tax refund	16.32		0.33
Other interest income	14.25		4.28
		31.04	5.18
Gain on foreign currency fluctuations and translations (net)		3.62	0.48
Surplus on sale of property plant and equipments (net)		-	0.10
Management consultancy fees		6.95	5.13
Miscellaneous Income		4.17	9.00
Total		56.47	24.58



NOTE 23 COST OF MATERIALS CONSUMED

			(₹ in Crores)
Particulars		Year Ended 31 March 2024	Year Ended 31 March 2023
Raw material consumed			
Opening stock	252.91		160.36
Add: Purchases	2,133.22		2,377.32
	2,386.13		2,537.68
Less: Closing stock	(190.75)		(252.91)
		2,195.38	2,284.77
Less: Discontinued operations (See Note 35)		(431.66)	(530.92)
		1,763.72	1,753.85
Dyes, colour and chemicals consumed			
Opening stock	9.10		17.43
Add: Purchases	299.46		330.83
	308.56		348.26
Less: Closing stock	(6.76)		(9.10)
		301.80	339.16
Less: Discontinued operations (See Note 35)		(28.15)	(40.92)
		273.65	298.24
Packing materials consumed			
Opening stock	4.22		8.79
Add: Purchases	95.76		102.87
	99.98		111.66
Less: Closing stock	(3.64)		(4.22)
		96.34	107.44
Less: Discontinued operations (See Note 35)		(12.67)	(14.51)
		83.67	92.93
Total		2,121.04	2,145.02

NOTE 23A COST OF LAND, CONSTRUCTION AND OTHER RELATED REAL ESTATE DEVELOPMENT COST

		(₹ in Crores)
Particulars	Year Ended 31 March 2024	Year Ended 31 March 2023
Cost of land, construction and other related real estate development cost	508.91	-

Century Textiles and Industries Limited Integrated Annual Report 2023-24 469

NOTE 24 PURCHASE OF TRADED GOODS

		(₹ in Crores)
Particulars	Year Ended 31 March 2024	Year Ended 31 March 2023
Purchase of traded goods	7.49	2.99

NOTE 25 CHANGES IN INVENTORIES OF FINISHED GOODS, WORK-IN-PROGRESS AND STOCK-IN-TRADE

			(₹ in Crores)
Particulars		Year Ended 31 March 2024	Year Ended 31 March 2023
Opening stock :-			
Finished goods	146.52		94.67
Work-in-progress	241.62		235.40
Stock-in-trade	1.41		0.73
		389.55	330.80
Less : Closing stock :-			
Finished goods	148.48		146.52
Work-in-progress	132.41		241.62
Stock-in-trade	-		1.41
		280.89	389.55
		108.66	(58.75)
Less: Discontinued operations (See note 35)		(118.80)	(37.05)
Total		(10.14)	(95.80)

NOTE 26 EMPLOYEE BENEFITS EXPENSES

		(₹ in Crores)
Particulars	Year Ended 31 March 2024	Year Ended 31 March 2023
Salaries, wages, bonus, etc.	278.48	242.14
Contributions to provident and other funds (Refer Note 36)	13.45	12.23
Gratuity expenses (Refer Note 36)	4.01	3.70
Staff welfare expenses	13.70	11.36
Expenses on Employee Stock Options Scheme (Refer Note 46)	11.16	-
Total	320.80	269.43



NOTE 27 FINANCE COST

		(₹ in Crores)
Particulars	Year Ended 31 March 2024	Year Ended 31 March 2023
Interest on debts and borrowings	175.45	70.07
Interest on lease liabilities (Refer Note 45)	1.76	1.88
Unwinding of discount and effect of change in discount rate on provisions	9.92	9.70
	187.13	81.65
Less: Borrowing costs inventorized (Refer Note below)	(151.62)	(47.43)
Total	35.51	34.22

Note :

The capitalisation rate used to determine the amount of borrowing cost to be capitalised and inventorized is the weighted average interest rate applicable to the entity's general borrowings during the year i.e. 8.00% (31 March 2023 8.00%)

NOTE 28 DEPRECIATION AND AMORTIZATION EXPENSES

		(₹ in Crores)
Particulars	Year Ended 31 March 2024	Year Ended 31 March 2023
Depreciation of property plant and equipments (Refer Note 3)	172.51	157.62
Depreciation on Investment properties (Refer Note 4)	32.36	32.49
Amortization of Intangible assets (Refer Note 5)	2.52	2.34
Depreciation on Right-of-Use Assets (Refer Note 3b)	2.48	3.48
Total	209.87	195.93

NOTE 29 OTHER EXPENSES

		(₹ in Crores)
Particulars	Year Ended 31 March 2024	Year Ended 31 March 2023
Consumption of stores and spares	57.34	63.69
Job work charges	18.22	10.50
Power, fuel and water	446.42	560.46
Buildings repairs	39.33	30.90
Machinery repairs	18.28	24.99

NOTE 29 OTHER EXPENSES (Continued)

		(₹ in Crores)
Particulars	Year Ended 31 March 2024	Year Ended 31 March 2023
Repairs to Other Assets	9.86	4.08
Rent	4.52	3.88
Rates and taxes	14.38	14.28
Insurance	20.47	19.05
Freight, forwarding, octroi, etc.	73.07	84.66
Material Handling Charges	10.61	10.65
Advertisement and publicity	43.20	30.81
Commission	2.28	3.48
Brokerage, discounts, incentives etc.	23.57	0.53
Commission to Non Executive Directors	2.00	2.00
Director's fees and travelling expenses	0.28	0.20
Loss on sale of Investments	0.48	-
Miscellaneous expenses	119.93	77.30
Total	904.24	941.46

30 HEDGING ACTIVITIES AND DERIVATIVES

Derivatives not designated as hedging instruments

The Group holds derivative financial instruments such as foreign currency forward to mitigate the risk of changes in exchange rate on foreign currency exposure. The counterparty for these contracts is generally a Bank or a Financial Institution. These derivative financial instrument are valued based on quoted prices for similar asset and liabilities in active markets or inputs that is directly or indirectly observable in the marketplace.



31 EARNINGS PER SHARE (EPS):

			(₹ in Crores)
Particu	lare	Year Ended	Year Ended
Farticu	1015	31 March 2024	31 March 2023
Profit fo	or the year attributable to equity shareholders continuing operations	295.01	329.92
Profit fo	or the year attributable to equity shareholders discontinued operations	(244.48)	(58.04)
Profit fo	or the year attributable to equity shareholders	50.53	271.88
a) Ba	asic EPS		
We	eighted average number of equity shares outstanding	11,16,95,680	11,16,95,680
We	eighted average number of equity shares held by ESOP trust	(11,18,245)	-
	eighted average number of equity shares outstanding for calculation of sic EPS	11,05,77,435	11,16,95,680
Ba	asic EPS - Continuing operations (₹ Per Share)	26.68	29.54
Ba	asic EPS - Discontinued operations (₹ Per Share)	(22.11)	(5.20)
Ba	asic EPS - Continuing and discontinued operations (₹ Per Share)	4.57	24.34
b) Di	luted EPS		
We	eighted average number of equity shares outstanding	11,16,95,680	11,16,95,680
We	eighted average number of equity shares held by ESOP trust	(11,18,245)	-
We	eighted average number of potential equity shares on exercise of options	3,31,831	-
	eighted average number of equity shares outstanding for calculation of uted EPS	11,09,09,266	11,16,95,680
Di	luted EPS - Continuing operations (₹ Per Share)	26.60	29.54
Di	luted EPS - Discontinued operations (₹ Per Share)	(22.04)	(5.20)
Di	luted EPS - Continuing and discontinued operations (₹ Per Share)	4.56	24.34

32 Revenue expenditure on research and development activities relating to Government recognised in-house research and development laboratories incurred and charged out during the year through the natural heads of account, aggregate ₹ 2.88 crores (31 March 2023: ₹ 4.35 crores).

33 During the financial year 2017-18, the Group had entered into an agreement with Grasim Industries Limited ('GIL') granting right to manage and operate the group's Viscose Filament Yarn ('VFY') business, which is part of Textile segment, for a duration of 15 years commencing from February 1, 2018. As a part of consideration, GIL has paid an upfront Royalty of ₹ 605.00 crores. In addition GIL has also paid the carrying value of net working capital and the interest free security deposit of ₹ 200.00 crores which is repayable after 15 years. With effect from February 1, 2018, GIL have right to use the VFY business assets including its intangible assets for a period of 15 years from the above date. The Group is recognizing royalty income over the period of 15 years.

Pursuant to the agreement, GIL shall incur all capital expenditure and commitments involving capital expenditure as may be necessary for the proper, optimum and profitable operation of the VFY Business. In this regard, Group has agreed that all improvement / capital expenditure done by GIL during the tenure of agreement will be transferred to the Group, at such fair value as may be agreed between the Group and GIL.

34 TRADE PAYABLES

- (i) ₹ 8.56 Crore (31 March 2023 ₹ 19.11 Crore) due to micro and small enterprises registered under the Micro, Small and Medium Enterprises Development Act, 2006 (MSMED Act) There are no other amounts paid / payable towards interest / principal under the MSMED; and
- (ii) The above information has been determined to the extent such parties have been identified on the basis of the information available with the Group regarding the status of suppliers under the MSMED Act

35 DISCONTINUED OPERATIONS

Textile Division

During the quarter ended June 30, 2023, the Group had initiated the process to restructure its operations at its Bharuch Textile Division business ('Division') which includes outsourcing Greige Fabric from the third party instead of manufacturing it in the plant. Subsequently, during the year, Board of Directors have approved the proposal for discontinuation of complete operations of the said Division. Accordingly, results of the said Division is disclosed as discontinued operations in the financial results. Further the Group is evaluating all the available option including the sale of plant and machineries and hence the non current assets of the said division is not classified as asset held for sale.

As the operations are discontinued, during the year, the Group has assessed the recoverability of Property, plant and equipment and other assets of the said Division and recognized a provision aggregating to ₹ 214.00 Crores as Loss on measurement to net realizable value.

The Group has obtained the valuation report from registered valuer to assess the net realizable value of assets, Plant and Machinery has been valued at realisable value of existing machinery based on market prices. In case of building the entire remaining written down value is provided for impairment on conservative basis since the building are specifically designed for textile business and may not be of any significant use for the potential purchaser.

a) The results of Textile Division unit for the year are presented below :

		(₹ in Crores)
Particulars	Year Ended	Year Ended
Particulars	31 March 2024	31 March 2023
Sales	786.00	950.77
Other operating income	21.46	17.06
Other Income	3.59	2.94
Total Income (A)	811.05	970.77
Cost of materials consumed	472.48	586.35
Purchases of traded goods	60.93	41.81
Changes in inventories of finished goods, work-in-progress and traded goods	124.38	37.05
Employee benefits expense	83.23	75.39
Finance costs	25.72	19.67
Depreciation and amortisation expense	31.67	31.15
Other expenses	174.71	268.62
Total Expenses (B)	973.12	1,060.04
Loss on measurement to net realisable value (C)	214.00	-
Profit before Tax (A-B-C)	(376.07)	(89.27)
Income tax (expense) / credit	131.59	31.23
Profit / (Loss) after income tax	(244.48)	(58.04)



35 DISCONTINUED OPERATIONS (Continued)

The major class of assets and liabilities of Textile Division are as follows. b)

		(₹ in Crores)
Particulars	Year Ended	Year Ended
Particulars	31 March 2024	31 March 2023
Assets		
Non Current Assets		
Property, plant and equipments (including CWIP)	118.60	389.72
Financial Assets	1.27	1.23
Other Assets	1.22	1.37
	121.09	392.32
Current Assets		
Inventories	31.71	183.54
Financial Assets	55.64	117.90
Other Assets	19.88	28.40
	107.23	329.84
Assets classified as held for sale	50.60	-
Total Assets	278.92	722.16

(₹ in Crores)

	Year Ended	Year Ended
Particulars	31 March 2024	31 March 2023
Liabilities		
Non Current Liabilities		
Financial Liabilities	16.80	-
	16.80	-
Current Liabilities		
Financial Liabilities	151.29	318.21
Provisions	1.03	2.72
Other current liabilities	4.58	3.59
Total	156.90	324.52
Total Liabilities	173.70	324.52
Net Asset / (liabilities) directly associated with Textile Division	105.22	397.64

The net cash flows of Textile Division are as follows. c)

		(₹ in Crores)
Particulars	Year Ended 31 March 2024	Year Ended 31 March 2023
Net Cash flow from Operating activities	68.69	27.97
Net Cash flow from Investing activities	(14.12)	(41.71)
Net Cash flow from Financing activities	(52.67)	13.97
Net Cash generated from discontinued operation	1.90	0.23

Century Textiles and Industries Limited | 475

35A EXCEPTIONAL ITEMS

During the previous year ended 31 March 2023, the Company had transferred its leasehold land in Gujarat to Grasim Industries Limited for a consideration of ₹ 215.85 Crores resulting in a net gain of ₹ 134.21 Crores as an exceptional item after adjusting non-usage charges amounting to ₹ 21.64 Crores and transfer fees amounting to ₹ 37.52 Crores paid to Gujarat Industrial Development Corporation. Further, tax on such gain amounting to ₹ 25.64 Crores was included in the current tax for the previous year.

36 DISCLOSURES PURSUANT TO - "EMPLOYEE BENEFITS"

(a) Defined Contribution Plans:

The Group's contribution to Provident Fund and Superannuation Fund aggregating ₹ 8.05 Crores (31 March 2023: ₹ 8.61 Crores) has been recognised in the Statement of Profit and Loss under the head Employee Benefits Expense.

(b) Defined Benefit Plans:

(i) Gratuity

The Group has a defined benefit gratuity plan (funded). The Group's defined benefit gratuity plan is a final salary plan for employees, which requires contributions to be made to a separately administered fund. The gratuity plan is governed by the Payment of Gratuity Act, 1972. Under the act, employee who has completed five years of service is entitled to specific benefit. The level of benefits provided depends on the member's length of service and salary at retirement age. The fund has the form of a trust and it is governed by the Board of Trustees, which consists of an equal number of employer and employee representatives. The Board of Trustees is responsible for the administration of the plan assets and for the definition of the investment strategy.

Each year, the Board of Trustees reviews the level of funding in the gratuity plan. Such a review includes the assetliability matching strategy and investment risk management policy. This includes employing the use of annuities and longevity swaps to manage the risks. The Board of Trustees decides its contribution based on the results of this annual review. Generally, it aims to have a portfolio mix of equity instruments, property and debt instruments. The Board of Trustees aim to keep annual contributions relatively stable at a level such that no plan deficits (based on valuation performed) will arise.

The significant actuarial assumptions used for the purposes of the actuarial valuations were as follows:

Destination	Valuation	Valuation as at		
Particulars	31 March 2024	31 March 2023		
Employee Attrition rate	2% to 7%	2% to 3%		
Discount rate	7.1%-7.15%	7.40%		
Expected rate(s) of salary increase	3% to 8%	3% to 6%		



ι.

NOTES TO CONSOLIDATED FINANCIAL STATEMENTS FOR THE YEAR ENDED 31 MARCH 2024

36 DISCLOSURES PURSUANT TO - "EMPLOYEE BENEFITS" (Continued)

Experience Adjustments

ii.

Defined benefit plans – as on 31st March, 2024

(₹ in Crores) **Funded Plan** Gratuity Particulars Year Ended Year Ended 31 March 2024 31 March 2023 1 Expense recognised in the Statement of Profit and Loss Service Cost: Current Service Cost 4.10 4.81 0.08 Net interest expense 0.11 Current service cost of discontinued operation (0.20)(1.19)Components of defined benefit costs recognised in Statement of Profit and Loss 4.01 3.70 Included in Other Comprehensive Income 2 Remeasurement gain 3.10 0.22 Return on plan assets (1.16)0.60 Remeasurement (gain)/loss of Discontinued operation (1.26)(0.48)Remeasurement gain on defined benefit plans 0.68 0.34 Net Asset/(Liability) recognised in the Balance Sheet П. Present value of defined benefit obligation 1 51.33 55.93 2. Fair value of plan assets 47.85 53.03 Net Asset/(Liability) (3.48)(2.89)Reflected in balance sheet as under Other Current Assets - Gratuity - plan asset 1.64 0.83 **Current Provisions - Gratuity** (0.59)(3.65)Non-Current Provisions - Gratuity (4.53)(0.07)(3.48)(2.89)III. Change in the obligation during the year Present value of defined benefit obligation at the beginning of 1. 55.93 56.02 the year Liability to be Transferred in 2. Expenses Recognised in Profit and Loss Account: З. - Current Service Cost 4.21 4.89 - Interest Expense 3.57 3.53 Recognised in Other Comprehensive Income 4. Remeasurement gains / (losses): i. **Financial Assumptions** 0.64 (1.77)

Century Textiles and Industries Limited

2.46

1.55

Integrated Annual Report 2023-24

36 DISCLOSURES PURSUANT TO - "EMPLOYEE BENEFITS" (Continued)

				(₹ in Crores)
			Funded I	Plan
Par	ticula	are _	Gratui	ty
ı aı	ticula		Year Ended 31 March 2024	Year Ended 31 March 2023
	5.	Benefit payments	(15.48)	(8.29)
	6.	Transfer in / (out)	-	-
		Present value of defined benefit obligation at the end of the year	51.33	55.93
IV.	Cha	ange in fair value of assets during the year		
	1.	Fair value of plan assets at the beginning of the year	53.03	53.65
	2.	Expenses Recognised in Profit and Loss Account		
		- Expected return on plan assets	4.35	3.47
	З.	Recognised in Other Comprehensive Income		
		Remeasurement gains / (losses)		
		- Actual Return on plan assets in excess of the expected return	1.16	0.60
	4.	Contributions by employer (including benefit payments recoverable)	4.38	3.39
•••••	5.	Benefit payments	(15.07)	(8.07)
Fair	r valu	e of plan assets at the end of the year	47.85	53.03

Expected Contribution during next Annual reporting period is ₹ 3.08 crores (31 March 2023 ₹ 3.28 Crores)

The sensitivity of the defined benefit obligation to changes in the weighted principal assumptions is:

(₹ in Crores)

Drin in d		Changes in assumption 1%	Impact on defined benefit obligation	
Principal assumption			Increase in assumption	Decrease in assumption
Discount rate	31-Mar-24		(2.39)	2.66
	31-Mar-23	1%	(2.68)	3.03
Salary growth rate	31-Mar-24	1%	2.63	(2.41)
	31-Mar-23	1%	3.01	(2.70)
Withdrawal rate	31-Mar-24	1%	0.27	(0.31)
	31-Mar-23	1%	0.43	(0.49)



36 DISCLOSURES PURSUANT TO - "EMPLOYEE BENEFITS" (Continued)

Maturity profile of defined benefit obligation for the next 10 years (Undiscounted amount) :

		(₹ in Crores)
Particulars	As at 31 March 2024	As at 31 March 2023
Within 1 year	7.80	8.36
1 - 2 year	8.18	5.85
2 - 3 year	6.35	6.84
3 - 4 year	6.21	5.70
4 - 5 year	5.58	5.96
6 - 10 year	20.82	21.73
	54.94	54.44

The fair value of Group's plan asset by category are as follows:

		(₹ in Crores)
Asset category	As at 31 March 2024	As at 31 March 2023
Cash and cash equivalents	0.10	0.10
Debt instruments (quoted)	46.47	51.32
Equity instruments (quoted)	0.22	0.22
Deposits with Insurance companies	1.06	1.39
Total	47.85	53.03

The weighted average duration of the defined benefit obligation as at 31 March 2024 is 5.56 years (31 March 2023 8.30 years)

(ii) Provident Fund

In case of certain employees, the Provident fund contribution is made to trusts administered by the Group. In terms of guidance note issued by the Institute of Actuaries of India, the Actuary has provided a valuation of Provident fund liability based on the assumptions listed and determined that there is no shortfall as at 31 March 2024.

The assumptions used in determining the present value of obligation of the interest rate guarantee under deterministic approach are:

		(₹ in Crores)
Particulars	As at 31 March 2024	As at 31 March 2023
Guaranteed interest rate	8.25%	8.15%
Discount rate for the remaining term to maturity of interest portfolio	8.15%	8.50%
Contribution during the year	7.15	7.12

Century Textiles and Industries Limited Integrated Annual Report 2023-24

37 PROVISION FOR DISPUTED MATTERS

Provision for disputed matters in respect of known contractual risks, litigation cases and pending assessments in respect of taxes, duties and other levies / claims, the actual outflow of which will depend on the outcome of the respective proceedings. The movements in the above account are summarized below:-

S No.	Nature of liability		-	Amounts utilised / written back during the year	As at 31 March 2024
1	Water Charges	95.33	1.78	(1.78)	95.33
2	Octroi Duty	38.54	-	-	38.54
3	Others	21.35	0.55	(0.02)	21.88
	Total	155.22	2.33	(1.80)	155.75

(₹ in Crores)

S No.	Nature of liability	1 April 2022		Amounts utilised / written back during the year	As at 31 March 2023
1	Water Charges	95.32	1.80	(1.79)	95.33
2	Octroi Duty	38.54	-	-	38.54
3	Others	20.88	0.55	(0.08)	21.35
	Total	154.74	2.35	(1.87)	155.22

38 CONTINGENT LIABILITIES

(i) Contingent liabilities (to the extent not provided for)

			(₹ in Crores)
Particul	ars	As at 31 March 2024	As at 31 March 2023
Conting	ent liabilities - Continuing Operations		
(a) (i)	Claims against the Group not acknowledged as debts in respect of:		
	- Custom Duty, Goods & Service Tax and Excise Duty	11.77	11.22
	- Sales Tax and Entry Tax	16.17	11.00
	- Others	5.93	6.29
(ii)	Claims not acknowledged as debts jointly with other members of "Business Consortium of Companies" in which the Group had an interest (proportionate)	27.34	26.51
(b) Dis	sputed income tax matters under appeal	133.34	133.34



38 CONTINGENT LIABILITIES (Continued)

			(₹ in Crores)
Par	ticulars	As at 31 March 2024	As at 31 March 2023
(c)	The Code on Social Security, 2020 ('Code') relating to employee benefits during employment and post-employment benefits received Presidential assent in September 2020. The Code has been published in the Gazette of India. However, the date on which the Code will come into effect has not been notified and the final rules/interpretation have not yet been issued. The Company will assess the impact of the Code when it comes into effect and will record any related impact in the period the Code becomes effective. Based on a preliminary assessment, the entity believes the impact of the change will not be significant.	Amount not determinable	Amount not determinable

The amounts shown above represents the best possible estimates arrived at on the basis of available information. The uncertainties are dependent on the outcome of the different legal processes. The timing of future cash flows will be determinable only on receipt of judgments / decisions pending with various forums/authorities. The Group does not expect any reimbursements against the above.

39 COMMITMENTS

	(₹ in Crores)	
Particulars	As at 31 March 2024	As at 31 March 2023
Capital commitments		
Estimated amount of contracts remaining to be executed on capital account and not provided for (Net of Advances)	176.35	50.56
Other Commitments		
The Group has imported capital goods under the Export promotion capital goods scheme, of the Government of India, at concessional rates of duty on an undertaking to fulfill quantified exports in the future years	2.83	74.70

40 RELATED PARTY DISCLOSURE

Relationships :

(a) Where significant influence exists :

(i) M/s Pilani Investment and Industries Corporation Limited (As a Shareholder of the Company directly & indirectly)

(b) Where control / joint control exists :

- (i) Birla Advanced Knits Private Limited
- (ii) CTIL Community Welfare Foundation (w.e.f. 02.11.2023)

40 RELATED PARTY DISCLOSURE (Continued)

(c) Key Management Personnel / Directors :

Executive Directors :

Shri Rajendra Kumar Dalmia (w.e.f. 12.08.2022) Shri J. C. Laddha (upto 11.08.2022)

Non Executive Directors

Shri Kumar Mangalam Birla Smt. Rajashree Birla Shri Rajan A Dalal Shri Yazdi P Dandiwala Shri Sohanlal Kundanmal Jain Smt. Preeti Vyas Shri J. C. Laddha (from 11.08.2022 to 28.09.2022)

Others

Shri. Snehal Shah (Chief Financial Officer) Shri. Atul Kedia (Company Secretary)

(d) Other Related Parties

(i) Pension & Provident Fund of Century Textiles & Industries Limited

- Pension And Provident Fund Of Century Textiles And Industries Limited

(ii) Gratuity Fund of Century Textiles & Industries Limited

- Century Textiles And Industries Limited Employees Gratuity Fund

(iii) Superannuation Fund of Century Textiles & Industries Limited

- Century Textiles And Industries Limited (Textiles Division) Superannuation Scheme

(iv) M/s Industry House Limited

The following table provides the total amount of transactions that have been entered into with related parties for the relevant financial period are disclosed below:

		(₹ in Crores)
Nature of Transaction	Year Ended 31 March 2024	
Sales		
Birla Advanced Knits Private Limited	21.15	1.02
Dividend Paid		
M/s Pilani Investment and Industries Corporation Limited	18.49	14.79



40 RELATED PARTY DISCLOSURE (Continued)

		(₹ in Crores)
Nature of Transaction	Year Ended	Year Ended
	31 March 2024	31 March 2023
Security Deposit		
Birla Advanced Knits Private Limited	13.00	15.00
Security Deposit Refund		
Birla Advanced Knits Private Limited	5.60	-
Provident Fund Contribution		
Pension & Provident fund of Century Textiles & Industries Ltd.	7.15	7.12
Gratuity Fund Contribution		
Century Textiles & Industries Ltd. Employee Gratuity Fund	6.35	3.40
Utility Services - Income		
Birla Advanced Knits Private Limited	6.06	-
Remuneration		
Shri R. K. Dalmia (Managing Director)	5.73	5.32
Shri J. C. Laddha	0.26	1.67
Shri. Snehal Shah (Chief Financial Officer)	2.04	1.73
Shri. Atul Kedia (Company Secretary)	0.94	0.90
Job Work Charges		
Birla Advanced Knits Private Limited	2.38	0.36
Interest on Security Deposit		
Birla Advanced Knits Private Limited	2.14	0.23
Commission to Non Executive Directors	-	
Shri Yazdi P Dandiwala	0.33	0.33
Smt. Rajashree Birla	0.33	0.33
Smt. Preeti Vyas	0.33	0.33
Shri Kumar Mangalam Birla	0.33	0.33
Shri Rajan A Dalal	0.33	0.33
Shri Sohanlal Kundanmal Jain	0.33	0.33
Shri J. C. Laddha	0.04	-
Management Fees		
Birla Advanced Knits Private Limited	1.59	1.69
Rental Income		
Birla Advanced Knits Private Limited	0.52	-
Superannuation Contribution		
Century Textiles & Industries Ltd. (Textiles Division) Superannuation Scheme	0.51	0.37
Rental Expenses		0.01
M/s Industry House Limited	0.29	0.29
Director Sitting Fees	0.23	0.25
Shri Yazdi P Dandiwala	0.07	0.05
Shri Rajan A Dalal	0.07	0.05

Century Textiles and Industries Limited Integrated Annual Report 2023-24 483

40 RELATED PARTY DISCLOSURE (Continued)

		(₹ in Crores)
Nature of Transaction	Year Ended	Year Ended
	31 March 2024	31 March 2023
Shri Sohanlal Kundanmal Jain	0.05	0.04
Smt. Preeti Vyas	0.05	0.03
Smt. Rajashree Birla	0.04	0.02
Shri Kumar Mangalam Birla	0.01	0.01
Utility Charges		
M/s Industry House Limited	0.13	0.13
Municipal Tax		
M/s Industry House Limited	0.02	-
Investment in Equity		
CTIL Community Welfare Foundation	0.01	-
Donation		
CTIL Community Welfare Foundation	0.01	-
Corpus Fund Contribution		
CTIL Employee Welfare Trust	0.00	0.00
Misc. Expenses		
M/s Industry House Limited	0.00	0.00
		(₹ in Crores)
Outstanding Balances	As at	As at
	31 March 2024	31 March 2023
Loan Given - ESOP Scheme		
CTIL Employee Welfare Trust	94.50	-
Investment		
Birla Advanced Knits Private Limited	25.00	25.00
CTIL Community Welfare Foundation	0.01	-
M/s Industry House Limited	28.41	26.79
Recevaibles		
Birla Advanced Knits Private Limited	29.77	1.08
Payables		
Birla Advanced Knits Private Limited	0.35	0.23
CTIL Employee Welfare Trust	0.00	0.00
M/s Industry House Limited	0.05	-
Pension & Provident fund of Century Textiles & Industries Ltd.	0.62	0.57
Security Deposit		
	20.05	15.00
Birla Advanced Knits Private Limited	20.05	15

* Key Managerial Personnel are entitled to post-employment benefits and other long term employee benefits recognised as per Ind AS 19 - 'Employee Benefits' in the financial statements. As these employee benefits are lump sum amounts provided on the basis of actuarial valuation, the same is included above on payment basis.

N
Ĕ
M
P
Ž
INT
WE
SE(
41

 $(\bigcirc$

A. Information about Business Segment - Primary

Particulars	Textiles	les	Pulp and Paper	Paper	Real Estate	state	Others	ers	Total	al
No.	2023-24	2022-23	2023-24 2022-23		2023-24	2022-23	2023-24	2022-23	2023-24	2022-23
Segment Revenue										
Sales of products	49.98	49.98	3,375.32	3,571.71	832.21	138.07	70.7	9.39	4,264.58	3,769.15
Less: Inter Segment Revenue	1	1	1	1	0.62	0.60	I	1	0.62	0.60
Net Sales from Continuing Operations	49.98	49.98	3,375.32	3,571.71	831.59	137.47	70.7	9.39	4,263.96	3,768.54
Sales from Discontinued Operations:										
Textiles	786.00	950.77	1	T	I	T	I	T	786.00	950.77
									5,049.96	4,719.31
Result				-						
Segment Result of Continuing Operations	34.50	34.67	279.77	464.25	198.94	(72.50)	1.24	1.89	514.45	428.31
Profit/(Loss) from Discontinued										
Operations:										
Textiles	(376.07)	(89.27)	1	T	T	T	1	T	(376.07)	(89.27)
									138.38	339.04
Other Information										
Segment Assets	198.83	212.91	2,995.90	3,040.05	5,628.07	3,894.42	25.61	23.61	8,848.41	7,170.99
Segment Assets Discontinued Operations:										
Textiles	275.03	721.77	I	I	1	I	I	I	275.03	721.77
Add: Unallocated common Assets									1,386.72	558.88
Total Assets				-					10,510.16	8,451.64
Segment Liabilities	689.14	729.73	469.73	525.46	2,461.65	1,843.29	12.92	12.13	3,633.44	3,110.61
Segment Liabilities Discontinued										
Operations:										
Textiles	172.53	323.90	I	T	1	I	1	1	172.53	323.90
Add: Unallocated Common Liabilities									2,609.49	978.18
Total Liabilities									6,415.46	4,412.69
Capital Expenditure during the year	11.54	45.48	81.53	78.00	47.73	11.99	I	T	140.80	135.47
(excluding advances) (including										
Discontinued Operations)										
Add: Unallocated Capital Expenditure									I	
									140.80	135.47
Depreciation and amortisation	15.46	15.30	150.86	140.98	42.03	38.62	0.17	0.15	208.52	195.05
Add: Unallocated Depreciation									1.35	0.88

NOTES TO CONSOLIDATED FINANCIAL STATEMENTS FOR THE YEAR ENDED 31 MARCH 2024

41 SEGMENT INFORMATION (Continued)

Adjustments & Eliminations:

Finance income and costs, and fair value gains and losses on financial assets are not allocated to individual segments as the underlying instruments are managed on a group basis.

Current taxes, deferred taxes and certain financial assets and liabilities are not allocated to those segments as they are also managed on a group basis.

Capital expenditure consists of additions of property, plant and equipment, intangible assets and investment properties.

B. Reconciliation of profit

		(₹ in Crores)
Particulars	Year Ended	Year Ended
Particulars	31 March 2024	31 March 2023
Segment profit Continuing Operations [A]	514.45	428.31
Unallocable Income/(Expense)[B]:		
Employee Benefit Expense	(20.10)	(18.04)
Depreciation & Amortisation Expense	(1.35)	(0.88)
Other Expense	(34.77)	(32.94)
Other Income	49.57	155.14
Total	(6.65)	103.28
Finance Cost [C]	(35.51)	(34.22)
Share of Loss of Joint Venture [D]	(22.40)	(1.84)
Profit before tax from Continuing Operations [A+B+C+D]	449.89	495.52
Add/(Less): Taxes		•••••••
Income Tax Charge	(145.03)	(172.93)
Profit after tax from continuing operations	304.86	322.59
Profit from Discontinued Operations	(376.07)	(89.27)
Add/(Less): Taxes		•••••••••••••••••••••••••••••••••••••••
Income Tax Charge	131.59	31.23
Profit after tax from discontinuing Operations	(244.48)	(58.04)
Profit for the year	60.38	264.55

C. Reconciliation of Assets & Liabilities

				(₹ in Crores)
Par	ticula	ırs	As at 31 March 2024	As at 31 March 2023
I		Segment Operating Assets	9,123.44	7,892.76
		Unallocated Assets		
	(B)	Non-current Assets		
		Property, Plant and Equipments	39.00	38.25
		Financial Assets		
		Non-Current Investments	408.99	224.77



41 SEGMENT INFORMATION (Continued)

	(₹ in ((₹ in Crores)
articula	rs	As at 31 March 2024	As at 31 March 2023
	Other financial assets	0.34	10.09
	Deferred Tax Assets	94.96	48.08
	Non Current Tax	87.44	68.74
	Other Non Current Assets	0.98	1.03
	Total Non-Current Assets (B)	631.71	390.96
(C)	Current Assets		
	Financial Assets		
	Cash and Cash Equivalents	372.72	48.51
	Bank balances other than above cash & cash equivalents	81.05	100.62
	Investments	282.66	3.00
	Others	10.42	10.12
	Other Current Assets	8.16	5.67
	Total Current Assets (C)	755.01	167.92
	Total Unallocated Assets (B+C)	1,386.72	558.88
	TOTAL ASSETS (A + B + C)	10,510.16	8,451.64
(A)	Segment Operating Liabilities	3,805.97	3,434.51
	Unallocated Liabilities		
(B)	Non-Current Liabilities		
	Financial Liabilities		
	Borrowings	2,355.74	399.09
	Lease Liabilities	17.85	19.34
	Deferred Tax Liability	11.64	40.64
	Total Non-Current Liabilities (B)	2,385.23	459.07
(C)	Current Liabilities		
	Financial Liabilities		
	Current Borrowings	17.85 19.34 11.64 40.64 2,385.23 459.07 125.80 459.66	
	Lease Liabilities	2.30	2.26
		128.10	461.92
	Trade Payables	36.27	37.34
	Other Financial Liabilities	43.64	8.81
	Other Current Liabilities	14.13	8.79
	Provisions	2.12	2.25
	Total Current Liabilities (C)	224.26	519.11
	Total Unallocated Liabilities (B+C)	2,609.49	978.18
Tota	al LIABILITIES (A+B+C)	6,415.46	4,412.69

Century Textiles and Industries Limited Integrated Annual Report 2023-24 487

41 SEGMENT INFORMATION (Continued)

D. Secondary Segment

I Geographic information

		(₹ in Crores)
Particulars	Year Ended 31 March 2024	Year Ended 31 March 2023
Revenue from external customers		
India	3,995.02	3,461.92
Outside India	268.94	306.62
Total revenue from continuing operations	4,263.96	3,768.54

II Non-current operating assets:

		(₹ in Crores)
Particulars	Year Ended	Year Ended
	31 March 2024	31 March 2023
India	3,719.95	4,142.02
Outside India	-	-
Total	3,719.95	4,142.02

Non-current assets for this purpose consist of property, plant and equipment, investment properties and intangible assets.

E. Revenue from major products and services

The following is an analysis of the Company revenue from continuing operations from its major products and services:

		(₹ in Crores)
Sale of Products	Year Ended 31 March 2024	Year Ended 31 March 2023
Pulp & Paper (including Paper Board / Straw Board)	3,375.32	3,571.71
Others	7.07	9.39
Revenue from sale land, construction and other related real estate development & Rental income including common area maintenance charges	881.57	187.45
Total	4,263.96	3,768.54

Composition of the business segment

Nar	me of the Segment	Types of products / services Comprises of :
a.	Textiles	Textiles" include Yarn & Fabric (Discontinued operations) and Viscose Filament Yarn & Tyre Yarn (Rayon)
b.	Pulp and Paper	Pulp, writing & printing paper , tissue paper and multilayer packaging board
C.	Real Estate	Leased Properties and real estate development
d.	Others	Salt works and Chemicals



41 SEGMENT INFORMATION (Continued)

- **F.** The Board of Directors monitors the operating results of its business units separately for the purpose of making decisions about resource allocation and performance assessment.
- **G.** No single customer contributed 10% or more to the Company's revenue for the year ended 31 March 2024 and 31 March 2023
- H. The accounting policies of the reportable segments are the same as the Group's accounting policies described in note 2A.

42 CAPITAL MANAGEMENT

For the purpose of the Group's capital management, equity includes issued equity capital, share premium and all other equity reserves attributable to the equity holders of the Group. The primary objective of the Group's capital management is to maximize the shareholder value. The Group's Capital Management objectives are to maintain equity including all reserves to protect economic viability and to finance any growth opportunities that may be available in future so as to maximize shareholders' value. The Group is monitoring capital using debt equity ratio as its base which is debt to equity. The Group's policy is to keep debt equity ratio below two and infuse capital if and when required through issue of new shares and/or better operational results and efficient working capital management.

Debt-to-equity ratio are as follows:

		(₹ in Crores)
Particulars	31 March 2024	31 March 2023
Debt (including lease liability) (A)	2,501.69	1,059.31
Equity (B)	4,094.70	4,038.95
Debt to Equity Ratio (A / B)	0.61	0.26

43 FINANCIAL RISK MANAGEMENT FRAMEWORK

The Group's principal financial liabilities, other than derivatives, comprise loans and borrowings, trade and other payables. The Group's principal financial assets include loans, trade and other receivables and cash and cash equivalents that derive directly from its operations. The Group also holds FVTOCI investments and enters into derivative transactions.

The Group is exposed to market risk, credit risk and liquidity risk. The Group's senior management oversees the risk management. The Group's senior management provides assurance that the Group's financial risk activities are governed by appropriate policies and procedures and that financial risks are identified, measured and managed in accordance with the Group's policies and risk objectives. All derivative activities for risk management purposes are carried out by teams that have the appropriate skills, experience and supervision. The Board of Directors reviews and agrees policies for managing each of these risks, which are summarised below.

A. Credit Risk

Credit risk is the risk that counter party will not meet it obligation under a financial instrument or customer contract leading to a financial loss. The Group is exposed to credit risk mainly from trade receivables and other financial assets. The group only deals with parties which has good credit ratings / worthiness based on Group's internal assessment.

The Group has divided parties in two grades based on their performance.

Good: parties with a positive external rating (if available) and stable financial position with no past default is considered in this category.

43 FINANCIAL RISK MANAGEMENT FRAMEWORK (Continued)

Doubtful: parties where the Group doesn't have information on their financial position or has past trend of default are considered under this category.

The Group has not acquired any credit impaired asset. There was no modification in any financial assets.

(i) Trade receivables

Customer credit is managed by each business division subject to the Group's established policy procedures and control related to customer credit risk management.

Export customers are mainly against Letter of Credit and/or insurance cover on export outstanding is also taken. Generally deposits are taken from domestic debtors. Apart from deposit there is a commission agent area wise. In case any customer defaults the amount is first recovered from deposits, then from the agent's commission. Each outstanding customer receivables are regularly monitored and if outstanding is above due date the further shipments are controlled and can only be released if there is a proper justification. The carrying amount and fair value of security deposit amounts to ₹ 59.46 crores (31 March 2023: ₹ 73.69 crores) as it is payable on demand.

The Group evaluates the concentration of risk with respect to trade receivables as low, as its customers are located in several jurisdictions and industries and operate in largely independent markets and their credit worthiness are monitored at periodical intervals. The maximum exposure to credit risk at the reporting date is the carrying value of each class of financial assets.

The Group has recognised loss allowance provision on trade receivables amounting to ₹ 9.27 Crs during the year (31 March 2023 ₹ 14.49 Crs) as there was no reasonable expectations of recovery and were outstanding for more than 360 days from becoming due.

As at 31 March 2024	Less Then 180 Days	More Then 180 Days
Expected loss rate	1.38%	62.52%
Gross carrying amount	151.12	44.26
Loss allowance provision	2.08	27.67

		(₹ in Crores)
As at 31 March 2023	Less Then 180 Days	More Then 180 Days
Expected loss rate	0.00%	50.61%
Gross carrying amount	132.84	47.78
Loss allowance provision	-	24.18

Reconciliation of loss allowance provision for Trade Receivables

		(₹ in Crores)
Particulars	31 March 2024	31 March 2023
Balance as at beginning of the year	24.18	13.31
On receivables originated in the year	9.27	14.49
Amounts recovered / written back during the year	(3.70)	(3.62)
Balance at end of the year (Continuing Operations)	29.75	24.18



43 FINANCIAL RISK MANAGEMENT FRAMEWORK (Continued)

(ii) Other Financial Assets

Credit risk from balances with banks is managed by Group's treasury department in accordance with the Group policy. Investment of surplus funds are made only in approved Mutual Funds and that too in liquid funds. As soon as the fund reaches to a reasonable level the Group repays its working capital borrowing by redeeming the liquid fund. The other financial assets are from various forum of Government authorities and are released by Government authorities on completion of relevant terms and conditions for the release of outstanding.

B. MARKET RISK

Market risk is the risk that the fair value of future cash flows of a financial instrument will fluctuate because of changes in market prices. Market risk comprises of three types of risks – interest rate risk, currency risk and other price risk in a fluctuating market environment. Financial instrument affected by market risks includes loans and borrowings, deposits, FVTOCI Investments, derivatives and other financials assets.

The Group has designed risk management frame work to control various risks effectively to achieve the business objectives. This includes identification of risk, its assessment, control and monitoring at timely intervals.

The sensitivity analyses in the following sections relates to the outstanding balance as at 31 March 2024 and 31 March 2023.

The sensitivity analyses have been prepared on the basis that the amount of net debt, the ratio of fixed to floating interest rates of the debt and derivatives and the proportion of financial instruments in foreign currencies are all constant in place at 31 March 2024.

The sensitivity of the relevant profit or loss before tax item is the effect of the assumed changes in respective market risks. This is based on the financial assets and financial liabilities held at 31 March 2024 and 31 March 2023

(i) Currency Risk

This is the risk that the Group may suffer losses as a result of adverse exchange rate movement during the relevant period. As a policy, Group is covering all foreign exchange risk on account of import and loans so that Group may not be put to any loss situation due to adverse fluctuations in currency rates. There is periodical review of foreign exchange transactions and hedging by the Group's executives.

Foreign Currency Sensitivity

The following tables demonstrate the sensitivity to a reasonably possible change in USD, EUR and GBP exchange rates, with all other variables held constant. The impact on the Group's profit before tax is due to changes in the fair value of monetary assets and liabilities including non-designated foreign currency derivatives. The Group evaluates exchange rate exposure arising from foreign currency transactions. The Group follows established risk management policies and standard operating procedures. The Group's exposure to foreign currency changes for all other currencies is not material.

			(₹ In crores)
	Currency	Change in rate	Effect on profit before tax
31 March 2024	USD	+5%	3.33
	USD	-5%	(3.33)
	EUR	+5%	(0.06)
	EUR	-5%	0.06
	GBP	+5%	0.01
	GBP	-5%	(0.01)
31 March 2023	USD	+5%	2.63
	USD	-5%	(2.63)
	EUR	+5%	(0.03)
	EUR	-5%	0.03

43 FINANCIAL RISK MANAGEMENT FRAMEWORK (Continued)

	As at 31 Mar	rch 2024	As at 31 March 2023		
Outstanding foreign currency exposures	Foreign Currency (in millions)	₹ In crore	Foreign Currency (in millions)	₹ In crore	
Trade Receivables					
USD	3.57	29.73	2.30	18.87	
GBP	0.02	0.19	-	-	
Trade Payables					
USD	6.54	54.76	7.16	58.83	
Euro	0.12	1.11	0.07	0.61	
Others	0.02	0.23	0.03	0.23	

The following table gives details in respect of outstanding foreign exchange forward contracts

	Buy / Sell				
Forward Contracts		Foreign Currency (in millions)	Nominal value (₹ In Crores)	Fair value (₹ In Crores)	
In USD	Buy	11.02	91.65	0.37	
	Buy / Sell	31 March 2023			
Forward Contracts		Foreign Currency (in millions)	Nominal value (₹ In Crores)	Fair value (₹ In Crores)	
In USD	Buy	11.22	92.53	0.31	



(7 In ororoo)

(7 In ororoo)

NOTES TO CONSOLIDATED FINANCIAL STATEMENTS FOR THE YEAR ENDED 31 MARCH 2024

43 FINANCIAL RISK MANAGEMENT FRAMEWORK (Continued)

(ii) Interest rate risk

The Group manages interest rate risk by having a balanced portfolio of fixed and variable rate of interest on loans and borrowings. To manage this, Group has issued fixed rate bonds and loans taken from banks are linked to MCLR rate of the bank, which are variable.

Interest rate sensitivity

The following table demonstrates the sensitivity to a reasonably possible change in interest rates on that portion of loans and borrowings affected. With all other variables held constant, the Group's profit before tax is affected through the impact on floating rate borrowings, as follows:

	Currency	Increase / decrease in basis points	Effect on profit before tax
31 March 2024	INR	+50	(7.10)
	INR	-50	7.10
31 March 2023	INR	+50	(1.94)
	INR	-50	1.94

Deutiendeur	Total	Floating rate	Fixed rate
Particulars	Borrowings	Borrowings	Borrowings
INR	2,481.54	1,420.92	1,060.62
Total as at 31 March 2024	2,481.54	1,420.92	1,060.62
INR	1,037.71	388.76	648.95
Total as at 31 March 2023	1,037.71	388.76	648.95

The assumed movement in basis points for the interest rate sensitivity analysis is based on the currently observable market environment, showing a significantly higher volatility than in prior years.

(iii) Equity Price Risk

The Group is exposed to equity price risks arising from equity investments. Equity investments are held for strategic rather than trading purposes. The Group does not actively trade these investments.

C. LIQUIDITY RISK

(i) Liquidity risk management

The Group manages liquidity risk by continuously monitoring forecast and actual cash flows on daily, monthly and yearly basis. The Group ensures that there is a free credit limit available at the start of the year which is sufficient for repayments getting due in the ensuing year. Loan arrangements, credit limits with various banks including working capital and monitoring of operational and working capital issues are always kept in mind for better liquidity management.

43 FINANCIAL RISK MANAGEMENT FRAMEWORK (Continued)

(ii) Maturities of financial liabilities

The following tables detail the Group's remaining contractual maturity for its non-derivative financial liabilities with agreed repayment periods. The amount disclosed in the tables have been drawn up based on the undiscounted cash flows of financial liabilities based on the earliest date on which the Group can be required to pay.

To the extent that interest flows are floating rate, the undiscounted amount is derived from interest rate curves at the end of the reporting period. The contractual maturity is based on the earliest date on which the Group may be required to pay.

As at 31 March 2024	On Demand	Less than 1 Year	1-3 Years	3 Years to 5 Years	5 years and above	Total
(a) Non Derivative financial instruments						
Long term borrowings (including current maturities of long-term debt)	-	230.17	1,848.09	305.72	967.36	3,351.34
Short term borrowings						
Cash credit facilities/ working capital loan	68.89	-	-	-	-	68.89
Line of credit	-	25.00	-	-	-	25.00
Trade payables						
Trade payables - micro and small enterprises	-	8.56	-	-	-	8.56
Trade payables - other than micro and small enterprises	-	739.71	-	-	-	739.71
Other financial liabilities						
Deposits from dealers and agents	59.46	-	-	-	-	59.46
Deposits against rental arrangements	-	82.04	26.74	8.28	94.76	211.82
Other interest accrued	-	41.36	-	-	-	41.36
Unclaimed / unpaid dividends	-	1.47	-	-	-	1.47
Creditors for capital supplies / services	-	10.29	-	-	-	10.29
Earnest money on booking of residential inventory	-	1.61	-	-	_	1.61
Sinking fund deposit from customer	-	2.61	-	-	_	2.61
Other current liabilities	-	12.94	0.49	-	-	13.43
Total	128.35	1,155.76	1,875.32	314.00	1,062.12	4,535.55



43 FINANCIAL RISK MANAGEMENT FRAMEWORK (Continued)

As at 31 March 2023	On	Less than	1-3 Years	3 Years to	5 years	Total
	Demand	1 Year		5 Years	and above	
(a) Non Derivative financial instruments						
Long term borrowings	-	365.43	486.56	-	-	851.99
Short term borrowings						
Cash credit facilities/ working capital loan	133.88	-	-	-	-	133.88
Pre-shipment, post-shipment facilities	-	30.00	-	-	-	30.00
Line of credit	-	35.00	-	-	-	35.00
Trade payables						
Trade payables - micro and small enterprises	-	19.11	-	-	_	19.11
Trade payables - other than micro and small enterprises	-	766.40	-	-	-	766.40
Other financial liabilities						
Deposits from dealers and agents	73.69	-	-	-	-	73.69
Deposits against rental arrangements	-	66.83	23.99	2.65	200.00	293.47
Other Interest accrued	-	10.81	-	-	-	10.81
Unclaimed / unpaid dividends	-	1.67	-	-	-	1.67
Creditors for capital supplies / services	-	20.82	-	-	-	20.82
Earnest money on booking of residential inventory	0.55	-	-	-	_	0.55
Other current liabilities	-	8.87	0.49	-	-	9.36
Total	208.12	1,324.94	511.04	2.65	200.00	2,246.75

(iii) Maturities of financial assets

The following table details the Group's expected maturity for its non-derivative financial assets. The table has been drawn up based on the undiscounted contractual maturities of the financial assets including interest that will be earned on those assets. The inclusion of information on non-derivative financial assets is necessary in order to understand the Group's liquidity risk management as the liquidity is managed on a net asset and liability basis.

43 FINANCIAL RISK MANAGEMENT FRAMEWORK (Continued)

	(₹ in Crores)						
As at 31 March 2024	On	Less than	1-3 Years		5 years	Total	
	Demand	1 Year		5 Years	and above		
(a) Non Derivative financial instruments							
Trade receivables	-	165.63	-	-	-	165.63	
Other bank balances	1.47	27.31	-	-	-	28.78	
Other financial assets							
Security deposits	2.10	-	-	9.96	-	12.06	
Interest receivable	-	10.05	-	-	-	10.05	
Unbilled revenue	-	1.51	1.80	-	-	3.31	
Bank deposit more than 12 months	-	-	56.57	-	-	56.57	
Others	-	9.18	-	-	-	9.18	
Finance lease receivables	-	0.69	2.02	-	-	2.71	
Total	3.57	214.37	60.39	9.96	-	288.29	

					(₹	t in Crores)
As at 31 March 2023	On Demand	Less than 1 Year	1-3 Years	3 Years to 5 Years	5 years and above	Total
(a) Non Derivative financial instruments						
Trade receivables	-	156.44	-	-	-	156.44
Other bank balances	1.67	100.95	-	-	-	102.62
Other financial assets						
Security deposits	-	1.55	-	6.53	-	8.08
Interest receivable	-	10.45	-	-	-	10.45
Unbilled Revenue	-	1.50	1.87	-	-	3.37
Bank deposit more than 12 months	-	-	10.09	-	_	10.09
Others	-	2.59	-	-	-	2.59
Finance lease receivables	-	-	1.48	-	-	1.48
Total	1.67	273.48	13.44	6.53	-	295.12



44 FAIR VALUE MEASUREMENT

Fair value of financial assets and financial liabilities

(₹ in Crores)

	31 March	2024	31 March 2023		
Particulars	Carrying Value	Fair value	Carrying Value	Fair value	
Financial assets					
Financial assets measured at Fair value through OCI:					
Investments					
Quoted equity shares	360.03	360.03	157.33	157.33	
Unquoted equity shares	42.38	42.38	38.46	38.46	
Financial assets measured at Fair value through profit and loss:					
Investment in mutual funds	282.66	282.66	3.00	3.00	
Financial assets at amortised cost for which Fair_ value are disclosed					
Government and Trust Securities	5.82	5.82	5.82	5.82	
Other financial Assets					
Security Deposit	12.06	12.06	8.08	8.08	
Interest receivable	10.05	10.05	10.45	10.45	
Unbilled Revenue	3.31	3.31	3.37	3.37	
Finance Lease	2.71	2.71	1.48	1.48	
Bank deposit more than 12 months	56.57	56.57	10.09	10.09	
Others	9.18	9.18	2.59	2.59	
Trade Receivables	165.63	165.63	156.44	156.44	
Cash and Cash Equivalents	372.72	372.72	48.51	48.51	
Other Bank Balances	28.78	28.78	102.62	102.62	
Total	1,351.90	1,351.90	548.24	548.24	

44 FAIR VALUE MEASUREMENT (Continued)

				(₹ in Crores)
Particulars	31 March 2	2024	31 March 2	2023
Particulars	Carrying Value	Fair value	Carrying Value	Fair value
Financial liabilities				
Financial liabilities at amortised cost for which Fair value are disclosed				
Floating rate borrowings (including current maturities and Interest accrued)	1,426.68	1,426.68	388.76	388.76
Fixed rate borrowings (including current maturities and Interest accrued)	1,093.61	1,093.49	655.91	633.32
Lease liabilities (current and non current)	20.15	20.15	21.60	21.60
Trade payables	748.27	748.27	785.51	785.51
Other financial liabilities				
Deposits from dealers and agents	59.46	59.46	73.69	73.69
Deposits against rental arrangements	207.80	209.45	176.23	168.58
Earnest money on booking of residential inventory	1.61	1.61	0.55	0.55
Sinking fund deposit from customer	2.61	2.61	-	-
Other interest accrued	2.58	2.58	3.84	3.84
Unclaimed / Unpaid dividends	1.47	1.47	1.67	1.67
Creditors for capital supplies/services	10.29	10.29	20.82	20.82
Other liabilities	13.43	13.43	9.36	9.36
Total	3,587.96	3,589.49	2,137.94	2,107.70

The management assessed that cash and cash equivalents, trade receivables, trade payables, cash credit and all other current financial assets and liabilities approximates their carrying amounts largely due to the short-term maturities of these instruments.

The fair value of the financial assets and liabilities are included at the amount at which the instrument could be exchanged in a current transaction between willing parties, other than in a forced or liquidation sale. The following methods and assumptions were used to estimate the fair values:

- (i) Receivables are evaluated by the Group based on parameters such as interest rates and individual credit worthiness of the customer. Based on this evaluation, allowances are taken into account for the expected credit losses of these receivables.
- (ii) The fair value of loans from banks and other financial liabilities, security deposit, as well as other financial liabilities is estimated by discounting future cash flows using rates currently available for debt on similar terms, credit risk and remaining maturities.
- (iii) The fair values of the unquoted equity instruments have been estimated using a net adjusted fair value method. The valuation requires management to make certain assumptions about the assets, liabilities, investments of Investee Group. The probabilities of the various assumptions can be reasonably assessed and are used in management's estimate of fair value for these unquoted equity investments based on the best information available to the Group.
- (iv) The fair values of quoted equity instruments are derived from quoted market prices in active markets.

(₹ in Crores)



44 FAIR VALUE MEASUREMENT (Continued)

- (v) The Group enters into foreign exchange forward contracts are valued using valuation techniques, which employs the use of market observable inputs.
- (vi) The fair value of floating rate borrowings are determined by using discounted cash flow method using discount rate that reflects the issuer's borrowing rate at the end of the reporting period. As the Group's interest rates changes with the change in market interest rate, there is no material difference in carrying value and fair value. The own non performance risk as at 31 March 2024 was assessed to be insignificant.

Fair value measurement hierarchy of financial assets and financial liabilities

				(₹ in Crores)		
Destinutore	Fair value hierarchy as at 31 March 2024					
Particulars	Level 1	Level 2	Level 3	Total		
Financial assets						
Financial assets measured at Fair value through OCI:						
Investments						
Quoted equity shares	360.03	-	-	360.03		
Unquoted equity shares	-		42.38	42.38		
Financial assets measured at Fair value through profit and loss:						
Investment in mutual funds	282.66	-	-	282.66		
Financial assets at amortised cost for which Fair_ value are disclosed						
Government and Trust Securities	-	5.82	-	5.82		
Other financial Assets						
Security Deposit	-	12.06	-	12.06		
Interest receivable	-	10.05	-	10.05		
Unbilled Revenue	-	3.31	-	3.31		
Finance Lease		2.71	-	2.71		
Bank deposit more than 12 months	-	56.57	-	56.57		
Others	-	9.18	-	9.18		
Trade Receivables	-	165.63	-	165.63		
Cash and Cash Equivalents		372.72	-	372.72		
Other Bank Balances	-	28.78	-	28.78		
Total	642.69	666.83	42.38	1,351.90		

44 FAIR VALUE MEASUREMENT (Continued)

				(In Crores)
Particulars	Fair va	alue hierarchy as a	t 31 March 2024	
	Level 1	Level 2	Level 3	Total
Financial liabilities				
Financial liabilities at amortised cost for which Fair_ value are disclosed				
Floating rate borrowings (including current maturities and Interest accrued)	-	1,426.68	-	1,426.68
Fixed rate borrowings (including current maturities and Interest accrued)	-	1,093.49	-	1,093.49
Lease liabilities (current and non current)	-	20.15	-	20.15
Trade payables	-	748.27	-	748.27
Other financial liabilities				
Deposits from dealers and agents	-	59.46	-	59.46
Deposits against rental arrangements	-	209.45	-	209.45
Earnest money on booking of residential inventory	-	1.61	-	1.61
Sinking fund deposit from customer	-	2.61	-	2.61
Other interest accrued	-	2.58	-	2.58
Unclaimed / Unpaid dividends	-	1.47	-	1.47
Creditors for capital supplies/services	-	10.29	-	10.29
Other liabilities	-	13.43	-	13.43
Total	-	3,589.49	-	3,589.49



44 FAIR VALUE MEASUREMENT (Continued)

Fair value measurement hierarchy of financial assets and financial liabilities

(₹ in Crores)

	Fair value hierarchy as at 31 March 2023				
Particulars	Level 1	Level 2	Level 3	Total	
Financial assets					
Financial assets measured at Fair value through OCI:					
Investments					
Quoted equity shares	157.33	-	-	157.33	
Unquoted equity shares	-	-	38.46	38.46	
Financial assets measured at Fair value through profit and loss:					
Investment in mutual funds	3.00	-	-	3.00	
Financial assets at amortised cost for which Fair					
Government and Trust Securities	-	5.82	-	5.82	
Other financial Assets					
Security Deposit	-	8.08	-	8.08	
Interest receivable	-	10.45	-	10.45	
Unbilled Revenue	-	3.37	-	3.37	
Finance Lease	-	1.48	-	1.48	
Bank deposit more than 12 months	-	10.09	-	10.09	
Others	-	2.59	-	2.59	
Trade Receivables		156.44		156.44	
Cash and Cash Equivalents		48.51		48.51	
Other Bank Balances	-	102.62	-	102.62	
Total	160.33	349.45	38.46	548.24	

44 FAIR VALUE MEASUREMENT (Continued)

(₹	in	Crores)
(•		010100)

	Fair va	lue hierarchy as at	t 31 March 2023	
Particulars	Level 1	Level 2	Level 3	Total
Financial liabilities				
Financial liabilities at amortised cost for which Fair_ value are disclosed				
Floating rate borrowings (including current maturities and Interest accrued)	-	388.76	-	388.76
Fixed rate borrowings (including current maturities and Interest accrued)	-	633.32	-	633.32
Lease liabilities (current and non current)	-	21.60	-	21.60
Trade payables	-	785.51	-	785.51
Other financial liabilities				
Deposits from dealers and agents	-	73.69	-	73.69
Deposits against rental arrangements	-	168.58	-	168.58
Earnest money on booking of residential inventory	-	0.55	_	0.55
Other interest accrued	-	3.84	-	3.84
Unclaimed / Unpaid dividends	-	1.67	-	1.67
Creditors for capital supplies/services	-	20.82	-	20.82
Other liabilities	-	9.36	-	9.36
Total	-	2,107.70	-	2,107.70

Fair Valuation Techniques and Inputs used - recurring Items

(₹ in Crores)

Financial assets/	Fair value as at		Fair value	Valuation	Significant	Relationship of unobservable
financial liabilities measured at Fair value	31 March 2024			hierarchy technique(s) u and key in input(s)		inputs to fair value and sensitivity
Financial assets			Level 3	Replacement	Investment	5% (31 March 2023: 5%) increase
Investments				Cost Method	property held by investee	(decrease) in the fair value of investment property would
Unquoted Equity investments	42.38	38.46			companies	result in increase (decrease) in fair value of unquoted equity
Total financial assets	42.38	38.46				investment by ₹ 1.42 Crore (31 March 2023 ₹ 1.34 Crore)



44 FAIR VALUE MEASUREMENT (Continued)

There were no transfers between level 1 and level 2 for recurring fair value measurements during the year. For transfers in and out of level 3 measurements, refer example below.

There were no significant inter-relationships between unobservable inputs that materially affects fair values.

Reconciliation of fair value measurement of unquoted equity shares classified as FVTOCI assets:

		(₹ in Crores)
Particulars	31 March 2024	31 March 2023
Opening	38.46	38.50
Re-measurement recognised in OCI	3.92	(0.04)
Closing	42.38	38.46

45 DISCLOSURE UNDER IND AS 116 " LEASES ":

Lessee:

The Group has lease contracts for lands & buildings used in its operations. Leases of land and building generally have lease terms between 3 and 99 years. Generally, the Group is restricted from assigning and subleasing the leased assets.

		(₹ in Crores)
Amount recognized in statement of profit or loss	For the year ended 31 March 2024	-
Depreciation of right-of-use assets	2.57	3.57
Interest on lease liabilities (including interest on reclassified prepayments)	1.76	1.88
Expenses related to short term leases	1.79	2.03
Total	6.12	7.48

The following table sets out the maturity analysis of lease liability to be paid after the reporting date:

(₹ in Crores)

			()
Particulars	3	1 March 2024	31 March 2023
Less than 1 year		3.10	3.22
1-3 years		4.06	4.01
3-5 years		3.75	3.79
5 years and above		48.99	52.10
Total as at 31 March		59.90	63.12

Set out below are the carrying amounts of lease liabilities (included under interest-bearing loans and borrowings) and the movements during the period:

45 DISCLOSURE UNDER IND AS 116 " LEASES ": (Continued)

		(₹ in Crores)
Particulars	31 March 2024	31 March 2023
As at 1 April	21.60	20.76
Additions	-	2.99
Accretion of interest	1.76	1.88
Payments	(3.21)	(4.03)
As at 31 March	20.15	21.60
Current	2.30	2.26
Non-current	17.85	19.34
		(₹ in Crores)
Amount recognized in statement of cash flows	For the year ended 31 March 2024	For the year ended 31 March 2023
Total cash outflow of leases	3.21	4.06

Lessor - Operating Lease:

The Group has significant leasing arrangements in respect of operating leases for premises. These are non cancellable leases with a lock in period of minimum three years. Most of the leases are renewable for a further period on mutually agreeable terms and also include escalation clauses on renewal. The Group has entered into operating leases for its Investment property. These typically have lease terms of between 1 to 4 years. The Group has recognized an amount of ₹ 145.70 Crore (31 March 2023 ₹ 124.73 Crore) as rental income for operating lease during the year ended March 31, 2024

Future minimum rentals receivable under non-cancellable operating leases are, as follows:

		(₹ in Crores)
Particulars	31 March 2024	31 March 2023
Less than a year	18.17	39.88
One to two years	12.41	11.92
Two to three years	4.20	6.16
Three to four years	2.37	3.69
Four to five years	0.52	2.37
Total (A)	37.67	64.02
More than five years (B)	3.89	4.41
Total (A +B)	41.56	68.43

Lessor - Finance Lease:

The Group has entered into Finance leases arrangement for leasehold improvement in investment property. These leases have terms of between three and five years.



45 DISCLOSURE UNDER IND AS 116 " LEASES ": (Continued)

Amount receivable under Finance Lease:

		(₹ in Crores)
Particulars	31 March 2024	31 March 2023
Less than a year	0.69	-
One to two years	1.02	0.55
Two to three years	0.96	1.36
Three to four years	0.28	-
Four to five years	0.04	-
More than five years	0.27	
Total	3.26	1.91
Unearned Finance Income	(0.55)	(0.43)
Present value of minimum lease payment receivable	2.71	1.48

46 SHARE BASED PAYMENTS (ESOP)

During the year, the Nomination and Remuneration Committee ("Committee") of the Board of Directors of the Company has approved on 22nd June, 2023, and 01st December 2023, grant of 12,27,535 Stock Options in aggregate to the eligible employee(s) of Wholly Owned Subsidiary of the Company viz. Birla Estates Private Limited under the CTIL Employee Stock Option Scheme 2023 ('the Scheme').

The Scheme is implemented through the CTIL Employee Welfare Trust. The Trust has purchased 12,52,480 equity shares of the Company from market as per the Scheme. The Company considered Trust as its extension and shares held by the said Trust are treated as treasury shares which has been adjusted with the other equity. The details of the Scheme are given hereunder.

Particulars	Option 1	Option 2
No. of Options Granted	2,82,839	944,696
Grant Date	22-06-2023 & 01-12-2023	22-06-2023 & 01-12-2023
Exercise Price (Rupee Per Share)	758.55	758.55
Market Price on the Date of Grant (₹)	827.45	827.45
Fair Value on the Date of Grant of Option (₹ Per Share)	400.25	178.8
Method of Settlement	Equity	Equity
Method of Accounting	Fair Value	Fair Value
Graded Vesting Plan	1/3 each, over 3 years	Achievement of performance milestone and 2 years
Normal Exercise Period	5 years from the date of grant	6 years from the date of grant

46 SHARE BASED PAYMENTS (ESOP)

Movement of Options Granted along with Weighted-Average Exercise Price (WAEP)

	Current Year	Current Year		
	Nos	WAEP (Rs)		
Outstanding at the beginning of the year	-	-		
Granted during the year	12,27,535	758.55		
Exercised during the year	-	-		
Lapsed/Cancelled during the year	-	-		
Outstanding at the end of the year	12,27,535	758.55		
Options: Unvested at the end of the year	-	-		
Exercisable at the end of the year	-	-		

Fair Valuation

The fair value of options used to compute proforma net income and earnings per equity share has been done by an independent Valuer on the date of grant using Black-Scholes Model and Monte Carlo simulation approach.

The Key Assumptions in Black-Scholes Model and Monte Carlo simulation approach for calculating fair value as on the date of grant are:

ESOS-2023	Options	Options
	Tranche I	Tranche II
Method Used	Black-Scholes Model	Monte Carlo simulation approach
Risk-Free Rate	6.92%	6.92%
Option Life (Years)	1/3 each, over 3 years	Achievement of performance milestone and 2 years
Expected Volatility*	46.27%	32.06%
Dividend Yield	0.75%	0.75%

Employee Stock Options expenses of ₹ 11.16 Crores (31 March 2023 - Nil) has been recognised in the statement of profit and loss in the books of subsidiary.

47 RATIO ANALYSIS AND ITS ELEMENTS

Ratio	Numerator	Denominator	31-Mar-24	31-Mar-23	% change	Reason for variance
Current ratio	Current Assets	Current Liabilities	1.72	1.16	48.28%	Due to increase in real estates inventory on account of Real Estates projects developments and increase in liquid fund investments



47 RATIO ANALYSIS AND ITS ELEMENTS (Continued)

Ratio	Numerator	Denominator	31-Mar-24	31-Mar-23	% change	Reason for variance
Debt- Equity Ratio	Total Debt	Shareholder's Equity	0.61	0.26	-134.62%	Due to increase in debt on account of issue of Non Convertible debentures, Lease Rent Discounting and term loan for Real Estates projects
Debt Service Coverage ratio	Earnings for debt service = Net profit after taxes + Non- cash operating expenses	Debt service = Interest & Lease Payments + Principal Repayments	1.12	0.74	51.35%	Due to decrease in scheduled repayment of long term debt as compare to previous year
Return on Equity ratio	Net Profits after taxes	Average Shareholder's Equity	0.01	0.07	-85.71%	Refer Note (a)
Inventory Turnover ratio	Cost of goods sold	Average Inventory	6.41	3.99	60.65%	Due to decrease in closing inventory of textile division on account of discontinuation of textile division
Trade Receivable Turnover Ratio	Net sales = Gross sales - sales return	Average Trade Receivable	31.36	25.29	24.00%	
Trade Payable Turnover Ratio	Net purchases = Gross purchases + other expenses - purchase return	Average Trade Payables	7.39	5.92	24.83%	
Net Capital Turnover Ratio	Net sales = Total sales - sales return	Working capital = Current assets – Current liabilities (Excluding current borrowings)	1.98	4.78	-58.58%	Due to increase in real estates inventory on account of Real Estates projects developments and increase in liquid fund investments
Net Profit ratio	Net Profit	Net sales = Total sales - sales return	1.13%	5.51%	-79.49%	Refer Note (a)
Net Profit ratio before exceptional items	Net Profit before exceptional items (net of tax expense)	Net sales = Total sales - sales return	3.75%	3.25%	-15.38%	
Return on Capital Employed	Earnings before interest and taxes	Capital employed = Tangible Net worth + Total debt + Deferred tax liability	0.06	0.08	-25.00%	Refer Note (a)
Return on Investment	Interest (Finance Income)	Investment	5.69%	3.46%	64.45%	Due to increase in Investment in liquid fund investments and Loan given to Subsidiaries

Century Textiles and Industries Limited Integrated Annual Report 2023-24

47 RATIO ANALYSIS AND ITS ELEMENTS (Continued)

Notes :

(a) Due to discontinuation of textile business during the year, the Group has assessed the recoverability of Property, plant and equipment and other assets of the said Division and recognized a provision aggregating to ₹ 214.00 Crores as Loss on measurement to net realizable value and in previous year, the Group had recorded exceptional gain on account of transfer of leasehold land of ₹ 134.21 crores. Accordingly, all ratios related to cash flows, revenue and profitability of the Group has been impacted as compared to previous year.

48 OTHER STATUTORY INFORMATION

- (i) The Group does not have any Benami property, where any proceeding has been initiated or pending against the Group for holding any Benami property.
- (ii) The Group does not have any transactions with companies struck off.
- (iii) The Group does not have any charges or satisfaction which is yet to be registered with ROC beyond the statutory period.
- (iv) The Group has not traded or invested in Crypto currency or Virtual Currency during the financial year.
- (v) The Group has not advanced or loaned or invested funds to any other person(s) or entity(ies), including foreign entities (Intermediaries) with the understanding that the Intermediary shall:
 - (a) directly or indirectly lend or invest in other persons or entities identified in any manner whatsoever by or on behalf of the Group (Ultimate Beneficiaries) or
 - (b) provide any guarantee, security or the like to or on behalf of the Ultimate Beneficiaries
- (vi) The Group has not received any fund from any person(s) or entity(ies), including foreign entities (Funding Party) with the understanding (whether recorded in writing or otherwise) that the Group shall:
 - (a) directly or indirectly lend or invest in other persons or entities identified in any manner whatsoever by or on behalf of the Funding Party (Ultimate Beneficiaries) or
 - (b) provide any guarantee, security or the like on behalf of the Ultimate Beneficiaries
- (vii) The Group does not have any such transaction which is not recorded in the books of accounts that has been surrendered or disclosed as income during the year in the tax assessments under the Income Tax Act, 1961 (such as, search or survey or any other relevant provisions of the Income Tax Act, 1961.
- **49.** The Holding Company, subsidiaries and joint venture which are companies incorporated in India and whose financial statements have been audited under the Act have complied with the requirements of audit trail except for the following:

The Company together with its subsidiaries and joint venture have used accounting software for maintaining its books of account which has a feature of recording audit trail (edit log) facility and the same has operated throughout the year for all relevant transactions recorded in the software, except that audit trail feature is not enabled for direct changes to data for users with certain privileged access rights to the SAP HANA application and/or the underlying HANA database. Further no instance of audit trail feature being tampered with was noted in respect of the software.



49A SUMMARISED FINANCIAL INFORMATION OF MATERIAL NON CONTROLLING INTERESTS

Financial Information of Subsidiaries that have material non-controlling interest is provided below: Proportion of equity interest held by non-controlling interests:

			(₹ in Crores)
Name	Country of	31 March 2024	31 March 2023
Name	Incorporation		
Avarna Projects LLP	India	50%	50%
Birla Tisya LLP	India	60%	60%

(a) Avarna Projects LLP

Summarised Balance Sheet: (i)

		(₹ in Crores)
Particulars	31 March 2024	31 March 2023
Non-current Assets	48.57	7.43
Current Assets	911.71	807.15
Non-current Liabilities	(461.58)	(492.92)
Current Liabilities	(501.12)	(350.86)
	(2.42)	(29.20)
Attributable to:		
Equity holders of parent	(1.21)	(14.60)
Non-controlling interest	(1.21)	(14.60)

(ii) Summarised Statement of Profit and Loss:

		(₹ in Crores)
Particulars	For the year ended	For the year ended
	31 March 2024	31 March 2023
Revenue from operations	222.02	-
Other income	0.53	0.28
Cost of land, construction and other related real estate development		
cost	(180.25)	-
Employee benefits expense	(1.34)	(2.14)
Finance costs	(1.79)	-
Depreciation and amortisation expense	(1.06)	(0.59)
Other expenses	(14.09)	(7.09)
Profit / (Loss) before tax	24.02	(9.54)
Add / (Less) : Income tax expense	(2.75)	-
Profit / (Loss) before tax	26.77	(9.54)
Other Comprehensive Income/(Expense) for the year	-	-
Total Comprehensive Loss for the year	26.77	(9.54)
Attributable to:		•••••••••••••••••••••••••••••••••••••••
Equity holders of parent	13.38	(4.77)
Non-controlling interest	13.38	(4.77)

Century Textiles and Industries Limited Integrated Annual Report 2023-24 509

[49A] SUMMARISED FINANCIAL INFORMATION OF MATERIAL NON CONTROLLING INTERESTS (Continued)

(iii) Summarised Cash Flow information:

		(₹ in Crores)
Particulars	For the year ended 31 March 2024	For the year ended 31 March 2023
Operating Activities	136.51	(26.86)
Investing Activities	41.29	(23.81)
Financing Activities	(90.51)	53.13
Net (Decrease) / Increase in Cash and Cash Equivalents	87.29	2.46

(b) Birla Tisya LLP

(i) Summarised Balance Sheet:

		(₹ in Crores)
Particulars	31 March 2024	31 March 2023
Non-current Assets	45.89	51.47
Current Assets	293.18	135.61
Non-current Liabilities	(52.15)	(65.88)
Current Liabilities	(294.00)	(130.12)
	(7.08)	(8.91)
Attributable to:		
Equity holders of parent	(2.83)	(3.56)
Non-controlling interest	(4.25)	(5.35)

(ii) Summarised Statement of Profit and Loss:

		(₹ in Crores)
Particulars	For the year ended 31 March 2024	For the year ended 31 March 2023
Other income	0.23	0.06
Employee benefits expense	(1.53)	(1.56)
Depreciation and amortisation expense	(0.84)	(0.84)
Other expenses	(0.50)	(1.77)
Loss before tax	(2.64)	(4.11)
Add / (Less) : Income tax expense	(4.47)	-
Loss for the year	1.83	(4.11)
Other Comprehensive Income/(Expense) for the year	-	-
Total Comprehensive Loss for the year	1.83	(4.11)
Attributable to:		
Equity holders of parent	0.73	(1.65)
Non-controlling interest	1.10	(2.47)



/_ ·

NOTES TO CONSOLIDATED FINANCIAL STATEMENTS FOR THE YEAR ENDED 31 MARCH 2024

49A SUMMARISED FINANCIAL INFORMATION OF MATERIAL NON CONTROLLING INTERESTS (Continued)

(iii) Summarised Cash Flow information:

Particulars	For the year ended For the y 31 March 2024 31 March	
Operating Activities	44.85	13.45
Investing Activities	0.70	0.30
Financing Activities	7.01	-9.39
Net (Decrease) / Increase in Cash and Cash Equivalents	52.56	4.36

50 INTEREST IN JOINT VENTURE

Birla Advanced Knits Private Limited (BAKPL) incorporated on 14 July 2021. The Group has a 50% interest in BAKPL, a joint venture involved in the manufacturing, marketing, supplying, selling & distribution of the MMCF knit product. The Group's interest in BAKPL is accounted for using the equity method in the consolidated financial statements. Summarised financial information of the joint venture, based on its Ind AS financial statements, and reconciliation with the carrying amount of the investment in consolidated financial statements are set out below:

		(₹ in Crores)
Particulars	31 March 2024	31 March 2023
Summarised balance sheet as at 31 March 2024:		
Current assets, including cash and cash equivalents ₹ 0.03 Crore (31 March 2023 ₹ 0.79 crores)	69.09	10.83
Non-current assets	199.72	195.10
Non-current liabilities	(132.56)	(146.61)
Current liabilities	(134.73)	(13.00)
Equity	1.52	46.32
Group's share in equity- 50%	0.76	23.16
Group's carrying amount of the investment	0.76	23.16

50 INTEREST IN JOINT VENTURE (Continued)

		(₹ in Crores)
Particulars	For the period ended 31 March 2024	For the period ended 31 March 2023
Summarised statement of profit and loss		
Revenue from contracts with customers	65.59	-
Other Income	2.82	0.13
Cost of materials consumed	(64.11)	-
Changes in inventories of finished goods, work-in-progress and traded goods	14.19	
Employee benefits expense	(6.77)	(1.44)
Finance costs	(16.30)	(0.32)
Depreciation and amortisation expense	(11.48)	-
Other expense	(28.80)	(1.96)
Loss before tax	(44.86)	(3.59)
Add / (Less) : Income tax expense	(0.07)	0.10
Loss for the year	(44.79)	(3.69)
Total comprehensive loss for the year	(44.79)	(3.69)
Group's share of loss for the year	(22.40)	(1.84)

The joint venture has no other contingent liabilities or capital commitments as at 31 March 2024.

4
02
2
È
\mathcal{O}
Ļ
2
¶a
2
ed
ð
5
Ľ
ea
>
e
수
Z
ę
Je
ЪС
8
.⊆
e.
.Ž
S
Ģ
5
J.
d
5
SO
er
Å
ot
Ē
Ē
Ja
S
p
д Д
÷
rof
5 C
-
ě
at
0
0
Ñ
Q
C
. 🗆
Ģ
ar
-C
5
ssets,
Se
ta
e
f
Ö
\geq
lar
E
E
Ľ
0)
_
51

Name of Entity	As a % of consolidated	Amount	As a % of consolidated	Amount	As a % of consolidated other comprehensive	Amount	As a % of consolidated total comprehensive	Amount
					income		income	
Parent Company								
Century Textiles and Industries	99.04%	4,377.87	91.28%	151.16	100.2%	181.23	95.95%	332.39
Limited								
Subsidiaries								
Birla Estates Private Limited	1.37%	60.39	-4.28%	(60.2)	-0.2%	(0.40)	-2.16%	(7.49)
Birla Century Exports Private	0.00%	0.10	-0.11%	(0.19)	0.0%	-	-0.05%	(0.19)
Limited								
Avarna Projects LLP (Subsidiary	-0.05%	(2.42)	16.17%	26.78	0.0%	1	7.73%	26.78
of Birla Estates Private Limited)								
Birla Tisya LLP (Subsidiary of	-0.16%	(2.08)	1.11%	1.83	%0.0	1	0.53%	1.83
Birla Estates Private Limited)								
Birla Aarna LLP (Subsidiary of	-0.19%	(8.43)	-5.28%	(8.75)	%0.0	-	-2.53%	(8.75)
Birla Estates Private Limited)								
Birla Century International LLC	0.00%	1	1.12%	1.86	%0.0	I	0.54%	1.86
(Subsidiary of Birla Century								
Exports Private Limited)								
CTIL Community Welfare	%00.0	0.01	%00.0	T	0.0%	I	0.00%	1
Foundation								
	100.0%	4,420.44	100.00%	165.60	100.0%	180.83	100.0%	346.43
a) Adjustments arising out of consolidation	1	(325.74)	I	(95.37)	I	I	I	(95.37)
b) Non controlling interest	1	(115.57)	1	(9.85)	1	-	1	(6.85)
tal	•	3,979.13	I	60.38	•	180.83	I	241.21

As per our report of every For S R B C & CO LLP

Century Textiles and Industries Limited

Integrated Annual Report 2023-24

Chartered Accountants

Firm Registration Number 324982E / E300003

For and on behalf of Board of Directors of Century Textiles and Industries Limited

Directors

Kumar Mangalam Birla-DIN No: 00012813 Rajashree Birla-DIN No: 00022995 Yazdi P. Dandiwala-DIN No: 01055000 Rajan A. Dalal-DIN No: 00546264 Sohanlal K. Jain-DIN No: 02843676 Preeti Vyas-DIN No: 02352395

R.K.Dalmia Managing Director DIN No: 00040951

Mumbai : 07 May 2024

Snehal Shah Chief Financial Officer

Atul K.Kedia Sr. Vice President (Legal) & Company Secretary

Membership No: 049365

Partner

1 5

3

NOTES TO CONSOLIDATED FINANCIAL STATEMENTS FOR THE YEAR ENDED 31 MARCH 2024

FIVE YEAR HIGHLIGHTS

(₹ In Crores)

	CONSOLIDATED				
PARTICULARS	2023-24	2022-23	2021-22	2020-21	2019-20
INCOME					
Sales (Net of Rebates & Returns) & rent from leased properties	4,513.54	3,831.82	4,068.36	2,567.36	3,331.40
Other Income (Including Operating Income)	56.47	24.58	105.65	110.83	127.23
	4,570.01	3,856.40	4,174.01	2,678.19	3,458.63
EXPENDITURE					
Material & Overheads (+ /- Stock Adj.)	3,852.34	3,263.10	3,686.44	2,392.87	2,858.57
EARNING BEFORE TAX, DEPRECIATION AND AMORTIZATION FROM CONTINUING OPERATIONS (EBITDA)	717.67	593.30	487.57	285.32	600.06
Less : Finance Cost	35.51	34.22	52.18	70.70	87.09
PROFIT BEFORE DEPRECIATION AND TAX	682.16	559.08	435.39	214.62	512.97
Less : Depreciation	209.87	195.93	230.66	231.13	228.58
PROFIT/(LOSS) BEFORE TAX FROM CONTINUED OPERATIONS	472.29	363.15	204.73	(16.51)	284.39
Share of Loss of Joint Venture	(22.40)	(1.84)	(0.13)	-	-
PROFIT / (LOSS) BEFORE EXCEPTIONAL ITEMS AND TAX	449.89	361.31	204.60	(16.51)	284.39
Exceptional Items	-	134.21	-	-	-
PROFIT / (LOSS) BEFORE TAX FROM CONTINUING OPERATIONS	449.89	495.52	204.60	(16.51)	284.39
Less : Tax (Net) - including deferred tax from continuing operations	145.03	172.93	50.44	(1.44)	(93.69)
NET PROFIT / (LOSS)	304.86	322.59	154.16	(15.07)	378.08
PROFIT/(LOSS) FROM DISCONTINUING OPERATIONS	(376.07)	(89.27)	10.59	(28.50)	(27.13)
Less : Tax (Net) - including deferred tax from discontinued operations	131.59	31.23	(3.05)	9.96	9.48
PROFIT/(LOSS) BEFORE TAX FROM DISCONTINUING OPERATIONS	(244.48)	(58.04)	7.54	(18.54)	(17.65)
Net Profit	60.38	264.55	161.70	(33.61)	360.43
DIVIDEND (%)	50.00	50.00	40.00	10.00	30.00
CASH PROFIT AFTER TAX	589.20	483.80	450.07	266.37	383.84
BOOK VALUE PER SHARE	366.58	361.59	347.08	326.53	323.33

Note : During the year, Board of Directors have approved the proposal for discontinuation of complete operations of Textile Division. Accordingly, results of the said Division is disclosed as discontinued operations in the financial results for FY 2022-23 and FY 2023-24.

 (\widehat{a})

STATEMENT OF ASSETS AND LIABILITIES FOR FIVE YEARS

		C	onsolidated		
PARTICULARS	2023-24	2022-23	2021-22	2020-21	2019-20
ASSETS					
Non-Current Assets					
(a) Property, plant & equipment (including Investment Property & CWIP)	3,792.71	4,165.18	4,284.29	4,349.50	4,469.40
(b) Financial Assets	660.99	338.40	439.51	307.00	422.80
(c) Other Non current assets	35.60	21.58	25.65	38.59	51.29
Sub-Total - Non Current Assets	4,489.30	4,525.16	4,749.45	4,695.09	4,943.49
Current assets				-	
(a) Inventories	4,725.77	3,256.10	2,330.86	1,508.29	1,337.68
(b) Financial Assets	·····	· · · · ·	· · · · ·		······
(i) Investments	282.66	3.00	131.00	45.00	-
(ii) Trade Receivables	165.63	156.44	216.80	157.85	181.24
(iii) Cash & Cash Equivalent	401.50	151.13	65.81	126.19	120.23
(iv) Other Financial Assets	23.53	16.09	13.18	19.80	28.13
(c) Other Current assets	371.17	343.72	231.74	139.29	135.39
Sub-Total - Current Assets	5,970.26	3,926.48	2,989.39	1,996.42	1,802.67
Assets classified as held for Sale	50.60	-	-	1.96	1.33
TOTAL ASSETS	10,510.16	8,451.64	7,738.84	6,693.47	6,747.49
EQUITY & LIABILITIES					
Equity					
(a) Equity Share Capital	111.69	111.69	111.69	111.69	111.69
(b) Other Equity	3,867.44	3,775.14	3,607.13	3,392.67	3,367.80
(c) Non Controlling Interest	115.57	152.12	158.03	143.03	132.09
Sub-Total - Equity	4,094.70	4,038.95	3,876.85	3,647.39	3,611.58
Liabilities					
Non-Current Liabilities					
(a) Financial Liability					
(i) Borrowings	2,355.74	399.09	381.82	864.97	549.92
(ii) Lease Liabilities	17.85	19.34	18.46	20.62	15.44
(iii) Other Financial Liabilities	128.12	117.82	98.19	97.13	87.15
(b) Provisions	7.95	2.48	1.50	0.75	0.74
(c) Deferred Tax Liabilities	11.64	40.64	-	-	-
(d) Other Non-current Liabilities	392.41	454.50	520.21	571.51	601.18
Sub-Total - Non-Current Liabilities	2,913.71	1,033.87	1,020.18	1,554.98	1,254.43
Current Liabilities					
(a) Financial Liability					
(i) Borrowings	125.80	638.62	933.74	160.23	33.84
(ii) Lease Liabilities	2.30	2.26	2.30	2.69	1.95
(iii) Trade Payables	748.27	785.51	857.96	620.52	492.61
(iv) Other Financial Liabilities	209.91	175.31	149.08	136.52	944.16
(b) Provisions	179.94	182.46	181.87	189.68	181.94
(c) Other Current Liabilities	2,235.53	1,594.66	716.86	333.69	181.65
Sub-Total - Current Liabilities	3,501.75	3,378.82	2,841.81	1,443.33	1,836.15
Liabilities directly associated with assets held for sale	-	-	-	47.77	45.33
TOTAL - EQUITY & LIABILITIES	10,510.16	8,451.64	7,738.84	6,693.47	6,747.49

Century Textiles and Industries Limited | 515

NOTES _ _ _

Carrying a century-old legacy into a new decade

From a single unit plant in 1897, today, Century Textiles and Industries Ltd. (CTIL) is one of the leading powerhouses in the country and is at the forefront of innovation, while being still rooted in its core values.

Over the years we have brought our century-old legacy and expertise to all our business endeavours across a host of industries, becoming a trendsetter in Pulp & Paper and Real Estate.




With two fully leased commercial projects and five residential projects in Kalyan-Mumbai, Worli-Mumbai, Bengaluru and Gurugram, Birla Estates aims to deliver exceptional and premium LifeDesigned® homes and office spaces.



Established in 1984, Century Pulp and Paper is a leading manufacturer of excellent quality writing and printing paper.

It is the only manufacturing facility in the industry present in all paper segments -Paper, board and tissue as well as Rayon Grade Pulp products.





CENTURY TEXTILES AND INDUSTRIES LIMITED

Century Bhavan, Dr. Annie Besant Road, Worli, Mumbai - 400 030, Maharashtra, India. Tel : +91-22-24957000 | Fax : +91-22-24309491 | 24361980 Email : ctil.secretary@adityabirla.com Website : www.centurytextind.com

